



New β -ketophosphonates for the Synthesis of Prostaglandin Analogues. 1. Phosphonates with a Bicyclo[3.3.0]octene Scaffold Spaced by a Methylene Group from the β -ketone ⁺

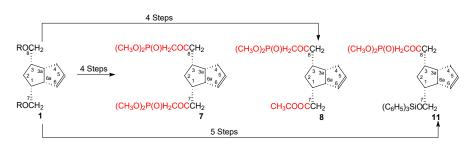
Constantin I. Tănase ^{1,*}, Miron Teodor Căproiu ², Constantin Drăghici ², Lucia Pintilie ¹ and Laura Paladache¹

- ¹ National Institute for Chemical-Pharmaceutical Research and Development-ICCF, Vitan 112, 031299 Bucharest-3, Romania; lucia.pintilie@gmail.com (L.P.); lauraelena84@yahoo.com (L.P.)
- ² Organic Chemistry Center "CD Nenitescu", 202B Splaiul Independentei, 060023 Bucharest, Romania; dorucaproiu@gmail.com (M.T.C.); cst_drag@yahoo.com (C.D.)
- * Correspondence: cvtanase@gmail.com
- + Presented at the 16th International Symposium "Priorities of Chemistry for a Sustainable Development" PRIOCHEM, Bucharest, Romania, 28–30 October 2020.

Published: 11 November 2020

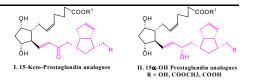
Keywords: mono and bis β -ketophosphonates; bicyclo[3.3.0]octene; prostaglandin analogues

The modifications of the ω -side chain have led to the most interesting biological activities of the prostaglandin analogues [1,2] and the research in this direction is most extensive. In the total stereocontrolled Corey synthesis of natural prostaglandin and prostaglandin analogues, the-side chain is introduced by an *E*-Horner–Emmons–Wadsworth (HEW) selective olefination of an aldehyde with a β -ketophosphonate in the presence of a base. For obtaining new prostaglandin analogues, we planned to introduce a bicyclo[3.3.0] *octane scaffold* in the ω -side chain, this fragment being found in the molecule of carbacyclins and their analogues, in the molecule of many natural products, like hirsutic acid, isocomene or antitumor compounds like coriolin, pentalenolactone, quadrone. The starting compounds **1** were obtained as previously [3]; the key step for obtaining β -ketophosphonates was the reaction of an ester with lithium salt of dimethyl methanephosphonate, usually used in prostaglandin synthesis. Starting from the diol **1**, protected with good leaving groups (mesyl and tosyl), we performed a sequence of reactions with good yields: the carbon chain lengthening by reaction with KCN, the hydrolysis of the nitrile groups to carboxyl, the esterification of carboxyl to ester and finally the phosphonate synthesis, which gave one bis- β -ketophosphonate **7** and two mono β -ketophosphonates, **8** and **11** (Scheme 1):

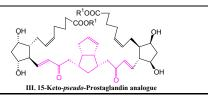


Scheme 1. Synthesis of β -ketophosphonates 7, 8 and 11 for obtaining new prostaglandin analogs of type I and II.

The new β -ketophosphonates are key intermediates for obtaining new prostaglandin analogues with a bicyclo[3.3.0]octene fragment in the ω -side chain I and II.



The use of bis β -ketophosphonate 7 in the usual stereoselective Z-Horner-Emmons-Wadsworts selective olefination conditions should gave the *pseudo*-prostaglandin compound **III**:



The synthesis of β -ketophosphonates, linked by a methylene group to a bicyclo[3.3.0]octene fragment, was performed by the reaction of dimethyl methanephosphonate with the ester group (as previously we used for obtaining prostaglandin intermediates for hydrogenation and prostaglandin analogs obtained in microproduction) [4] of two intermediates with this scaffold in good yields (74% 7, 92% **11**, and 16.6% **8** as secondary compound).

Acknowledgments: This work was supported by a grant of the Romanian Ministry of Research and Innovation, CCCDI–UEFISCDI, Orizont-2000, project number 45/1999/1.

References

- 1. Collins, P.W.; Djuric, S.W. Synthesis of therapeutically useful prostaglandin and prostacyclin analogs. *Chem. Rev.* **1993**, *93*, 1533–1564.
- 2. Das, S.; Chandrasekhar, S.; Yadav, J.S., Gree, R. Recent developments in the synthesis of prostaglandins and analogues. *Chem. Rev.* 2007, 107, 3286–3337.
- 3. 1,2,3,3a,4,6a-hexahydro-1,3-pentalenedimethanol, *mono* and *bis* oh-protected derivatives, useful intermediates for fine organic synthesis. *Rev. Roum. Chim.* **2008**, *53*, 195–202.
- 4. Tănase, C.; Cocu, F.; Drăghici, C.; Hanganu, A.; Pintilie, L.; Maganu, M.; Munteanu, C.V.A.; Shova, S. Secondary compounds in the catalytic hydrogenation of enone and allylic alcohol prostaglandin intermediates: Isolation, characterization, and X-ray crystallography. *New J. Chem.* **2019**, *43*, 7582–7599.

Publisher's Note: MDPI stays neutral with regard to jurisdictional claims in published maps and institutional affiliations.



© 2020 by the authors. Licensee MDPI, Basel, Switzerland. This article is an open access article distributed under the terms and conditions of the Creative Commons Attribution (CC BY) license (http://creativecommons.org/licenses/by/4.0/).