



Article Impact of COVID-19 on the Russian Labor Market: Comparative Analysis of the Physical and Informational Spread of the Coronavirus

Dmitriy Rodionov¹, Anastasia Ivanova¹, Olga Konnikova² and Evgenii Konnikov^{1,*}

- ¹ Graduate School of Industrial Economics, Peter the Great St. Petersburg Polytechnic University, 195251 Saint Petersburg, Russia; rodion_dm@mail.ru (D.R.); nastyai.ivanov@yandex.ru (A.I.)
- ² Department of Marketing, Saint-Petersburg State University of Economics, 191023 Saint Petersburg, Russia; olga.a.konnikova@gmail.com
- * Correspondence: konnikov.evgeniy@gmail.com; Tel.: +7-9618084582

Abstract: The aim of the article is to investigate the impact of the new coronavirus infection on the Russian labor market and to suppose the actions to be taken to minimize negative economic consequences. The distinctiveness of this study is the differentiation of the impact of the physical and informational spread of COVID-19. The informational spread of coronavirus is measured through the dynamics of news messages related to the topic of "coronavirus" in the largest Russian media. The analysis of the average level of wages by type of economic activity, as well as the demand of employers and the number of vacancies, allow testing the hypothesis that the physical and informational spread of coronavirus caused an increase in the number of unemployed, a decrease in average wages in the studied range of economic activities, an increase in supply on the labor market, and a decrease in demand for employees. Another task of the study is to assess the dynamics of related search queries in Yandex (Russian biggest search engine), which can help to reveal the logic in the behavior of the Russian people during the pandemic as well as to understand if the Russian economy, the labor market, and society were prepared for the changes caused by the pandemic. Using a regression modeling methodology, it was found that the influence of the information environment, namely the informational spread of coronavirus, had an even greater impact on studied parameters than the physical spread. A "delay effect of physical consequences" was discovered. The conclusions obtained showed that in the conditions of wide informatization of society, it is necessary to systematically influence the physical and informational spread of coronavirus to minimize the negative consequences of the pandemic on the labor market.

Keywords: COVID-19; labor market; informational spread of coronavirus; information environment

1. Introduction

In the beginning of 2020, the world in general and Russia fell victim to a pandemic of a new virus—COVID-19. The virus changed the way of life incredibly and had a negative impact on the world economy. Instead of cooperation, it forced people into "social distancing" and "self-isolation", which led to economic stagnation and forced many employees to leave their usual places of employment, acquiring the status of "unemployed".

In the media and on social networks, panic began to grow at a rapid rate. Some industries were essentially paralyzed. Of course, it is too early to say that the crisis has gone away, however, society already has a certain amount of information about COVID-19, enabling to take certain steps to eliminate the consequences of the pandemic.

The spread of new coronavirus infections caused changes in the Russian labor market. In many respects, the forced introduction of interaction restrictions caused by the specificity of the virus led to a significant transformation of the production and consumption processes, which resulted in the disruption of many economic ties. These disruptions inevitably lead



Citation: Rodionov, Dmitriy, Anastasia Ivanova, Olga Konnikova, and Evgenii Konnikov. 2022. Impact of COVID-19 on the Russian Labor Market: Comparative Analysis of the Physical and Informational Spread of the Coronavirus. *Economies* 10: 136. https://doi.org/10.3390/ economies10060136

Academic Editor: Ştefan Cristian Gherghina

Received: 19 September 2021 Accepted: 26 May 2022 Published: 9 June 2022

Publisher's Note: MDPI stays neutral with regard to jurisdictional claims in published maps and institutional affiliations.



Copyright: © 2022 by the authors. Licensee MDPI, Basel, Switzerland. This article is an open access article distributed under the terms and conditions of the Creative Commons Attribution (CC BY) license (https:// creativecommons.org/licenses/by/ 4.0/). to both a decrease in the volume of resource turnover in the economy and to its slowdown, which, in turn, resulted in a systemic slowdown in economic growth and a protracted recession. The specifics of the Russian economy lie in the fact that it belongs to the group of resource-rich and resource exporting transition economies dominated by the export of natural resources (especially oil and gas), which determines the specifics of the Russian labor market—it is largely more focused on international rather than on the domestic economy (Sadik-Zada 2020; Sadik-Zada et al. 2021). This caused the particular impact of the pandemic and the subsequent breakdown of supply chains on the Russian economy and the Russian labor market.

The urgency of the problem considered within this article lies in the need to take prompt measures to prevent the economic consequences of the pandemic. The solution to the problem is extremely relevant in the context of its global character.

Before going to the primary data set investigation, the theoretical and methodological basis of similar research interests was analyzed. Thus, it is worth highlighting a number of studies that have discovered the following key topics: technology development and innovations as one of the possible consequences of the pandemic; the impact of the information environment on society and economic processes during a pandemic; labor market changes under the influence of the coronavirus pandemic; and forecasts about possible ways of economic recovery.

To begin with, Tisdell (2020) underlined that throughout history, pandemic outbreaks have negatively affected the functioning of society, but also paradoxically cleared the way for innovations and achievements in science, economics, and political systems. As an example, he refers to the Black Death (the second-in history plague pandemic), which destroyed the division between upper and lower classes and led to the emergence of a new middle class. The author cites the idea that the coronavirus pandemic will help to accelerate the spread of Internet technologies for conferences, seminars, meetings, online training for social contacts, economic trade, and financial transactions. Forman et al. (2020) agree that the pandemic will lead to the development of technologies, as well as the increase of investments in human potential. Laing (2020) suggests that the pandemic may contribute to an increase in industrial process automation. Thus, the positive impact of the pandemic on the development of society is assumed. It was also hypothesized that due to the accelerated spread of Internet technologies, the interest of people in remote work, as well as in obtaining additional education based on Internet platforms, will only continue to increase.

Going deeper into the topic of the Internet environment, it is reasonable to consider the research by Almomani and Al-Qur'an (2020). The authors analyzed the information environment in the context of COVID-19. They argued that the introduction of restrictive measures to combat the spread of coronavirus, which resulted in social networks and online platforms becoming the most popular tool for social discussions, has had a devastating effect on the psychological state of society during the period of isolation. In the absence of any scientific evidence with reliable and comprehensive information about the new virus, rumors and fabricated news have affected the trust between the government and the public. The negative impact of the pandemic on the mental condition of people, as well as its influence on the economic sector, was reflected by Lyócsa et al. (2020). In this study, the authors conclude that stock markets around the world experienced a fall not so much because of the pandemic, but because of the fear of people about it. Researchers have proven that searching for information about the pandemic on Google correlates with price changes. Thus, during times of crisis, Google searches can be a valuable source of information for predicting stock price fluctuations. Within the framework of this topic, attention should be paid to the influence of the information environment on the real processes occurring in the economy. It should be checked how the informational spread of the coronavirus has affected supply and demand in the Russian market, and how the dynamics of average wages have changed under the influence of the information environment.

Considering studies on changes in the labor market under the influence of the pandemic, Adams-Prassl et al. (2020) emphasized the existence of a strong relationship between the average share of tasks that employees can perform from home within their industry, and the percentage of employees who lost their jobs in the same industry during the pandemic. The greater the proportion of tasks performed from home, the less the employee is at risk of being fired. Thus, employees in the IT and related professions are least exposed to the risk of layoffs. The authors stated that the pandemic is likely to result in a large reallocation of employees. In this context, it is worth mentioning the study of Karlsson et al. (2014), who researched the impact of the 1918 Spanish flu pandemic on the economic performance of Sweden. The authors emphasized that the pandemic led to a significant increase in the number of the poor, and negatively affected the return on capital, however there was no significant impact on the change in income (neither during nor after the pandemic). The article also provided examples of other studies on the topic; the authors found that pandemics could indeed increase the number of unemployed but were unlikely to have a direct impact on the level of wages. Therefore, a hypothesis can be made that a pandemic can contribute to an increase in unemployment; nevertheless, a deeper analysis should be carried out to understand the relationship between changes in the level of wages in Russia and the coronavirus pandemic.

Further, the issue of economic recovery after the pandemic needs to be considered. Tisdell (2020) emphasized that the economic recovery from the pandemic will be slow, since in the modern world there is a high degree of interdependence between industries and countries. Douglass (2020) adds that in order to accelerate economic recovery after the pandemic, it will be necessary to make higher education programs more accessible to the general public, since higher education plays a key role in promoting socioeconomic mobility, innovation, and economic recovery. Anser et al. (2020) emphasized that prompt measures to regulate the economic and epidemiological situation are critically needed to minimize the consequences of the pandemic on a global level, since infectious diseases increase the number of the poor and slow down economic development, while an increase in health care costs contributes to economic development presented in a U-shaped relationship between economic growth and poverty reduction. In this regard, the opinion of Laing (2020) is interesting to consider. The researcher argues that, on the one hand, the economy can quickly recover, given that not a single production potential has been completely destroyed, as was in the case of economic collapses after the wars. On the other hand, periods of isolation can proceed to happen systematically over several months or years, which in the medium term will create a likely oversupply in some markets that will have to close or continue to work with low profit or loss.

All in all, within the analyzed theoretical and methodological basis, there is a consensus among scholars that the pandemic will affect many areas of society, nevertheless, it will become an impetus for the improvement and development of technologies, the emergence of innovative projects and systems. The labor market will change, there will be a redistribution of employees by industry, some industries will become less in demand. There will be an increase in the role of the Internet environment in society, which will contribute to the growth of remote work, the provision of educational services online, as well as affect the psychological state of people.

The aim of the current study is to investigate the impact of the new coronavirus infection on the Russian labor market. The distinctiveness of this study is the differentiation of the impact of the physical and informational spread of COVID-19 on the labor market in Russia, since in the age of widespread development of technologies and the importance of the information component of society cannot be ignored. Thus, one of the tasks of this study is to identify the influence of the information field on the set of elements that characterize the labor market of the Russian Federation. The informational spread of coronavirus will be measured through the dynamics of news messages related to the topic of "coronavirus". Therefore, the study of the dynamics of related search queries in Yandex (Russian biggest search engine), an analysis of the average level of wages by type of economic activity, as well as the demand of employers and the number of vacancies, will be able to give a clearer picture of the state of the economy during the outbreak of coronavirus pandemic

in Russia, in order to reflect the general wellbeing of the country's inhabitants as well as the logic of the behavior of the population in conditions of COVID-19 pandemic. This will subsequently help to shape the answer to the question of what to do to minimize the negative consequences of COVID-19 on the Russian labor market.

Regarding the rationale of the economy branches being taken into consideration within the framework of the study, it is necessary to highlight the investigation carried out by the *HeadHunter* Research Center—the largest online recruitment platform in the Russian Federation—on the most and least affected sectors of Russian economics because of the coronavirus pandemic. The research revealed that the service sector (including trading) was affected most, while such traditional sectors of the Russian economy, such as agriculture, mining, and industry, were listed as the least affected ones. The reason the service sector (including trading) was affected most is the specificity of B2C business model—because of "self-isolation" restrictions established by the government, businesses were physically incapable of selling goods and services to the customers.

The significance of the study is determined by the high share of the studied sector in the total GDP of Russia. According to Russian Federal State Statistics, the selected sector makes up more than half of the GDP of the Russian economy (see Figure 1), and in addition, more than a third of the able-bodied population of the Russian economy is employed in service sector branches taken into consideration within the framework of the study (see Figure 2).

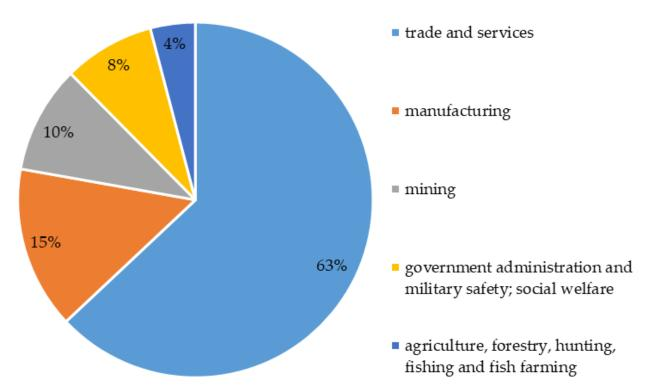
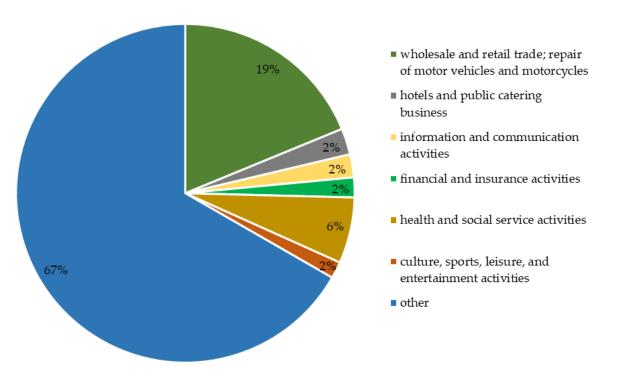
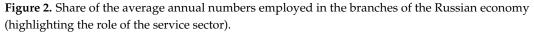


Figure 1. Share of sectors in the GDP of Russia.

The research methodology proposed within the paper can be universally applicable to the vast majority of sectors of the economy. However, it focusses on the specifics of the COVID-19 pandemic, and to a greater extent the impact the service sector, the reasons for which were indicated above. In this regard, the authors decided to apply the proposed methodology specifically to the service sector in order to obtain the most significant results and draw the most unambiguous applied conclusions.





The study itself is divided into five interrelated parts. Section 1, where the problem of the COVID-19 impact on the labor market is defined, the theoretical basis is investigated, and the investigation goals are set; Section 2, where the primary data and conceptual research model are presented and the research methodology is defined; Section 3, which includes confirmed conceptual model and systematics conclusions on the influence of factors on the set of selected indicators; Section 4, where, based on the data obtained, the hypothesized theories are taken into deeper consideration; and, finally, Section 5, where the impact of the physical and informational spread of the COVID-19 on the labor market is revealed and the recommendations for their management are given.

2. Materials and Methods

Before forming the conceptual model, relevant statistical data was collected. These are the data sources used for the purposes of the study:

- 1. *Yandex DataLens*—a service for data aggregation and analytics for identifying a number of COVID-19 cases per month in Russia;
- 2. The official newsgroup of *RBC* (*RosBusinessConsulting*)—the largest non-state media holding and a leading company working in the field of mass media and information technologies providing the latest news, the main topics of the day in politics, economics, business, and life—in *Vkontakte*, one of the most popular Russian social media, for identifying a frequency of mentioning the topic "coronavirus";
- 3. *Russian Federal State Statistics Service*—the governmental statistics service that collects official statistical information on social, economic, demographic, environmental and other social processes taking place in the Russian Federation for measuring the dynamics of macroeconomic indicators;
- 4. *Yandex Wordstat*—a service that helps to aggregate information on Yandex users' requests daily, weekly, monthly, etc., for measuring the dynamics of the search queries on the Yandex search engine.

The summary statistics are presented in Tables 1 and 2. We use some abbreviations for measures in the study: "pax" is for persons; "pcs" is for pieces; "ths. Pax" is for thousand persons; "rub". is for rubles.

Period	January	February	March	April	May	June	July	August
Indicator	January	rebruary	Warch	Арш	Iviay	Julie	July	August
The number of COVID-19 cases per month in Russia, pax.	0	0	2337	104,161	299,345	242,006	192,132	155,338
Frequency of mentioning the topic "coronavirus" in the								
<i>RBC (RosBusinessConsulting)</i> news group in Vkontakte social network, pcs	81	189	702	639	629	402	332	226
The number of officially registered unemployed age 15								
and over, ths. pax.	839	869	855	1834	2543	3152	3637	3953
Total number of unemployed age 15 and over, ths. pax.	3482	3425	3485	4286	4513	4606	4731	4808
Average monthly nominal gross wages of employees by								
type of economic activity:								
- wholesale and retail trade; repair of motor vehicles	40,685	40,940	46,359	42,335	39,136	42,302	41,258	39,928
and motorcycles, rub.;	40,000	40,740	40,000	42,000	37,130	42,002	41,200	07,720
- hotels and public catering business, rub.;	30,047	28,986	27,964	23,243	23,409	24,897	25,483	25,252
- information and communication activities, rub.;								
- information and communication activities, rub.;	76,215	78,949	87,942	92,422	81,754	82,354	83,716	80,209
- financial and insurance activities, rub.;								
- infancial and insurance activities, rub.,	87,471	110,167	122,066	117,345	105,078	98,060	107,286	97,207
- health and social service activities, rub.;		10.014		10.075				
- nearrinand social service activities, rub.,	44,565	43,246	44,957	42,355	53,147	53,740	52,501	49,567
- culture, sports, leisure, and entertainment								
activities, rub.	46,737	46,225	50,512	42,702	45,308	45,823	42,753	43,997
Dynamics of the employers' demand for employees,	1,464,000	1,496,000	1,493,000	1,346,000	1,385,000	1,518,000	1,639,000	1,692,000
declared to the bodies of the employment service, pax. Workload of unemployed population per 100 announced								
vacancies, pax *.	57.3	58.1	57.3	136.2	183.7	207.6	221.9	233.6
Dynamics of the search queries on the <i>Yandex</i> search	312,209	286,713	546,777	774,219	444,288	351,269	321,044	304,241
engine "удаленная работа" (remote work).	312,207	200,713	040,777	//4,217	444,200	331,207	321,044	304,241

* Workload of unemployed population per 100 announced vacancies, pax, or *tension coefficient* shows the number of unemployed citizens registered with the employment service per 100 vacancies announced by employers to the employment service. When this coefficient is more than 100, it means that the number of officially unemployed people exceeds the number of official vacancies from employers.

Period	"удаленная работа" (Remote Work)	"пособие по безработице" (Unemployment Benefit)	"з а крыть бизнес" (Close a Business)	"открыть бизнес" (Open a Business)	"самозанятость" (Self-Employment)	"онлайн-курсы" (Online Courses)
30 December 2019–05 January 2020	38,867	73,440	468	19,622	14,482	9837
6 January 2020–12 January 2020	66,895	117,298	400 656	30,606	22,516	19,873
13 January 2020–12 January 2020	80,054	150,339	938	28,627	22,510	35,569
20 January 2020–19 January 2020 20 January 2020–26 January 2020	75,069	125,755	968	28,278	33,872	33,377
27 January 2020–28 January 2020 27 January 2020–02 February 2020	72,118	151,968	908	26,506	28,676	29,931
3 February 2020–9 February 2020	72,560	160,086	937	27,339	26,413	27,288
10 February 2020–16 February 2020	69,379	143,053	898	26,783	25,119	25,251
17 February 2020–23 February 2020	64,352	122,176	872	25,452	23,030	25,038
24 February 2020–01 March 2020	73,513	210,073	910	24,484	23,166	22,322
2 March 2020–8 March 2020	58,522	231,315	832	21,760	22,086	21,553
9 March 2020–15 March 2020	71,987	735,978	991	24,092	22,568	22,134
16 March 2020–12 March 2020	164,389	736,750	2088	20,977	21,630	28,199
23 March 2020–29 March 2020	178,123	513,297	4695	18,288	19,110	164,692
30 March 2020–05 April 2020	194,204	470,800	2597	15,739	21,262	404,015
6 April 2020–12 April 2020	160,449	369,894	1707	18,987	23,496	475,446
13 April 2020–12 April 2020	144,252	323,867	1433	18,855	26,173	431,281
20 April 2020–26 April 2020	134,205	375,101	1400	19,569	26,444	408,051
27 April 2020–03 May 2020	106,832	274,514	1177	18,599	23,225	289,428
4 May 2020–10 May 2020	93,454	224,172	1025	18,140	18,653	210,853
11 May 2020–17 May 2020	107,140	211,569	1235	21,283	33,575	263,145
18 May 2020–24 May 2020	106,719	226,780	1191	23,786	27,829	223,895
25 May 2020–31 May 2020	104,191	195,686	1276	55,583	28,257	306,554
1 June 2020–7 June 2020	93,973	217,116	1366	121,517	28,856	307,206
8 June 2020–14 June 2020	72,591	179,959	1054	158,718	21,976	283,556
15 June 2020–21 June 2020	86,380	162,998	1081	140,123	24,046	257,111
22 June 2020–28 June 2020	72,365	147,916	996	110,502	42,783	235,343
29 June 2020–05 July 2020	71,299	198,422	847	88,384	43,036	203,203
6 July 2020–12 July 2020	74,055	178,117	751	72,759	31,454	186,269
13 July 2020–19 July 2020	73,250	148,497	838	64,612	28,420	155,406
20 July 2020–26 July 2020	74,063	155,396	786	56,712	27,910	143,893
27 July 2020–02 August 2020	68,803	208,083	848	49,895	27,751	154,048
3 August 2020–9 August 2020	67,822	207,415	954	47,452	27,125	150,110
10 August 2020–16 August 2020	70,007	166,346	2167	42,665	26,362	143,222
17 August 2020–23 August 2020	70,939	169,481	1520	40,188	26,149	134,322
24 August 2020–30 August 2020	70,015	199,135	1263	39,370	28,111	134,357

Table 2. Dynamics of the search queries on the *Yandex* search engine weekly, pcs.

_

Based on the analysis of the theoretical and methodological basis, a conceptual research model was formed.

The components of the conceptual model are presented in Table 3.

 Table 3. The summary array of indicators.

No.	Indicator	Designation	Measure	Type of Indicator	Source
1.	The number of COVID-19 cases per month in Russia. The frequency of mentioning	X ₁	pax	exogenous	Yandex DataLens Public (n.d.)
2.	the topic "coronavirus" in the <i>RBC</i> (<i>RosBusinessConsulting</i>) news group in <i>Vkontakte</i> social network.	X ₂	pcs	exogenous	Official News Group (n.d.)
3.	The number of officially registered unemployed age 15 and over.	Y ₁	ths. pax	endogenous	Russian Federal State Statistics Service (n.d.)
4.	Total number of unemployed age 15 and over.	Y ₂	ths. pax	endogenous	Russian Federal State Statistics Service (n.d.)
5.	Average monthly nominal gross wages of employees by type of economic activity:	Y ₃			
5.1	wholesale and retail trade; repair of motor vehicles and motorcycles;	Y ₃₋₁		endogenous	Russian Federal State
5.2	hotels and public catering business;	Y ₃₋₂	rub.	endogenous	Statistics Service (n.d.)
5.3	information and communication activities;	Y ₃₋₃			
5.4	financial and insurance activities;	Y ₃₋₄			
5.5	health and social service activities;	Y ₃₋₅			
5.6	culture, sports, leisure, and entertainment activities.	Y ₃₋₆			
6.	Dynamics of the employers' demand for employees, declared to the bodies of the employment service.	Y_4	pax	endogenous	Russian Federal State Statistics Service (n.d.)
7.	The workload of the unemployed population per 100 announced vacancies.	Y ₅	pax	endogenous	Russian Federal State Statistics Service (n.d.)
8.	Dynamics of the search queries on the <i>Yandex</i> search engine.				
8.1	"удаленная работа" (remote work).	Y ₆₋₁	pcs	endogenous and exogenous	Yandex Wordstat (n.d.)
8.2	"пособие по безработице" (unemployment benefit).	Y ₆₋₂		endogenous	
8.3	"закрыть бизнес" (close a business).	Y ₆₋₃		endogenous	
8.4	" <i>о</i> ткрыть бизнес" (open a business).	Y ₆₋₄		endogenous	
8.5	"самозанятость" (self-employment).	Y ₆₋₅		endogenous	
8.6	"онлайн-курсы" (online courses).	Y ₆₋₆		endogenous	

The relationship between the selected indicators is visualized in Figure 3.

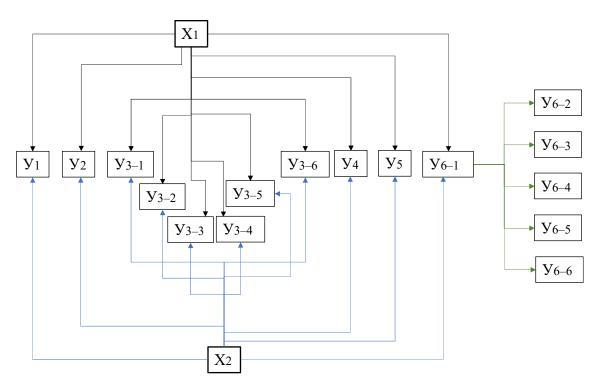


Figure 3. Conceptual research model.

The centroids of the conceptual model are factors X_1 —the physical spread of coronavirus and X_2 —the informational spread of coronavirus in Russia from January to August 2020. The initial conceptual model hypothesizes an increase in the number of unemployed under the influence of the physical and informational forms of coronavirus spread, a decrease in average wages in the studied range of economic activities, an increase in supply in the labor market, and a decrease in employers' demand for employees. It is also hypothesized that the physical and informational forms of coronavirus spread have a positive effect on the number of "remote work" searches on the Yandex search engine. Summarizing, using regression modeling, the logic of the behavior of the Russian society during the pandemic is indirectly investigated. The data obtained is mainly descriptive.

It should be noted that within the framework of the study the temporary array of statistical data is divided into three stages, corresponding to the stages of coronavirus spread in Russia from January to August 2020: the first stage is the growth of infection distribution and the absence of any governmental measures to prevent the further spread; the second stage is the peak of distribution, accompanied by severe governmental restrictions—a period of "self-isolation" for citizens, which obliged people not to leave their homes without any crucial reasons, compulsory closure of trade and service enterprises except for those selling living essentials; the third stage is the decline in the spread of COVID-19 and the mitigation of substantial part of the governmental restrictions for citizens and businesses. Statistical data for X_1 and X_2 , as well as Y_1 , Y_2 , ..., Y_6 is given by month from January to August 2020. The study allows us to draw conclusions about the extent to which the Russian economy, the labor market, and society were prepared for the changes caused by the coronavirus pandemic.

As one of the basic tasks of the study is to analyze the impact of the informational spread of coronavirus on Y_1 , Y_2 , ..., Y_6 , which characterize the Russian labor market from January to August 2020, the frequency of the appearance of news messages related to the topic of "coronavirus" in the *RBC Vkontakte* newsgroup was used as an indicator of the informational spread of coronavirus from January to August 2020. To conduct the study, an automated algorithm for collecting posts from the *RBC Vkontakte* group was built. Let us consider the stages of this algorithm (Rodionov et al. 2020):

- 1. Formation of the primary data set. Within the framework of this stage, the news array is collected in accordance with the analyzed period. The source of primary information is the largest Russian social media *Vkontakte*, namely the newsgroup of *RBC (RosBusinessConsulting)*, the largest non-state media holding and a leading company working in the field of mass media and information technologies providing the latest news, the main topics of the day in politics, economics, business, and life. Analysis of the news in this group makes it possible to understand the most relevant information messages during the spread of coronavirus in Russia. For automated parsing of information, Python 3 programming language was used. The result of this stage was eight tables containing the main news messages within the given months. To facilitate further analysis, tokens (meaningful units of text) were extracted from the news background by month. As part of the study, tokens that can give an idea of the information distribution of coronavirus in Russia were allocated.
- Tokenization of the primary data set. To determine the dynamics of the information distribution of coronavirus in Russia, the received array of primary data was tokenized. The result of this stage is a table containing the number of tokens related to the topic "coronavirus" by month. The presence of the following tokens in the primary data set was investigated: "коронавирус" (coronavirus), "пандем" (pandem), "COVID".

The research methodology is based on the traditional regression analysis, which implies the following defining criteria:

- The presence of structural breaks/structural outliers;
- Significance of Fisher's F-test;
- P-level;
- Approximation error of the model;
- Multiple coefficient of determination R²;
- Heteroscedasticity of residues;
- The presence of multicollinearity;
- Analysis of the relative coefficients of elasticity.

A potential system of regression equations would look like the following:

Potential multiple regression equations:

ons: Potential paired regression equations:

 $\left\{ \begin{array}{l} Y_{6\text{-}2} = aY_{6\text{-}1}{}^b \\ Y_{6\text{-}3} = aY_{6\text{-}1}{}^b \\ Y_{6\text{-}5} = aY_{6\text{-}1}{}^b \\ Y_{6\text{-}6} = aY_{6\text{-}1}{}^b \end{array} \right.$

To identify the impact of the physical and informational spread of coronavirus on the dynamics of indicators characterizing the labor market in Russia, we used multiple regression analysis. In this study, the confidence limit (reliability level) of the model was taken as 90%, and the permissible P-level was 10%, respectively. The chosen significance level of 10% is because the macromodel is being investigated, therefore, $Y_1, Y_2 \dots Y_6$ are determined not only by X_1 and X_2 , but also by many other factors that are not included in the described model. Thus, every time the P-level of any Y exceeds the acceptable level of 10%, the multiple regression model is being optimized.

To study changes in the numbers of search queries, such as "unemployment benefit", "close a business", "open a business", "self-employment", and "online courses" regarding the numbers of search query "remote work", we used paired regression tools to reveal the logic of people behavior during the pandemic. The array of analyzed data has been

expanded to include primary data by week, from January to August 2020. As part of the paired regression analysis, the confidence limit (reliability level) of the model was increased to 95% due to the growth of the primary data set. The methodology of the study includes the assumed square cube connection in the description of the system of equations.

3. Results

In accordance with the above methodology, the influence of factors on the set of elements that characterize the Russian labor market from January to August 2020 was tested. Figure 4 shows the validated conceptual model. This model allows to visualize how strongly the factors affect the studied variables.

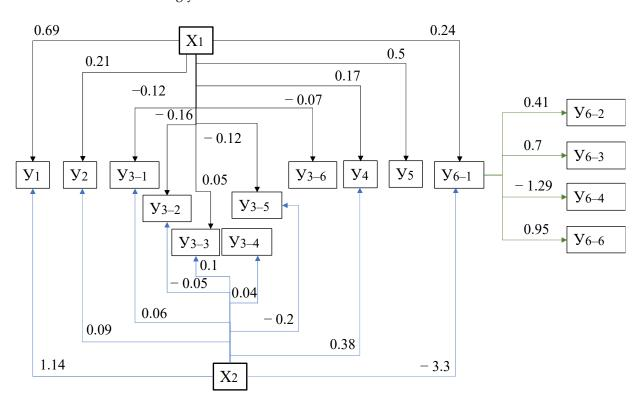


Figure 4. Validated conceptual model.

The validated conceptual model is described by the following system of multiple and paired regression equations (see Table 4). In Table 4 **, * indicate significance at 10% and 5%, respectively.

Based on the analysis of the relative coefficients of elasticity, the following interpretation of the main empirical findings, presented in Table 4, can be given.

Multiple regression. X_1 and X_2 increased the values of Y_1 , i.e., the physical and informational spread of the coronavirus increased the number of officially registered unemployed aged 15 and over. When the physical spread of the coronavirus X_1 changed by 1%, the number of officially registered unemployed age 15 and over increased from 0.56 to 0.82%; when the informational spread changed by 1%, the indicator increased from 0.51 to 1.77%.

 X_1 and X_2 increased the values of Y_2 , i.e., the physical and informational spread of the coronavirus increased the total number of unemployed aged 15 and over. When the physical spread changed by 1%, the total number of unemployed aged 15 and over increased from 0.21 to 0.22%; when information spread of the coronavirus changed by 1%, the total number of unemployed aged 15 and over increased from 0.06 to 0.11%.

	Multiple Regression									
Equation	The Presence of Structural Breaks/Structural Outliers	Significance of Fisher's F-Test	P-Level (for F-Test)	Approximation Error of the Model	Multiple Coefficient of Determination R ²	The Statistical Significance for Each Coefficient	The Presence of Multi- collinearity	Analysis of the Relative Coefficients of Elasticity		
$\begin{array}{l} Y_1 \\ = -246.8 + 0.02 \\ *X_1 + 19.01 * X_2 \\ -1.5 * 10^{-13} * X_1^3 \\ -0.08 * X_2^2 \\ +0.00008 * X_2^3 \end{array}$	No structural breaks, structural outliers are extremely insignificant	0.007	<0.1	5.8%	99.7%	$\begin{array}{c} X_1 & *** \\ X_2 & ** \\ X_1^3 & *** \\ X_2^2 & ** \\ X_2^2 & ** \\ X_2^3 & ** \end{array}$	No multi- collinearity between X ₁ and X ₂ is observed	$\begin{array}{l} \mbox{When X_1 changes by 1\%,} \\ \mbox{Y_1 increases from 0.56\%$} \\ \mbox{$to$ 0.82\%.$} \\ \mbox{When X_2 changes by 1\%,} \\ \mbox{Y_1 increases from 0.51\%$} \\ \mbox{$to$ 1.77\%.$} \end{array}$		
$\begin{array}{l} Y_2 \\ = 3345.74 + 0.01 \\ *X_1 + 2.8 * X_2 - 3.2 \\ *10^{-8} * X_1^2 \\ -0.016 \ X_2^2 \\ +0.00002 * X_2^3 \end{array}$	Absence of structural breaks and structural outliers	0.0002	<0.1	0.2%	99.9%	$\begin{array}{c} X_1 & *** \\ X_2 & *** \\ X_1^2 & *** \\ X_2^2 & *** \\ X_2^2 & *** \\ X_2^3 & *** \end{array}$	No multi- collinearity between X ₁ and X ₂ is observed	$\begin{array}{c} \mbox{When X_1 changes by 1\%,} \\ \mbox{Y_2 increases from 0.21\%$} \\ \mbox{$to$ 0.22\%.$} \\ \mbox{When X_2 changes by 1\%,} \\ \mbox{Y_2 increases from 0.06\%$} \\ \mbox{$to$ 0.11\%.$} \end{array}$		
$\begin{array}{l} Y_{3\text{-}1} \\ = 40551.36 - 0.1 \\ *X_1 + 0.000001 \\ *X_1^2 - 2.75 * 10^{-12} \\ *X_1^3 + 0.01 * X_2^2 \end{array}$	No structural breaks, structural outliers are extremely insignificant	0.003	<0.1	1%	98.9%	$\begin{array}{c} X_1 & *** \\ X_1^2 & *** \\ X_1^3 & *** \\ X_2^2 & *** \end{array}$	No multi- collinearity between X ₁ and X ₂ is observed	$\begin{array}{l} \mbox{When X_1 changes by 1\%,} \\ \mbox{Y_{3-1} decreases from} \\ \mbox{-0.9% to -0.15%.} \\ \mbox{When X_2 changes by 1\%,} \\ \mbox{Y_{3-1} increases from 0.05%} \\ \mbox{$to 0.07%.} \end{array}$		
$\begin{array}{l} Y_{3\text{-}2} \\ = 30026.7 - 0.09 \\ *X_1 - 2.9 * X_2 \\ +6.43 * 10^{-7} * X_1^2 \\ -1.24 * 10^{-12} * X_1^3 \end{array}$	Absence of structural breaks and structural outliers	0.005	<0.1	2%	98.4%	$\begin{array}{cccc} X_1 & ** & & \\ X_2 & * & & \\ X_1^2 & ** & & \\ X_1^3 & ** & & \\ X_1^3 & ** & & \end{array}$	No multi- collinearity between X ₁ and X ₂ is observed	$\begin{array}{l} \mbox{When X_1 changes by 1\%,} \\ \mbox{Y_{3-2} decreases from} \\ \mbox{-0.09% to -0.22%.} \\ \mbox{When X_2 changes by 1\%,} \\ \mbox{Y_{3-2} decreases from} \\ \mbox{-0.01% to -0.08%.} \end{array}$		
$\begin{array}{l} Y_{3\text{-}3} \\ = 74295.5 + 0.06 \\ *X_1 + 20.9 * X_2 \\ -2.67 * 10^{-7} * X_1^2 \end{array}$	Absence of structural breaks and structural outliers	0.003	<0.1	2%	95.9%	$\begin{array}{c} X_1 ** \\ X_2 *** \\ X_2^2 *** \\ X_1^2 *** \end{array}$	No multi- collinearity between X ₁ and X ₂ is observed	$\begin{array}{c} \mbox{When X_1 changes by 1\%,} \\ \mbox{Y}_{3\text{-}3}$ increases from 0.02\% \\ to 0.07\%. \\ \mbox{When X_2 changes by 1\%,} \\ \mbox{Y}_{3\text{-}3}$ increases from 0.08\% \\ to 0.12\%. \end{array}$		

Table 4. System of multiple and paired regression equations to describe the validated conceptual model.

Table 4. Cont.

Multiple Regression									
Equation	The Presence of Structural Breaks/Structural Outliers	Significance of Fisher's F-Test	P-Level (for F-Test)	Approximation Error of the Model	Multiple Coefficient of Determination R ²	The Statistical Significance for Each Coefficient	The Presence of Multi- collinearity	Analysis of the Relative Coefficients of Elasticity	
$\begin{array}{l} Y_{3-4} \\ = 96651.58 + 0.043 * X_2^2 \end{array}$	Insignificant structural breaks. Structural outlier in February.	0.03	<0.1	8%	54.7%	X ₂ ² **	-	$\begin{array}{l} \mbox{When X_2 changes by 1%,} \\ \mbox{Y_{3-4} changes from} \\ \mbox{-0.003% to -0.089%} \end{array}$	
$\begin{array}{l} Y_{3-5} \\ = 45471.8 - 0.14 \\ *X_1 + 1.9 * 10^{-6} * X_1^2 \\ -4.33 * 10^{-12} * X_1^3 \\ -0.09 * X_2^2 \\ +0.00013 X_2^3 \end{array}$	Absence of structural breaks and structural outliers	0.01	<0.1	1%	99.4%	$\begin{array}{c} X_1 & ** \\ X_1^2 & ** \\ X_1^3 & ** \\ X_2^2 & * \\ X_2^2 & * \\ X_2^3 & * \end{array}$	No multi- collinearity between X_1 and X_2 is observed	$\begin{array}{l} \mbox{When X_1 changes by 1%,} \\ \mbox{Y_{3-5} decreases from} \\ -0.06\% \mbox{ to -0.19%.} \mbox{ When} \\ \mbox{X_2 changes by 1%, Y_{3-5}} \\ \mbox{ decreases from -0.03%} \\ \mbox{ to -0.38%.} \end{array}$	
$\begin{array}{l} Y_{3-6} \\ = 47716.8 - 0.05 \\ *X_1 + 1.58 \\ *10^{-6} * X_1^2 \end{array}$	Insignificant structural breaks. Structural outlier in March.	0.09	<0.1	4%	61.5%	$X_1 ** X_1^2 *$	-	When X_1 changes by 1%, Y_{3-6} decreases from -0.02% to $-0.13%$	
$\begin{array}{l} Y_4 \\ = 1214415.4 \\ +4263.5 * X_2 + 1.87 \\ *10^{-5} * X_1^2 - 5.45 \\ *10^{-11} * X_1^3 - 17.7 \\ * X_2^2 + 0.017 * X_2^3 \end{array}$	No structural breaks, structural outliers are extremely insignificant	0.07	<0.1	2%	97%	$\begin{array}{c} X_2 * \\ X_1^2 * \\ X_1^3 * \\ X_2^2 * * \\ X_2^2 * * \\ X_2^3 * * \end{array}$	No multi- collinearity between X_1 and X_2 is observed	$\begin{array}{c} \mbox{When X_1 changes by 1%,}\\ \mbox{Y_4 increases from 0.04%}\\ \mbox{to 0.3\%$.}\\ \mbox{When X_2 changes by 1%,}\\ \mbox{Y_4 increases from 0.1%}\\ \mbox{to 0.65\%$.} \end{array}$	
$\begin{array}{l} Y_5 \\ = 54.5 + 0.0012 * X_1 \\ -8.22 * 10^{-15} * X_1^2 \end{array}$	Absence of structural breaks and structural outliers	0.0004	<0.1	14%	95.4%	$\begin{array}{c} X_1 *** \\ X_1^2 & *** \end{array}$	-	$\begin{array}{l} \mbox{When X_1 changes by 1%,} \\ \mbox{Y_5 increases from 0.38%} \\ \mbox{to 0.62%} \end{array}$	
$\begin{array}{l} Y_{6\text{-}1} \\ = 1347493.78 + 1.71 \\ *X_1 - 10367.4 * X_2 \\ -8.57 * 10^{-6} * X_1^2 \\ +0.71 * X_1^3 + 29.6 \\ *X_2^2 - 0.7 * X_2^3 \end{array}$	Absence of structural breaks and structural outliers	0.002	<0.1	0.15%	99.9%	$\begin{array}{c} X_1 & *** \\ X_2 & *** \\ X_1^2 & *** \\ X_1^3 & *** \\ X_2^3 & *** \\ X_2^2 & *** \\ X_2^3 & *** \end{array}$	No multi- collinearity between X_1 and X_2 is observed	When X_1 changes by 1%, Y ₆₋₁ increases from 0.23% to 0.25%. When X_2 changes by 1%, Y ₆₋₁ decreases from -3.21% to $-3.39%$.	

Table 4. Cont.	
----------------	--

Multiple Regression									
Equation	The Presence of Structural Breaks/Structural Outliers	Significance of Fisher's F-Test	P-Level (for F-Test)	Approximation Error of the Model	Multiple Coefficient of Determination R ²	The Statistical Significance for Each Coefficient	The Presence of Multi- collinearity	Analysis of the Relative Coefficients of Elasticity	
]	Paired regression					
$\begin{array}{l} Y_{6\text{-}2} \\ = 1.045 * Y_{6\text{-}1}{}^{1.075} \end{array}$	Insignificant structural breaks. Structural outlier in March.	<0.05	<0.05	2.7%	57%	Y ₆₋₁ ***	-	When Y_{6-1} changes by 1%, Y ₆₋₂ increases from 0.35% to 0.47%	
$\begin{array}{l} Y_{6-3} \\ = 0.0215 * Y_{6-1}{}^{0.9572} \end{array}$	Insignificant structural breaks. Structural outlier in the end of March.	<0.05	<0.05	3.6%	63.6%	Y ₆₋₁ ***	-	When Y ₆₋₁ changes by 1%, Y ₆₋₃ increases from 61% to 79%	
$\begin{array}{l} Y_{6-4} \\ = 5 * 10^7 * Y_{6-1} ^{-0.631} \end{array}$	Insignificant structural breaks. Structural outlier in June.	<0.05	<0.05	5.9%	11.6%	Y ₆₋₁ **	-	When Y_{6-1} changes by 1%, Y ₆₋₄ decreases from -0.68% to -1.9%	
		No	connection b	etween Y ₆₋₅ и Y ₆₋₁	(P-level > 0.05)				
$\begin{array}{l} Y_{6-6} \\ = 0.0001 * Y_{6-1} ^{1.8131} \end{array}$	Insignificant structural breaks. Structural outliers in March and June.	<0.05	<0.05	8.24%	30.9%	Y ₆₋₁ ***	-	When Y_{6-1} changes by 1%, Y ₆₋₆ increases from 0.7% to 1.2%	

***, **, and * indicate statistical significance at the 1%, 5%, and 10% levels, respectively. Potential heteroscedasticity is observed in all equations. Heteroskedasticity and autocorrelation consistent standard errors were used to provide an estimate of the covariance matrix of the parameters of a regression-type models (Paz 2022).

 X_1 and X_2 had a multidirectional effect on Y_{3-1} , i.e., the physical spread of the coronavirus decreased the average monthly nominal gross wages of employees in wholesale and retail trade, repair of motor vehicles, and motorcycles; while the informational spread of the coronavirus increased the indicator. When the physical spread changed by 1%, the average monthly nominal gross wages decreased from -0.9 to -0.15%; when the information spread of the coronavirus changed by 1%, the indicator increased from 0.05% to 0.07%.

 X_1 and X_2 decreased the values of Y_{3-2} , i.e., the physical and informational spread of the coronavirus decreased the average monthly nominal gross wages of employees in hotels and public catering businesses. When the physical spread changed by 1%, the average monthly nominal gross wages of employees in hotels and public catering businesses decreased from -0.09 to -0.22%; when the information spread of the coronavirus changed by 1%, the indicator decreased from -0.01 to -0.08%.

 X_1 and X_2 increased the values of Y_{3-3} , i.e., the physical and informational spread of the coronavirus increased the average monthly nominal gross wages of employees in information and communication activities. When the physical spread of coronavirus X_1 changed by 1%, the average monthly nominal gross wages of employees in information and communication activities increased from 0.02 to 0.07%; when the information spread of the coronavirus changed by 1%, the indicator increased from 0.08 to 0.12%.

 X_2 increased the values of Y_{3-4} , i.e., when the information spread of the coronavirus changed by 1%, the average monthly nominal gross wages of employees in financial and insurance activities increased from -0.003 to 0.089%.

 X_1 and X_2 decreased the values of Y_{3-5} , i.e., the physical and informational spread of the coronavirus decreased the average monthly nominal gross wages of employees in health and social service activities. When the physical spread of coronavirus X_1 changed by 1%, the average monthly nominal gross wages of employees in health and social service activities decreased from -0.06 to -0.19%; when the information spread, X_2 changed by 1%, the indicator decreased from -0.03 to -0.38%.

 X_1 decreased the values of Y_{3-6} , i.e., when the physical spread of the coronavirus changed by 1%, the average monthly nominal gross wages of employees in culture, sports, leisure, and entertainment activities decreased from -0.02 to -0.13%.

 X_1 and X_2 increased the values of Y_4 , i.e., the physical and informational spread of the coronavirus increased the employers' demand for employees, declared to the bodies of the employment service. When the physical spread of coronavirus X_1 changed by 1%, the employers' need for employees, declared to the employment service bodies, increased from 0.04 to 0.3%; when the informational spread changed by 1%, the indicator increased from 0.1 to 0.65%.

 X_1 increased the values of Y_5 , i.e., the physical spread of the coronavirus increased the workload of the unemployed population per 100 announced vacancies. When the physical spread of the coronavirus changed by 1%, the indicator increased from 0.38 to 0.62%.

 X_1 and X_2 had a multidirectional effect on Y_{6-1} , i.e., the physical spread of the coronavirus increased the number of search queries on the Yandex search engine "удаленная работа" (remote work), while the informational spread of coronavirus decreased the indicator. When the physical spread of the coronavirus changed by 1%, the number of search queries increased from 0.23 to 0.25%; when the information spread of the coronavirus changed by 1%, the indicator decreased from -3.21 to -3.39%.

Paired regression. Y₆₋₁ increased the values of Y₆₋₂, i.e., search queries on the Yandex search engine "удаленная работа" (remote work) increased the number of search queries "пособие по безработице" (unemployment benefit). When search queries on the Yandex search engine "удаленная работа" (remote work) changed by 1%, search queries "пособие по безработице" (unemployment benefit) increased from 0.35 to 0.47%.

 Y_{6-1} increased the values of Y_{6-3} , i.e., search queries on the Yandex search engine "удаленная работа" (remote work) increased the number of search queries "закрыть бизнес" (close a business). When search queries on the Yandex search engine "удаленная

работа" (remote work) changed by 1%, the search queries "закрыть бизнес" (close a business) increased from 61 to 79%.

 Y_{6-1} decreased the values of Y_{6-4} , i.e., search queries on the Yandex search engine "удаленная работа" (remote work) decreased the number of search queries "открыть бизнес" (open a business). When search queries on the Yandex search engine "удаленная работа" (remote work) changed by 1%, the search queries "открыть бизнес" (open a business) decreased from -0.68 to -1.9%.

 Y_{6-1} increased the values of Y_{6-6} , i.e., search queries on the Yandex search engine "удаленная работа" (remote work) increased the number of search queries "онлайнкурсы" (online courses). When search queries on the Yandex search engine "удаленная работа" (remote work) changed by 1%, the search queries "онлайн-курсы" (online courses) increased from 0.7 to 1.2%.

Thus, the following systemic conclusions can be drawn:

- 1. The spread of the new coronavirus infection has indeed contributed to an increase in the unemployment rate in the Russian labor market (see equations Y_1 and Y_2).
- The impact of the physical and informational spread of coronavirus on the dynamics of the average monthly nominal gross wages of employees by type of economic activity can be described as follows:
 - for the section "Wholesale and retail trade; repair of motor vehicles and motorcycles" wages increased in the period January to February 2020, which may be primarily due to the fear that arose in the Internet environment in anticipation of the spread of a new infection, then fell from March to May 2020, after which it stabilized. Interestingly, the physical spread of coronavirus negatively affected the average wage level, while the informational spread did it in a positive way (see equation Y₃₋₁).
 - for the section "Hotels and public catering business", the average level of wages demonstrated a decrease from January to April 2020. Starting from May, the analyzed values gradually levelled out (see equation Y₃₋₂).
 - for the section "Information and communication activities", an increase in the average level of wages happened in the period from January to April 2020, since the physical and informational spread of coronavirus contributed to the intensification of activities related to the creation of content of various forms; in April to May the impact of coronavirus on the analyzer started to decline (see equation Y₃₋₃).
 - for the section "Financial and insurance activities", the model demonstrated an increase in average wages from January to March 2020. Further, from March to August, there was a negative dynamic in average wages. It is worth mentioning that in the process of optimization by the P-level criterion, the X₁ indicator (physical spread of coronavirus) was completely excluded from this model, see equation Y₃₋₄.
 - the section "Health and social service activities" was characterized by an unstable change in the average level of wages from January to April 2020, however, since April, the average level of wages increased rapidly and reached its peak values in June 2020 (see equation Y₃₋₅).
 - the section "Culture, sports, leisure, and entertainment activities" was characterized by negative impact of coronavirus spread on average wages, and in this case, we are talking only about the physical spread of coronavirus, since according to the P-level criterion, indicator X₂ (informational spread of coronavirus) was completely excluded from the model, see equation Y₃₋₆.
- 3. There was a gradual decrease in the demand of employers for employees from January to April 2020. Further, the physical and informational spread of coronavirus, after reaching its peak values in April–May, begins to invariably increase the demand of employers for employees; and it is noteworthy that the informational spread of coronavirus had the greater impact on Y_4 (see equation Y_4).

- 4. With regard to the impact of coronavirus spread on the workload of unemployed population per 100 announced vacancies from January to August 2020, the analyzed indicator increased sharply since March 2020. Such dynamics speak about the increase in the number of citizens wishing to start working, and an increase in competition for every vacancy. In this model, X₂ (informational spread of coronavirus) was completely excluded according to the P-level criterion, that is, the described dependence was a consequence of the physical spread of coronavirus only (see equation Y₅).
- 5. The influence of the spread of coronavirus on the dynamics of search query "remote work" on the Yandex search engine from January to August 2020 was also proved. The increase in the number of search queries from February to April may be due to the physical spread of coronavirus in Russia and the lack of sufficient information about the new disease—people were afraid of its potential impact on the labor market, therefore, they were looking for ways to make money in the new reality. In general, it was found that the physical spread of coronavirus increased the number of related search queries on the Yandex search engine from January to August 2020, while informational spread of coronavirus, on the contrary, reduced the number of these search queries, and it was the latter that had the greatest impact on Y₆₋₁, see equation Y₆₋₁.
- 6. As for the dynamics of related search queries on the Yandex search engine, the following dependencies were identified:
 - analysis of the dynamics of the search query "unemployment benefit" demonstrated the presence of a structural outlier in March 2020, which is quite natural: it was in March that the first cases of COVID-19 infection were registered in Russia, and there was a massive closure of enterprises due to the introduction of severe restrictive measures, people literally remained without means of livelihood, therefore, they showed a particular interest in possible support from the state in the form of unemployment benefits. Overall, the change in the number of searches for "remote work" contributed to an increase in the number of searches for "unemployment benefit" in March 2020; starting from April, the number of searches for "unemployment benefit" gradually began to decline (see equation Y_{6-2}).
 - analysis of the dynamics of the search query "close a business" on the Yandex search engine also demonstrated the presence of a structural outlier in March 2020: as mentioned earlier, in early March, the first cases of COVID-19 infection were registered in Russia, there was a consistent introduction of severe restrictive measures, and already at the end of the month, many enterprises were closed due to unprofitability and the impossibility of further functioning, thus, people began to especially actively search for relevant information on the Internet. The structural outlier was also observed in August 2020; this point can primarily be explained by the seasonal nature of some types of business (see equation Y₆₋₃).
 - analysis of the dynamics of the search query "open a business" on the Yandex search engine shows the presence of a structural outlier in June 2020, which can also be explained by seasonal specifics, the beginning of the tourist season, as well as the gradual removal of some restrictions in Russia. However, the model shows a negative trend in the "open a business" search query over the analyzed period. Y₆₋₁ has a negative impact on the dynamics of Y₆₋₄, meaning that the dynamics of the search query "remote work" invariably reduce the number of search queries "open a business" (see equation Y₆₋₄).
 - analysis of the dynamics of the search query "self-employment" showed no connection with the dynamics of the search query "remote work"; this is the only model that has not been confirmed.
 - analysis of the dynamics of the search query "online courses" shows the presence of structural outliers in March and June 2020. The structural outlier in March may be associated with the tense situation in connection with the spread of COVID-19,

the anxiety of citizens was accompanied by a decrease in interest in online courses and an increase in interest in other types of information (in particular, the search for information on measures of support from the state during the pandemic). Structural outliers in June may be related to the onset of the holiday season (see equation Y_{6-6}).

4. Discussion

Based on the data obtained, it can be concluded that the presence of most of the hypothesized links was confirmed.

Thus, the impact of the physical and informational spread of coronavirus from January to August 2020 on the following elements of the Russian labor market was confirmed: number of officially registered unemployed; total number of unemployed; average monthly nominal gross wages by such types of economic activity as "Wholesale and retail trade, repair of motor vehicles and motorcycles"; "Hotels and public catering business"; "Information and communication activities"; "Health and social service activities"; dynamics of the employers' demand for employees, declared to the bodies of the employment service; dynamics of the search query "remote work" on the Yandex search engine. As part of the paired regression analysis, the influence of the numbers of the search query "remote work" on the number of such search queries as "unemployment benefit", "close a business", "open a business", and "online courses" was also confirmed.

However, several hypotheses have not been statistically confirmed. The study found that the physical spread of coronavirus did not affect the average monthly nominal wages for the type of economic activity "Financial and insurance activities"—this indicator is only influenced by the informational spread of coronavirus. The influence of the informational spread of coronavirus on the average monthly nominal gross wages for the type of economic activity "Culture, sports, leisure, and entertainment activities", as well as on the workload of the unemployed population per 100 declared vacancies, also has not been confirmed—these indicators are only influenced by the physical spread of coronavirus. As part of the paired regression analysis, we had to refute the hypothesis that "remote work" searches influence "self-employment" searches. The assumption that the pandemic contributed to a decrease in employers' demand for employees also has not been confirmed.

The analysis of the statistical dataset made it possible to clarify and supplement the theoretical basis of this study. Thus, the impact of the coronavirus pandemic in Russia on the growth of unemployment was confirmed. In the paper, the focus is set on the employees and the average rates of their wages. Since citizens and income are broader indicators, commenting on the statement that there is no direct effect of the pandemic on the average income of citizens would be incorrect. Nevertheless, the analysis established a clear relationship between the spread of coronavirus infection and changes in the average wages of employees. It should be especially noted the specificity of the influence of the informational and physical forms of coronavirus spread on the analyzed indicator. In most cases, the change in average wages was influenced by both forms of the spread of coronavirus infection, and only in two cases out of seven was it identified that the influence of only one form of coronavirus spread on the analyzed indicator.

In some cases, the multidirectional influence of the informational and physical forms of coronavirus spread on the average level of wages has been revealed. It can be concluded that there are blocks of professional activities that are more sensitive to impulses coming to the real world from the information world.

The assumptions that employees in the IT professions are less susceptible to the negative effects of epidemiological outbreaks have been partly confirmed. Nevertheless, it is impossible to say unequivocally that the pandemic led to a large redistribution of employees in the labor market in Russia: as part of the analysis of paired regressions, it was found that the majority of Russians quickly adapted to the changing conditions during a difficult epidemiological situation and continue to work in their specialization. The most

significant change was not a change in the field of professional activity, but a change in the form of employment: from freelance to hired labor.

Within the framework of the study, the block devoted to the study of the dynamics of changes in related search queries regarding the search query "remote work" should be highlighted. The study of these dependencies indirectly allowed to reveal the logic of the behavior of the Russian society during the spread of the new coronavirus infection. Of course, it cannot be said that the study of paired regressions fully describes the logic of people's behavior during the pandemic (to establish such connections it is necessary to analyze a much larger array of search queries), nevertheless, it is possible to draw conclusions how much society was ready for the changes that took place, to what extent citizens were ready to change their behavior patterns in a crisis.

The dynamics of the numbers of the search query "remote work" had a 70% impact on the dynamics of the numbers of the search query "close a business", which is the most significant indicator of elasticity coefficient in the framework of all validated regression equations. This means that most of the people who showed interest in working from home were most likely forced to stop their entrepreneurial activity, which means that they had to move from the model of working "for oneself" to the model of working "for someone else"; someone whose business has not been affected so greatly by the spread of the coronavirus infection and consistently imposed restrictions. It is noteworthy that the more people are interested in remote work, the less they show interest in starting their own business.

In addition, within the framework of paired regression, we analyzed the dynamics of changes in the search query "online courses" in relation to the query "remote work". The coefficient of elasticity for this variable showed values of less than 1%. Thus, it can be assumed that the bulk of society interested in switching to remote work during the spread of the new coronavirus infection in Russia was generally satisfied with the area of professional activity that they had been engaged in before the onset of the pandemic. A smaller proportion of citizens nevertheless decided to master new skills necessary to continue working in the context of the "coronavirus" reality.

The elasticity coefficient for the search query " unemployment benefit" as part of testing the paired regression model showed the lowest values -0.41%. Thus, people were less interested in support from the state in the context of remote employment. This logic of behavior can be explained by the fact that during the period of the spread of COVID-19 and the introduction of restrictive measures, there was an opinion in the Russian society that remote work was nothing more than a new form of employment and it is quite equivalent to the usual way of working, which means that can also provide an acceptable level of earnings.

Essentially, the conducted research confirms the idea that along with the objective world, there is also the information world, the significance of which cannot be ignored since it exerts its influence on the totality of processes and phenomena in the objective world. Moreover, as part of the study, it was found that the influence of the information environment, namely the informational spread of coronavirus, had an even greater impact than the physical spread.

As part of the analysis of multiple regressions, the "delay effect of physical consequences" was discovered. It means that the consequences of the informational spread of coronavirus, in some cases, brought a return to the transformation of the objective world earlier than the consequences of the physical spread of coronavirus.

Within the framework of the study, it should also be noted that the information environment does not always have an impact with the same directionality as the objective environment. In several cases, the inverse dependences of the informational and physical spread of coronavirus on the elements that characterize the labor market were revealed. This, among other things, can be explained by the mentioned "delay effect of physical consequences" phenomenon. Thus, the physical spread of coronavirus has a direct impact on the elements of the labor market, and informational spread, in addition to direct impact, also has an indirect impact on the transformation of the external environment, as well as the behavior of society.

Thus, it seems logical to conclude that the information world has a transformational impact on the external environment, therefore, the physical and informational forms of the spread of coronavirus are related to each other, which is why a systematic management of these factors in order to minimize the negative impact of COVID-19 on the labor market in Russia is needed.

In the context of widespread informatization of society, ignoring fluctuations in the information environment is unreasonable because it is not only capable of influencing the processes of the objective world, but also can exert a much stronger influence than material factors. In this regard, the speed and the quality of information flow related to COVID-19 should be paid attention first. It is the quality of information related to the topic of coronavirus that can become a defining issue in minimizing negative impacts on the labor market, as well as the psychoemotional state of people. The more the Internet environment is saturated with "empty" information that does not give the user an objective assessment of the current situation, the faster the growth of uncontrolled, impulsive actions of the people will be. That firstly happened in the first quarter of 2020. The fear that struck the country during the onset of the pandemic contributed to the growth of social tension and confusion, which, in turn, impacted on the real processes and phenomena of the physical world (the economic state of the labor market in Russia).

5. Conclusions

The findings obtained lead to the conclusion that the coronavirus pandemic contributed to an increase in the number of unemployed and had a decisive impact on the change in average wages. It was also revealed that in the conditions of wide informatization of society, special attention should be paid to the information environment. The so-called "delay effect of physical consequences" was identified: the consequences of the informational spread of coronavirus, in some cases, brought a return to the transformation of the phenomena of the material world earlier than the consequences of the physical spread of coronavirus, which had an impact on the processes of the material world with a certain time delay. The study also established the rapid adaptation of Russian society to the new conditions of remote employment.

It is necessary to systematically influence the physical and informational spread of coronavirus in order to minimize the negative consequences of the pandemic on the labor market. Methods for the implementation of this impact can be conditional, in accordance with the basic division of distribution types into two categories—physical and informational. The physical methods should primarily include the strengthening of the predictive properties of the development of medical systems. This strengthening can be manifested in an increase in the frequency of updating the database of medicines and a partial transition of medical organizations to notification financing, which implies the provision of funds requested by a medical organization from the federal or regional budget without examination of the application and outside the established schedule. Information methods primarily imply the formation of a directed information (primarily news) stream, characterized by the stabilization of the coronavirus topic within the general information context. In the context of Russian reality, minimizing "empty" news blocks, providing only meaningful information related to the coronavirus, and excluding the possibility of manipulating the public for the sake of personal political and economic interests, can contribute to the early stabilization of the Russian economy and the labor market from the consequences of COVID-19.

The study can be improved by investigating COVID-19's impact on a wider range of areas of professional activities and taking into consideration more complex mechanisms, related to government policies, lockdowns and etc., influencing unemployment and other macroeconomic indicators. Moreover, a more profound exploration of citizens' psycho-

emotional state of mind and a broader selection of search queries on the Yandex search engine during the pandemic period would increase the significance of the following studies.

In spite of the fact that this study examines the impact of COVID-19 on the most affected sector of the Russian economy, the significance of the study to the whole Russian labor market is beyond question due to the high share of the selected sector in the total GDP of Russia and the high share of the able-bodied population of the Russian economy employed in the selected service sector branches.

The study confirms that coronavirus' physical spread directly impacted on elements of the Russian labor market, and informational spread indirectly impacted on the transformation of the external environment, as well as the behavior of society, which leads to the necessity of modeling information flows to minimize negative economic effects on the Russian labor market. That means that a similar influence may take place on international labor markets, which determines the possibility to apply the results of this study by authors outside Russia.

Author Contributions: Conceptualization, D.R.; methodology, A.I., E.K. and O.K.; software, A.I.; validation, A.I.; formal analysis, A.I.; investigation, A.I., E.K. and O.K.; resources, D.R.; data curation, O.K.; writing—original draft preparation, A.I., E.K. and O.K.; writing—review and editing, D.R. and A.I.; visualization, A.I.; supervision, D.R.; project administration, E.K.; funding acquisition, D.R. All authors have read and agreed to the published version of the manuscript.

Funding: This research was funded by Ministry of Science and Higher Education of the Russian Federation under the strategic academic leadership program 'Priority 2030' [(Agreement 075-15-2021-1333 dated 30 September 2021)].

Institutional Review Board Statement: Not applicable.

Informed Consent Statement: Not applicable.

Data Availability Statement: All used data are placed in the public domain and are available at the links: https://rosstat.gov.ru/ (accessed on 25 May 2022); https://datalens.yandex/7o7is1q6ikh23? tab=X1&utm_source=cbmain (accessed on 25 May 2022); https://wordstat.yandex.ru (accessed on 25 May 2022).

Acknowledgments: The research is partially funded by the Ministry of Science and Higher Education of the Russian Federation under the strategic academic leadership program 'Priority 2030' (Agreement 075-15-2021-1333 dated 30 September 2021).

Conflicts of Interest: The authors declare no conflict of interest.

References

- Adams-Prassl, Abi, Teodora Boneva, Marta Golin, and Christopher Rauh. 2020. Inequality in the impact of the coronavirus shock: Evidence from real time surveys. *Journal of Public Economics* 189: 104245. [CrossRef]
- Almomani, Hesham, and Wael Al-Qur'an. 2020. The extent of people's response to rumors and false news in light of the crisis of the Corona virus. *Annales Médico-Psychologiques, Revue Psychiatrique* 178: 684–89. [CrossRef] [PubMed]
- Anser, Muhammad Khalid, Zahid Yousaf, Muhammad Azhar Khan, Abdelmohsen A. Nassani, Saad M. Alotaibi, Muhammad Moinuddin Qazi Abro, Xuan Vinh Vo, and Khalid Zaman. 2020. Does communicable diseases (including COVID-19) may increase global poverty risk? A cloud on the horizon. *Environmental Research* 187: 109668. [CrossRef] [PubMed]
- Douglass, John Aubrey. 2020. Higher Education Is Key for the Post-COVID-19 Economic Recovery. Berkeley Blog, April 27. Available online: https://blogs.berkeley.edu/2020/04/27/higher-education-is-key-for-the-post-covid-19-economic-recovery (accessed on 25 May 2022).
- Forman, Rebecca, Rifat Atun, Martin McKee, and Elias Mossialos. 2020. 12 Lessons learned from the management of the coronavirus pandemic. *Health Policy* 124: 577–80. [CrossRef] [PubMed]
- Karlsson, Martin, Therese Nilsson, and Stefan Pichler. 2014. The impact of the 1918 Spanish flu epidemic on economic performance in Sweden: An investigation into the consequences of an extraordinary mortality shock. *Journal of Health Economics* 36: 1–19. [CrossRef] [PubMed]
- Laing, Timothy. 2020. The economic impact of the Coronavirus 2019 (COVID-2019): Implications for the mining industry. *The Extractive Industries and Society* 7: 580–82. [CrossRef] [PubMed]
- Lyócsa, Štefan, Eduard Baumöhl, Tomáš Výrost, and Peter Molnár. 2020. Fear of the coronavirus and the stock markets. *Finance Research Letters* 36: 101735. [CrossRef] [PubMed]

- Official News Group. n.d. Official News Group of *RBC (RosBusinessConsulting)* in Vkontakte. Available online: https://vk.com/rbc (accessed on 25 May 2022). (In Russian).
- Paz, Lourenço S. 2022. The China Shock Impact on Labor Informality: The Effects on Brazilian Manufacturing Workers. *Economies* 10: 109. [CrossRef]
- Rodionov, Dmitry Grigorievich, Evgenii Alexandrovich Konnikov, and Dmitry Aleksandrovich Alfer'ev. 2020. Informacionnyj kapital predpriyatiya kak celevoj pokazatel' razvitiya v ramkah cifrovyh ekonomicheskih system [Information capital of an enterprise as a target indicator of development within the framework of digital economic systems]. *Ekonomicheskie Nauki* 190: 131–37.
- Russian Federal State Statistics Service. n.d. Russian Federal State Statistics Service: Socio-Economic Situation in Russia January– August 2020. Available online: https://rosstat.gov.ru/storage/mediabank/eSPOpFTC/osn-08-2020.pdf (accessed on 25 May 2022). (In Russian)
- Sadik-Zada, Elkhan Richard. 2020. Addressing the Growth and Employment Effects of the Extractive Industries: White and Black Box Illustrations from Kazakhstan. *Post Communist Economies* 33: 402–34. [CrossRef]
- Sadik-Zada, Elkhan Richard, Wilhelm Loewenstein, and Yadulla Hasanli. 2021. Production linkages and dynamic fiscal employment effects of the extractive industries: Input-output and nonlinear ARDL analyses of Azerbaijani economy. *Mineral Economics* 34: 3–18. [CrossRef]
- Tisdell, Clement A. 2020. Economic, social, and political issues raised by the COVID-19 pandemic. *Economic Analysis and Policy* 68: 17–28. [CrossRef] [PubMed]
- Yandex DataLens Public. n.d. Yandex DataLens Public: Coronavirus Dashboard. Available online: https://datalens.yandex/7o7is1q6 ikh23?tab=X1&utm_source=cbmain (accessed on 25 May 2022). (In Russian).
- Yandex Wordstat. n.d. Yandex Wordstat: Statistics of Search Queries in Yandex. Available online: https://wordstat.yandex.ru (accessed on 25 May 2022). (In Russian).