



Article

Proton and Electron Irradiations of CH₄:H₂O Mixed Ices

Duncan V. Mifsud ^{1,2,*}, Péter Herczku ², Béla Sulik ², Zoltán Juhász ², István Vajda ², István Rajta ², Sergio Ioppolo ^{3,4}, Nigel J. Mason ^{1,2}, Giovanni Strazzulla ⁵ and Zuzana Kaňuchová ^{6,*}

- Centre for Astrophysics and Planetary Science, School of Physics and Astronomy, University of Kent, Canterbury CT2 7NH, UK
- ² Institute for Nuclear Research (Atomki), H-4026 Debrecen, Hungary
- ³ Centre for Interstellar Catalysis (InterCat), Department of Physics and Astronomy, University of Aarhus, 8000 Aarhus, Denmark
- School of Electronic Engineering and Computer Science, Queen Mary University of London, London E1 4NS, UK
- ⁵ INAF Osservatorio Astrofisico di Catania, I-95123 Catania, Italy
- Astronomical Institute, Slovak Academy of Sciences, SK-059 60 Tatranská Lomnica, Slovakia
- * Correspondence: dm618@kent.ac.uk (D.V.M.); zkanuch@ta3.sk (Z.K.)

Abstract: The organic chemistry occurring in interstellar environments may lead to the production of complex molecules that are relevant to the emergence of life. Therefore, in order to understand the origins of life itself, it is necessary to probe the chemistry of carbon-bearing molecules under conditions that simulate interstellar space. Several of these regions, such as dense molecular cores, are exposed to ionizing radiation in the form of galactic cosmic rays, which may act as an important driver of molecular destruction and synthesis. In this paper, we report the results of a comparative and systematic study of the irradiation of CH_4 : H_2O ice mixtures by 1 MeV protons and 2 keV electrons at 20 K. We demonstrate that our irradiations result in the formation of a number of new products, including both simple and complex daughter molecules such as C_2H_6 , C_3H_8 , C_2H_2 , CH_3OH , CO_2 , and probably also H_2CO . A comparison of the different irradiation regimes has also revealed that proton irradiation resulted in a greater abundance of radiolytic daughter molecules compared to electron irradiation, despite a lower radiation dose having been administered. These results are important in the context of the radiation astrochemistry occurring within the molecular cores of dense interstellar clouds, as well as on outer Solar System objects.

Keywords: astrochemistry; molecular astrophysics; radiation chemistry; methane ice; water ice



Citation: Mifsud, D.V.; Herczku, P.; Sulik, B.; Juhász, Z.; Vajda, I.; Rajta, I.; Ioppolo, S.; Mason, N.J.; Strazzulla, G.; Kaňuchová, Z. Proton and Electron Irradiations of CH₄:H₂O Mixed Ices. *Atoms* **2023**, *11*, 19. https://doi.org/10.3390/ atoms11020019

Academic Editor: Jean-Christophe Pain

Received: 13 December 2022 Revised: 17 January 2023 Accepted: 20 January 2023 Published: 22 January 2023



Copyright: © 2023 by the authors. Licensee MDPI, Basel, Switzerland. This article is an open access article distributed under the terms and conditions of the Creative Commons Attribution (CC BY) license (https://creativecommons.org/licenses/by/4.0/).

1. Introduction

A comprehensive understanding of the chemistry of carbon-bearing molecules in space is necessary in order to quantitatively study the extent of organic chemistry in extraterrestrial environments, including reactions that may lead to the formation of complex organic molecules of inherent interest to biology and biochemistry. A number of carbon-bearing molecules have been detected in interstellar space, ranging in structural complexity from methylidyne radicals, CH, to fullerenes such as buckminsterfullerene, C_{60} , and rugby-ballene, C_{70} [1]. Methane, CH₄, is the simplest saturated organic molecule that is known to exist in the interstellar medium, having originally been observed in both the solid and gas phases towards the young stellar object NGC 7538 IRS 9 [2].

The initial observations of interstellar CH_4 found that a large fraction was locked away in interstellar icy grain mantles, thus suggesting a synthesis pathway that relied upon reactions in the solid phase. Indeed, recent experimental studies have demonstrated that carbon and hydrogen atom addition reactions on the surfaces of interstellar dust grains are able to produce CH_4 , and that the rate of formation is twice as high when CH_4 is formed in an ice that is rich in solid water, H_2O [3]. Such experimental results complement the previously observed correlations between CH_4 and H_2O ices in interstellar icy grain

Atoms 2023, 11, 19 2 of 13

mantles observed towards low-mass young stellar objects [4]. CH_4 has also been observed in comets [5–7], implying the possible survival of interstellar CH_4 during the processes of stellar and planetary system formation. Cometary impacts could indeed have played a key role in the delivery of CH_4 to various planetary-like bodies in the Solar System, such as Titan or Pluto [8,9].

Interstellar and outer Solar System environments are characterized by chemistry driven by ionizing radiation mediated by galactic cosmic rays or the solar wind. As such, it is conceivable that the radiation chemistry of CH₄ in interstellar or outer Solar System ices could be a driver towards the formation of complex organic molecules in these environments. Such radiation chemistry is known to be driven by the release of several thousand low-energy secondary electrons along the track of the irradiating particle [10,11]. Previous laboratory studies have investigated the radiation chemistry of pure CH₄ astrophysical ice analogues using keV-MeV ions and electrons [12-16], and have demonstrated the formation of various daughter hydrocarbons, including ethane, C_2H_6 ; propane, C_3H_8 ; ethene, C₂H₄; and ethyne, C₂H₂, as well as several radical species sourced from their mono-dehydrogenation. When mixed with other molecules, irradiated CH₄-containing ices yield even more complex molecules: electron-irradiated mixtures with phosphine, PH₃, yield methylphosphanes as large as CH₃P₈H₉ [17], while the formation of higher-order carboxylic acids such as decanoic acid, C₉H₁₉COOH, has been reported in irradiated mixtures with carbon dioxide, CO₂ [18]. The inclusion of nitrogen-bearing molecules, such as ammonia, NH₃, into electron-irradiated CH₄:CO₂ mixed ices has also been shown to result in the formation of glycine [19], a proteinogenic amino acid of direct relevance to biology.

Of interest to this present study is the radiation chemistry occurring in CH₄:H₂O mixed ices due to the ubiquity of H_2O ices within astronomical environments [20], as well as the apparent association of CH_4 formation with H_2O -rich environments [2,3]. This radiation chemistry has been considered by previous experimental studies [21-24], which have shown that alcohols, higher hydrocarbons, and methanal, H_2CO , are among the readily produced closed-shell daughter molecules. For instance, the study of Wada et al. [22] considered the low-energy electron irradiation of CH₄:H₂O ices at 10 K and found that methanol, CH₃OH, is the major daughter molecule of this process and is formed by the combination of hydroxyl, OH, and methyl, CH₃, radicals, or alternatively by the insertion reaction between methylene radicals, CH₂ and H₂O. In their study on the irradiation of CH₄:H₂O ices by 40 MeV nickel ions at 15 K, Mejía et al. [23] were able to additionally demonstrate the formation of ethanol, C₂H₅OH; ethanal, CH₃CHO; and methanoic acid, HCOOH, along with simpler molecules such as carbon monoxide, CO; CO₂, and H_2 CO. Similar results were reported by Krim and Jonusas [24], who also reported the formation of a number of ether molecules, as well as glycolaldehyde, HOCH2CHO, after the irradiation of a CH₄:H₂O ice by vacuum-ultraviolet photons at 3 K.

To the best of our knowledge, however, no previous study has comparatively investigated the radiation chemistry induced in CH_4 : H_2O ices by different types of energetic processing, despite the evident astrochemical importance of such ices. Understanding the potential differences in the radiation chemistries induced by different processing types is important since different astronomical environments are subject to different combinations of ion, electron, and ultraviolet photon irradiations and the predominance of one type of energetic processing over another may lead to the production of distinctive daughter molecules in varying abundances. Indeed, the work of Moore and Hudson [25] demonstrated that several daughter molecules produced after the proton irradiation of CH_4 ices mixed with either CO or molecular nitrogen, N_2 , are not produced after similar irradiations using ultraviolet photons. Baratta et al. [12] also performed a comparative study in which they investigated the irradiation of pure CH_4 ices by 30 keV He^+ and 10.2 eV photons and found that similar administered doses resulted in a greater extent of CH_4 destruction and daughter molecule formation in the case of the He^+ irradiation. Indeed, they observed that C_2H_6 , itself formed from the dissociation of the CH_4 parent species, began to decay after a

Atoms 2023, 11, 19 3 of 13

dose of approximately 30 eV per 16 u had been administered via He⁺ irradiation; such an observation was not made during irradiation with 10.2 eV photons.

In this paper, we present the results of a systematic and comparative study looking into the irradiation of CH_4 : H_2O mixed ices using 1 MeV protons and 2 keV electrons so as to characterize the differences in daughter molecule formation and abundances between the different types of energetic processing. The experimental methodology used to carry out this study is described in Section 2, while our results are presented in Section 3 and are discussed in the context of their applicability to astrochemistry. A summative conclusion is given in Section 4.

2. Methodology

The experimental work was carried out using the Ice Chamber for Astrophysics—Astrochemistry (ICA) at the Institute for Nuclear Research (Atomki) in Debrecen, Hungary. This set-up has been described in great detail in previous publications [26,27] and so, in this paper, we limit ourselves to only the most salient details. The ICA is an ultrahigh-vacuum compatible steel chamber with a base pressure of a few 10⁻⁹ mbar, which is achieved through the combined action of a turbomolecular pump and a dry rough pump. In the center of the chamber is a gold-coated oxygen-free high-conductivity copper sample holder into which a maximum of four zinc selenide, ZnSe, substrates may be mounted (Figure 1). The sample holder and the substrates may be cooled to 20 K through contact with the cold finger of a closed-cycle helium cryostat, although an operational temperature range of 20–300 K is available.

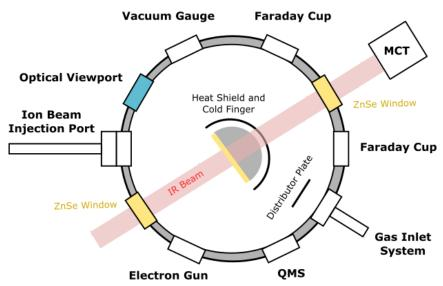


Figure 1. Top-view schematic diagram of the ICA set-up. Figure reproduced from Mifsud et al. [27] with the kind permission of the European Physical Journal (EPJ).

 CH_4 : H_2O astrophysical ice analogues were prepared on the ZnSe substrates by background deposition of a gas mixture at 20 K. The gas mixture was first prepared in a mixing line with the desired stoichiometric ratio (CH_4 : H_2O = 5:2) by introducing CH_4 gas (Linde; 99.5% purity) and H_2O vapor (from a high-purity liquid sample that had been de-gassed by performing several freeze–pump–thaw cycles using liquid nitrogen). The gas mixture was then dosed into the main chamber at a pressure of a few 10^{-6} mbar until ices of approximately 0.25 μ m thickness were prepared. The deposition and growth of the ices were monitored in situ using Fourier-transform mid-infrared transmission absorption spectroscopy (resolution = 1 cm $^{-1}$; spectral range = 4000–650 cm $^{-1}$) and an external MCT detector. Once deposited, a pre-irradiation mid-infrared spectrum was acquired, which

Atoms 2023, 11, 19 4 of 13

allowed us to quantify the column densities (N, molecules cm⁻²) of the deposited molecules via Equation (1):

$$N = \frac{P\ln(10)}{A_{\gamma}} \tag{1}$$

where P is the area of a characteristic absorption band (cm⁻¹) of the species of interest and $A_{\rm V}$ is its associated integrated band strength constant (cm molecule⁻¹). The factor of ln(10) allows for the relation of P (which is measured from spectra on an absorbance scale) to $A_{\rm V}$ (which is measured on an optical depth scale). Deposited CH₄:H₂O ices were then exposed either to a 1 MeV proton beam delivered by a Tandetron particle accelerator [28,29] or to a 2 keV electron beam delivered by an electron gun mounted directly to one of the side ports of the ICA [27]. The homogeneities, profiles, and currents of the proton and electron beams were respectively assessed using the methods described in Herczku et al. [26] and Mifsud et al. [27] prior to commencing the irradiation of the ices. Beam currents were measured to be 290 nA in the case of the proton beam and 5.7 μ A in the case of the electron beam. Additional mid-infrared spectra were collected throughout the irradiation process so as to identify the formation of daughter molecules. A summary of the experiments conducted in this study (including information on the physical parameters required to perform quantitative analysis) is provided in Table 1.

Table 1. Summary of the experiments performed in this study.

Parameter —	Experiments	
	1	2
CH ₄ column density (10 ¹⁷ cm ⁻²) ^a	3.24	3.91
H_2O column density $(10^{17} \text{ cm}^{-2})^b$	1.29	1.59
Projectile	1 MeV proton	2 keV electron
Projectile stopping power (eV Å ⁻¹) ^c	2.1	0.9
Fluence delivered (cm ⁻²)	$4.95 imes 10^{15}$	$4.16 imes 10^{16}$
Dose delivered (eV per 16 u)	46.30	168.42
Irradiation temperature (K)	20	20
Ice thickness (µm)	0.22	0.27

^a Calculated using the area of the v_4 mode at ~1300 cm⁻¹ assuming $A_v = 1.03 \times 10^{-17}$ cm molecule⁻¹ [30].

3. Results and Discussion

The mid-infrared spectra of the $CH_4:H_2O$ ices after their preparation at 20 K, as well as during their processing by 1 MeV proton and 2 keV electron irradiation, are given in Figure 2. Upon preparation, various mid-infrared absorption features are immediately apparent, such as the v_4 (1300 cm⁻¹), $v_2 + v_4$ (2816 cm⁻¹), v_1 (2901 cm⁻¹), and v_3 (3011 cm $^{-1}$) modes of CH₄ [16], as well as the v_L (713 cm $^{-1}$), v_2 (1634 cm $^{-1}$), and v_s (3370 cm^{-1}) modes of H_2O [33]. Of particular interest is the single, strong absorption band present at around 3616 cm⁻¹, which is attributed to the hydroxyl dangling bond vibration of H₂O [33–36]. In pure H₂O ices, the dangling bond vibration typically presents as two weak absorption features; however, when mixed with CH₄, these dangling bond absorption bands merge into one significantly stronger band, which is red-shifted to lower wavenumbers. This phenomenon has been studied in detail by Gálvez et al. [37] and Herrero et al. [38], who demonstrated that this could be ascribed to the interaction of CH_4 with microporous H_2O and that the intensity of the band increases with increasing CH_4 content in the mixed ice. Given that our ice is rich in CH_4 ($CH_4:H_2O = 5:2$), it is therefore not surprising that the hydroxyl dangling bond absorption band is one of the strongest features in the acquired mid-infrared spectra (Figure 2). The interaction of CH₄ with microporous H₂O is also responsible for the appearance of the symmetry-forbidden v_1 mode of CH₄, which is present in our spectra due to the distortion of the cubic structure of small crystallites, resulting in the breakdown of the symmetry of the CH₄ molecule [38].

^b Calculated using the area of the v_s mode at ~3370 cm⁻¹ assuming $A_v = 1.50 \times 10^{-16}$ cm molecule⁻¹ [31].

^c Calculated using the SRIM software [32].

Atoms 2023, 11, 19 5 of 13

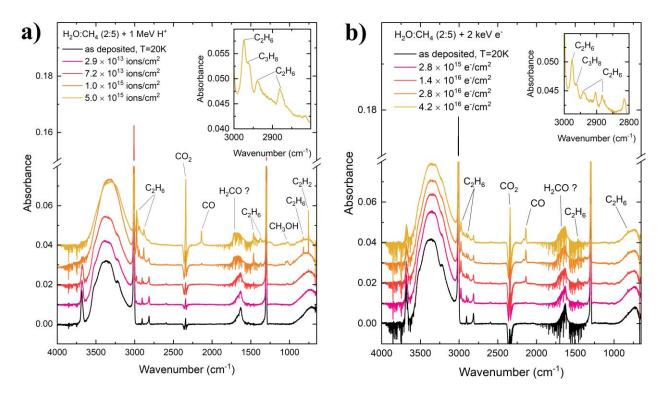


Figure 2. Mid-infrared absorption spectra of CH_4 : H_2O (= 5:2) mixed ices upon preparation at 20 K and during irradiative processing using (a) 1 MeV protons and (b) 2 keV electrons. The absorption bands of various daughter molecules have been labelled. Note that the fine structures and negative absorptions in the regions of the H_2O and CO_2 bands are due to variations in the concentrations of atmospheric gas-phase H_2O and CO_2 in the pathlength leading to the detector, which is not maintained under vacuum.

The processing of CH_4 : H_2O mixed ices results in the appearance of a number of new absorption bands due to the formation of various daughter molecules as a result of the radiation chemistry occurring within the ices. The most likely first steps leading to the formation of daughter molecules is the radiation-induced dehydrogenation of CH_4 and H_2O to respectively yield CH_3 and OH radicals [21–24].

$$CH_4 \rightarrow CH_3 + H$$
 (2)

$$H_2O \rightarrow OH + H$$
 (3)

Hydrogen atoms and OH radicals are likely to be very mobile within the ice structure and may thus partake in various hydrogenation or hydrogen abstraction reactions, including the further dissociation of CH_4 to CH_3 radicals, or the combination reactions leading to the formation of molecular hydrogen, H_2 , and hydrogen peroxide, H_2O_2 . Neither of these latter two species were detected in our experiments. The non-detection of H_2 is ascribed to its lack of a permanent dipole moment, which makes it infrared-inactive, as well as its volatility, which allows it to efficiently escape from the ice via sublimation to the gas phase; meanwhile, the non-detection of H_2O_2 is likely due to its mid-infrared absorption bands being obscured by those of hydrocarbon species, which are more abundant within the ice.

$$H (or OH) + CH4 \rightarrow H2 (or H2O) + CH3$$
 (4)

$$H + H \rightarrow H_2 \tag{5}$$

$$OH + OH \rightarrow H_2O_2 \tag{6}$$

Atoms 2023, 11, 19 6 of 13

Given the preponderance of CH_4 within our ices, it is most likely that radicals derived from the radiolysis of this species would come into contact with one another. For instance, the combination of two CH_3 radicals would yield C_2H_6 as a result of the formation of a single bond between the two carbon atoms. Indeed, mid-infrared absorption bands attributable to the ν_{12} (822 cm⁻¹), ν_6 (1375 cm⁻¹), ν_{11} (1464 cm⁻¹), ν_5 (2883 cm⁻¹), $\nu_8 + \nu_{11}$ (2941 cm⁻¹), and ν_{10} (2975 cm⁻¹) modes of C_2H_6 [16] were observed after both proton and electron irradiation of the ice mixtures (Figure 2).

$$CH_3 + CH_3 \rightarrow C_2H_6 \tag{7}$$

The formation of C_2H_6 is of inherent astrochemical interest since it may be classified as a complex organic molecule (the astrochemical definition of a complex molecule includes all those with six or more constituent atoms). To the best of our knowledge, C_2H_6 has yet to be detected in the interstellar medium [1], although it has been found in various icy outer Solar System objects. Solid C_2H_6 has been observed on the surface of Pluto [39], while liquid C_2H_6 is thought to be an important component of oceanic and lacustrine geochemical systems on Titan [40,41]. Our results conclusively show that C_2H_6 production from CH_4 radiolysis is not inhibited by the presence of H_2O in the ice mixture, and thus it may conceivably form by solid-phase radiation chemistry in realistic interstellar icy grain mantles rich in both species [3,4]. Indeed, observational studies of comet C/1996 B2 Hyakutake revealed an abundance of C_2H_6 comparable to that of CH_4 , implying that the comet did not originate in a thermochemically equilibrated astronomical environment [42]. Since the production of C_2H_6 by gas-phase ion–molecule reactions is energetically forbidden [43], this observation strongly points to a solid-phase production route towards C_2H_6 in dense interstellar cloud cores, which is consistent with our experimental results.

The presence of C_2H_6 within the ice opens further radiolytic channels towards the formation of higher hydrocarbons: C_3H_8 is another daughter species formed after the irradiation of our CH_4 : H_2O mixed ices (Figure 2). The presence of C_3H_8 in the irradiated mixed ices is likely the result of a two-step process first involving the dehydrogenation of C_2H_6 to yield ethyl radicals, C_2H_5 , followed by the addition of CH_3 to yield the observed product.

$$C_2H_6 + H \text{ (or OH)} \rightarrow C_2H_5 + H_2 \text{ (or } H_2O)$$
 (8)

$$C_2H_5 + CH_3 \rightarrow C_3H_8 \tag{9}$$

Furthermore, C_2H_6 may partake in successive dehydrogenation reactions leading to the formation of alkenes and alkynes: C_2H_2 was efficiently formed after the 1 MeV proton irradiation of our CH_4 : H_2O mixed ice, as indicated by the intensity of its ν_5 mode at 757 cm $^{-1}$ [44] (Figure 2). The formation of C_2H_2 from C_2H_6 is a multi-step process involving four dehydrogenation reactions, with C_2H_4 being formed in the process after two hydrogen abstractions. Interestingly, no C_2H_2 was detected after the irradiation of our mixed ice using 2 keV electrons (Figure 2). This observation may be the result of the lower molecular destruction and formation cross-sections associated with projectile electrons compared with protons [45,46], and constitutes a major difference in the irradiation experiments considered in this paper. It is also worth noting that C_2H_4 was not detected in either the proton- or the electron-irradiated ice, although we speculate that this may have been due to the absorption bands of this molecule having been obscured by the stronger absorption bands of the parent CH_4 and H_2O species [16].

$$C_2H_6 + 2 \text{ H (or 2 OH)} \rightarrow C_2H_4 + 2 H_2 \text{ (or 2 H}_2O)$$
 (10)

$$C_2H_4 + 2 \text{ H (or 2 OH)} \rightarrow C_2H_2 + 2 H_2 \text{ (or 2 H}_2O)$$
 (11)

Atoms 2023, 11, 19 7 of 13

Another molecule for which there exists a significant discrepancy in the comparative abundance produced after proton and electron irradiation of the CH_4 : H_2O ices is CH_3OH , with more of this molecule being formed after proton irradiation compared to electron irradiation (Figures 2 and 3). The formation of CH_3OH may have occurred as a result of a number of different radiolytic pathways. One such pathway is the direct combination of CH_3 and OH radicals [47].

$$OH + CH_3 \rightarrow CH_3OH \tag{12}$$

However, further dehydrogenation of the nascent CH₃ radical may yield other reactive carbon-based radicals, including CH₂ and CH radicals. The reaction between CH₂ and OH, followed by the hydrogenation of the carbon atom, could also yield CH₃OH.

$$CH_2 + OH \rightarrow CH_2OH$$
 (13)

$$CH_2OH + H \rightarrow CH_3OH$$
 (14)

Wada et al. [22] also provided evidence for the insertion of CH_2 into the H_2O molecular structure as an alternative route towards CH_3OH formation.

$$CH_2 + H_2O \rightarrow CH_3OH \tag{15}$$

The necessary precursor radicals in the reactions leading to the formation of CH₃OH highlighted above have all been observed in experimental studies [24], and thus all likely contribute to its formation in our work to at least some extent.

Another formation pathway for CH₃OH in our irradiated ices is the step-wise hydrogenation of CO to sequentially yield HCO, H_2CO , CH_3O (or H_2COH), and finally CH_3OH [48–50]. The contribution of such a reaction sequence to CH_3OH formation in our ices necessitates the presence of CO, which was observed in our irradiated ices. Although the specific mechanism for CO formation as a result of the irradiation of $CH_4:H_2O$ mixed ices is not known for certain, it is possible to suggest that carbon-rich radicals such as CH or even possibly carbon atoms produced as a result of the repeated dehydrogenation of CH_4 may have been able to react directly with H_2O to yield CO. Although speculative, such a suggestion is in agreement with previous works that have demonstrated the formation of both CO and CO_2 as a result of the irradiation of H_2O ice deposited on top of carbonaceous residues and hydrogenated carbon grains [51–53].

It should be noted that the sequential hydrogenation of CO should also yield H_2CO , another closed-shell daughter molecule. This species is usually detected by the observation of its intense ν_2 mode at around 1725 cm $^{-1}$ [31]. However, in our ices, this detection is made somewhat more complicated by two factors: firstly, this band would at least partially coincide with the broad ν_2 mode of H_2O . Secondly, the appearance of many fine absorption features in this region of the spectrum due to gas-phase H_2O absorption in the pathlength near the spectroscopic detector makes the deconvolution of any possible composite absorption band to its individual contributors practically impossible. However, by looking more closely at Figure 2, it is possible to note that the broad band attributed to the ν_2 mode of H_2O in the pre-irradiation spectra appears to broaden further and blue-shift to higher wavenumbers during irradiation. This could be interpreted as being the result of the appearance of the H_2CO ν_2 mode. However, in the absence of confirmatory spectroscopic deconvolution analyses, we limit ourselves to only tentatively detecting H_2CO in the ices (hence the ' H_2CO ?' label in Figure 2).

The final molecule to be spectroscopically detected in our irradiation experiments is CO_2 (Figure 2). The formation of CO_2 likely proceeded via a combination of three radiation-driven processes. Firstly, CO_2 formation may occur as a result of the reaction of carbon-rich radicals or carbon atoms with H_2O ice, analogously to the process described previously for CO formation [51–53]. CO_2 is also a known dissociation product of CH_3OH [26,27,54–58], and so the radiolytic destruction of this latter species may contribute somewhat to the formation of CO_2 . Lastly, and possibly most significantly, the formation of CO_2 may occur as a result of

Atoms 2023, 11, 19 8 of 13

0.00

3400

3200

Wavenumber (cm⁻¹)

the reaction of CO with OH radicals via the production of the HO–CO intermediate [59,60]. Conversely, the reaction between CO and any oxygen atoms yielded from the radiolytic destruction of some oxygen-containing precursor species is not anticipated to contribute to the presence of CO_2 in our ices due to the known high activation energy barriers associated with the reaction [61–63].

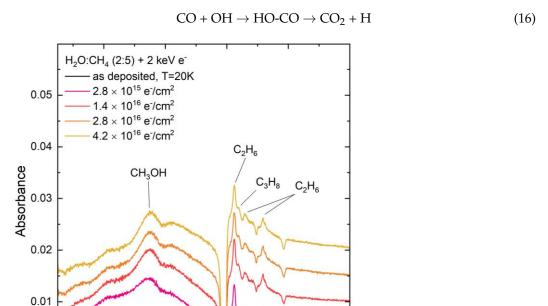


Figure 3. Mid-infrared absorption spectra of a CH₄:H₂O (=5:2) mixed ice upon preparation at 20 K and during irradiative processing using 2 keV electrons. Note that spectra acquired during irradiation are so-called 'difference spectra' yielded after the subtraction of the 'as-deposited' spectrum. The spectra are focused on the $3500-2600 \text{ cm}^{-1}$ region so as to highlight the formation of CH₃OH as a result of the electron irradiation of the CH₄:H₂O mixed ice.

2800

2600

In order to better quantify the differences in the radiation chemistry of our $CH_4:H_2O$ ices mediated by 1 MeV protons or 2 keV electrons, we have compared the column density evolution as a function of the radiation dose for two radiolytic daughter molecules: CO and C_2H_6 (Figure 4). By more closely examining the evolution of the column densities of these molecules in both the proton- and the electron-irradiated ices, it is possible to note that the overall qualitative trend is similar: the column density of C_2H_6 begins to increase until it peaks at a given dose (approximately 19 and 55 eV per 16 u in the case of proton and electron irradiation, respectively), after which it slowly decreases. Conversely, the column density of CO is observed to continually increase with higher radiation doses, with no evidence of peak abundance having yet been reached in either irradiated ice. Interestingly, extrapolation of the proton irradiation data plotted in Figure 4 suggests that the column densities of the C_2H_6 and CO daughter molecules are equal at approximately the same dose (around 63 eV per 16 u) in both the proton- and the electron-irradiated ice.

More generally, it is possible to note that the column densities of daughter molecules measured after proton irradiation are significantly greater than those measured after electron irradiation (Figure 4), despite similar initial (i.e., pre-irradiative) CH_4 and H_2O column densities in each case. Once again, we speculate that this is the result of the larger cross-sections associated with molecular formation and destruction induced by proton irradiation compared to electron irradiation [45,46]. We note that this reason was not invoked by

Atoms 2023, 11, 19 9 of 13

Baratta et al. [12], who investigated the comparative processing of pure CH_4 ice using 30 keV He^+ and 10.2 eV ultraviolet photons. In their study, Baratta et al. [12] noted that, at low radiation doses of less than 20 eV per 16 u, the decay of CH_4 and the concomitant production of C_2H_6 followed very similar trends in both the He^+ and the photon irradiation experiments, both qualitatively and quantitatively. At higher doses, however, the decay of CH_4 proved to be more rapid in the case of He^+ irradiation. Furthermore, the column density of C_2H_6 eventually peaked and subsequently began to decay during He^+ irradiation, whereas it eventually plateaued during ultraviolet photon irradiation.

The differences observed by Baratta et al. [12] were ascribed to the dependence of the photochemistry induced by the ultraviolet photons on the optical properties of the ice, which would have undoubtedly changed as a result of its changing chemical composition, thus attenuating many of the incident photons at the most heavily processed regions closest to the surface of the ice. This contrasts with our study, where the radiation chemistry induced by both the projectile protons and electrons was independent of the optical properties of the ice, and both projectile types were able to access practically the entirety of the deposited ice. As such, differences in the total cross-sections of each radiation process seem to be the most parsimonious explanation for the observed differences in the column densities of the radiolytic daughter molecules (Figure 4).

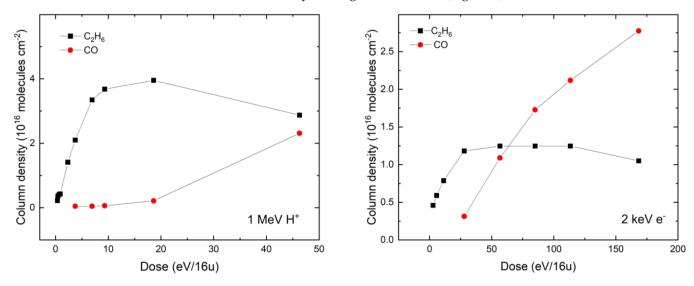


Figure 4. Dose evolution of the column densities of CO and C_2H_6 radiolytic daughter molecules during 1 MeV proton irradiation (**left panel**) and 2 keV electron irradiation (**right panel**) of a CH₄:H₂O (= 5:2) mixed ice. Column densities were calculated using integrated band strength constants of 3.51×10^{-18} and 1.12×10^{-17} cm molecule⁻¹ for the C_2H_6 absorption band at 2883 cm⁻¹ and the CO absorption band at 2139 cm⁻¹, respectively [31,64].

4. Conclusions

In this paper, we have reported the results of 1 MeV proton and 2 keV electron irradiations of CH_4 : H_2O (= 5:2) mixed ices representative of those that may conceivably exist within icy grain mantles in dense interstellar clouds. Our results have shown that both irradiations result in the formation of many new molecules, some of which are considered to be complex organic molecules in the field of astrochemistry. Among these radiolytic daughter molecules were C_2H_6 , C_3H_8 , CH_3OH , CO, CO_2 , and probably H_2CO . Proton irradiation of the ice mixture additionally resulted in the production of C_2H_2 , which was not observed after electron irradiation of the ice, despite a significantly higher radiation dose being administered during electron irradiation. Our results have further demonstrated that the abundances of these daughter species are greater after proton irradiation compared to electron irradiation, possibly due to the larger molecular formation and destruction cross-sections in the case of the former. Interestingly, the column densities of CO and C_2H_6

Atoms 2023, 11, 19 10 of 13

were found to be equal after an administered radiation dose of approximately 63 eV per 16 u in both the proton- and the electron-irradiated ices.

Our results are of inherent interest to the astrochemistry occurring within icy grain mantles in dense interstellar clouds as they effectively demonstrate the production of complex organic species such as hydrocarbons and alcohols after processing by galactic cosmic rays, for which we have used energetic protons and electrons as an analogue. Such molecules may serve as feedstocks for the production of even more complex molecules of inherent interest to biology and biochemistry. Many of the daughter molecules produced by the irradiation of the $CH_4:H_2O$ ices may also be preserved and seeded to nascent planetary systems, as evidenced by their detections in comets and other Solar System objects. Our results therefore contribute to the better understanding and quantification of daughter molecules that can be produced as a result of different irradiation regimes that may dominate in different astronomical settings.

Author Contributions: Conceptualization, D.V.M.; Data curation, Z.K.; Formal analysis, Z.K.; Funding acquisition, N.J.M.; Investigation, D.V.M., P.H. and Z.K.; Methodology, D.V.M., P.H., B.S., Z.J. and Z.K.; Resources, I.V. and I.R.; Supervision, N.J.M.; Validation, G.S.; Visualization, S.I. and G.S.; Writing—original draft, D.V.M.; Writing—review and editing, D.V.M., P.H., B.S., Z.J., I.V., I.R., S.I., N.J.M., G.S. and Z.K. All authors have read and agreed to the published version of the manuscript.

Funding: The authors acknowledge support from Europlanet 2024 RI, which has received funding from the European Union's Horizon 2020 Research Innovation Program under grant agreement No. 871149. The main components of the ICA set-up were purchased using funds from the Royal Society obtained through grant Nos. UF130409, RGF/EA/180306, and URF/R/191018. Further developments of the installation were supported in part by the Eötvös Loránd Research Network through grants ELKH IF-2/2019 and ELKH IF-5/2020. This work has also received support from the European Union and the State of Hungary, co-financed by the European Regional Development Fund through grant No. GINOP-2.3.3-15-2016-00005. Support has also been received from the Research, Development, and Innovation Fund of Hungary through grant No. K128621. D.V.M. is the grateful recipient of a University of Kent Vice-Chancellor's Research Scholarship. Z.J. acknowledges support from the Hungarian Academy of Sciences through the János Bolyai Research Scholarship. S.I. acknowledges support from the Danish National Research Foundation through the Centre of Excellence 'InterCat' (grant agreement No. DNRF150) and from the Royal Society. The research of Z.K. is supported by the Slovak Grant Agency for Science (grant No. 2/0059/22) and the Slovak Research and Development Agency (contract No. APVV-19-0072).

Data Availability Statement: Data will be made available to interested parties upon reasonable request to one of the corresponding authors.

Acknowledgments: The authors would like to express their gratitude to Béla Paripás (University of Miskolc, Hungary) for his continued support and assistance, and to Thomas A. Field (Queen's University Belfast, UK) for his helpful comments and suggestions.

Conflicts of Interest: The authors declare no conflict of interest. The funders had no role in the design of the study; in the collection, analyses, or interpretation of data; in the writing of the manuscript; or in the decision to publish the results.

References

- McGuire, B.A. 2021 census of interstellar, circumstellar, extragalactic, protoplanetary disk, and exoplanetary molecules. Astrophys. J. Suppl. Ser. 2022, 259, 30. [CrossRef]
- 2. Lacy, J.H.; Carr, J.S.; Evans, N.J.; Baas, F.; Achtermann, J.M.; Arens, J.F. Discovery of interstellar methane: Observations of gaseous and solid CH₄ absorption toward young stars in molecular clouds. *Astrophys. J.* **1991**, *376*, 556–560. [CrossRef]
- 3. Qasim, D.; Fedoseev, G.; Chuang, K.-J.; He, J.; Ioppolo, S.; van Dishoeck, E.F.; Linnartz, H. An experimental study of the surface formation of methane in interstellar molecular clouds. *Nat. Astron.* **2020**, *4*, 781–785. [CrossRef]
- 4. Öberg, K.I.; Boogert, A.C.A.; Pontoppidan, K.M.; Blake, G.A.; Evans, N.J.; Lahuis, F.; van Dishoeck, E.F. The c2d *Spitzer* spectroscopic survey of ices around low-mass young stellar objects. III. CH₄. *Astrophys. J.* **2008**, *678*, 1032. [CrossRef]
- 5. Kawara, K.; Gregory, B.; Yamamoto, T.; Shibai, H. Infrared spectroscopic observation of methane in comet P/Halley. *Astron. Astrophys.* **1988**, 207, 174–181.

Atoms 2023, 11, 19 11 of 13

6. Schuhmann, M.; Altwegg, K.; Balsiger, H.; Berthelier, J.-J.; De Keyser, J.; Fiethe, B.; Fuselier, S.A.; Gasc, S.; Gombosi, T.I.; Hänni, N.; et al. Aliphatic and aromatic hydrocarbons in comet 67P/Churyumov-Gerasimenko seen by ROSINA. *Astron. Astrophys.* **2019**, 630, A31. [CrossRef]

- 7. Rubin, M.; Bekaert, D.V.; Broadley, M.W.; Drozdovskaya, M.N.; Wampfler, S. Volatile species in comet 67P/Churyumov-Gerasimenko: Investigating the link from the ISM to the terrestrial planets. *ACS Earth Space Chem.* **2019**, *3*, 1792–1811. [CrossRef]
- 8. Lunine, J.I.; Atreya, S.K. The methane cycle on Titan. *Nat. Geosci.* **2008**, *1*, 159–164. [CrossRef]
- 9. Bertrand, T.; Forget, F.; Schmitt, B.; White, O.L.; Grundy, W.M. Equatorial mountains on Pluto are covered by methane frosts resulting from a unique atmospheric process. *Nat. Commun.* **2020**, *11*, 5056. [CrossRef]
- 10. Mason, N.J.; Nair, B.; Jheeta, S.; Szymańska, E. Electron induced chemistry: A new frontier in astrochemistry. *Faraday Discuss*. **2014**, *168*, 235–247. [CrossRef]
- 11. Boyer, M.C.; Rivas, N.; Tran, A.A.; Verish, C.A.; Arumainayagam, C.R. The role of low-energy (<20 eV) electrons in astrochemistry. *Surf. Sci.* **2016**, *652*, 26–32.
- 12. Baratta, G.A.; Leto, G.; Palumbo, M.E. A comparison of ion irradiation and UV photolysis of CH₄ and CH₃OH. *Astron. Astrophys.* **2002**, *384*, 343–349. [CrossRef]
- Baratta, G.A.; Domingo, M.; Ferini, G.; Leto, G.; Palumbo, M.E.; Satorre, M.A.; Strazzulla, G. Ion irradiation of CH₄-containing icy mixtures. Nucl. Instrum. Methods Phys. Res. B Beam Interact. Mater. Atom. 2003, 209, 283–287. [CrossRef]
- Bennett, C.J.; Jamieson, C.S.; Osamura, Y.; Kaiser, R.I. Laboratory studies on the irradiation of methane in interstellar, cometary, and Solar System ices. Astrophys. J. 2006, 653, 792–811. [CrossRef]
- 15. Mejía, C.F.; de Barros, A.L.F.; Bordalo, V.; da Silveira, E.F.; Boduch, P.; Domaracka, A.; Rothard, H. Cosmic ray-ice interaction studied by radiolysis of 15 K methane ice with MeV O, Fe and Zn ions. *Mon. Not. R. Astron. Soc.* **2013**, 433, 2368–2379. [CrossRef]
- 16. Vasconcelos, F.A.; Pilling, S.; Rocha, W.R.M.; Rothard, H.; Boduch, P.; Ding, J.J. Ion irradiation of pure and amorphous CH₄ ice relevant for astrophysical environments. *Phys. Chem. Chem. Phys.* **2017**, *19*, 12845–12856. [CrossRef]
- 17. Turner, A.M.; Abplanalp, M.J.; Kaiser, R.I. Probing the carbon-phosphorus bond coupling in low-temperature phosphine (PH₃)-methane (CH₄) interstellar ice analogues. *Astrophys. J.* **2016**, *819*, 97. [CrossRef] [PubMed]
- 18. Zhu, C.; Turner, A.M.; Abplanalp, M.J.; Kaiser, R.I. Formation and high-order carboxylic acids (RCOOH) in interstellar analogous ices of carbon dioxide (CO₂) and methane (CH₄). *Astrophys. J. Suppl. Ser.* **2018**, 234, 15. [CrossRef]
- 19. Esmaili, S.; Bass, A.D.; Cloutier, P.; Sanche, L.; Huels, M.A. Glycine formation in CO₂:CH₄:NH₃ ices induced by 0–70 eV electrons. *J. Chem. Phys.* **2018**, 148, 164702. [CrossRef]
- 20. van Dishoeck, E.F.; Herbst, E.; Neufeld, D.A. Interstellar water chemistry: From laboratory to observations. *Chem. Rev.* **2013**, *113*, 9043–9085. [CrossRef]
- 21. Moore, M.H.; Hudson, R.L. Infrared study of ion-irradiated water-ice mixtures with hydrocarbons relevant to comets. *Icarus* **1998**, 135, 518–527. [CrossRef]
- 22. Wada, A.; Mochizuki, N.; Hiraoka, K. Methanol formation from electron-irradiated mixed H₂O/CH₄ ice at 10 K. *Astrophys. J.* **2006**, *644*, 300–306. [CrossRef]
- 23. Mejía, C.F.; de Barros, A.L.F.; Rothard, H.; Boduch, P.; da Silveira, E.F. Radiolysis of ices by cosmic rays: CH₄ and H₂O ices mixtures irradiated by 40 MeV ⁵⁸Ni¹¹⁺ ions. *Astrophys. J.* **2020**, *894*, 132. [CrossRef]
- 24. Krim, L.; Jonusas, M. VUV photolysis of CH₄-H₂O mixture in methane-rich ices: Formation of large complex organic molecules in astronomical environments. *Low Temp. Phys.* **2019**, *45*, 606.
- 25. Moore, M.H.; Hudson, R.L. Infrared study of ion-irradiated N₂ dominated ices relevant to Triton and Pluto: Formation of HCN and HNC. *Icarus* **2003**, *161*, 486–500. [CrossRef]
- 26. Herczku, P.; Mifsud, D.V.; Ioppolo, S.; Juhász, Z.; Kaňuchová, Z.; Kovács, S.T.S.; Traspas Muiña, A.; Hailey, P.A.; Rajta, I.; Vajda, I.; et al. The Ice Chamber for Astrophysics-Astrochemistry (ICA): A new experimental facility for ion impact studies of astrophysical ice analogues. *Rev. Sci. Instrum.* 2021, 92, 084501. [CrossRef] [PubMed]
- 27. Mifsud, D.V.; Juhász, Z.; Herczku, P.; Kovács, S.T.S.; Ioppolo, S.; Kaňuchová, Z.; Czentye, M.; Hailey, P.A.; Traspas Muiña, A.; Mason, N.J.; et al. Electron irradiation and thermal chemistry studies of interstellar and planetary ice analogues at the ICA astrochemistry facility. *Eur. Phys. J. D* 2021, 75, 182. [CrossRef]
- 28. Rajta, I.; Vajda, I.; Gyürky, G.; Csedreki, L.; Kiss, Á.Z.; Biri, S.; van Oosterhout, H.A.P.; Podaru, N.C.; Mous, D.J.W. Accelerator characterization of the new ion beam facility at MTA Atomki in Debrecen, Hungary. *Nucl. Instrum. Methods Phys. Res. A* **2018**, 880, 125–130. [CrossRef]
- 29. Biri, S.; Vajda, I.; Hajdu, P.; Rácz, R.; Csik, A.; Kormány, Z.; Perduk, Z.; Kocsis, F.; Rajta, I. The Atomki accelerator center. *Eur. Phys. J. Plus* **2021**, *136*, 247. [CrossRef]
- 30. Gerakines, P.A.; Hudson, R.L. A modified and open-source computational package for the determination of infrared optical constants relevant to astrophysics. *Astrophys. J.* **2020**, *901*, 52. [CrossRef]
- 31. Bouilloud, M.; Fray, N.; Bénilan, Y.; Cottin, H.; Gazeau, M.-C.; Jolly, A. Bibliographic review and new measurements of the infrared band strengths of pure molecules at 25 K: H₂O, CO₂, CO, CH₄, NH₃, CH₃OH, HCOOH, and H₂CO. *Mon. Not. R. Astron. Soc.* **2015**, *451*, 2145–2160. [CrossRef]
- 32. Ziegler, J.F.; Ziegler, M.D.; Biersack, J.P. SRIM—The stopping and range of ions in matter (2010). *Nucl. Instrum. Methods Phys. Res. B Beam Interact. Mater. Atom.* **2010**, 268, 1818–1823. [CrossRef]

Atoms 2023, 11, 19 12 of 13

33. Mifsud, D.V.; Hailey, P.A.; Herczku, P.; Juhász, Z.; Kovács, S.T.S.; Sulik, B.; Ioppolo, B.; Kaňuchová, Z.; McCullough, R.W.; Paripás, B.; et al. Laboratory experiments on the radiation astrochemistry of water ice phases. *Eur. Phys. J. D Atom. Mol. Opt. Plasma Phys.* **2022**, *76*, 87. [CrossRef]

- 34. Palumbo, M.E. Formation of compact solid water after ion irradiation at 15 K. Astron. Astrophys. 2006, 453, 903–909. [CrossRef]
- 35. Raut, U.; Teolis, B.D.; Loeffler, M.J.; Vidal, R.A.; Famá, M.; Baragiola, R.A. Compaction of microporous amorphous solid water by ion irradiation. *J. Chem. Phys.* **2007**, *126*, 244511. [CrossRef]
- 36. Dartois, E.; Ding, J.J.; de Barros, A.L.F.; Boduch, P.; Brunetto, R.; Chabot, M.; Domaracka, A.; Godard, M.; Lv, X.Y.; Mejía Guamán, C.F.; et al. Swift heavy ion irradiation of water ice from MeV to GeV energies: Approaching true cosmic ray compaction. *Astron. Astrophys.* **2013**, 557, A97. [CrossRef]
- 37. Gálvez, Ó.; Maté, B.; Herrero, V.J.; Escribano, R. Spectroscopic effects in CH₄/H₂O ices. *Astrophys. J.* **2009**, 703, 2101–2107. [CrossRef]
- 38. Herrero, V.J.; Gálvez, Ó.; Maté, B.; Escribano, R. Interaction of CH₄ and H₂O in ice mixtures. *Phys. Chem. Chem. Phys.* **2010**, 12, 3164–3170. [CrossRef]
- 39. DeMeo, F.; Dumas, C.; de Bergh, C.; Protopapa, S.; Cruikshank, D.P.; Geballe, T.R.; Alvarez-Candal, A.; Merlin, F.; Barucci, M.A. A search for ethane on Pluto and Triton. *Icarus* **2010**, *208*, 412–424. [CrossRef]
- 40. Lunine, J.I.; Stevenson, D.J.; Yung, Y.L. Ethane ocean on Titan. Science 1983, 222, 1229–1230. [CrossRef]
- 41. Glein, C.R.; Shock, E.L. A geochemical model of non-ideal solutions in the methane-ethane-propane-nitrogen-acetylene system on Titan. *Geochim. Cosmochim. Acta* **2013**, *115*, 217–240. [CrossRef]
- 42. Mumma, M.J.; Disanti, M.A.; Dello Russo, N.; Fomenkova, M.; Magee-Sauer, K.; Kaminski, C.D.; Xie, D.X. Detection of abundant ethane and methane, along with carbon monoxide and water, in comet C/1996 B2 Hyakutake: Evidence for interstellar origin. *Science* 1996, 272, 1310–1314. [CrossRef] [PubMed]
- 43. Herbst, E.; Adams, N.G.; Smith, D. Laboratory measurements of ion-molecule reactions pertaining to interstellar hydrocarbon synthesis. *Astrophys. J.* **1983**, 269, 329–333. [CrossRef]
- 44. Knez, C.; Moore, M.H.; Ferrante, R.F.; Hudson, R.L. Laboratory IR studies and astrophysical implications of C₂H₂-containing binary ices. *Astrophys. J.* **2012**, 748, 95. [CrossRef]
- 45. Song, M.-Y.; Yoon, J.-S.; Cho, H.; Itikawa, Y.; Karwasz, G.P.; Kokoouline, V.; Nakamura, Y.; Tennyson, J. Cross sections for electron collisions with methane. *J. Phys. Chem. Ref. Data* **2015**, 44, 023101. [CrossRef]
- 46. Bug, M.U.; Gargioni, E.; Nettelbeck, H.; Baek, W.-Y.; Hilgers, G.; Rosenfeld, A.B.; Rabus, H. Ionization cross section data of nitrogen, methane, and propane for light ions and electrons and their suitability for use in track structure simulations. *Phys. Rev. E* **2013**, *88*, 043308. [CrossRef] [PubMed]
- 47. Qasim, D.; Chuang, K.-J.; Fedoseev, G.; Ioppolo, S.; Boogert, A.C.A.; Linnartz, H. Formation of interstellar methanol ice prior to the heavy CO freeze-out stage. *Astron. Astrophys.* **2018**, *612*, A83. [CrossRef]
- 48. Watanabe, N.; Kouchi, A. Efficient formation of formaldehyde and methanol by the addition of hydrogenation atoms to CO in H₂O-CO ice at 10 K. *Astrophys. J.* **2002**, *571*, L173. [CrossRef]
- 49. Watanabe, N.; Nagaoka, A.; Shiraki, T.; Kouchi, A. Hydrogenation of CO on pure solid CO and CO-H₂O mixed ice. *Astrophys. J.* **2004**, *616*, 638–642. [CrossRef]
- 50. Fuchs, G.W.; Cuppen, H.M.; Ioppolo, S.; Romanzin, C.; Bisschop, S.E.; Andersson, S.; van Dishoeck, E.F.; Linnartz, H. Hydrogenation reactions in interstellar CO ice analogues: A combined experimental/theoretical approach. *Astron. Astrophys.* **2009**, 505, 629–639. [CrossRef]
- 51. Gomis, O.; Strazzulla, G. CO₂ production by ion irradiation of H₂O ice on top of carbonaceous materials and its relevance to the Galilean satellites. *Icarus* **2005**, *177*, 570–576. [CrossRef]
- 52. Mennella, V.; Palumbo, M.E.; Baratta, G.A. Formation of CO and CO₂ molecules by ion irradiation of water ice-covered hydrogenated carbon grains. *Astrophys. J.* **2004**, *615*, 1073–1080. [CrossRef]
- 53. Mennella, V.; Baratta, G.A.; Palumbo, M.E.; Bergin, E.A. Synthesis of CO and CO₂ molecules by UV irradiation of water ice-covered hydrogenated carbon grains. *Astrophys. J.* **2006**, *643*, 923–931. [CrossRef]
- 54. Palumbo, M.E.; Castorina, A.C.; Strazzulla, G. Ion irradiation effects on frozen methanol (CH₃OH). *Astron. Astrophys.* **1999**, 342, 551–562.
- 55. de Barros, A.L.F.; Domaracka, A.; Andrade, D.P.P.; Boduch, P.; Rothard, H.; da Silveira, E.F. Radiolysis of frozen methanol by heavy cosmic ray and energetic solar particle analogues. *Mon. Not. R. Astron. Soc.* **2011**, *418*, 1363–1374. [CrossRef]
- 56. Jheeta, S.; Domaracka, A.; Ptasinska, S.; Sivaraman, B.; Mason, N.J. The irradiation of pure CH₃OH and 1:1 mixture of NH₃:CH₃OH ices at 30 K using low energy electrons. *Chem. Phys. Lett.* **2013**, 556, 359–364. [CrossRef]
- 57. Boamah, M.D.; Sullivan, K.K.; Shulenberger, K.E.; Soe, C.M.; Jacob, L.M.; Yhee, F.C.; Atkinson, K.E.; Boyer, M.C.; Haines, D.R.; Arumainayagam, C.R. Low-energy electron-induced chemistry of condensed methanol: Implications for the interstellar synthesis of prebiotic molecules. *Faraday Discuss.* **2014**, *168*, 249–266. [CrossRef] [PubMed]
- 58. Schmidt, F.; Swiderek, P.; Bredehöft, J.H. Electron-induced processing of methanol ice. *ACS Earth Space Chem.* **2021**, *5*, 391–408. [CrossRef]
- 59. Goumans, T.P.M.; Uppal, M.A.; Brown, W.A. Formation of CO₂ on a carbonaceous surface: A quantum chemical study. *Mon. Not. R. Astron. Soc.* **2008**, *384*, 1158–1164. [CrossRef]

Atoms 2023, 11, 19 13 of 13

60. Ioppolo, S.; van Boheemen, Y.; Cuppen, H.M.; van Dishoeck, E.F.; Linnartz, H. Surface formation of CO₂ ice at low temperatures. *Mon. Not. R. Astron. Soc.* **2011**, *413*, 2281–2287. [CrossRef]

- 61. Grim, R.J.A.; d'Hendecourt, L.B. Time-dependent chemistry in dense molecular clouds. IV. Interstellar grain surface reactions inferred from a matrix isolation study. *Astron. Astrophys.* **1986**, *167*, 161–165.
- 62. Roser, J.E.; Vidali, G.; Manicò, G.; Pirronello, V. Formation of carbon dioxide by surface reactions on ices in the interstellar medium. *Astrophys. J.* **2001**, 555, L61. [CrossRef]
- 63. Madzunkov, S.; Shortt, B.J.; MacAskill, J.A.; Darrach, M.R.; Chutjian, A. Measurements of polyatomic molecule formation on an icy grain analog using fast atoms. *Phys. Rev. A* **2006**, *73*, 020901(R). [CrossRef]
- 64. Hudson, R.L.; Gerakines, P.A.; Moore, M.H. Infrared spectra and optical constants of astronomical ices: II. Ethane and ethylene. *Icarus* **2014**, 243, 148–157. [CrossRef]

Disclaimer/Publisher's Note: The statements, opinions and data contained in all publications are solely those of the individual author(s) and contributor(s) and not of MDPI and/or the editor(s). MDPI and/or the editor(s) disclaim responsibility for any injury to people or property resulting from any ideas, methods, instructions or products referred to in the content.