



Hyungchan Kim<sup>1,2</sup>, Sungbum Kim<sup>1</sup>, Yeonghun Shin<sup>1</sup>, Wooyeon Jo<sup>3</sup>, Seokjun Lee<sup>4</sup> and Taeshik Shon<sup>1,5,\*</sup>

- <sup>1</sup> Department of Artificial Intelligence Convergence Network, Ajou University, Suwon 16499, Korea; hj1003hj@ajou.ac.kr (H.K.); zx1962@ajou.ac.kr (S.K.); syh2347@ajou.ac.kr (Y.S.)
- <sup>2</sup> Platform Tech Team, WINS Co., Ltd., Seongnam-si 13487, Korea
- <sup>3</sup> Department of Computer Engineering, Ajou University, Suwon 16499, Korea; dndusdndus12@gmail.com
- <sup>4</sup> Department of Computer Science, Kennesaw State University, Marietta, GA 30060, USA; slee235@kennesaw.edu
- <sup>5</sup> Department of Cyber Security, Ajou University, Suwon 16499, Korea
- Correspondence: tsshon@ajou.ac.kr

Abstract: Recently, the number of Internet of Things (IoT) devices, such as artificial intelligence (AI) speakers and smartwatches, using a Linux-based file system has increased. Moreover, these devices are connected to the Internet and generate vast amounts of data. To efficiently manage these generated data and improve the processing speed, the function is improved by updating the file system version or using new file systems, such as an Extended File System (XFS), B-tree file system (Btrfs), or Flash-Friendly File System (F2FS). However, in the process of updating the existing file system, the metadata structure may be changed or the analysis of the newly released file system may be insufficient, making it impossible for existing commercial tools to extract and restore deleted files. In an actual forensic investigation, when deleted files become unrecoverable, important clues may be missed, making it difficult to identify the culprit. Accordingly, a framework for extracting and recovering files based on The Sleuth Kit (TSK) is proposed by deriving the metadata changed in Ext4 file system journal checksum v3 and XFS file system v5. Thereafter, by comparing the accuracy and recovery rate of the proposed framework with existing commercial tools using the experimental dataset, we conclude that sustained research on file systems should be conducted from the perspective of forensics.

Keywords: file system; digital forensic; file recovery; digital investigation; The Sleuth Kit

# 1. Introduction

The Linux file system is used in various operating systems, such as Debian, Red Hat, and Fedora, and uses Ext as the default file system. In addition, most Android smartphones and Internet of Things devices (e.g., artificial intelligence speakers) use Ext as the basic file system [1–3]. Recently, Linux file systems, such as XFS, the Open Zettabyte file system (OpenZFS), and Btrfs, have been released for large files and with improved processing speed and scalability. Red Hat 7.0, BUFFALO's NAS products, and Samsung Techwin's CCTV products use XFS as the default file system. The user and system information, usage traces, files, etc., are generally stored in the file system, and data may be deleted due to unexpected errors, accidents, or anti-forensics.

The deleted data in the file system may have significant value from the point of view of digital forensics; hence, the method of extracting and recovering files stored in the file system has been actively studied. In some studies, a file extraction and recovery method based on the open metadata of the Ext2/3 file system [4] and a deleted file recovery method based on the journal area of the Ext4 file system [5,6] have been suggested. Moreover, studies on the metadata analysis of the XFS file system and the recovery method of deleted files have been implemented [7–9]. Most of the studies on file extraction and recovery methods for file systems are performed based on metadata and journal areas; hence, an accurate analysis of the structure of the file system is required. Due to the file system



Citation: Kim, H.; Kim, S.; Shin, Y.; Jo, W.; Lee, S.; Shon, T. Ext4 and XFS File System Forensic Framework Based on TSK. *Electronics* **2021**, *10*, 2310. https://doi.org/10.3390/ electronics10182310

Academic Editors: Shinichi Yamagiwa and Krzysztof Szczypiorski

Received: 4 August 2021 Accepted: 16 September 2021 Published: 20 September 2021

**Publisher's Note:** MDPI stays neutral with regard to jurisdictional claims in published maps and institutional affiliations.



**Copyright:** © 2021 by the authors. Licensee MDPI, Basel, Switzerland. This article is an open access article distributed under the terms and conditions of the Creative Commons Attribution (CC BY) license (https:// creativecommons.org/licenses/by/ 4.0/). characteristics, the structure of the file system may change due to periodic version updates for security and stability. Accordingly, metadata and journal structure analysis for each version of the file system must be performed.

Based on existing research on file systems, commercial tools and open sources that can be used in an actual investigation have been developed. For example, TSK [10,11], an opensource tool developed in 2005, provides metadata-based extraction and recovery of file systems. It supports major file systems, such as the New Technology File System (NTFS), File Allocation Table (FAT), Extended File System (Ext), Hierarchical File System (HFS), Unix File System (UFS), and Apple File System (APFS). In addition, it provides command line-based file system forensic functions, such as fsstat, which outputs the metadata of supported file systems, and tsk\_recover, which performs file extraction and recovery. It is used in actual digital forensic investigations by various investigative agencies. Currently, through periodic version updates, TSK developers are expanding the supported file system by rectifying errors that occur in some environments of the file system. Nevertheless, TSK cannot recover deleted files because it does not provide a recovery function using the journal area of the Ext4 file system. Moreover, it does not support the latest file system (i.e., XFS); consequently, data extraction and recovery cannot be performed. The inability to recover necessary data during an actual forensic investigation can lead to serious consequences; hence, forensic research on a continuous file system is critical. The contributions of this paper are as follows.

- The characteristics of the journal area used for the recovery of deleted data in the Ext4 file system and those of the metadata used for data extraction in the XFS file system are derived.
- A file system forensic tool capable of recovering deleted data from the Ext4 file system and extracting XFS file system data based on TSK using the characteristics of each derived file system is developed.
- The developed TSK-based file system forensic tool can be applied to large-capacity environments exceeding 100 GB.

This paper is organized as follows. Section 2 presents the research related to data extraction and recovery in the file system. Section 3 discusses information recovery using the proposed TSK-framework-based Ext4 journal area and data extraction and recovery using the XFS metadata. Section 4 explicates the evaluation of the tools presented in this paper, and Section 5 elaborates on the experimental results. Finally, Section 6 summarizes the conclusions and future work.

## 2. Related Work

This section deals with the description and limitations of the existing Ext file system and XFS file system metadata analysis, deleted data recovery methodology, and TSK-based file system forensics research.

#### 2.1. Ext File System Structure Analysis and Recovery Method

In 2012, an analytical study on Ext4 was conducted from the perspective of digital forensics using journaling techniques [5]. A detailed analysis was performed on the structure of Ext4, and a recovery method considering the compatibility with Ext3 was proposed. However, complete file recovery is difficult to comprehend because the method only analyzes the metadata of the Ext4 file system and does not indicate objective results, such as recovery rate.

In 2014, a file recovery that can be used even when the block pointer for the Ext2/3 file system is deleted was proposed [4]. Unfortunately, the default file system of the latest Linux kernel is Ext4, which uses the extent method instead of the block mapping method. This method, which can recover deleted files only in a limited environment (i.e., Ext2/3 file system), is difficult to apply because it is not suitable for the Ext4 file system.

In 2019, a study on file recovery for the Ext4 file system analyzed the journal area, indexed metadata related to deleted files, and proposed a recovery method based on these

metadata [6]. A deleted file recovery tool was also implemented. Through performance comparison with other commercial tools, it was demonstrated to be a specialized technique for large file systems. However, major updates, such as the checksum area, have been introduced to the Ext4 file system journal area. As a result, the formulated tool cannot be applied to this file system at this time. Currently, Ext4 uses journal checksum v3; hence, a new recovery method according to the updated metadata is necessary.

#### 2.2. XFS File System Structure Analysis and Recovery Method

Since 2014, forensic research based on the XFS file system has been conducted. Most of the file system structures have been analyzed, and recovery methods for deleted files have been suggested. In 2014, a study on the structure of the XFS file system and recovery of deleted files was conducted based on XFS file system v4. For the recovery, the inode of the deleted file was located, and the address of the bitmap block or its signature was used [7]. However, this recovery method cannot recover a deleted file if the bitmap block value has been overwritten.

To compensate for the aforementioned case, a file recovery method using the journal area of the XFS file system has been examined [8]. The recovery of a deleted file is achieved by leveraging the feature that information, such as the size and offset of the deleted file, remains in the journal area of the XFS file system. However, it is very difficult to apply because the experimental environment that can affect the file system metadata is not detailed, and the current XFS version v5 is newer than tested. In the case of UFS Explorer, which is a commercial tool, it has been found that it is impossible to recover files less than 1 KB compared to supporting the recovery of files having 3 GB or more [9]. Since UFS explorer is not open-source, it is difficult to accurately identify the cause of poor performance, but it can be inferred that metadata are not properly utilized.

### 2.3. TSK-Based File System Extraction and Recovery

TSK is an open-source file system forensic tool based on the data extraction method using the metadata of the Linux file system proposed by Brian Carrier in 2005 [11]. Although this tool provides a wide range of functions targeting various file systems, TSK has a limitation: it encounters problems in supporting the latest file systems. Accordingly, using the advantages of the open-source project, file system forensic researchers have conducted studies to overcome the limitations of TSK. In 2017 and 2018, the data structures of ZFS and Btrfs were analyzed, and a data extraction tool based on TSK was implemented [12,13]. Both papers proposed a data extraction model based on pool storage, which was also used in this work to extract data. However, the foregoing model did not properly follow the development framework of TSK and only employed certain functions, resulting in insufficient extensibility. It did not even implement the recovery of deleted files; hence, practicality was not sufficiently secured to be used for actual investigation.

### 3. Proposed File System Forensic Framework

The file extraction and recovery tools developed for specific versions of file systems may not work normally if the file system version has been updated. This is because the metadata structure employed for file extraction and recovery has been changed by the update. In particular, TSK, a well-known file system forensic tool, does not consider the journal area in the Ext4 file system and has no function for recovering deleted files. In the case of the XFS file system, file extraction and recovery are impossible because it is not supported by TSK. This section presents the analysis of the Ext4 file system journal checksum v3 and XFS file system v5 to identify the modified metadata structures and propose a file extraction and recovery framework based on TSK.

The proposed framework is based on TSK, which is well-known to users as opensource digital forensics and is easily extensible. The TSK-based framework architecture for recovering deleted files from an Ext4 file system and extracting files from an XFS file system is shown in Figure 1. The proposed framework operates based on the file extraction and recovery command in TSK (i.e., tsk\_recover); it does not affect other TSK functions. The proposed file recovery method for the Ext4 file system and the file extraction method for the XFS file system are as follows.

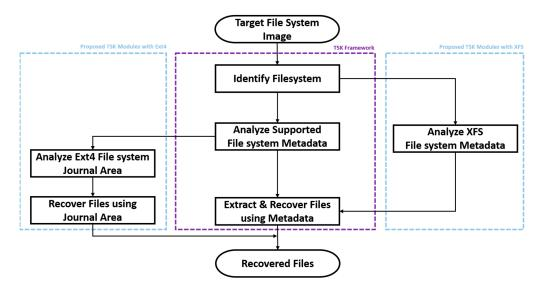


Figure 1. Ext4/XFS file system file recovery framework based on TSK.

- Ext4 journal-based file recovery method: Based on TSK's metadata analysis and recovery process, we additionally implement the journal area analysis and recovery function. The function can recover deleted files without affecting other TSK-Ext4 functions.
- XFS v5-based file extraction method: The XFS file system is not supported by TSK; hence, we implement a metadata structure analysis based on TSK. With this implementation, the extraction of existing files in the XFS is possible.

#### 3.1. Ext4 Journal-Based TSK File System Forensic Module

To preclude system crash or blackout, Ext4 file systems use a journal area. In general, Ext4 uses ordered mode journaling, which records the metadata in the journal area when a file changes. Thus, the file can be restored to its previous state using the journal area if a problem is encountered when the file is modified. Lee et al. [6] analyzed the journal area of Ext4 and found that the metadata of deleted files are backed up in the journal. Then, they proposed a method for recovering deleted files using the journal area. Similarly, in this section, a TSK-based framework for file recovery [6] using the Ext4 journal is proposed.

# 3.1.1. Ext4 File System Metadata for File Recovery

The metadata used for the file extraction and recovery of the Ext4 file system include the inode, directory entry, and journal. In TSK, although metadata analysis is performed, journal area analysis for the recovery of deleted data is not implemented. Accordingly, this section focuses on file recovery using the journal area. The journal area is basically allocated to inode 8, as may be checked in the superblock of Ext4. It consists of the journal superblock, journal descriptor block, journal data block, revocation block, commit block, and N transactions. Each transaction is composed of a journal descriptor block, journal data block, revocation block, and commit block. The journal metadata used for file recovery include the journal superblock, journal descriptor block, and journal data block.

Journal Superblock: Based on Figure 2, the journal superblock contains basic information on the journal and starting position of the transaction log. It also includes a journal block header and starts with a magic number, 0xC03B3998. The journal block header is at the beginning of every journal block, and the value of the entry type field identifies the block.

Descriptor Block: The descriptor block consists of an array of journal block tags that describe the location of the data block (Figure 3). The journal block tag has a different structure depending on the value of the s\_feature\_incompat flag of the journal superblock. If this flag value is set to JBD2\_FEATURE\_INCOMPAT\_CSUM\_V3 (0 × 10), then it basically has the same structure as ext2fs\_journ\_dentry\_V3; otherwise, it has the same structure as ext2fs\_journ\_dentry\_V2. The t\_blocknr field of the journal block tag indicates the location where the data block is stored on the disk, implying that the inode of the deleted file is backed up in the journal.

	0	1	2	3	4	4 5 6 7				9	A	В	с	C D E F			
0x00	M	Magic Number (0xC03B3998)				Entry Type				Entry	/ Seq		Block Size				
0x10	Nun	nber of block	ks in journal	area	Fir	irst Block of log information			First commit ID in log				Bloc	k number o	f the start of	f log	
0x20		Error value			(Ch	s_feature ecksums in t	_compat he data blo	cks)	s_feature_incompat				s_feature_ro_compat				

Figure 2. Journal superblock and journal block header of Ext4 file system.

ext2fs_jou	rn_dentry	V2														
Α	0	1	2	3	4	5	6	7	8	9	А	В	с	D	E	F
0x00	0 Common header identifying			Checksum of the UUID Block Flag			t_blocknr_high (where that data block should end on disk)				UUID					
ext2fs_jou	ext2fs_journ_dentry_V3															
Α	0	1	2	3	4	5	6	7	8	9	А	В	с	D	E	F
0x00	Co	ommon head	der identifyi	ng		Block Flag			(where th	t_block at data bloc	nr_high k should end	d on disk)		Checksum	of the UUID	

Figure 3. Journal descript block and journal block tag structure of Ext4 file system.

### 3.1.2. Ext4 Journal-Based File Recovery Method

The deleted file recovery framework using the Ext4 journal area proposed in this paper is shown in Figure 4. First, the framework finds the field value of s\_feature\_incompat in the journal superblock to recover deleted files. The journal block tag structure of the journal descriptor block varies depending on this value. When the field values of s\_feature\_incompat are set to 1 and 2, the structures are ext2fs\_journ\_dentry\_V2 and ext2fs\_journ\_dentry\_V3, respectively.

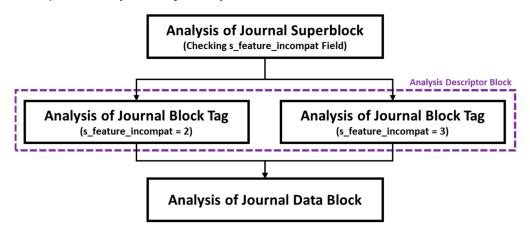


Figure 4. Ext4 journal-based file recovery module using TSK.

Then, the journal data block can be found by analyzing the journal block tag of all journal descriptor blocks existing in the journal area with the block number of the deleted inode. The journal data block stores the backed-up inodes of the deleted data, making the recovery of deleted files possible. If multiple backups of the same inode are stored in the journal, then the most recent inode backup with the a\_time field value is recovered.

Metadata and journal analyses must precede file recovery from the Ext4 file system. The metadata analysis function of Ext4 is already implemented in the framework of TSK. Therefore, in the proposed Ext4 recovery module, the journal analysis function is additionally implemented. Then, based on the analyzed information, each inode of Ext4 is read sequentially. In analyzing the inode, the module checks whether the file pointed to by the inode has been deleted. If this is the case, then it extracts the deleted file information. If the file deletion time of the inode (d\_time value) is not 0, this means that the file has been deleted; this operation is performed through the existing tsk function that sequentially reads the inode of Ext4. If the file has been deleted, then the inode is recovered from the journal. If the journal block tag and block address to which the inode of the deleted file belongs are the same, then the inode of the deleted file can be found in the journal data block. By implementing this process in the file extraction framework of TSK, deleted files can be recovered.

# 3.2. XFS v5-Based TSK File System Forensic Module

In the latest Linux version, which is supported by the xfs-progs 3.2.0-alpha1 version updated in July 2014, an XFS file system is typically created as an XFS file system v5 by default. In the case of XFS file system v5, applying the file extraction and recovery method performed in the XFS file system v4 is difficult because the metadata have been changed. In addition, studies on metadata structure analysis as well as file extraction and recovery for XFS file system v5 have not been conducted.

### 3.2.1. XFS File System Metadata for File Extraction

The main metadata used for the file extraction from the XFS file system include the superblock, inode, directory entries, and data extents. Detailed descriptions are as follows.

- Superblock: The superblock contains the general information of the file system; its structure is presented in Figure 5. The superblock stores the magic number, block size, inode size, sector size, etc., of the XFS file system. In XFS file system v5, fields have been added to ensure the integrity of the superblock crc and metadata uid.
- Inode list: The inode list stores the attribute information of the file or directory mapped to the inode and the location of the actual file. It is composed of the inode core and inode data fork. In XFS file system v5, fields to ensure integrity, creation time, original inode, etc., have been added, allowing the file information to be expressed in more detail; the size has been increased from 96 bytes to 176 bytes. The inode list address can be found using the inode number, whose structure is shown in Figure 6.
- Inode Core: The inode core contains attribute information of files or directories mapped to inodes; its structure is summarized in Figure 7. The inode data fork structure corresponding to the value of the di\_format field appears behind the inode core.
- Directory Entries: Directory entries contain the name and inode offset of a file in the directory; its structure is summarized in Figure 8. If the di\_format field of the inode core is 1, then the inode data fork consists of a structure of directory entries. Directory entries are created in the shortform, block, node, leaf, or B+tree entry form according to the number of files included in the directory and directory depth. In general, directory entries are created in shortform if the directory contains no more than 256 files.
- Data Extents: Data extents contain data related to the storage location of the file; the structure is shown in Figure 9. If the di\_format field of the inode core is 2, then the inode data fork consists of a structure of data extents.

	0	1	2	3	4	5	6	7	8	9	A	В	с	D	E	F
0x00	M	agic Numbe	r (0x584653	42)		Block	_Size					Block	Count			
0x10			Ble	ocks(used Re	al-time devi	ce)			Extents(used Real-time device)							
0x20								UL	UID							
0x30	Journaling Log start block(offset)											Root I	node #			
0x40	Bitmap Inode											Real-time B	itmap Inode			
0x50	Extent size(in Real-time device) AG Block Size								AG C	Count		Bitma	p Block cnt(i	n real-time	device)	
0x60	Log Block cnt Ver. # Sector Size						Inod	e Size	Inode P	er Block	File System Name[12]					
0x70	File System Name[12]								Block Log	Sector Log	Inode Size Log	Inopblk Log	AGblk Log	Rextents Log	In Progress	Imaxpct
0x80				Inode	Count							Free Ino	de Count			
0x90				Free Blo	k Count				Free Extent Count							
0xA0		uqu	otino			gque	otino		qfl	ags	flag	share vn		inoalig	Inment	
0xB0	unit width						Dirblk log	Logsect log	Logs	ec size		Log	sunit			
0XC0	features2 bad features2							features	compat			features r	o compat			
0xD0	features log incompat crc						spino align pquotino									
0xE0	pquotino Isn						meta uuid									
0xF0	meta uuid						rrmapino									

Figure 5. Superblock structure of XFS file system.

	AG Number	# bits = agblklog	# bits = inopblklog	
MS	В		1	SB

Figure 6. Inode number structure of XFS file system.

	0	1	2	3	4	5	6	7	8	9	А	В	с	D	E	F
0x00	Magic 1	Number	mo	ode	Ver	format	on	ink		U	ID			G	ID	
0x10		nli	nk		Proje	ct ID				Pad	ding				Flus	hiter
0x20		atime							mtime							
0x30	ctime								Size							
0x40	Block Count									Extents Size Exten					Count	
0x50	An Extent	Fork off	afoi	rmat	Dmev	mask	Dm	state	Flags Generation					ration		
0x60		FF	FF			c	rc		changecount							
0x70				ls	in				flag2							
0x80	cowextsize								pad2							
0x90	crtime								ino							
0xA0								UL	IID							

Figure 7. Inode core structure of XFS file system.

	0	1	2	2 3 4 5		6	7	8	9	A	В	с	D	E	F	
0xB0	Count	18count		Parent ID			Name Length	Index	Offset	File Name[varies]						File Type
0xC0		Inode 1	Inode Number							Directory	Entry #2					
0xD0	Directory	Entry #2		Directory Entry #N												

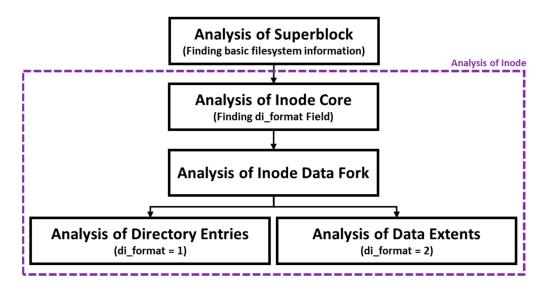
Figure 8. Directory entries structure of XFS file system.

Flag (1)	Allocation Group Number (54)	Allocation Block Number agblklog (52)	Block Count (21)
-------------	------------------------------------	---	---------------------

Figure 9. Structure of data extents of XFS file system.

# 3.2.2. XFS v5-Based File Extraction Method

The file extraction framework using the metadata of XFS v5 proposed in this paper is shown in the Figure 10. The proposed framework searches for the general information of the file system in the superblock: root inode number, sector size, block size, inode size, InopblkLog, and agblkLog. The root inode number is used to find the address of the first



inode, and InoblkLog and agblkLog are utilized for calculating the allocation group, block, and sector to locate the address of the inode to which the actual file is allocated.

Figure 10. XFS v5-based file extraction module using TSK.

Thereafter, it finds the address of the inode and that of the actual file corresponding to the inode. The inode address can be located by calculating the allocation group, block, and sector values using the inode number, agblklog, and inopblklog, as shown in Figure 3. The file attribute value can be determined by the inode core, and the address of the actual file can be found by analyzing the inode data fork structure to match the value of the di\_format field in the inode core. If the di\_format is 1, then the file name and inode offset are identified through directory entry structure analysis. If the di\_format is 2, then the address where data are stored can be obtained through the bitwise operation of the structure of data extents, and the allocated file can be extracted.

## 3.3. Comparison of Previous Research and Proposed Framework

The comparison of the TSK-based file extraction and recovery framework proposed in this paper with the existing studies based on five criteria is shown Table 1. Verification refers to hash comparison to ascertain the integrity of the data corresponding to the file. Fairbanks et al. [5] and Lee et al. [6] proposed a file recovery method considering that the deleted inode is stored in the journal area. Andreas Dewald et al. [13] proposed a file recovery method for the Ext4 file system through a pattern-based carving in which actual files are assigned to the inode. However, the metadata analysis for file recovery is insufficient, and determining whether it has been normally extracted and recovered is difficult because hash value comparisons between the original and recovered files are not performed. Park et al. [7] and Ahn et al. [8] also proposed a file recovery method considering that the deleted inode is stored in the journal area, and the extent indicating the location of the actual data in the file is not deleted. However, the metadata analysis used for file recovery is insufficient. The method encounters a problem in determining whether the file has been extracted and recovered normally because the hash value comparisons between the original and recovered files are not performed. Most existing studies insufficiently describe the metadata used by the actual recovery method. Moreover, they do not compare the hash values between the original and recovered files; the file system and environment are not specified. Accordingly, this paper elaborates on the metadata of the file system related to the extraction and recovery of files, supplementing the insufficient parts in previous studies. In addition, the applicability of the proposed file extraction and recovery method as well as the file system version are clearly explained.

	Metadata Analysis	<b>Recovery Method</b>	Verification	Tool	Environment
Fairbanks et al. [5] (2012, Ext4)	- Inode - Extent - Journal Data block	Journal Area	Not Supported	Not Supported	Ubuntu 10.04 (2.6.32-38 kernel)
Lee et al. [6] (2019, Ext4)	- Inode Bitmap - Inode - Journal Data block	Journal Area	Not Supported	Not Supported	Ubuntu 14.04
Andreas Dewald et al. [14] (2017, Ext4)	- Inode - Extent	Carving	Not Supported	Not Supported	Not specified
Ahn et al. [7] (2014, XFS)	- Superblock - Inode Core - Inode Data Fork (formats 1–3)	Journal Area	Not Supported	Supported	Slackware (3.1.0 Kernel)
Park et al. [8] (2016, XFS)	- Superblock - Inode Core - Inode Data Fork (formats 1–2) - Journal Area	Journal Area	Not Supported	Supported	Not specified
Zheng Wang et al. [15] (2016, XFS)	- Inode Core - Inode Data Fork (format 2)	Not Supported	Not Supported	Not Supported	Not specified
Proposed Framework (Ext4)	- Journal Superblock - Journal Descriptor Block - Journal Data Block	Journal Area	Supported	Supported	Ubuntu 20.04 (5.4.0-47-generic)
Proposed Framework (XFS)	- Superblock - Inode Core - Inode Data Fork (formats 1–2)	Inode	Supported	Supported	Ubuntu 20.04 (5.4.0-47-generic)

Table 1. Comparison of existing file extraction and recovery research with the proposed framework.

## 4. Proposed Framework Validation Experiment and Results

#### 4.1. Validation Experiment Environment and Dataset

To verify the TSK-based Ext4 file system data recovery and XFS file system file extraction framework proposed in this paper, 1 and 100 GB partition datasets were constructed for each file system. In addition, to verify the extraction and recovery feature of the file system, the experiment was conducted by dividing the images into images before and after data deletion. The verification environment is listed in Table 2. In the XFS file system dataset, version 5.3.0 of xfsprogs was used to create XFS v5. In the Ext4 file system dataset, version 1.45.5 of e2fsprogs built in Ubuntu 20.04 was employed [16].

#### Table 2. Experimental environment.

Environment	Version
OS	Ubuntu 20.04 (Bionic Beaver)
TSK	4.6.4
xfsprogs	5.3.0
e2fsprogs	1.45.5

The constructed dataset summarized in Table 3 includes the jpg, pptx, docx, and pdf file formats; each format has 25 files. The 1G\_after and 100G\_after datasets are the deletion of 12 files by the file type from 1G\_before and 100G\_before. In the case of file deletion, 12 files, which represent half of the total number of files, have been deleted in order to easily compare the recovery rate and accuracy used in the extraction and recovery performance evaluation.

Dataset	PDF	JPG	DOCX	РРТХ
1 GB_before	25/100	25/100	25/100	25/100
1 GB_after	13/52	13/52	13/52	13/52
100 GB_before	25/100	25/100	25/100	25/100
100 GB_after	13/52	13/52	13/52	13/52

**Table 3.** Number of files/total number of files by file type that exist within the dataset used in the experiment.

### 4.2. Validation Result

Tables 4 and 5 list the experimental results for the Ext4 and XFS datasets based on the recovery rate and accuracy as recovery and extraction success indicators. The recovery rate refers to the percentage of the total number of existing files in a dataset and the number of deleted files that have been recovered. Accuracy refers to the percentage of the exact number of existing files and the number of deleted files. Specifically, in this study, we determined the exact recovery criteria for a file by verifying that the hash values of the files completely matched.

Table 4. Experimental result based on recovery rate and accuracy for Ext4.

Detect	TSK		Proposed I	Framework	UFS E	xplorer	R-St	R-Studio		
Dataset —	REC	ACY	REC	ACY	REC	ACY	REC	RCY		
1GB_before	100	100	100	100	100	100	100	100		
1GB_after	100	100	85	77	56	56	100	52		
100GB_before	79	79	100	100	100	100	100	100		
100GB_after	53	50	100	79	88	74	99	50		

Table 5. Experimental result based on reco	very rate and accuracy for XFS-v5.
--	------------------------------------

Dataset	TSK		Proposed Framework		UFS Explorer		R-Studio	
	REC	ACY	REC	ACY	REC	ACY	REC	RCY
1 GB_before	-	-	100	100	100	0 *	94	0 **
1 GB_after	-	-	52	52	52	0 *	94	0 **
100 GB_before	-	-	100	100	100	0 *	97	0 **
100 GB_after	-	-	52	52	52	0 *	91	0 **

\* hash value is not matched. \*\* hash value and file name are not matched.

In the Ext4 file system, there are cases where metadata information is not backed up in the journal area; consequently, the recovery rates are 85% and 100% for the 1 GB and 100 GB partitions, respectively. However, accuracy tends to decrease because there are also cases in which the area where the actual data are stored is overwritten or the backed-up inode is not the most recent file. In the case of the XFS file system, the recovery rate of the 1 GB and 100 GB partitions was 52%. When a file is deleted from the XFS file system, all metadata related to the file are initialized to 0, making recovery impossible.

#### 5. Discussion

In this study, we analyzed the metadata changes in Ext4 journal checksum v3 and XFS v5. Based on the analysis, we found that the structure of the descriptor block in the Ext4 file system has been changed according to the value of the s\_feature\_incompat field of the journal superblock in the journal area. We further discovered that XFS v5 added new fields to guarantee integrity (e.g., uuid and crc) in metadata structures, such as the inode and superblock. Using this, a file extraction and recovery framework based on TSK is proposed. The dataset was used to compare the recovery rate and accuracy of the proposed framework with existing commercial tools. The dataset was constructed by

storing 25 files in each directory corresponding to the file extension and deleting 12 files each by file extension. The experimental results indicated that the recovery function using the journal area of the Ext4 file system was not implemented in the original TSK, and the recovery rate and accuracy could not be measured because the XFS file system was not a supported file system. In UFS Explorer, in the case of Ext4 Journal Descriptor v3, the file stored in the directory could not be restored. In the case of XFS v5, the actual file could not be restored because it was restored to a file with a data size of 0. In R-Studio, in the case of Ext4 Journal Descriptor v3, most of the files were recovered, but the accuracy was low due to different hash values. In the case of XFS v5, most of the files were recovered, but the hash value and file name did not match. As for the proposed framework, file recovery was performed based on the metadata of the file system, and its recovery rate and accuracy were relatively high compared with those of commercial tools. However, in the case of the XFS file system, the proposed technique did not consider the Btree inode and journal area. Thus, it was impossible to recover files with a file size of 100 GB. We intend to rectify this and consider implementing the recovery function using the journal area of the Ext4 file system as well as applying the file extraction and recovery function of the XFS file system to the open source of TSK.

# 6. Conclusions

File systems are constantly updated, and major metadata changes that are implemented can affect the success or failure of digital forensic investigations. Accordingly, a technique for analyzing the metadata change in the Ext4 and XFS file systems according to this necessity was proposed, and a TSK-based framework was developed. In addition, we compared its recovery rate and accuracy with those of existing commercial tools and verified that it was more effective. In particular, by applying the file extraction method of the XFS file system to the proposed framework, it was proven that unsupported file systems can be extended.

As such, it was confirmed that it can be helpful in file system forensic investigations by presenting a file extraction and recovery methodology through metadata analysis of the file system before and after data deletion. Therefore, in future research, forensic research targeting the file system environment applied to actual CCTV and servers, and metadata analysis and recovery methodologies for Btrfs and OpenZFS, should be performed. In addition, research on a TSK-based integrated file system forensic framework that can be used by real investigators should be considered.

Author Contributions: Conceptualization, H.K., S.K., Y.S. and T.S.; methodology, H.K., S.K., Y.S., W.J. and S.L.; validation, H.K., S.K. and Y.S.; formal analysis, H.K., S.K., Y.S., W.J. and S.L.; investigation, H.K.; software, H.K., Y.S. and W.J.; writing—original draft preparation, H.K.; writing—review and editing, H.K., S.K., Y.S., W.J., S.L. and T.S. All authors have read and agreed to the published version of the manuscript.

Funding: This research received no external funding.

Acknowledgments: This research was supported by the Basic Science Research Program through the National Research Foundation of Korea (NRF) funded by the Ministry of Science, ICT & Future Planning (NRF-2018R1D1A1B07043349) and the Energy Cloud R&D Program through the National Research Foundation of Korea (NRF) grant funded by the Ministry of Science, ICT (2019M3F2A1073385).

Conflicts of Interest: The authors declare no conflict of interest.

### References

- Jo, W.; Shin, Y.; Kim, H.; Yoo, D.; Kim, D.; Kang, C.; Jin, J.; Oh, J.; Na, B.; Shon, T. Digital Forensic Practices and Methodologies for AI Speaker Ecosystems. *Digit. Investig.* 2019, 29, S80–S93. [CrossRef]
- Shin, Y.; Kim, H.; Kim, S.; Yoo, D.; Jo, W.; Shon, T. Certificate Injection-Based Encrypted Traffic Forensics in AI Speaker Ecosystem. Forensic Sci. Int. Digit. Investig. 2020, 33, 301010. [CrossRef]
- 3. Kim, D.; Park, J.; Lee, K.-G.; Lee, S. Forensic Analysis of Android Phone Using Ext4 File System Journal Log. In *Future Information Technology, Application, and Service*; Springer: Dordrecht, The Netherlands, 2012; pp. 435–446. [CrossRef]

- 4. Lee, S.; Shon, T. Improved deleted file recovery technique for Ext2/3 filesystem. J. Supercomput. 2014, 70, 20–30. [CrossRef]
- 5. Fairbanks, K. An analysis of Ext4 for digital forensics. *Digit. Investig.* **2012**, *9*, S118–S130. [CrossRef]
- 6. Lee, S.; Jo, W.; Eo, S.; Shon, T. ExtSFR: Scalable file recovery framework based on an Ext file system. *Multimed. Tools Appl.* **2019**, *79*, 16093–16111. [CrossRef]
- Ahn, J.-H.; Park, J.-H.; Lee, S.-J. The Research on the Recovery Techniques of Deleted Files in the XFS Filesystem. J. Korea Inst. Inf. Secur. Cryptol. 2014, 24, 885–896. [CrossRef]
- 8. Park, Y.; Chang, H.; Shon, T. Data investigation based on XFS file system metadata. *Multimed. Tools Appl.* **2015**, 75, 14721–14743. [CrossRef]
- 9. Majore, S.A.; Lee, C.; Shon, T. XFS file system and file recovery tools. Int. J. Smart Home 2013, 7, 193–198.
- 10. Carrier, B. File System Forensic Analysis; Addison-Wesley Professional: Hoboken, NJ, USA, 2005.
- 11. Carrier, B. The Sleuth Kit. 2020. Available online: https://www.sleuthkit.org/sleuthkit/ (accessed on 27 July 2021).
- 12. Hilgert, J.-N.; Lambertz, M.; Plohmann, D. Extending The Sleuth Kit and its underlying model for pooled storage file system forensic analysis. *Digit. Investig.* 2017, 22, S76–S85. [CrossRef]
- 13. Hilgert, J.-N.; Lambertz, M.; Yang, S. Forensic analysis of multiple device BTRFS configurations using The Sleuth Kit. *Digit. Investig.* **2018**, *26*, S21–S29. [CrossRef]
- 14. Dewald, A.; Seufert, S. AFEIC: Advanced forensic Ext4 inode carving. Digit. Investig. 2017, 20, S83–S91. [CrossRef]
- 15. Wang, Z. Research of data storage mode and recovery method based on XFS file system. In Proceedings of the 2016 7th IEEE International Conference on Software Engineering and Service Science (ICSESS), Beijing, China, 26–28 August 2016; IEEE: Piscataway, NJ, USA, 2016; pp. 369–372.
- 16. TS'O, Theodore. E2fsprogs: Ext2/3/4 Filesystem Utilities. 2010. Available online: http://e2fsprogs.sourceforge.net/ (accessed on 28 July 2021).