Cyano-Bridged Cu-Ni Coordination Polymer Nanoflakes and Their Thermal Conversion to Mixed Cu-Ni Oxides

Alowasheeir Azhar ^{1,2,3}, Christine Young ², Yusuf Valentino Kaneti ², Yusuke Yamauchi ^{1,4,5,*}, Ahmad Yacine Badjah ⁶, Mu Naushad ⁶, Mohamed Habila ⁶, Saikh Wabaidur ⁶,

Zeid A. Alothman ⁶ and Jeonghun Kim ^{1,4,*}

- ¹ Key Laboratory of Eco-chemical Engineering, College of Chemistry and Molecular Engineering, College of Chemistry and Molecular Engineering, Qingdao University of Science and Technology, Qingdao 266042, China; horiatalbher@hotmail.com (A.A.)
- ² International Research Center for Materials Nanoarchitechtonics (WPI-MANA), National Institute for Materials Science (NIMS), 1-1 Namiki, Tsukuba, Ibaraki 305-0044, Japan;
- peicing@livemail.tw (C.Y.); KANETI.Valentino@nims.go.jp (Y.V.K.)
- ³ Faculty of Science and Engineering, Waseda University, 3-4-1 Okubo, Shinjuku, Tokyo, 169-8555, Japan;
- ⁴ School of Chemical Engineering and Australian Institute for Bioengineering and Nanotechnology (AIBN), The University of Queensland, Brisbane, QLD 4072, Australia
- ⁵ Department of Plant & Environmental New Resources, Kyung Hee University, 1732 Deogyeong-daero, Giheung-gu, Yongin-si, Gyeonggi-do 446-701, Korea
- ⁶ Advanced Material Research Chair, Chemistry Department P. O. Box 2455, College of Science, King Saud University (KSU), Riyadh 11451, Saudi Arabia; ybadjah@ksu.edu.sa (A.Y.B.); mnaushad@ksu.edu.sa (M.N.); mhabila@ksu.edu.sa (M.H.); tarabai22@yahoo.com.sg (S.W.); zaothman@ksu.edu.sa (Z.A.A.)
- * Correspondence: y.yamauchi@uq.edu.au (Y.Y.); jeonghun.kim@uq.edu.au (J.K.)

Received: 1 October 2018; Accepted: 14 November 2018; Published: 23 November 2018

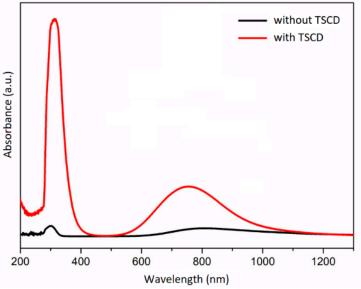


Figure S1. UV-vis spectra of Cu(NO₃)₂ solution with and without TSCD.




Figure S2. TEM image of Cu-Ni_0.2.

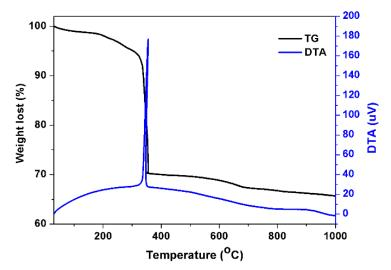


Figure S3. TG-DTA data of Cu-Ni_0.2. The measurement was carried out in air.




Figure S4. TEM image of Cu-Ni_0.2_300.

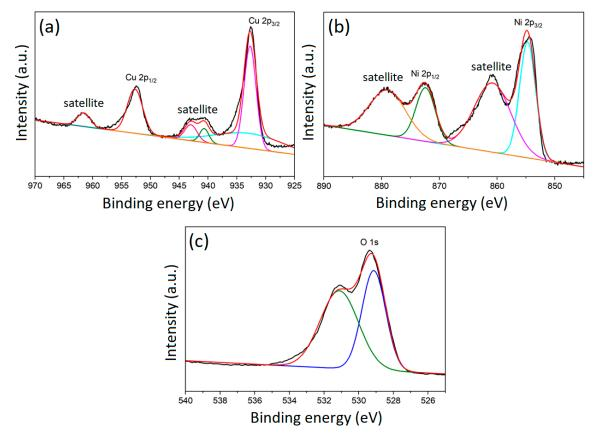


Figure S5. High-resolution XPS spectra for (a) Cu 2p, (b) Ni 2p and (c) O 1s of Cu-Ni_0.20_300.