## **Supporting Information**

## Post-synthesis Modification of Photoluminescent and Electrochemiluminescent Au Nanoclusters with Dopamine

Jae Hyun Kim <sup>1</sup> and Joohoon Kim <sup>1,2,\*</sup>

\*Corresponding Author: jkim94@khu.ac.kr (J. Kim)

## **Table of Contents:**

Supporting Figures S1-S3

S2 - S4

<sup>&</sup>lt;sup>1</sup> Department of Chemistry, Research Institute for Basic Sciences, Kyung Hee University, Seoul 02447, Republic of Korea

<sup>&</sup>lt;sup>2</sup> KHU-KIST Department of Converging Science and Technology, Kyung Hee University, Seoul 02447, Republic of Korea

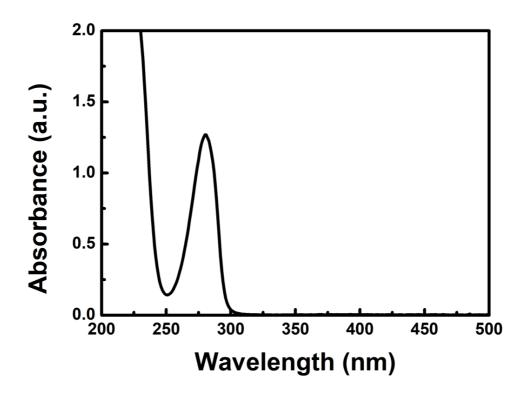
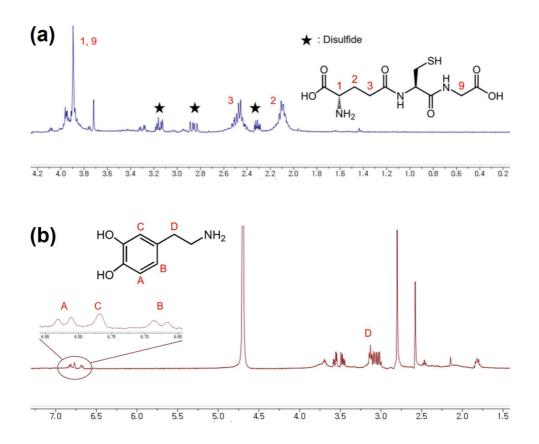


Figure S1. UV-vis absorption spectrum of free dopamine.



**Figure S2.** <sup>1</sup>H NMR spectra of (a) as-synthesized Au NCs and (b) dopamine-conjugated Au NCs. NMR samples were prepared by dissolving clusters in D<sub>2</sub>O.

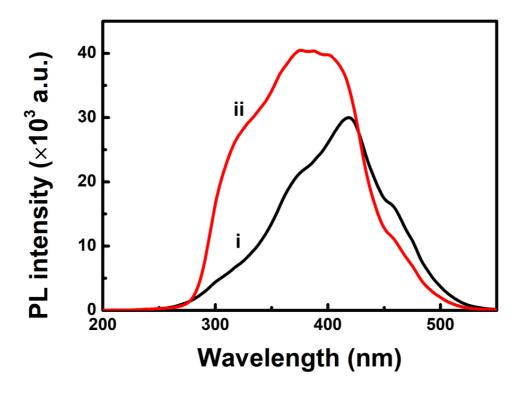


Figure S3. PL excitation spectra of (i) as-synthesized Au NCs and (ii) dopamine-conjugated Au NCs.  $\lambda_{em}$  = 610 nm.