

Article



Association between Birth Weight and Mortality over the Two First Months after Birth in Feline Species: Definition of Breed-Specific Thresholds

Amélie Mugnier ¹, Virginie Gaillard ^{2,*} and Sylvie Chastant ¹

- ¹ NeoCare, Université de Toulouse, ENVT, 31300 Toulouse, France; amelie.mugnier@envt.fr (A.M.); sylvie.chastant@envt.fr (S.C.)
- ² Royal Canin Research Center, 30470 Aimargues, France
- Correspondence: virginie.gaillard@royalcanin.com (V.G.)

Simple Summary: Low birth weight has been shown to increase the risk of mortality in feline species. Thus, it is important to provide pet professionals with weight thresholds in order to enable them to make the best use of this simple and inexpensive, but essential, management practice, i.e., weighing kittens at birth. Based on data collected from 194 French catteries, this study defined birth weight thresholds which allow for the identification of kittens at higher risk of 0–2 months mortality in 15 breeds (5596 kittens). Two thresholds were identified, classifying kittens into three groups: normal, low, and very low birth weight, characterized by low, moderate, and high risk of 0–2 months mortality, respectively. Values defining very low birth weight kittens varied between 60 g and 78 g depending on the breed and the values defining low birth weight kittens were between 74 g and 104 g. When used as alarm thresholds, these values will facilitate the detection of kittens requiring specific nursing.

Abstract: In many species, low birth weight is identified as a major determinant for neonatal survival. The objectives of the present study were (i) to assess, in a large feline purebred population, the impact of birth weight on 0–2 months mortality in kittens, and (ii) if such mortality occurs, to define cut-off values for birth weight to identify at-risk kittens. Data from 5596 kittens from 15 breeds and provided by 194 French breeders were analysed. A logistic mixed model was used to identify low birth weight, being a male, and being born in a large litter as significant risk factors for kitten mortality during the first two months after birth. Classification and regression tree analysis was used to define the thresholds, first at the species level and, when possible, at the breed level. Two thresholds were defined to group kittens into three categories: low, moderate, or high risk of 0–2 months mortality (normal, low, and very low birth weight, respectively). In our population, 19.7% of the kittens were classified as low birth weight and 1.9% as very low birth weight. Critical thresholds may differ between breeds with similar birth weight distributions and equivalent mortality rates (e.g., Russian Blue/Nebelung vs. Egyptian Mau). These critical birth weight thresholds, established in 15 breeds, could be used to identify kittens requiring more intensive nursing to improve survival.

Keywords: birth weight; kitten; risk factor; threshold; neonatal mortality; feline

1. Introduction

Kitten mortalities during the first two months after birth impacts the welfare of the animals, affects the emotional state of breeders, and impacts the financial stability of their facilities. Despite its interest for veterinarians, breeders, and pet owners, feline neonatalogy remains poorly explored and neglected [1], especially when considering its potential impact on health during life [2]. This topic seems to be gaining momentum in the scientific community [3–5], probably due to the growing interest in cats, especially purebred cats, as companion animals [6]. Adequate management of newborns is crucial for their survival, and the early identification of at-risk kittens is one of the keys to successful breeding [5,7].



Citation: Mugnier, A.; Gaillard, V.; Chastant, S. Association between Birth Weight and Mortality over the Two First Months after Birth in Feline Species: Definition of Breed-Specific Thresholds. *Animals* **2023**, *13*, 1822. https://doi.org/10.3390/ anil3111822

Academic Editors: Maria Cristina Veronesi and Jasmine Fusi

Received: 17 May 2023 Revised: 26 May 2023 Accepted: 26 May 2023 Published: 31 May 2023



Copyright: © 2023 by the authors. Licensee MDPI, Basel, Switzerland. This article is an open access article distributed under the terms and conditions of the Creative Commons Attribution (CC BY) license (https:// creativecommons.org/licenses/by/ 4.0/). In many mammalian species, birth weight has been identified as a major determinant for neonatal survival [8]. The relationship between low birth weight (LBW) and neonatal mortality has been poorly explored in feline species and only in a small population from a single cattery and breed [9]. With birth weight differences of more than 20% between breeds (mean values between 82 g and 118 g for Persian and Maine Coon, respectively [10–12]), previous studies on cats suggest the need to work at the breed level and not the species level as a whole.

The first objective of the present study was to assess the impact of birth weight on 0–2 months mortality in kittens in a large feline purebred population with multiple breeds. Since weighing at birth is an easy action to implement in the field, it is necessary to determine decisional birth weight thresholds: in the second part of this work, cut-off values for birth weight to identify at-risk kittens were determined by breed.

2. Materials and Methods

2.1. Study Population

This study was constructed from the same data collection presented in Mugnier et al. [10]. Briefly, data were collected through a questionnaire administered to French purebred cat breeders from 2016 to 2020 and completed on a voluntary basis. The recorded data used for the present study included information about the litter (date of birth, breed, litter size, and the presence of stillbirths in the litter), queen (identity), and kittens (sex, birth weight, and mortality during the first two months after birth). Varieties of the same feline breed were grouped for the analyses: Abyssinian and Somali, Exotic and Persian, and Russian Blue and Nebelung (including short and long-haired version of each). Finally, Orientals were grouped with Mandarins (long-haired version), Siamese (colorpoint version), and Balinese (long-haired colorpoint version).

From the total database, several exclusion criteria were applied to select the study population for the current study. All stillborn neonates, kittens born before 2000, and/or with no birth weight provided and/or with unknown status regarding mortality at two months of age were excluded. Finally, only kittens from breeds with at least 100 individuals were included in the final dataset.

2.2. Data Management and Analysis

All statistical analyses were performed using R software version 4.2.1 [13]. Results with *p*-values less than 0.05 were considered significant. Statistical uncertainty was assessed by calculating 95% binomial confidence intervals (95%CI).

2.2.1. Impact of the Kittens' Characteristics at Birth on Their Mortality Risk

A logistic mixed model was fitted using the package lme4 [14] to determine factors affecting mortality rate during the first two months after birth (binary outcome variable). The fixed-effects introduced into the models were: birth weight, sex, presence of at least one stillborn in the litter, litter size (total number of kittens born alive), litter weight heterogeneity, and season of birth. The queen was introduced as a random effect to deal with the non-independence of kittens born from the same queen. Litter weight heterogeneity represented within-litter variation of birth weights and was expressed as the coefficient of variation (CV), the ratio of the standard deviation to the mean of kitten birth weights from a given litter [15]. Season of birth was determined using meteorological seasons in Metropolitan France: autumn (September, October, November), spring (March, April, May), summer (June, July, August), and winter (December, January, February). The high number of breeds (n = 15) represented prevented the introduction of breed as a fixed-effect (convergence failure). Breed effect was nevertheless introduced by classifying continuous parameters influenced by breed (birth weight, litter size and litter heterogeneity; all p < 0.001, Kruskal–Wallis rank sum test) using breed-specific quartiles. For each breed and each parameter, kittens were divided into four groups based on the calculated quartiles: Q1 for kittens with a value in the lowest 25% of the study population (lower than the first

quartile); Q2, with a value between the first quartile and the median; Q3, with a value between the median and the third quartile, and Q4, a value in the highest 25% (higher than the third quartile).

All the explanatory parameters included in the model were thus categorical variables, and, for each of them, the category describing the lowest mortality rate was taken as a reference in the model. Before interpretation, the final model was assessed using the package *performance* [16], and post hoc tests were performed using the *glht* function of the *multcomp* package [17].

2.2.2. Birth Weight Thresholds

Classification and regression tree (CART) analysis was used to identify kittens at increased risk of mortality during their first two months after birth. This nonlinear and nonparametric model based on the recursive partitioning method consists of repeatedly partitioning the data into several subgroups, so that the results in each final subgroup are as homogeneous as possible [18,19]. The method provides rules (here, cut-off value) used for predicting the outcome variable (here, status dead or alive at 2 months). The Gini index was used as the splitting method, and a 10-fold cross-validation repeated 5 times was used as the method for testing the trees obtained. The Root Mean Squared Error (RMSE) was used to select the optimal model using the smallest value.

Analyses were performed using the R packages *rpart* [20] and *caret* [21]. The procedure was first conducted in the total study population, i.e., at the feline species level, and then separately for each breed, i.e., at the breed level.

3. Results

3.1. Population Characteristics

Data from a total of 5596 live-born kittens from 15 breeds, 1507 litters, and 194 French catteries were included in this study (Figure 1). The description of the population is presented in Table 1. Litters were born between 2000 and 2020 with 75% of the litters born after 2010. The number of kittens included per breed ranged from 108 for Russian Blue/Nebelung to 892 for Maine Coon (median = 274). In 83% of litters, no stillbirths were reported. Sex ratio was calculated at 1.1 (2801 males vs. 2459 females); 68% of the kittens included were born in spring or summer (3816/5596). Birth weights ranged from 36 g (a Persian/Exotic kitten) to 182 g (a Norwegian Forest Cat kitten) with a mean of 101.9 g (SD = 19.4). Average birth weights per breed ranged from 85.5 g (SD = 15) for Persian/Exotic to 119 g (SD = 18.7) for Maine Coon. The global mean litter size at birth was 3.9 (SD = 1.6) kittens and varied at the breed level from 3.1 (SD = 1.1) for Persian/Exotic to 4.4 (SD = 1.7) for Russian Blue/Nebelung. The global median litter heterogeneity was 8.1% (IQR: 5.3–11.6) and varied at the breed level from 6% (IQR: 4.7–9.4) for Russian Blue/Nebelung to 10.2% (IQR: 6.4–14.4) for Bengal.

Breed	Number of Kittens Included	% of the Total Population	Number of Catteries	Number of Litters	Litters with at Least One Stillborn (%)	Sex Ratio	Mean Birth Weight, Grams (±SD)	Median Litter Heterogeneity, % (IQR)	Mean Litter Size (\pm SD)	0–2 Months Mortality Rate (%)
Abyssinian/Somali	264	4.7	9	85	5.9	1.3	97.2 (±11.8)	8.2 (4.3–10.7)	3.2 (±1.2)	7.6 (4.7–11.5)
Balinese/Mandarin/Oriental/Siames	se 138	2.5	9	35	11.4	1.4	95.4 (±13.1)	8 (6.7–10.4)	4.3 (±2.1)	4.3 (1.6–9.2)
Bengal	206	3.7	11	57	10.5	1.1	88.2 (±15.7)	10.2 (6.4–14.4)	4.3 (±1.6)	10.2 (6.4–15.2)
Birman	607	10.8	30	196	8.7	0.9	95.8 (±14.7)	7.7 (5.3–9.9)	3.5 (±1.2)	5.6 (3.9–7.7)
British	810	14.5	23	216	19	1.1	98.4 (±17.1)	8.5 (5.2–11.9)	3.9 (±1.4)	9.8 (7.8–12)
Chartreux	274	4.9	9	69	2.9	1.1	110.4 (±18.5)	7.5 (4.6–10.7)	4.1 (±1.3)	4.7 (2.6–8)
Egyptian Mau	122	2.2	6	29	31	1.2	92.3 (±21.2)	10 (7.9–13.7)	4.2 (±1.3)	12.3 (7–19.5)
Maine Coon	892	15.9	39	217	16.6	1.3	119.1 (±18.7)	8.3 (5.6–11.8)	4.3 (±1.9)	7.4 (5.8–9.3)
Norwegian Forest	806	14.4	17	199	10.1	1.1	109.9 (±17.7)	7.5 (5.3–10.8)	4.2 (±1.5)	4.7 (3.4–6.4)
Persian/Exotic	365	6.5	22	128	16.4	1.1	85.5 (±15)	7.3 (4.5–12.1)	3.1 (±1.1)	14 (10.6–18)
Ragdoll	331	5.9	8	78	15.4	1.1	100.3 (±13.5)	8.2 (5.9–11.2)	4.3 (±1.5)	2.4 (1-4.7)
Russian Blue/Nebelung	108	1.9	4	25	8	1.3	92.7 (±15.2)	6 (4.7–9.4)	4.4 (±1.7)	13.9 (8–21.9)
Scottish/Highland	133	2.4	11	33	21.2	0.9	89.5 (±12.7)	9.6 (6.4–12.1)	4.2 (±1.2)	11.3 (6.5–17.9)
Siberian	419	7.5	15	105	20	1.3	99.3 (±16.7)	8.6 (4.8–13)	4.1 (±1.6)	8.8 (6.3–12)
Sphynx	121	2.2	11	35	20	0.8	90.3 (±14.6)	8.2 (6.2–12.3)	3.4 (±1.7)	4.1 (1.4–9.4)
Total	5596	100	194	1507	13.9	1.1	101.9 (±19.4)	8.1 (5.3–11.6)	3.9 (±1.6)	7.6 (6.9–8.3)

Table 1. Description of population by breed (n = 5596 kittens from 15 breeds).

SD = standard deviation; IQR = interquartile range.

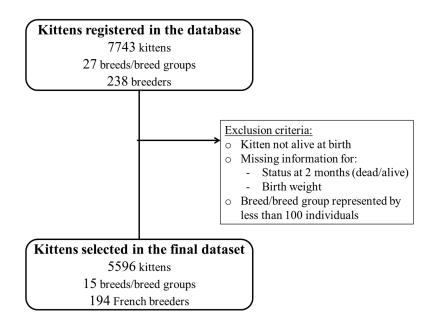


Figure 1. Data selection process. Varieties of the same feline breed were grouped for the analyses (as described in Mugnier et al. [10]).

3.2. Identification of Neonatal Mortality Risk Factors

A total of 7.6%, 95% CI [6.9, 8.3], live-born kittens died over the first two months after birth. Results of mixed effects logistic regression are shown in Table 2. Mortality rates over the first two months were significantly different between all birth weight quartiles, and they increased when birth weights decreased (Figure 2). In addition, the mortality rate was statistically significantly higher in male kittens compared with females, but with a negligible biological difference (6.7%, 95% CI [5.8, 7.7] vs. 6.6%, 95% CI [5.6, 7.6]; p = 0.001), and it was higher for kittens born in summer compared with those born in spring (9.7%, 95%CI [8.4, 11.2] vs. 5.9%, 95%CI [4.9, 7]; p = 0.015). Finally, the lowest mortality rate was observed in Q2-sized litters, without difference with Q1 or Q3-sized litters but with a significant increase in Q4-sized litters (4.1%, 95%CI [2.9, 5.4] vs. 11.5%, 95%CI [9.6, 13.7]; Table 2). The variance of the random effect parameter, i.e., the queen, was 3.29 (SD = 1.7). The model's total explanatory power was 0.54 (conditional R2) and the part related to the fixed effects alone (marginal R2) was 0.14.

Table 2. Predictive factors for 0-2 months mortality (n = 5596 kittens, generalised linear mixed-model). Birth weight, litter size, and litter heterogeneity categories were constructed based on quartile values calculated at the breed level.

Factors	<i>p</i> -Value	Odds Ratio [95%CI]		
Season of birth				
Autumn	0.055	1.65 [0.99, 2.75]		
Spring		1 (Ref.)		
Summer	0.015	1.73 [1.11, 2.69]		
Winter	0.506	1.26 [0.64, 2.51]		
Presence of stillborn in the litter				
No		1 (Ref.)		
Yes	0.403	1.23 [0.76, 1.99]		

Factors	<i>p</i> -Value	Odds Ratio [95%CI]	
Litter size			
Q1	0.094	1.61 [0.92, 2.83]	
Q2		1 (Ref.)	
Q3	0.108	1.75 [0.88, 3.45]	
Q4	0.040	1.95 [1.03, 3.68]	
Birth weight			
Q1	<0.001	10.16 [5.39, 19.12]	
Q2	<0.001	4.76 [2.57, 8.79]	
Q3	0.005	2.43 [1.30, 4.55]	
Q4		1 (Ref.)	
Sex			
Female		1 (Ref.)	
Male	0.001	1.73 [1.27, 2.37]	
Litter heterogeneity			
Q1	0.197	1.44 [0.83, 2.49]	
Q2		1 (Ref.)	
Q3	0.405	1.26 [0.73, 2.16]	
Q4	0.057	1.70 [0.98, 2.92]	

Table 2. Cont.

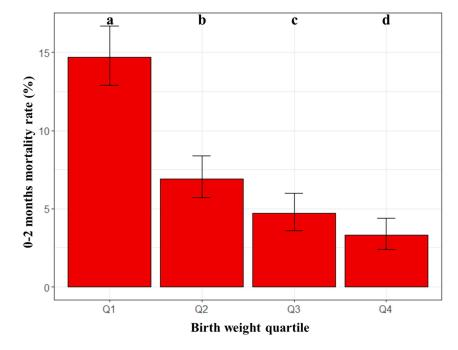


Figure 2. Mortality rates over the first two months of life by birth weight quartiles (n = 5596 kittens). Birth weight categories were constructed based on quartile values calculated at the breed level. The error bars represent statistical uncertainty (95% binomial confidence intervals). Mortality rates were significantly different between the four groups (Tukey post hoc test after the generalized linear mixed-effects model; different letters at the top of the bars indicate significant differences).

3.3. Birth Weight Cut-Off Values

Cut-off values for birth weight regarding the 0–2 months mortality rate were first identified for the species, then, in the second step, refinement was sought by breed. At the species level, two thresholds, 82 and 60 g, were identified by CART analysis. Kittens were thus divided into three groups depending on their mortality risk (Figure 3): normal birth weight (NBW, kittens with birth weight at or above the Threshold 1) with the lowest mortality rate, low birth weight (LBW, between the two thresholds) with intermediate mortality rate and very low birth weight (VLBW, under the Threshold 2) with the highest mortality rate.



Figure 3. Classification of kittens according to their birth weight. Thresholds were determined by the CART method. VLBW: very low birth weight; LBW: low birth weight; NBW: normal birth weight.

In the absence of breed-specific threshold, values identified at the species level were attributed. Table 3 presents threshold birth weight values for each breed/breed group. Depending on the breed, Threshold 1 (for the identification of LBW kittens) was established at 68% to 113% and Threshold 2 (for the identification of VLBW kittens) at 54% to 82% of the mean birth weight of the breed.

Table 3. Birth weight thresholds for the identification of kittens at significantly higher risk of 0–2 months mortality for 15 feline breeds.

Group	Mean BW, Grams		(Identification of Vittens)	Threshold 2 (Identification of VLBW Kittens)		
-		In Grams	% of Mean BW	In Grams	% of Mean BW	
Abyssinian/Somali	97.2	94	96.7	60 *	61.7	
Balinese/Mandarin/Oriental/Siamese	95.4	82 *	85.9	78	81.8	
Bengal	88.2	84	95.2	60 *	68.0	
Birman	95.8	74	77.3	60 *	62.7	
British	98.4	87	88.4	61	62.0	
Chartreux	110.4	100	90.6	60 *	54.3	
Egyptian Mau	92.3	104	112.6	61	66.1	
Maine Coon	119.1	81	68.0	75	63.0	
Norwegian Forest	109.9	94	85.5	60 *	54.6	
Persian/Exotic	85.5	82	95.9	60 *	70.2	
Ragdoll	100.3	84	83.8	60 *	59.8	
Russian Blue/Nebelung	92.7	86	92.8	60 *	64.7	
Scottish/Highland	89.5	77	86.0	60 *	67.0	
Siberian	99.3	90	90.7	63	63.5	
Sphynx	90.3	76	84.2	60 *	66.5	

* Threshold established at the species level. BW: birth weight; LBW: low birth weight; VLBW: very low birth weight.

In total, among the 5596 kittens belonging to 15 breeds, 80.2%, 17.9%, and 1.9% of the kittens were normal (NBW), low (LBW), and very low (VLBW) birth weight, respectively, according to our modelling approach. Mortality rates over the first two months were 4.5%, 95% CI [3.9, 5.2], for NBW kittens (203/4486), 16.5%, 95% CI [14.3, 19], for LBW kittens (166/1004), and 50.9%, 95% CI [41, 60.8], for VLBW kittens (54/106; Figure 4).

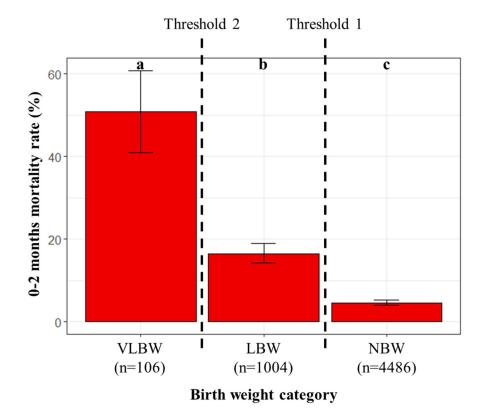


Figure 4. Mortality rate over the first two months of life for normal, low, and very low birth weight kittens (CART analysis; n = 5596 kittens). The error bars represent statistical uncertainty (95% binomial confidence intervals). Mortality rates were significantly different between the three groups (pairwise comparisons by controlling the false discovery rate after a Chi-Square test of independence; different letters at the top of the bars indicate significant differences).

4. Discussion

This work describes a national scale study on feline neonatalogy. The size of the population (1507 litters) was higher than in the previous studies on this topic (15 litters [22], 294 litters [9], 337 litters [23], 694 litters [24], or 1056 litters [12]). Only one study has been conducted on a larger population (7075 litters) [25], but recording was performed at the litter rather than at the individual level, preventing the analysis of parameters such as birth weight. The present work included 15 breeds among the 55 currently recognized by the French feline studbook for purebred cats (LOOF, Pantin, France) [26].

The top-ten breeds owned in France were represented in the study population [27]. Although information was collected on a large sample of kittens (n = 5596), a selection bias could not be excluded, as breeders participated voluntarily. Attentive breeders are probably overrepresented because of their specific interest in birth weight. In addition, birth weights were assessed on site by the breeders, probably under variable measurement conditions (different scales and non-standardized times, from zero to few hours after birth). This is inherent to the nature of the data collection, which was retrospective and multisite.

4.1. Postnatal Mortality

In the current study, kitten mortality was assessed between birth and two months of age, the minimum legal age for kitten adoption/sale in France. Its prevalence, 7.6% (95%CI: 6.9–8.3), was similar to that in a previous study in France (7.9%) [25], but lower than in other countries such as the UK (9.1%) [12], Sweden (8.3% between week 1 and 12) [24], or Italy (12%) [23]. Many factors could explain these differences, such as a better motivation of participating breeders in our study, leading to the implementation of more favourable management practices, or breed differences between countries with higher or lower risk of dystocia. Studies at the international level should be conducted to compare the prevalence of 0–2 months kitten mortality in cats and to explore drivers explaining the differences observed (e.g., management practices, genetic lineages, environmental factors).

4.2. Mortality Risk Factors at 0–2 Months

The interest in birth weight for better controlling neonatal mortality has been demonstrated in numerous species [8], but studies on birth weight, mortality, and their determinants in cats are scarce. This could be partly related to the limited organisation of the cat breeding world, mainly composed of small breeding facilities with a low rate of professionalization [6,28]. These characteristics, as well as the absence of professional tools for data centralization, make collecting information regarding the first weeks of life of kittens challenging. The present study demonstrated, in a large multibreed population from multiple catteries, the major impact of birth weight on the 0–2 months mortality of purebred kittens. This relationship had already been suggested in an earlier work on a smaller population [9]. A survey conducted in 2019 highlighted that only a quarter of French breeders considered LBW as a risk factor for postnatal mortality but that they did not systematically use weight to identify LBW, sometimes preferring visual observation of newborns (of behaviour or body size) [7].

For the other factors explored, contrary to a previous study [24], litter size was not found to be associated with mortality rate (Table 2). This could be explained by the categorization of litter size (in quartiles), which was chosen to allow the introduction of breed effects on the descriptive model, rather than an introduction as a continuous variable in the model of Ström Holst and Frössling. Contrary to what has been described for piglets [29], litter weight heterogeneity did not seem to impact the mortality rate of kittens. However, litter heterogeneity in cats was about half that in pigs [15]. Interestingly, in dogs, litter heterogeneity close to that described in the current work [30] impacted puppy survival. This difference could be explained by less competition between kittens than between puppies, which is possibly related to the balance between litter size and the number of teats. Indeed, even if there are, in general, two more teats in bitches than in queens (10 vs. 8 [31]), larger litter sizes were reported in dogs than in cats (on average 3 to 8 puppies [32,33] vs. 3 to 5 kittens [22, 23] depending on the breed). Moreover, the number of puppies more frequently exceed the number of teats in dogs compared to cats. In conclusion, the survival of LBW kittens would not be affected by the presence of larger kittens in the litter.

Data was collected through questionnaire. In order to limit memory bias and the length of the questionnaire [34], not all parameters likely to have an impact on postnatal mortality in feline species could be explored. Further research and data collection on other potential risk factors for neonatal mortality described in other species (e.g., parity, maternal age, type of birth, and environmental and managerial conditions in the cattery) may be relevant to improve knowledge of risk factors for postnatal mortality in kittens.

4.3. Identification of Birth Weight Thresholds

The main objective of this study was to provide, as in other mammalian species [35], cat breeders and veterinarians with thresholds that would allow them to identify kittens at-risk, as weighing at birth is described as a common practice in catteries [7]. These kittens could then be managed with appropriate care to increase their chances of survival.

Moreover, these thresholds would also help breeders to recognize LBW as a health issue. In the current study, two thresholds were determined to identify two groups at increased risk of mortality: Threshold 1 to identify kittens at risk (LBW) and Threshold 2 kittens at high risk (VLBW). Since they were obtained from a feline population born in France between 2000 and 2020, their validation on lineages from other countries is needed.

These thresholds vary depending on the breed (from 60 g to 78 g for Threshold 1 and from 74 g to 104 g for Threshold 2). This variation cannot be explained only by breed variation of birth weight [10–12,36] since these thresholds represent a variable proportion of mean birth weight of the breed (Table 3). They also vary between breeds with similar birth weight distributions and equivalent mortality rates. For example, Russian Blue/Nebelung and Egyptian Mau breeds did not differ either in their birth weights or in their mortality rates, but their Thresholds 1 were 92.8 g and 112.6 g, respectively (established at the breed level). Thus, our data show that feline breeds have different sensitivities to birth weight reduction, as described in dogs [30]. More studies are needed to further clarify the relationship between intra-uterine growth restriction and neonatal mortality, including differences between breeds.

Moreover, the population of (very) low birth weight is probably non homogeneous [37,38]: some of them are probably only constitutionally small without having experimented intrauterine growth retardation and, thus, are not particularly at-risk. Further studies are needed to differentiate between pathological LBW and constitutional LBW [38,39], including the exploration of factors leading to the birth of LBW kittens (e.g., maternal nutrition, litter size, intra-uterine position, placental physiology, or underlying pathology). Other newborn parameters proposed in the literature (e.g., biochemical markers [40], morphology [39,41], and vitality score [42]) could help make this distinction.

5. Conclusions

Early detection of at-risk kittens is essential to reduce the mortality rate in catteries. This study could help pet professionals (e.g., breeders and veterinarians) build awareness of the issue of LBW. It also provides objective birth weight thresholds, making the identification of at-risk newborns practical. Weighing at birth requires no specific skills but allows for easy identification of kittens that will require care with an inexpensive tool (scale). Beyond the neonatal period, further research is required to study the mid- and long-term consequences of reduced intrauterine growth and low birth weight. In addition, it would be interesting to explore, in depth, the postnatal growth of kittens, the monitoring of which could also be an interesting tool in the field.

Author Contributions: Conceptualization, A.M. and S.C.; methodology, A.M. and S.C.; formal analysis, A.M.; investigation, A.M. and S.C.; resources, V.G. and S.C.; data curation, A.M.; writing—original draft preparation, A.M.; writing—review and editing, A.M., S.C. and V.G.; visualization, A.M.; supervision, S.C.; project administration, A.M.; funding acquisition, V.G. All authors have read and agreed to the published version of the manuscript.

Funding: This study was partially funded by Royal Canin SAS (Aimargues, France).

Institutional Review Board Statement: Not applicable.

Informed Consent Statement: All the breeders were informed before completing the questionnaire that answering the questions was voluntary. It was explained that by sending their data, breeders gave their informed consent for the scientific use of the data.

Data Availability Statement: Data are available from the corresponding author on reasonable request.

Acknowledgments: The authors would like to thank all the breeders who kindly participated in this study. The help provided by Aurélien Grellet, Hanna Mila, Carine Cisek, Betty Duc, Florine Guiraud, Camille Lecourtois, Louise Ribard, and Thibault Cane in collecting and entering the data was greatly appreciated.

Conflicts of Interest: V.G. is employed by Royal Canin, which produces products and services for cat breeding. She participated in the investigation and in the review of the paper, but her commercial affiliation does not interfere with the full and objective presentation of the results of this work. The other authors have no conflict of interest to declare.

References

- 1. Banchi, P.; Rota, A.; Bertero, A.; Domain, G.; Ali Hassan, H.; Lannoo, J.; Van Soom, A. Trends in Small Animal Reproduction: A Bibliometric Analysis of the Literature. *Animals* **2022**, *12*, 336. [CrossRef]
- Gaillard, V.; Chastant, S.; England, G.; Forman, O.; German, A.J.; Suchodolski, J.S.; Villaverde, C.; Chavatte-Palmer, P.; Péron, F. Environmental Risk Factors in Puppies and Kittens for Developing Chronic Disorders in Adulthood: A Call for Research on Developmental Programming. *Front. Vet. Sci.* 2022, *9*, 944821. [CrossRef]
- 3. Pereira, K.H.N.P.; Fuchs, K.d.M.; Corrêa, J.V.; Chiacchio, S.B.; Gomes Lourenço, M.L. Neonatology: Topics on Puppies and Kittens Neonatal Management to Improve Neonatal Outcome. *Animals* **2022**, *12*, 3426. [CrossRef]
- 4. Uchańska, O.; Ochota, M.; Eberhardt, M.; Niżański, W. Dead or Alive? A Review of Perinatal Factors That Determine Canine Neonatal Viability. *Animals* 2022, 12, 1402. [CrossRef]
- Veronesi, M.C.; Fusi, J. Feline Neonatology: From Birth to Commencement of Weaning—What to Know for Successful Management. J. Feline Med. Surg. 2022, 24, 232–242. [CrossRef] [PubMed]
- 6. LOOF-Statistiques. Available online: https://loof.asso.fr/stats/intro_stats.php#eleveurs (accessed on 24 February 2023).
- Mugnier, A.; Chastant, S.; Saegerman, C.; Gaillard, V.; Grellet, A.; Mila, H. Management of Low Birth Weight in Canine and Feline Species: Breeder Profiling. *Animals* 2021, 11, 2953. [CrossRef] [PubMed]
- 8. Wu, G.; Bazer, F.W.; Wallace, J.M.; Spencer, T.E. Intrauterine Growth Retardation: Implications for the Animal Sciences. J. Anim. Sci. 2006, 84, 2316–2337. [CrossRef] [PubMed]
- 9. Lawler, D.F.; Monti, K.L. Morbidity and Mortality in Neonatal Kittens. Am. J. Vet. Res. 1984, 45, 1455–1459.
- 10. Mugnier, A.; Cane, T.; Gaillard, V.; Grellet, A.; Chastant, S. Birth Weight in the Feline Species: Description and Factors of Variation in a Large Population of Purebred Kittens. *Theriogenology* **2022**, *190*, 32–37. [CrossRef]
- 11. Moik, K.; Kienzle, E. Birth Weight and Postnatal Growth of Pure-Bred Kittens. Br. J. Nutr. 2011, 106, S32–S34. [CrossRef]
- Sparkes, A.H.; Rogers, K.; Henley, W.E.; Gunn-Moore, D.A.; May, J.M.; Gruffydd-Jones, T.J.; Bessant, C. A Questionnaire-Based Study of Gestation, Parturition and Neonatal Mortality in Pedigree Breeding Cats in the UK. J. Feline Med. Surg. 2006, 8, 145–157. [CrossRef] [PubMed]
- 13. R Core Team. R: A Language and Environment for Statistical Computing; R Foundation for Statistical Computing: Vienna, Austria, 2022.
- Bates, D.; Mächler, M.; Bolker, B.; Walker, S. Fitting Linear Mixed-Effects Models Using Lme4. J. Stat. Softw. 2015, 67, 1–48. [CrossRef]
- 15. Milligan, B.N.; Fraser, D.; Kramer, D.L. Within-Litter Birth Weight Variation in the Domestic Pig and Its Relation to Pre-Weaning Survival, Weight Gain, and Variation in Weaning Weights. *Livest. Prod. Sci.* 2002, *76*, 181–191. [CrossRef]
- 16. Lüdecke, D.; Ben-Shachar, M.; Patil, I.; Waggoner, P.; Makowski, D. Performance: An R Package for Assessment, Comparison and Testing of Statistical Models. *J. Open Source Softw.* **2021**, *6*, 3139. [CrossRef]
- 17. Hothorn, T.; Bretz, F.; Westfall, P. Simultaneous Inference in General Parametric Models. Biom. J. 2008, 50, 346–363. [CrossRef]
- Saegerman, C.; Speybroeck, N.; Roels, S.; Vanopdenbosch, E.; Thiry, E.; Berkvens, D. Decision Support Tools for Clinical Diagnosis of Disease in Cows with Suspected Bovine Spongiform Encephalopathy. J. Clin. Microbiol. 2004, 42, 172–178. [CrossRef]
- VanEngelsdorp, D.; Speybroeck, N.; Evans, J.D.; Nguyen, B.K.; Mullin, C.; Frazier, M.; Frazier, J.; Cox-Foster, D.; Chen, Y.; Tarpy, D.R.; et al. Weighing Risk Factors Associated With Bee Colony Collapse Disorder by Classification and Regression Tree Analysis. J. Econ. Entomol. 2010, 103, 1517–1523. [CrossRef]
- 20. Therneau, T.; Atkinson, B. Rpart: Recursive Partitioning and Regression Trees, version 4116. R Package. 2022.
- 21. Kuhn, M. Caret: Classification and Regression Training, version 60-93. R Package. 2022.
- 22. Root, M.V.; Johnston, S.D.; Olson, P.N. Estrous Length, Pregnancy Rate, Gestation and Parturition Lengths, Litter Size, and Juvenile Mortality in the Domestic Cat. J. Am. Anim. Hosp. Assoc. **1995**, *31*, 429–433. [CrossRef]
- Romagnoli, S.; Bensaia, C.; Ferré-Dolcet, L.; Sontas, H.B.; Stelletta, C. Fertility Parameters and Reproductive Management of Norwegian Forest Cats, Maine Coon, Persian and Bengal Cats Raised in Italy: A Questionnaire-Based Study. J. Feline Med. Surg. 2019, 21, 1188–1197. [CrossRef]
- 24. Ström Holst, B.; Frössling, J. The Swedish Breeding Cat: Population Description, Infectious Diseases and Reproductive Performance Evaluated by a Questionnaire. *J. Feline Med. Surg.* **2009**, *11*, 793–802. [CrossRef] [PubMed]
- Fournier, A.; Masson, M.; Corbière, F.; Mila, H.; Mariani, C.; Grellet, A.; Chastant-Maillard, S. Epidemiological Analysis of Reproductive Performances and Kitten Mortality Rates in 5303 Purebred Queens of 45 Different Breeds and 28,065 Kittens in France. *Reprod. Domest. Anim.* 2017, 52, 153–157. [CrossRef] [PubMed]
- 26. LOOF-Races. Available online: https://www.loof.asso.fr/races/list_races.php (accessed on 17 March 2023).
- 27. LOOF-Races/Annee. Available online: https://www.loof.asso.fr/stats/recap.php?complet&ordre=total#table (accessed on 13 December 2021).

- Piel, M. Caractéristiques Des Élevages Canins et Félins En France: Série d'enquêtes Auprès Des Éleveurs. Thèse de Doctorat Vétérinaire, Université Paul-Sabatier, Toulouse, France, 2021.
- 29. Alexopoulos, J.; Lines, D.; Hallett, S.; Plush, K. A Review of Success Factors for Piglet Fostering in Lactation. *Animals* **2018**, *8*, 38. [CrossRef] [PubMed]
- Mugnier, A.; Mila, H.; Guiraud, F.; Brévaux, J.; Lecarpentier, M.; Martinez, C.; Mariani, C.; Adib-Lesaux, A.; Chastant-Maillard, S.; Saegerman, C.; et al. Birth Weight as a Risk Factor for Neonatal Mortality: Breed-Specific Approach to Identify at-Risk Puppies. *Prev. Vet. Med.* 2019, 171, 104746. [CrossRef]
- 31. Barone, R. Appareil uro-génital-Foetus et ses annexes-Péritoine et topographie abdominale. In *Anatomie Comparée des Mammifères Domestiques*, 3rd ed.; Barone: France, 2020; Volume Splanchnologie II, ISBN 978-2-9571960-0-5.
- Borge, K.S.; Tønnessen, R.; Nødtvedt, A.; Indrebø, A. Litter Size at Birth in Purebred Dogs—A Retrospective Study of 224 Breeds. *Theriogenology* 2011, 75, 911–919. [CrossRef] [PubMed]
- Fiszdon, K.; Kowalczyk, I. Litter Size, Puppy Weight at Birth and Growth Rates in Different Breeds of Dogs. Ann. Wars. Univ. Life Sci. 2009, 46, 161–168.
- Edwards, P.; Roberts, I.; Sandercock, P.; Frost, C. Follow-up by Mail in Clinical Trials: Does Questionnaire Length Matter? Control Clin. Trials 2004, 25, 31–52. [CrossRef]
- Mugnier, A.; Chastant, S.; Lyazrhi, F.; Saegerman, C.; Grellet, A. Definition of Low Birth Weight in Domestic Mammals: A Scoping Review. Anim. Health Res. Rev. 2023, 23, 157–164. [CrossRef]
- 36. Socha, P.; Lengling, R.; Bonecka, J.; Janowski, T. Obstetric and Newborn Parameters in the Maine Coon Cats. *Pol. J. Vet. Sci.* **2019**, 22, 439–443. [CrossRef]
- Huting, A.M.S.; Sakkas, P.; Wellock, I.; Almond, K.; Kyriazakis, I. Once Small Always Small? To What Extent Morphometric Characteristics and Post-Weaning Starter Regime Affect Pig Lifetime Growth Performance. *Porc. Health Manag.* 2018, 4, 21. [CrossRef]
- Cutland, C.L.; Lackritz, E.M.; Mallett-Moore, T.; Bardají, A.; Chandrasekaran, R.; Lahariya, C.; Nisar, M.I.; Tapia, M.D.; Pathirana, J.; Kochhar, S.; et al. Low Birth Weight: Case Definition & Guidelines for Data Collection, Analysis, and Presentation of Maternal Immunization Safety Data. *Vaccine* 2017, 35, 6492–6500. [CrossRef]
- Douglas, S.L.; Edwards, S.A.; Kyriazakis, I. Are All Piglets Born Lightweight Alike? Morphological Measurements as Predictors of Postnatal Performance. J. Anim. Sci. 2016, 94, 3510–3518. [CrossRef] [PubMed]
- Veronesi, M.C.; Fusi, J. Biochemical Factors Affecting Newborn Survival in Dogs and Cats. *Theriogenology* 2023, 197, 150–158. [CrossRef]
- Chevaux, E.; Sacy, A.; Treut, Y.L.; Martineau, G.-P. IntraUterine Growth Retardation (IUGR): Morphological and Behavioral Description. In Proceedings of the 21st International Pig Veterinary Society Congress, Vancouver, BC, Canada, 18 July 2010; p. 209.
- 42. Axelsson, R. APGAR Score as a Method for Prediction of Survival Prognosis in Newborn Puppies and Kittens. Degree Project in Veterinary Medecine, Swedish University of Agricultural Sciences, Department of Clinical Sciences? Uppsala, Sweden, 2019. Available online: https://stud.epsilon.slu.se/14800/7/axelsson_r_190306.pdf (accessed on 16 May 2023).

Disclaimer/Publisher's Note: The statements, opinions and data contained in all publications are solely those of the individual author(s) and contributor(s) and not of MDPI and/or the editor(s). MDPI and/or the editor(s) disclaim responsibility for any injury to people or property resulting from any ideas, methods, instructions or products referred to in the content.