



Article

Effects of γ -Irradiation on Mating Behavior of Red Palm Weevil, Rhynchophorus ferrugineus (Olivier, 1790) (Coleoptera: Dryophthoridae)

Massimo Cristofaro ¹, Chiara Fornari ^{1,2}, Flaminia Mariani ^{1,*}, Alessia Cemmi ³, Michèle Guedj ¹, Mohamed Lahbib Ben Jamaa ^{4,5}, Meriem Msaad Guerfali ⁶, Elisabeth Tabone ⁷, Robert Castellana ⁸, Raffaele Sasso ⁹ and Sergio Musmeci ⁹

- Biotechnology and Biological Control Agency (BBCA), Via Angelo Signorelli 105, 00123 Rome, Italy; m.cristofaro55@gmail.com (M.C.); fornari.1763472@studenti.uniroma1.it (C.F.); miniguedj@gmail.com (M.G.)
- ² Department of Environmental Biology, University of Rome "La Sapienza", 00185 Rome, Italy
- ³ ENEA, Casaccia Research Center, FSN-FISS-SNI Laboratory, Via Anguillarese 301, 00123 Rome, Italy; alessia.cemmi@enea.it
- Direction Générale de la Santé Végétale et du Contrôle des Intrants Agricoles (DGSVCIA), 30 Rue Alain Savary, Tunis 1002, Tunisia; benjamaaml@gmail.com
- Institut National de Recherches en Génie Rural, Eaux et Forêts (INRGREF), Université de Carthage, Rue Hédi EL Karray El Menzah IV, Tunis 1004, Tunisia
- Laboratory of Biotechnology and Nuclear Technologies, LR2016CNSTN01, Centre National des Sciences et Technologies Nucléaires (CNSTN), Technopole Sidi Thabet, Tunis 2020, Tunisia; msaad_tn@yahoo.fr
- INRAE UEVT, Laboratoire Biocontrôle, 90 Chemin Raymond, 06160 Antibes, France; elisabeth.tabone@inrae.fr
- Progetto Phoenix, Centre de Recherche sur le Patrimoine (CRP) 13 rue Victor Hugo, 06110 Le Cannet, France; robert.castellana@laposte.net
- ⁹ ENEA, Casaccia Research Center, SSPT-BIOAG-SOQUAS Laboratory, Via Anguillarese 301, 00123 Rome, Italy; raffaele.sasso@enea.it (R.S.); sergio.musmeci@enea.it (S.M.)
- * Correspondence: flaminia.mariani@uniroma3.it

Simple Summary: Red palm weevil (RPW) *Rhynchophorus ferrugineus* (Olivier, 1790) is a highly invasive species of Southeast Asia and Melanesia origin that has spread widely in the Middle East and the Mediterranean area. Its larvae cause extensive damage to several palm species in the Arecaceae family, many of which are economically important for agricultural and ornamental purposes. For this reason, many studies are investigating sustainable and effective management strategies, including the Sterile Insect Technique (SIT). In this study, behavioral bioassays have been carried out in laboratory to evaluate if sterile RPW adult males are able to sexually compete with fertile males in no-choice and choice conditions. Results confirmed that irradiation does not induce any negative effects on the mating behavior and performance of sterile RPW males.

Abstract: Red palm weevil (RPW) *Rhynchophorus ferrugineus* (Olivier 1790) is a highly invasive species originating from Southeast Asia and Melanesia. Over the past 30 years, this alien pest has spread extensively in the Middle East and the Mediterranean basin. Its endophagous larvae feed on various palm species, causing significant damage that leads to the death of palm trees. Controlling RPW infestations is challenging due to their gregarious nature and the lack of detectable early symptoms. Systemic insecticides are effective means of control, but their use in urban areas is prohibited and resistance can develop. Considering alternative options with minimal environmental impact, the Sterile Insect Technique (SIT) has been explored. Previous research has shown that male RPWs irradiated at 80 Gy or higher achieve full sterility. This study aimed to investigate in laboratory conditions whether RPW sterile males (irradiated at 60 and 80 Gy) could compete sexually with non-irradiate males. Laboratory bio-assays under both no-choice and choice conditions assessed sexual performance in terms of number of matings, mating duration and time elapsed until the first mating. The results confirmed that irradiation does not negatively affect the mating performance of sterile males, demonstrating their ability to compete successfully with non-irradiated males in both experimental setups.



Citation: Cristofaro, M.; Fornari, C.; Mariani, F.; Cemmi, A.; Guedj, M.; Ben Jamaa, M.L.; Msaad Guerfali, M.; Tabone, E.; Castellana, R.; Sasso, R.; et al. Effects of γ -Irradiation on Mating Behavior of Red Palm Weevil, *Rhynchophorus ferrugineus* (Olivier, 1790) (Coleoptera: Dryophthoridae). *Insects* **2023**, *14*, 661. https://doi.org/10.3390/insects14070661

Received: 29 June 2023 Revised: 18 July 2023 Accepted: 22 July 2023 Published: 24 July 2023



Copyright: © 2023 by the authors. Licensee MDPI, Basel, Switzerland. This article is an open access article distributed under the terms and conditions of the Creative Commons Attribution (CC BY) license (https://creativecommons.org/licenses/by/4.0/).

Insects 2023, 14, 661 2 of 24

Keywords: red palm weevil; SIT; behavioral bioassays; insect quality; area-wide

1. Introduction

Red palm weevil (RPW), *Rhynchophorus ferrugineus* (Olivier, 1790) (Coleoptera, Dryophthoridae), is an invasive insect that feeds on various palm species, in the Arecaceae family. Originally from Southeast Asia [1,2], it has rapidly spread to the Middle East and, subsequently, to the Mediterranean Basin, Australia, China, Japan, California, and more recently to the Caribbean [3]. Similar to many invasive species, in areas of recent colonization populations of RPW have stabilized, lacking effective natural enemies [4]. In Italy, for example, this insect was first reported in 2005 [5], after being introduced through illegal palm trade, which were later found to be infested with larvae of the beetle. To date, it is possible to find this beetle in most regions of Italy [6].

The presence of RPW in Italy has caused numerous problems, including economic losses, environmental damage, and the use of chemical pesticides for pest control. In addition, it poses a threat to endemic Mediterranean species such as the Mediterranean fan palm (*Chamaerops humilis* L.) and the Canary Island date palm (*Phoenix canariensis* Chabaud). The disappearance of these palms is a concern, and there is a risk of RPW permanently infesting the date palm (*Phoenix dactylifera* L.), economically important in North African and Middle Eastern countries bordering the Mediterranean [7]. Both palm species, *P. canariensis* and *P. dactylifera*, are phylogenetically close, in fact, studies have already shown how the RPW is able to oviposit, develop and induce the death of date palm [7,8].

The control of RPW is not an easy task, as the biological cycle of this species does not allow early monitoring of the damage caused by the endophagous larvae that live and feed exclusively inside the palm. By the time first symptoms of the attack are visible, such as the loss of the vegetative apex and the umbrella-like bearing of the leaves, the infestation may be well-established making it harder to control [9]. Furthermore, the reproductive success of the RPW also allows this species to spread rapidly: females can lay several hundred eggs during a long oviposition period [10], managing to produce fertile eggs up to one month after copulation [11]. These behavioral and biological characteristics make RPW difficult to manage with conventional methods such as the use of insecticides [12]. Although effective pesticides have been identified [13], it is not, however, easy to reach the target insects within the plant with pesticides that, in any case, may have harmful effects on human health and environment.

More appropriate strategies based on territorial approach, such as the Sterile Insect Technique (SIT), could improve the likelihood of successful RPW control, especially considering physically and ecologically isolated or susceptible areas [14], alone or in combination with other biological control strategies [15]. This technique is an area wide form of pest management which is based on massive releases of adults sterilized by ionizing radiation, within a population of the same pest species whose ability to mate is as minimally compromised as possible, in order to introduce a genetic load that could lead to its decrease or even eradication [16–18].

In the 1950s, the successful application of the SIT led to the eradication of the newworld screwworm fly, *Cochliomyia hominivorax*, from the Americas [19]. Since then, the SIT has been employed for managing various insect species [20,21].

One primary challenge of using SIT as an insect control strategy involves the development of a laboratory strain that is both reproductively compatible and competitive with the target population. The processes involved in strain development for SIT include the optimization of a sterilization or irradiation method [16], which could change the corresponding genotypes and phenotypes of an insect strain [22], resulting in reduced mating competitiveness with the target population or sometimes even incompatibility.

Although several laboratory [23–28] and field studies [23,29] have already highlighted the applicability of the SIT to control RPW, some aspects of the reproductive sphere of this

Insects 2023, 14, 661 3 of 24

species, such as polyandry, post-copulative sperm selection mechanisms and the gregarious behavior [30] might make the use of this technique unsuitable for its control. In fact, according to Lance and McInnis [25], the success of infertile mating between sterile males and wild females may be lost if the females later also re-pair with wild males and select the latter's sperm for fertilization.

However, even in polyandric species, the SIT remains applicable [30]. The successful application of SIT requires that sterile males can compete and mate successfully with their wild counterparts [25], maintaining mating propensity, ability to locate a mate, copulate and inseminate, despite the physiological damage usually caused by radiation.

In the specific case of R. ferrugineus, previous studies demonstrated that γ -irradiation has important effects on the mortality of the males: the longevity of males irradiated at 60 and 80 Gy was reduced to 2–3 weeks compared to more than 120 days in the control [12]. In addition, irradiated males at 80 Gy were able to induce full sterility of non-irradiated virgin females with whom they mated [12]. More recent studies, using wild red palm weevils collected in the field have shown that the eggs laid by females turn out to be exclusively those fertilized by the last male encountered, according to the post-copulatory selection mechanism called last-male sperm precedence [31–33]. Same results have been achieved using wild-type red palm weevils: wild field collected R. ferrugineus irradiated males (80 Gy) were able to induce the full sterility in wild non-treated and already mated females, captured using Rhyncho-Traps® triggered with an aggregation pheromone and ethyl acetate [31]. However, in a SIT application context, the most suitable dose of irradiation should be considered a trade-off between effective sterility and male competitiveness [34]: in fact, as the dose increases, sterility increases but so do the consequences on male quality, longevity and mating competitiveness [12,31,35]. It is therefore necessary for dose selection to possess information on the influence of dose on sterility and indicators of insect quality.

Thus, the following study aims to further behavioral laboratory bioassays in order to evaluate the competitiveness of irradiated males in mating in comparison with fertile males, both in no-choice and choice conditions.

To exclude the possible side-effects of the selection of genotypes better adapted to captivity, we decided to use only wild-type RPW adults, keeping the γ -irradiation as the only variable that would interfere with their mating competitiveness.

Considering that *R. ferrugineus* is a gregarious insect, and therefore male–male interactions are to be expected [6,36], the objective of this study was to evaluate in a promiscuous context (a choice-test, confining one female with two males, one fertile and the other sterile), which one will mate first and whether the mating preference will remain stable during the 12 days of the experiment.

In addition, we focused our efforts to detect eventual differences in mating behavior between fertile and irradiated RPW individuals, and whether these differences might induce a mechanism of preference by females.

2. Materials and Methods

2.1. Insects and Male Irradiation

Following a protocol used in previous studies [6,31], wild adults of *R. ferrugineus* were collected in Sicily, near Palermo and in Pantelleria Island, between November 2020 and August 2022, through the use of Intrachem Rhyncho Trap[®] triggered with the aggregation pheromone Ferrugineol and ethyl acetate and placed 400–500 m from healthy *Phoenix canariensis* or *P. dactylifera* palms or in the vicinity of *Phoenix* spp. palms already attacked by *R. ferrugineus*. Since previous behavioral studies in gregarious conditions clearly showed that mating patterns in RPW males and females are independent from the physiological status, age and size of the individuals, we used for the tests almost all the adults collected (discarding only the weevils that showed signs of damage or deformity) [6,36].

Laboratory rearing consisted in field collected adult individuals placed inside transparent plexiglass terrariums measuring $35 \times 20 \times 30$ cm and fed with a diet consisting of apple slices (Golden Delicious variety) mixed with coconut fiber. Males and females were

Insects 2023, 14, 661 4 of 24

kept in separate containers. No more than 15 individuals were placed in each container to ensure that they did not experience stress from overcrowding.

Apple slices were replaced three times a week to prevent mold growth and allow weevils to always have a fresh food source.

Irradiation was carried out at the ENEA "Calliope" facility by exposing wild adult males to a source of Cobalt-60 γ rays [37] at a rate of 12.5 Gy min⁻¹. For this study, irradiation doses at 60 Gy and 80 Gy were selected as the most optimal according to a previous screening on the longevity-sterility ratio [12].

2.2. Experimental Design

Two types of behavioral bioassays were carried out, which involved confining adult individuals in 500 mL transparent glass jars, 12 cm in diameter, 5 cm of height, covered with a 680 μ m white polyester mesh and with sand at the bottom:

- 1. No-choice: wild female + irradiated male (60 or 80 Gy). A control was set up with a wild female and a wild male.
- 2. Choice: wild female + irradiated male (60 or 80 Gy) + wild male. A control was set up with one wild female and two wild males.

For each combination, 15 replicates were performed. In choice assays involving the co-presence of two males, markings with 2 different colors of non-toxic natural water-based paint (Benecos brand) were performed to distinguish the male irradiated from the fertile male. Also in the choice assay control set, the two fertile males were marked with two different colors. To avoid side effects due to an eventual interference of one of the two marking colors, in 50% of the replicates the marking colors were switched. In order to record reproductive parameters and their possible changes in relation to the time elapsed since irradiation, observations of adults' behavior occurred at regular intervals (3, 6, 9 and 12 days) after irradiation of the males, to compare the eventual differences in terms of competitiveness between fertile and irradiated males over the time. The 12-day-timespan was selected following the previous screening on the effects of gamma-irradiation on the physiology of red palm weevil, showing that the longevity of weevils irradiated at 60 and 80 Gy was reduced up to just 2–3 weeks [12].

For the start of the experiment, first all males were added to each of the test containers and then all females, to ensure that pair formation was as rapid and simultaneous as possible for all replicates. Visual observations were made every minute for a duration of 4 h, always at the same time of the day, from 11:00 a.m. to 03:00 p.m., considered the hours of highest sexual activities in *R. ferrugineus* [36].

Because pre-mating interactions do not necessarily lead to successful mating, the occurrence of insemination was assessed by visual observation of the aedeagus in the female genital opening for a time longer than 30 s [36].

The following behavioral data were recorded:

- The interval from T₀ (time when the individuals were placed in the containers) and the first mating, to compare the mating competition between fertile and sterile males;
- Duration of each mating;
- The total number of mating events that occurred in 4 h.

At the end of each observation, females were isolated in glass jars (6 cm in diameter) labeled to trace them back to the mating jar from which they were taken. A quarter apple wedge each was provided as a food source. Females were kept in these jars until the next observation, when they were added back to the same container from which they were taken.

2.3. Data Analysis

2.3.1. No-Choice Test

A glmer analysis (generalized mixed model with random effects; package lme4, [38] in the statistical environment R [39]) was performed on the response variable mating frequency that was recorded as event occurrence having a binomial distribution 0, 1. The

Insects 2023, 14, 661 5 of 24

mating duration, the number of mating events per day and the time elapsed until the first mating were also considered as response variables, given the importance of these behavioral parameters for the reproductive fitness evaluation in the preparatory phase of SIT studies. The response variables mating duration and time elapsed before the 1st mating, were expressed as number of minutes, while the number of mating events per day was expressed as a count. The model design was chosen based on the optimal parsimony principle (AIC and BIC estimators) and on significance of the overall effects. Three fixed effects (the explanatory variables) were considered as factors: the dose applied to the irradiated male (0, 60 and 80 Gy), the experimental phase in hours (from 1 to 4), and the day of the experiment (at 3, 6, 9 and 12 days from male irradiation), to analyze any variation in the behavioral and physiological state of insects during the experiment. The couple used in the experiment was considered as the random effect, and the factor 'hours' was considered nested into the random effect.

2.3.2. Choice Test

Also in this case, a glmer model was applied using the same explanatory variables as fixed effects (dose, day and hour) on the same response variables as in the case of no choice test. The effect of the males 1 and 2 was considered nested into the dose treatment. In the case of dose zero, males were both not irradiated and were used as a separate control. The experimental unit with the three individuals to be tested was considered as a random effect.

Two main differences were made in comparison with the no-choice test: (1) For the response variable mating frequency, the effects of the days and of the hours were analyzed separately in order to simplify the analysis and to avoid convergence problems in the model. Mating frequency was expressed here as number of minutes per unit of time (days or hours) and a negative binomial distribution was applied. (2) In the case of the response variable 'first mating', two models were considered: In the first model a binomial distribution was applied within the glmer model. Thus, the response variable consisted if the first mating occurred with an irradiated male or not. In this model was considered also the case where one of the two males did not mate at all during the 4 h of the experiment. The second model was performed in order to analyze the case when both irradiated and healthy males were competitive enough to mate once at least. Thus, in the second model, only the cases where both males mated once at least were analyzed. The number of minutes elapsed before the 1st mating were used as response variable and a negative binomial distribution was applied into the glmer model.

The Tukey's test for mean separation was performed in the statistical environment R by the multcomp package [40]. In the text the means are always followed by the standard errors.

3. Results

3.1. No-Choice Test

3.1.1. Mating Occurrence

The mean values of mating proportion (expressed as event occurrence 0, 1) in relation to the Gy dose applied and to the days of experiment, are reported in Figure 1 and in Table A1. As Table 1 shows, mating did not occur for the majority of the time.

A significant effect of the irradiation dose was observed in the ANOVA estimates performed on the overall effects of the glmer model ($\chi^2 = 8.15$, df = 2, p-value = 0.0170). Even stronger effects were found in the case of the day of experiment ($\chi^2 = 15.20$, df = 3, p-value = 0.0016) and for the hours elapsed from the beginning of the daily experiment (df = 3, $\chi^2 = 53.64$, p-value = 1.3^{-11}). As regards the interactions effects, no significant interactions between hours and dose were found, while the interaction dose*day reached statistical significance ($\chi^2 = 14.32$, df = 6, p-value = 0.0263) and for this reason the latter was introduced in the glmer model.

Insects 2023, 14, 661 6 of 24

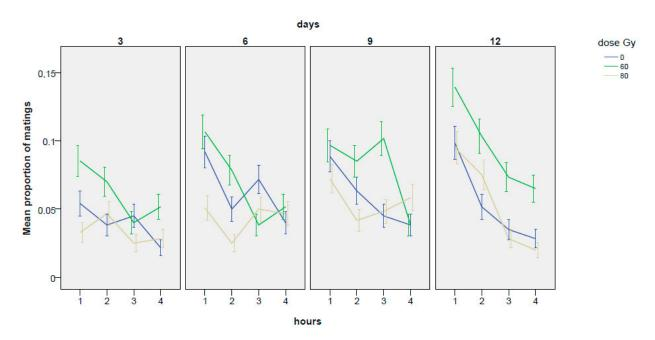


Figure 1. Trends in mating proportion during the 4 h of experiment recorded at the 3rd, 6th, 9th and 12th day; 60 and 80 Gy are compared with the untreated control. The experimental phases are subdivided into periods of 1 h to point out eventual changes in the mating frequency during the experiment. Means and \pm standard errors are reported.

Table 1. Total amount of minutes spent in mating or in inactivity in relation to the applied dose of irradiation (0, 60 and 80 Gy). The percentages of amount of time are also reported.

Time	Time Mating		0 Gy		60 Gy		80 Gy		Total	
Days	Yes/No	Min	%	Min	%	Min	%	Min	%	
0.1	no	2314	(96.0)	2261	(93.8)	2330	(96.7)	6905	(95.5)	
3rd	yes	96	(4.0)	149	(6.2)	80	(3.3)	325	(4.5)	
	no	2257	(93.7)	2244	(93.1)	2306	(95.7)	6807	(94.1)	
6th	yes	153	(6.3)	166	(6.9)	104	(4.3)	423	(5.9)	
0.1	no	2268	(93.7)	2216	(91.9)	2277	(94.5)	6761	(93.8)	
9th	yes	142	(5.9)	194	(8.1)	133	(5.5)	469	(6.2)	
	no	2281	(94.6)	2218	(90.5)	2278	(94.5)	6739	(93.5)	
12th	yes	129	(5.4)	230	9.5	132	(5.5)	491	(6.5)	
Total	no	9120	(94.6)	8.939	92.4	9191	(95.3)	27,212	(94.1)	
	yes	520	(5.4)	739	7.6	449	(4.7)	1708	(5.9)	

As Table 2 shows, at 60 Gy dose, insects mated for a higher number of minutes, but these values were borderline significant when compared to the untreated control. However, a significantly higher frequency of mating was recorded at 60 Gy, when compared to the 80 Gy dose (coef = -0.763 z-value = -2.787 p-value = 0.0146).

An inverse trend was found for days and hours factors (Tables 2 and A1): more mating events occurred in the days following the third day of the experiment, while a general trend towards fewer mating events was found with the passing of hours (Table A1 and Figure 2a).

Insects 2023, 14, 661 7 of 24

Table 2. Glmer model (family = binomial) with the mating frequency as response variable. The response variable was analyzed as event occurrence according to a binomial distribution (0, 1): The applied doses (0, 60, 80 Gy) are compared with the dose 0 (the reference level); the experimental trends (hours) of the experiment are treated as a factor (four levels with the first hour as reference level). The effect of the days is also considered in the analysis (four levels with the third day as reference level). In the case of interaction, the reference level was day $3\text{rd} \times \text{dose } 0 \text{ Gy}$. Significant p-values are highlighted in bold.

Fixed Effects:	Estimate	\pm SE	z Value	<i>p</i> -Value
(Intercept)	-2.8855	0.1990	-14.502	$<2 \times 10^{-16}$
Dose 60 Gy	0.4658	0.2583	1.803	0.0714
Dose 80 Gy	-0.2703	0.2704	-1.000	0.3174
6th day	0.4994	0.1336	3.739	0.0002
9th day	0.4187	0.1354	3.093	0.0019
12th day	0.3144	0.1380	2.279	0.0227
hour2	-0.3635	0.1148	-3.166	0.0015
hour3	-0.6167	0.1181	-5.220	$1.8 imes 10^{-7}$
hour4	-0.8324	0.1212	-6.871	$6.4 imes 10^{-12}$
Dose 60 Gy: 6th day	-0.3810	0.1777	-2.144	0.0320
Dose 80 Gy: 6th day	-0.2217	0.2019	-1.098	0.2722
Dose 60 Gy: 9th day	0.1282	0.1766	-0.726	0.4681
Dose 80 Gy: 9th day	0.1226	0.1980	0.619	0.5359
Dose 60 Gy: 12th day	0.1682	0.1765	0.953	0.3403
Dose 80 Gy: 12th day	0.2190	0.1999	1.095	0.2734

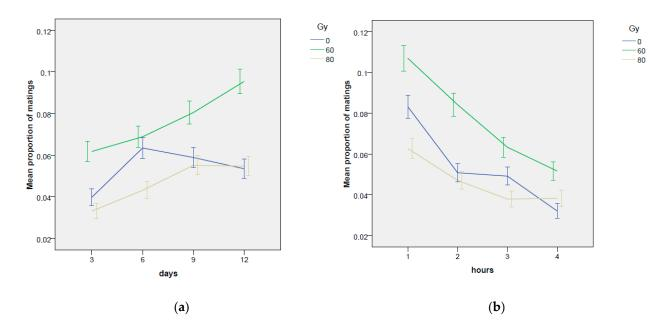


Figure 2. No-choice test. Trends in mating frequency: the effects of the experimental phase (hours) (a) and of the day (b) are considered separately for the 0, 60 and 80 Gy doses. Means and standard errors are reported.

Surprisingly, the increase in mating events as the days passed was even more evident for the couples with the irradiated males in comparison with the untreated control, especially in the case of 60 Gy dose (Table 1, Figure 2b). For untreated control, a higher increase in mating frequency between the 3rd and the 6th day of the experiment was found in comparison to the 60 Gy dose (Figure 2b; interaction effect: coef = -0.381 z-value = -2.14, p-value = 0.0320), but in the following days, mating events were significantly more frequent at 60 Gy compared to the untreated control, especially in the 12th day of the experiment, as verified by the Tukey's test. In fact, the untreated control reached a maximum in the 6th

Insects 2023, 14, 661 8 of 24

day of the experiment and then slightly decreased on the next days (Figure 2b; Table A1), while the irradiated ones increased the mating frequencies up to the 9th day (80 Gy) or up to the 12th day (60 Gy). It is worth noting that on the 12th day of the experiment the dose of 80 Gy reached values of mating frequency very similar to the untreated control (Figure 2b; Tables 1 and A1).

3.1.2. Mating Event Duration

Mean values of the mating event duration in relation to the Gy dose effect and to the days of experiment are reported in Table A1, while the mating events divided in categories of duration are reported in Table A2. Only a borderline significant effect of the dose was observed in the ANOVA model ($\chi^2 = 4.87$, df = 2, p-value = 0.087), while no significant effects of the day ($\chi^2 = 4.22$, df = 3, p-value = 0.238) were found. However, as Table 3 shows, longer mating events were recorded at the 60 Gy dose in comparison to the untreated control (coef = 1.988, z-value = 0.114, p-value = 0.0468), while only a borderline significance was observed at the 80 Gy dose (coef = 0.121, z-value = 1.862, p-value = 0.0626).

Table 3. Glmer model (family = negative binomial) with mating duration in minutes as response variable. The applied doses (0, 60, 80 Gy) are compared with the dose 0 (the reference level); the effect of the days (four levels) is also considered in the analysis (third day as reference level). Significant p-values are highlighted in bold.

Fixed Effects	Estimate	±SE	z Value	<i>p-</i> Value
(Intercept)	0.999	0.067	14.807	$< 2 \times 10^{-16}$
Dose 60 Gy	0.114	0.057	1.988	0.0468
Dose 80 Gy	0.121	0.065	1.862	0.0626
6th day	0.141	0.074	1.903	0.0570
9th day	0.058	0.073	0.805	0.4210
12th day	0.034	0.071	0.483	0.6291

In any case, the differences were small (Table A1; Figure 3a). In particular, mating events longer than 2 min took 29.3% of the mating time at 60 Gy and 27.9% at 80 Gy in comparison to the 20.1% recorded at dose zero.

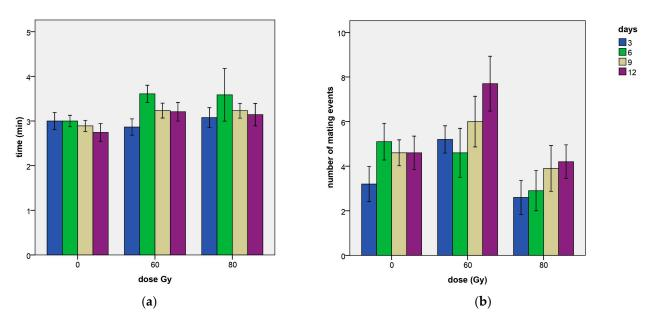


Figure 3. Duration of mating (a) and number of mating events per day (b) through the days of the experiment in relation to the applied doses of 0, 60 and 80 Gy. Means and standard errors are reported.

Insects 2023, 14, 661 9 of 24

3.1.3. Number of Mating Events per Day

The mean values of the number of mating events per day in relation to the dose Gy and to the days elapsed are reported in Table A1. A significant effect of the dose Gy was found for this reproductive parameter, according to the ANOVA model estimates (χ^2 = 7.35, df = 2, p-value = 0.0254). A significant effect was found also for the day (χ^2 = 12.45, df = 3, p-value = 0.0060), with a general increase in mating frequency as the days passed (Figure 3b) but looking at the glmer model estimates (Table 4), the dose effects were not significantly different from the untreated control. However, the 60 Gy dose had a number of mating events significantly higher than the dose Gy 80, as verified by the Tukey's test for means separation.

Table 4. Glmer model (family = negative binomial) with the n. of events per day as response variable. The applied doses (0, 60, 80 Gy) are compared with the dose 0 (the reference level); the effect of the days (four levels) is also considered in the analysis (third day as reference level). Significant p-values are highlighted in bold.

Fixed Effects	Estimate	±SE	z Value	<i>p-</i> Value
(Intercept)	1.210	0.169	7.166	7.72×10^{-13}
dose60	0.269	0.204	1.316	0.188298
dose80	-0.300	0.213	-1.409	0.158757
6th day	0.136	0.130	1.046	0.295532
9th day	0.276	0.126	2.198	0.027981
12th day	0.405	0.122	3.315	0.000916

3.1.4. Time Elapsed before the First Mating

As regards the results about the time elapsed before the first mating (Figure 4, Table A1 for means and Table A3 for the categories of elapsed time), a significant effect of the dose was found ($\chi^2 = 12.31$, df = 2, p = 0.0021), while only a borderline significance was observed on the day effect ($\chi^2 = 7.33$, df = 3, p = 0.0621) and on the interaction between day and dose ($\chi^2 = 12.53$, df = 6, p = 0.0511).

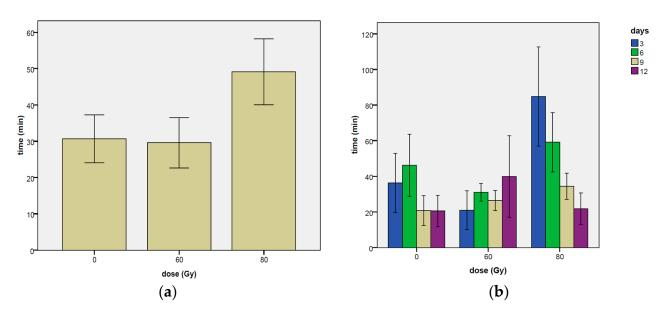


Figure 4. Time elapsed before the first mating per couple observed on the irradiation doses of 0, 60 and 80 Gy. In (a) the total means of irradiation doses are shown. In (b), data are grouped according to the days of experiment. Means and \pm standard errors are reported.

Insects 2023, 14, 661 10 of 24

A significantly shorter time elapsed was observed at the 60 Gy dose in comparison with the dose of 80 Gy when the latter was used as reference level (coef = -1.8689, z-value = 3.504, p = 0.0005), but not differences were found for both the tested doses when compared with the dose zero (Table 5).

Table 5. Glmer model (family = negative binomial) with the time elapsed in minutes before the first mating as response variable. The applied doses (0, 60, 80 Gy) are compared with the dose 0 (the reference level); the effect of the day (four levels) is also considered in the analysis. Significant p-values are highlighted in bold.

Fixed Effects	Estimate	$\pm {f SE}$	z Value	<i>p</i> -Value
(Intercept)	3.517	0.389	9.038	$< 2 \times 10^{-16}$
Dose 60 Gy	-0.966	0.535	-1.806	0.0709
Dose 80 Gy	0.903	0.548	1.646	0.0997
6th day	0.121	0.460	0.262	0.7930
9th day	-0.556	0.476	-1.167	0.2431
12th day	-0.881	0.458	-1.923	0.0545
Dose 60 Gy: 6th day	0.836	0.660	1.266	0.2055
Dose 80 Gy: 6th day	-0.554	0.668	-0.829	0.4072
Dose 60 Gy: 9th day	1.290	0.658	1.961	0.0499
Dose 80 Gy: 9th day	-0.330	0.667	-0.495	0.6207
Dose 60 Gy: 12th day	1.323	0.622	2.126	0.0335
Dose 80 Gy: 12th day	-0.698	0.655	-1.067	0.2862

A reduction in the time elapsed was observed at the dose of 80 Gy over time, and a statistically significant difference was found between the 3rd day and the 12th day at this irradiation dose (Figure 4b, Table A1). In addition, in the third day of the experiment, the time elapsed before mating was significantly higher at 80 Gy in comparison to 60 Gy (Figure 4b), as verified by the Tukey's test. It is worth to note that at the 12th day of the experiment at 80 Gy, the time elapsed before mating was very similar to that recorded on the untreated control (Figure 4b), suggesting a better performance of the males irradiated at 80 Gy during the last days of the experiment in comparison to the early phases of the experiment.

3.2. Choice Test

3.2.1. Total Amount of Time Spent in Mating

Insects were sexually inactive most of time during the experiments, as already observed in the no-choice mating experiments (Table 6), with mating occurring only for 7.5% of the experiment duration.

Table 6. Number of minutes spent in mating throughout the entire experiment, with the three possible alternatives: no mating, mating with the untreated male (fertile) and mated with the irradiated male. In the control, both males are untreated but are still marked to distinguish their behaviors, similar to the experimental set with irradiated males. Total means are calculated only on the experiments at 60 and 80 Gy.

		Minutes Elapsed		
Total		m . 13.6		
Treatment —	0	60	80	Total Mean
No mating	902.3	888.2	873.6	877.9
"fertile"	28.5	24.5	29.8	27.2
"irradiated"	29.2	47.3	56.6	51.9
Total	960.0	960.0	960.0	960.0

Insects 2023, 14, 661 11 of 24

The total time of mating across the entire duration of the experiment was longer in the irradiated males than the in the fertile ones, both at 60 Gy and 80 Gy, with 47.3 vs. 24.5 min of mating time per couple at 60 Gy and 56.6 vs. 29.8 at 80 Gy. As expected, similar mating frequencies were observed on the two untreated fertile males (28.5 vs. 29.2 min). These outcomes were analyzed by a generalized mixed model with random effects. A statistically significant effect of the treatment within the tested doses was observed, according to the ANOVA model performed on the overall effects of the glmer model ($\chi^2 = 14.62$, df = 3, p-value = 0.00217). Moreover, a significant effect of the day was recorded ($\chi^2 = 20.57$, df = 3, p-value = 0.00013).

Looking at the glmer model estimates calculated for the day and the dose Gy effects (Table 7), a significantly higher number of minutes spent in copulation was observed in the sixth and ninth day of experiment in comparison to the third day, regardless of the tested doses (coef. = 0.701, z-value = 3.58, p-value = 0.0003 in the sixth day and coef = 0.577, z-value = 2.92, p-value = 0.0035 in the 9th day) (Table A4).

Table 7. Glmer model (family = negative binomial): response variable was analyzed as number of minutes spent in copulation per day: The applied treatment is nested into the applied doses (0, 60, 80 Gy) and the model estimates are referred to the zero hypothesis of no difference between irradiated and fertile. The effect of the days (four levels) is considered in the analysis (third day as reference level). The males at the dose zero were used as a further control. Significant p-values are highlighted in bold.

Fixed Effects	Estimate	\pm SE	z Value	<i>p-</i> Value
(Intercept)	1.2842	0.2032	6.319	2.64×10^{-10}
6th day	0.7007	0.1956	3.583	0.00034
9th day	0.5744	0.1966	2.922	0.00348
12th day	0.0329	0.1993	0.165	0.86885
treatm: dose 0 Gy	0.1895	0.2706	0.700	0.48380
treatm: dose 60 Gy	0.7599	0.2697	2.818	0.00484
treatm: dose 80 Gy	0.8177	0.2678	3.054	0.00226

The irradiated males mated for longer time than untreated ones (coef = 0.760, z-value = 2.818, p-value = 0.00484 at 60 Gy; coef = 0.8177, z-value = 3.054, p-value = 0.00226 at 80 Gy) (Tables 8 and A4). Instead, no significant effects were observed on the control (coef = 0.189, z-value = 0.700, p-value = 0.484). Irradiated males reached a peak of sexual activity in the 6th day of the experiment (Tables 8 and A4, Figure 5).

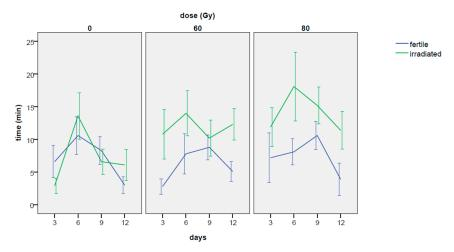


Figure 5. Time spent in copulation during the 12 days of the experiment. The applied doses of 60 and 80 Gy are compared with the untreated control. Both the males at the dose zero are untreated. Means and \pm standard errors are reported.

Insects 2023, 14, 661 12 of 24

Table 8. Means and standard errors of the time spent in copulation in function of the applied dose of irradiation and the day and hour from the beginning of the experiment. In the case of the hours, the mating frequency is summed across the four days of the experiment. The male with the subscript "2" is the irradiated male, except in the case of the dose zero where both the males are untreated.

Dose	Days	Male ₍₁₎		Male ₍₂₎		Hours	Male ₍₁₎		Male ₍₂₎	
		(Mins)	$\pm SE$	(Mins)	$\pm SE$		(Mins)	$\pm SE$	(Mins)	$\pm SE$
	3	6.60	2.47	2.90	1.13	1	7.80	2.14	10.90	2.05
	6	10.60	2.87	13.60	3.56	2	9.40	2.95	7.50	1.81
0	9	8.30	2.09	6.60	1.92	3	5.50	1.55	6.30	1.37
	12	3.00	1.27	6.10	2.36	4	5.80	2.02	4.50	1.20
	mean	7.13	1.17	7.30	1.32	mean	7.13	1.10	7.30	0.87
	3	2.80	1.19	10.80	3.82	1	9.60	3.63	16.30	4.58
	6	7.80	3.06	14.00	3.43	2	5.90	1.87	13.70	2.50
60	9	8.80	1.90	10.20	2.76	3	5.30	1.22	8.50	1.93
	12	5.10	1.52	12.30	2.41	4	3.70	1.11	8.80	2.27
	mean	6.13	1.05	11.83	1.53	mean	6.13	1.11	11.83	1.54
	3	7.20	3.78	11.90	2.98	1	11.40	2.85	23.80	5.68
	6	8.10	2.01	18.10	5.26	2	5.40	2.24	12.30	2.83
80	9	10.60	2.15	15.20	2.81	3	8.70	2.63	11.20	2.79
	12	3.90	2.47	11.40	2.90	4	4.30	1.30	9.30	1.90
•	mean	7.45	1.35	14.15	1.80	mean	7.45	1.21	14.15	1.95
	3	5.53	1.55	11.35	2.36	1	9.60	1.66	20.05	3.65
	6	8.83	1.52	16.05	3.09	2	6.90	1.38	13.00	1.84
Total means *	9	9.23	1.16	12.70	2.00	3	6.50	1.10	9.85	1.68
	12	4.00	1.03	11.85	1.84	4	4.60	0.87	9.05	1.44
	mean	6.90	0.69	12.99	1.18	Total	6.90	0.66	12.99	1.18

^{*} In the case of male 2, the total means are computed only for the mating with irradiated individuals.

Regarding the effect of the hours elapsed, a strong effect was observed, according to the ANOVA model ($\chi^2 = 35.85$, df = 3, p-value = 8.05×10^{-8}). Looking at the model estimates (Table 9), the time spent mating decreased over time, regardless of the applied dose treatment (Table 8 and Figure 6).

Table 9. Glmer model (family = negative binomial): the response variable was analyzed as number of minutes of mating per hour: The applied treatment is nested into the experimental doses (0, 60 and 80 Gy) and the model estimates are referred to the zero hypothesis of no difference in mating frequencies between irradiated and fertile; the males at the dose zero were both not irradiated and were used as a further control. The experimental trend (hours) of the experiment is treated as a factor (four levels, first hour as reference level). Significant *p*-values are highlighted in bold.

Fixed Effects:	Estimate	$\pm {f SE}$	z Value	<i>p-</i> Value
(Intercept)	2.003	0.166	12.075	$< 2 \times 10^{-16}$
h2	-0.386	0.126	-3.104	0.001910
h3	-0.487	0.127	-3.834	0.000126
h4	-0.756	0.129	-5.846	5.05×10^{-9}
treatm: dose 0 Gy	0.202	0.268	0.752	0.451903
treatm: dose 60 Gy	0.712	0.267	2.667	0.007645
treatm: dose 80 Gy	0.753	0.266	2.832	0.004619

Insects 2023, 14, 661 13 of 24

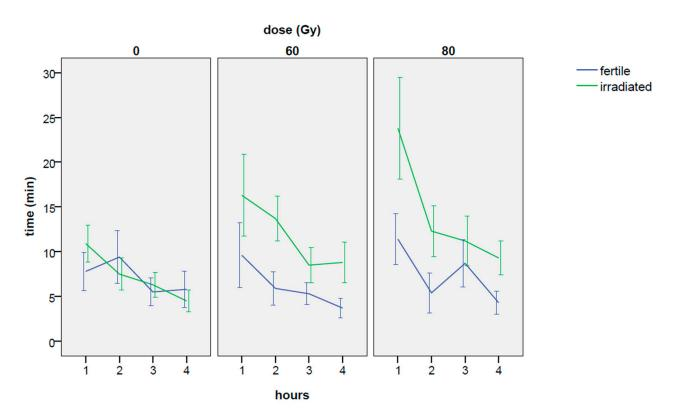


Figure 6. Time spent in copulation during the 4 h of the experiment; means are computed across the 4 days of the experiment. The applied doses of 60 and 80 Gy are compared with the untreated male. Both the males at the dose zero were untreated. Means and \pm standard errors are reported.

The irradiation treatment had a positive effect on the competitiveness of males in terms of time spent in copulation in comparison to the fertile males regardless the hours elapsed of experiment (at 60 Gy: coef = 0.712, z-value = 2.667, p-value = 0.00765; at 80 Gy: coef = 0.753, z-value = 2.832, p-value = 0.00462), whereas no significant differences were recorded when both the fertile males competed for mating (Tables 9 and A5, Figure 6). In particular, during the first hour, the minutes spent in copulation were more than double, at 80 Gy, than with the fertile males. In addition, the gap between irradiated and fertile males, persisted until the end of the experiment both at 80 and 60 Gy (Table 8, and Figure 6), although at lower frequencies with the passing of the hours. Regarding the comparison among the choice experiments, no significant differences were found between the 80 and 60 dose Gy for the minutes spent in mating, as verified by the Tukey's test.

3.2.2. Mating Event Duration

No significant differences between the irradiated males and the fertile males for the mating event duration were observed (Table 10), although a borderline significance towards longer mating episodes was found in the case of the irradiated males at 60 Gy in comparison to the fertile males (coef = 0.111, z-value = 1.919, p-value = 0.055). Finally, no significant effects of the day, or its interaction with treatment were detected (Tables 10 and 11, Figure 7a).

3.2.3. Number of Mating Events Per Day

This reproductive parameter was similar to the frequency data (Table 11, Figure 7b), since no relevant differences in mating duration were observed. In fact, looking at the model estimates reported in Table 12, also for this parameter a strong and significant higher number of mating events per day was found for the mating with the irradiated males in comparison to the fertile ones (Table 11), for both 60 and 80 Gy treatments (at 60 Gy: coef = 0.4835, z-value = 3.497, p-value = 0.00047; at 80 Gy: coef = 0.572, z-value = 4.252,

Insects 2023, 14, 661 14 of 24

p-value = 2.1×10^{-5}). At 60 Gy, the number of events was 3.48 ± 0.42 versus 1.97 ± 0.30 events observed with untreated males, while at 80 Gy, irradiated males mated 4.50 ± 0.52 times versus the 2.53 ± 0.47 times recorded for the fertile males.

Table 10. Glmer model (family = negative binomial) with the duration of mating events as outcome variable. The response variable was analyzed as duration of event in minutes: The treatment is nested into the applied doses (0, 60 and 80 Gy) and the model estimates are referred to the zero hypothesis of no difference in mating duration between irradiated and fertile. The males at the dose zero were both not irradiated and were used as a further control. Significant p-values are highlighted in bold.

Fixed Effects	Estimate	SE	z Value	<i>p</i> -Value
(Intercept)	1.1123	0.0354	31.465	$< 2 \times 10^{-16}$
treatm: dose 0 Gy	0.0130	0.0676	0.193	0.8472
treatm: dose 60 Gy	0.1115	0.0581	1.919	0.0549
treatm: dose 80 Gy	0.0291	0.0559	0.521	0.6025

Table 11. Means and standard errors of the response variables duration of mating in minutes, mating events per day and minutes elapsed before the first mating, in function of the applied dose of irradiation and the day from the beginning of the experiment. The male with the subscript "2" is the irradiated male, except in the case of the dose zero where both the males are untreated. The dash indicates no data available.

		Du		of Mating Day ⁻¹)	i			g Events Day ⁻¹)		be	fore the	Elapsed 1st Mating Iin)	S
Dose	Days	Male ₍₁₎	±SE	Male ₍₂₎	± SE	Male ₍₁₎	±SE	Male ₍₂₎	± SE	Male ₍₁₎	± SE	Male ₍₂₎	± SE
	3	3.47	0.39	2.90	0.38	1.90	0.71	1.00	0.39	108.0	-	1.50	0.50
	6	3.03	0.18	3.02	0.22	3.50	0.82	4.50	1.19	35.00	10.51	28.50	16.6
0	9	2.96	0.22	3.24	0.42	2.80	0.63	2.10	0.59	19.75	7.90	16.00	6.52
	12	3.00	0.30	3.15	0.28	1.00	0.42	2.00	0.63	18.00	6.00	13.00	4.36
	mean	3.10	0.13	3.08	0.15	2.30	0.35	2.40	0.42	33.17	8.64	16.86	5.42
	3	2.55	0.31	3.45	0.35	1.10	0.43	3.10	1.07	-	-	16.50	2.50
	6	3.39	0.45	3.50	0.27	2.30	0.80	4.00	0.98	18.50	17.50	3.00	2.00
60	9	3.14	0.30	3.81	0.39	2.80	0.51	2.70	0.56	32.00	16.59	3.50	0.50
	12	3.00	0.19	3.00	0.19	1.70	0.50	4.10	0.74	-	-	21.29	10.8
	mean	3.10	0.18	3.40	0.15	1.97	0.30	3.48	0.42	28.63	12.78	15.00	6.09
	3	3.00	0.17	3.16	0.32	2.40	1.29	3.70	0.94	58.67	56.67	-	-
	6	3.52	0.42	3.55	0.18	2.30	0.58	5.10	1.35	47.80	37.47	3.00	0.58
80	9	2.79	0.17	2.92	0.15	3.80	0.80	5.20	0.87	10.00	3.00	7.80	2.65
	12	2.44	0.13	2.82	0.16	1.60	0.98	4.00	0.97	4.00	-	3.33	0.33
	mean	2.95	0.13	3.13	0.10	2.53	0.47	4.50	0.52	37.42	19.98	5.27	1.36
	3	3.07	0.17	3.35	0.50	1.80	0.50	3.40	0.70	71.00	41.93	16.50	2.50
	6	3.27	0.19	3.69	0.37	2.70	0.43	4.55	0.82	37.58	15.62	3.00	0.71
Total mean *	9	2.95	0.13	3.14	0.19	3.13	0.38	3.95	0.58	23.15	8.04	6.57	2.00
Total illean	12	2.79	0.12	3.17	0.24	1.43	0.38	4.05	0.59	13.33	5.81	15.90	7.90
	mean	3.04	0.08	3.33	0.16	2.27	0.22	3.46	0.34	33.62	8.52	10.54	3.45

^{*} In the case of male 2, the total means of doses are computed only for the mating with irradiated individuals.

Insects 2023, 14, 661 15 of 24

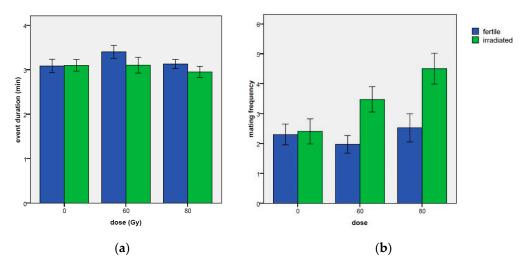


Figure 7. Duration of mating (a) and number of mating events per day (b) through the days of the experiment in relation to the applied doses of 0, 60 and 80 Gy. Means and \pm standard errors are reported.

Table 12. Glmer model (family = negative binomial) with the number of mating events per day as outcome variable. The applied treatment is nested into the applied doses (0, 60 and 80 Gy) and the model estimates are referred to the zero hypothesis of no difference between irradiated and fertile. The males at the dose zero were both not irradiated and were used as a further control. The effect of the days is included in the model (third day as reference level). Significant p-values are highlighted in bold.

Fixed Effects:	Estimate	SE	z Value	<i>p-</i> Value
(Intercept)	-0.0366	0.2291	-0.160	0.87303
6th day	0.5306	0.1585	3.348	0.00081
9th day	0.4429	0.1598	2.772	0.00557
12th day	0.0566	0.1654	0.342	0.73210
treatm: dose 0 Gy	0.2704	0.1420	1.905	0.05683
treatm: dose 60 Gy	0.4835	0.1382	3.497	0.00047
treatm: dose 80 Gy	0.5722	0.1346	4.252	2.11×10^{-5}

3.2.4. Occurrence of First Mating and Time Elapsed before the First Mating

As regards the type of first mating occurrence (irradiated or fertile male), no significant effects were found, although the 60 Gy treatment showed a borderline significance (Table 13) toward more events of first mating with the irradiated male than with the untreated male (Figure 8), recording 25 events compared to 12 observed with the fertile male (coef = 0.974, z-value = 1.740, p-value = 0.0819).

Table 13. Glmer model (family = binomial) with the first mating occurrence as outcome variable. The response variable was analyzed event occurrence (0, 1): The applied treatment is nested into the applied doses (0, 60, 80 Gy) and the model estimates are referred to the zero hypothesis of no difference in mating occurrence between irradiated and fertile males. The males at the dose zero were both not irradiated and were used as a further control.

Fixed Effects	Estimate	SE	z Value	<i>p-</i> Value
Dose 0 Gy	0.2089	0.5431	0.385	0.7005
Dose 60 Gy	0.9740	0.5598	1.740	0.0819
Dose 80 Gy	0.5459	0.5339	1.022	0.3066

Insects 2023, 14, 661 16 of 24

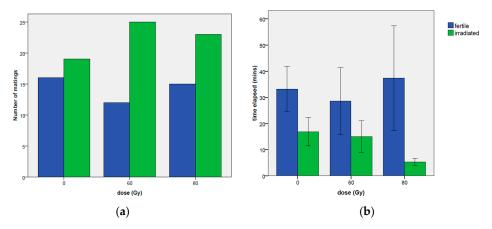


Figure 8. Number of events of first mating at the tested doses for fertile and irradiated males (a); time elapsed in minutes before the first mating observed on the irradiation doses of 0, 60 and 80 Gy (b) (only the cases when both males mate once at least are considered). Both the males at the dose zero are untreated. Means and \pm standard errors are reported.

The male irradiated at 80 Gy mated more frequently before the fertile male (23 cases vs. the 15 cases of the untreated male), but statistical significance was not reached, probably also due to the small sample size. Conversely, regarding the time elapsed before the first mating (Table 11; Figure 8), a much shorter time was recorded on the irradiated male at 80 Gy in comparison to the fertile male (Table 14), (coef = -1.580, z-value = -3.631, p-value = 0.00028).

Table 14. Glmer model (family = negative binomial) with the time elapsed before the first mating as outcome variable. Data were selected when both males mated once at least. The applied treatment is nested into the applied doses (0, 60 and 80 Gy) and the model estimates are referred to the zero hypothesis of no difference between irradiated and fertile. The males at the dose zero were both not irradiated and were used as a further control. Significant p-values are highlighted in bold.

Fixed Effects	Estimate	SE	Z Value	<i>p-</i> Value
(Intercept)	3.2517	0.2305	14.110	$< 2 \times 10^{-16}$
treatm:dose 0 Gy	-0.5975	0.3738	-1.599	0.109918
treatm:dose 60 Gy	-0.6204	0.3965	-1.564	0.117722
treatm:dose 80 Gy	-1.5798	0.4351	-3.631	0.000282

4. Discussion

Sterile insect technique is based on the propensity of fertile females to mate with sterile males which greatly outnumber fertile males [16,17]. Thus, sterile males and their sperm must be competitive, and therefore functional in mating propensity and reproductively compatible [20,32,34].

Quality assurance is achieved by conducting behavioral bioassays that assess various parameters, reflecting the insect capacity to survive, interact with its surroundings, and successfully locate, mate with, and fertilize females of the target population [34]. In the past, poor performance of sterile males in terms of mating competitiveness has been always attributed to side effects of irradiation [41,42]; on the contrary, the mass-rearing process can promote genetic drifts, inducing genotypic differences between wild and laboratory populations [43]. Previous studies confirmed that the wild-type irradiated adults, collected in the field by mass trapping, did not differ in terms of fitness and behavior from newly emerged *R. ferrugineus* adults [6,31]. In the present study, all the weevils were wild-harvested, and thus their mating competitiveness would mainly have been influenced by irradiation. It is worth to note that in previous studies RPW adult males collected from field, showed a complete sterility after irradiation, and they were able to induce full sterility even when mated with wild-type already fertilized females [31].

Insects 2023, 14, 661 17 of 24

The main objective of the behavioral bioassays carried out for this study was to highlight any differences between the performance of fertile males and sterile males irradiated at two different doses. The selected doses (60 and 80 Gy) were chosen because in previous studies they provided the best response in terms of male lifespan and sterility [12,31]. These behavioral assays not only provided a deeper understanding of the inherent structure of the mating system of *R. ferrugineus*, but also revealed interesting patterns attributable to the effects of irradiation dose, during a 12-day period (day 3, day 6, day 9 and day 12), which correspond to previous data on the longevity of weevils irradiated at 60 and 80 Gy [12].

Excluding the variable "quality of the insects reared in captivity", statistical analyses of our data clearly confirmed that neither of the two radiation doses tested prevented the irradiated RPW males from mating. This finding excludes the possibility that radiation negatively interferes with the male insect's sexual performance, preventing the mating or inducing female repulsion. In this work the time spent in mating events was lower compared to time spent in inactivity (Tables 1 and 6), showing a trait of the RPW female to mate more times for short periods and with more males, according to the polyandrous behavior [6,36].

In no-choice conditions, the amount of time spent in mating during the full experiment period was not significantly different between the control males and those at the two irradiated doses. Also for the other variables (number of matings, duration of the first mating and the time elapsed in minutes before the first mating), it was not recorded any particular difference between the control (fertile males) and the irradiated ones (Tables 1–5 and Figures 1–4), except for the mating frequency, where the male irradiated at 60 Gy were performing slightly better than the fertile males (Figure 2).

However, notable differences were observed between fertile and sterile males in choice conditions. Both groups of irradiated males exhibited optimal competitiveness against wild males, while females always exhibited a passive behavior during the mating phase, displaying no active preference for a specific male, according to previous data on aggregation behavioral observations [6,36].

The differences between the irradiated and fertile males involved several aspects of mating. Except for the duration of the mating, which does not show any significant differences between the irradiated and the fertile male performance, the results for the other two behavioral variables (number of matings and the time elapsed from the beginning of the experiment to the first mating) are showing an evident better performance of irradiated males (Tables 6–13 and Figures 5–8). In particular for the number of mating events (Figures 6, 7b and 8a) and for the time elapsed from the beginning of the experiment to the first mating (Figure 8b), the results highlight that irradiated male (in particular the ones irradiated at 80 Gy) were sexually more competitive than fertile ones. This is particularly true, considering previous behavioral studies on RPW carried out in gregarious conditions, where mating context has been recorded as highly promiscuous, with several interactions among all the individuals [6]. Matings were representing the most frequent interactions (between 80.6 and 89.1 of the total interactions), with *R. ferrugineus* males performing frenetic searches for matings in a promiscuous aggregation context [6,40].

The aspect correlated to the short time elapsed recorded in choice tests with males irradiated at 80 Gy, needs to be better analyzed: comparing the results in no-choice conditions (no significant differences among the treatments, Figure 4a) with the results in choice conditions (just 5 min to start the mating, Figure 8b), the performance of the males irradiated at 80 Gy when another male is present is showing extremely competitive patterns; this response showing that irradiated RPW males (80 Gy) are clearly more sexually competitive than the fertile ones, confirming that the reported decline in "insect quality" can be related to the mass-rearing, handling and release practices [43–45]. Despite to the fact that in Figure 1 (no-choice) and in Figure 6 (choice) the mating frequency in irradiated males is following a negative physiological trend over time, the irradiated males are always performing better than the control (in particular, for the males irradiated at 80 Gy). These results, combined with the data on the time elapsed from the beginning of the experiment

Insects 2023, 14, 661 18 of 24

and the first mating, clearly showed that: (i) the mating performance of irradiated males does not decline with the approaching of the end of their life; (ii) 80 Gy irradiated males are the most suitable in terms of mating performance, confirming previous data on the effects of the irradiation on the physiology of males of this pest species [12,31].

Even most of SIT programs have been applied to target pests belonging from the Orders Diptera and Lepidoptera [25,41], there are some recent studies have shown the feasibility of including the SIT in area-wide control programs against invasive alien weevils [14], with the possibility even to eradicate the target pest from the territory [46].

Particularly for RPW, this pest species exhibits two peculiar physiological and biological characteristics associated with mating that support the use of SIT for its control: (i) the complete absence in the female of a refractory period after mating, along with (ii) last mating male sperm precedence. These two post-mating responses are increasing the probability of fertile females mating with sterile males and decreasing the overall reproductive success of the population [6,31,36].

Concern about the suitability of implementing mass rearing facilities for this gregarious target species, new ideas and approaches are under consideration based on mass trapping, irradiation and release of large numbers of sterile males instead of multiplying them in a laboratory [43,45,47]. The classic SIT approach, based on the assessment of large mass rearing facilities is not an easy task for this species, for the long life-cycle (several months), for the presence of cannibalism behavior at the larval stages and for the complicate issue to spin a cocoon as pupation site: our preliminary data show the long life-cycle duration and the cost for the artificial diet as the most crucial aspects [12]. More recent studies show that a semi-artificial diet can be used to rear small-scale laboratory colonies [48], but probably they are not suitable for large scale SIT implementation programs. The alternative that we are taking into consideration when dealing with arthropod pests showing a clear gregarious behavior is a new approach, based on combining mass-trapping and SIT for small scale programs [43,45]. Field traps trigged with the aggregation pheromone can provide large numbers of alive RPW of both genders: keeping (or eliminating) the females and release wild males after irradiation in the environment can be a suitable and sustainable approach in peculiar, well isolated territories, such as the small island of Pantelleria or a date palm oasis in the Sahara Desert. In particular, Sterile Insect Technique can be utilized in date palm growing areas where the distribution of palm trees is regular and continuous but isolated (palm groves in oases). These conditions are ideal for an area-wide approach as pointed out by Klassen [14]. Therefore, it is important to consider a multitrophic scenario that includes agronomic, socio-economic, and biological factors, along with the physiological reaction of the target pest to irradiation.

5. Conclusions

The success of an area-wide pest management program that has the SIT as its strategic core relies on setting up a system to release an adequate number of sterile males able to compete with wild males for mating opportunities. Therefore, this work has focused on using sterilizing radiation doses while maintaining the mating competitiveness of sterile RPW males with respect to non-irradiated ones.

The data presented in this study suggest that irradiated wild-type male adults of *R. ferrugineus*, especially those irradiated at 80 Gy, exhibit strong mating competition behavior when confined in a cage with fertile males. Comparison between the 60 Gy dose, the 80 Gy dose and the control showed several interesting aspects: the doses used did not affect mode and timing of mating: after the first copulation, adults mated again and repeatedly, even more than untreated adults.

Laboratory tests on competitiveness are generally not entirely reliable in predicting performance and success in the field; this is why more accurate results can be obtained in studies carried out directly in the field. Additional laboratory and confined field tests are also necessary to better understand the interactions in large density weevil conditions.

Insects 2023, 14, 661 19 of 24

Author Contributions: Conceptualization, M.C., C.F. and F.M.; Data curation, M.C., A.C., M.L.B.J., M.M.G., R.S., E.T. and S.M.; Formal analysis, A.C., M.M.G. and S.M.; Funding acquisition, M.C.; Investigation, M.C., F.M., M.G., M.L.B.J., E.T., R.C. and R.S.; Methodology, M.C., C.F., F.M., M.G. and S.M.; Project administration, M.G. and R.C.; Resources, M.C. and M.G.; Software, S.M.; Supervision, M.C., F.M. and S.M.; Visualization, M.C., C.F., F.M. and R.C.; Writing—original draft, M.C., F.M. and S.M.; Writing—review and editing, M.C., F.M., M.L.B.J. and S.M. All authors have read and agreed to the published version of the manuscript.

Funding: This research was partially funded by the Parco Nazionale di Pantelleria (Det. Dirig. N. 207 of 21 April 2021), Italy.

Institutional Review Board Statement: Not applicable.

Informed Consent Statement: Not applicable.

Data Availability Statement: The data presented in this study are available on request from the corresponding author.

Acknowledgments: The authors are grateful to all colleagues and friends who contributed to the study in various ways: F. Di Cristina, S. Barlattani, F. Marini (BBCA onlus, Rome, Italy) for technical support; G. Tonne for the English language editing; R. Cappadona (Cooperativa Capperi Pantelleria, Italy), S. Anelli, A. Biddittu (Parco Nazionale di Pantelleria, Italy), G. Lasagni, and F. Maggiore (Bonomo and Giglio srl) for facilitating the field collections in the Island of Pantelleria, Italy, C. Gigleux-Spitz and G. Hoen (FREDON Corse, France); S. Arnone (ENEA C.R. Casaccia, Rome Italy), S. Colazza, E. Peri (University of Palermo, Italy) and S. Guarino (CNR, Palermo, Italy), for their support in RPW collections in Rome province and in Sicily, respectively.

Conflicts of Interest: The authors declare no conflict of interest.

Appendix A

Table A1. Means and standard errors of the response variables proportion of mating, duration of mating events per couple, number of mating events per day and time elapsed before the first mating, in function of the applied irradiation doses and of the days of the experiment. Standard errors of the estimates are derived from the glmer model.

Dose Gy	Day	Proportion of Mating (0,1)	Duration of Mating (min)	Mating Events Day ⁻¹ (n.)	Time Elapsed before 1st Mating (min)
	2	0.040	3.00	3.20	58.89
	3	± 0.0064	± 0.30	± 0.57	± 26.95
		0.063	3.00	5.10	46.20
	6	± 0.0095	± 0.24	± 0.64	± 17.36
0	9	0.059	2.89	4.60	20.80
0	9	± 0.0089	± 0.25	± 0.72	± 8.40
	12	0.054	2.74	4.60	20.50
		± 0.0082	± 0.24	± 0.81	± 8.82
	T . 1	0.054	2.90	4.38	30.66
	Total mean	± 0.0040	± 0.13	± 0.37	± 6.56
	2	0.062	2.87	5.20	21.00
	3	± 0.0091	± 0.23	± 0.73	± 10.78
		0.069	3.61	4.60	72.80
	6	± 0.0100	± 0.27	± 0.82	± 28.14
40	0	0.080	3.23	6.00	47.70
60	9	± 0.0115	± 0.23	± 0.92	± 21.96
	10	0.095	3.21	7.70	39.90
	12	± 0.0133	± 0.20	± 1.03	± 22.95
	T . 1	0.077	3.22	5.87	29.57
	Total mean	± 0.005	± 0.12	± 0.54	± 6.90

Insects 2023, 14, 661 20 of 24

Table A1. Cont.

Dose Gy	Day	Proportion of Mating (0,1)	Duration of Mating (min)	Mating Events Day ⁻¹ (n.)	Time Elapsed before 1st Mating (min)
	2	0.033	3.08	2.6	115.80
	3	± 0.0052	± 0.35	± 0.44	± 30.17
	(0.043	3.59	2.9	95.30
	6	± 0.0065	± 0.35	± 0.50	± 27.45
00	0	0.055	3.23	3.9	75.50
80	9	± 0.0080	± 0.29	± 0.56	± 28.02
	12	0.055	3.14	4.2	43.60
		± 0.0079	± 0.27	± 0.63	± 23.22
	Total mean	0.047	3.25	3.40	49.15
		± 0.005	± 0.16	± 0.43	± 9.08
	2	0.045	2.95	3.67	65.45
	3	± 0.003	± 0.17	± 0.45	± 15.30
		0.059	3.36	4.20	71.43
	6	± 0.004	± 0.17	± 0.56	± 14.32
Mana of James	0	0.065	3.12	4.83	48.00
Mean of days	9	± 0.004	± 0.15	± 0.55	± 12.473
	10	0.068	3.06	5.50	34.67
	12	± 0.004	± 0.14	± 0.60	± 11.04
	T . 1	0.059	3.12	4.55	54.80
	Total	± 0.003	± 0.10	± 0.28	± 6.72

Table A2. Crosstabulation on the duration of mating in relation to the applied dose of irradiation (0, 60 and 80 Gy). The percentages of categories are also reported.

Duration of Mating	0 Gy		60 Gy		80	80 Gy		Total	
Min	n	%	n	%	n	%	n	%	
1	71	43.3	76	32.3	46	33.8	193	36.5	
2	70	39.7	90	38.3	52	38.2	212	38.7	
3	24	13.6	44	18.7	21	15.4	89	15.9	
≥ 4	11	6.5	25	10.6	17	12.5	53	9.9	
Total	176	100	235	100	136	100	547	100	

Table A3. Counts by crosstabulation performed on the time elapsed before the first mating in relation to the applied irradiation dose. The response variable was arbitrarily divided in six classes of time. The percentages of categories are also reported.

Categories of Time	Time 0 Gy		60	60 Gy 80 Gy			Total		
min	n	%	n	%	n	%	n	%	
<10	13	32.5	15	37.5	6	15.0	34	28.3	
10–30	16	40.0	8	20.0	11	27.5	35	29.2	
30–60	4	10.0	11	27.5	7	17.5	22	18.3	
60–120	4	5.0	2	5.0	5	12.5	11	9.2	
120-240	2	5.0	1	2.5	4	10.0	7	5.8	
No mating	1	2.5	3	7.5	7	17.5	11	9.2	
Total	40	33.3	40	33.3	40	33.3	120	100	

Insects 2023, 14, 661 21 of 24

Table A4. Crosstabulation on the total sum of the minutes spent in copulation in relation to the applied dose of irradiation (0, 60 and 80 Gy) and to the days of experiment. The percentage of time is also reported. Total and mean with asterisks are computed on the experimental units with the irradiated males (60 and 80 Gy).

Day		Dose (Gy)								
			0		60		80	Tot	tal *	
n.	Male Type	Mins	%	Mins	%	Mins	%	Mins	%	
	fertile	66	(69.5)	28	(20.6)	72	(37.7)	100	(31.6)	
3	irradiated	29	(30.5)	108	(79.4)	119	(62.3)	227	(69.4)	
	total	95	(100.0)	136	(100.0)	191	(100.0)	327	(100.0)	
	fertile	106	(43.8)	78	(33.8)	81	(30.9)	159	(33.1)	
6	irradiated	136	(56.2)	140	(64.2)	181	(69.1)	321	(66.9)	
	total	242	(100.0)	218	(100.0)	262	(100.0)	480	(100.0)	
	fertile	83	(55.7)	88	(46.3)	106	(41.1)	194	(43.3)	
9	irradiated	66	(44.3)	102	(53.7)	152	(58.9)	254	(56.7)	
	total	149	(100.0)	190	(100.0)	258	(100.0)	413	(100.0)	
	fertile	30	(33.0)	51	(29.3)	39	(25.5)	90	(28.5)	
12	irradiated	61	(67.0)	123	(70.7)	114	(74.5)	237	(72.5)	
	total	91	(100.0)	174	(100.0)	153	(100.0)	327	(100.0)	
Total	fertile	285	(49.4)	245	(34.1)	298	(34.6)	543	(34.3)	
	irradiated	292	(50.6)	473	(65.9)	566	(65.4)	1039	(65.7)	

Table A5. Crosstabulation on the total sums of the minutes spent in copulation in relation to the applied dose of irradiation (0, 60 and 80 Gy) and the hours of the experiment. The percentage of time is also reported. Total values and means with asterisks are only computed on the experimental units with the irradiated males (60 and 80 Gy).

Hours	Dose (Gy)								
		()		60	8	30	Tot	tal *
n.	Male Type	Mins	(%)	Mins	%	Mins	(%)	Mins	%
	fertile	78	(41.7)	96	(37.1)	114	(32.4)	210	(34.4)
1st (0–60 min)	irradiated	109	(58.3)	163	(62.9)	238	(67.6)	401	65.6
	total	187	(100.0)	259	(100.0)	352	(100.0)	611	(100.0)
	fertile	94	(63.6)	59	(30.1)	54	(30.5)	113	(31.3)
2nd (61–120 min)	irradiated	75	(44.4)	137	(69.9)	123	(69.5)	260	(69.7)
	total	169	(100.0)	196	(100.0)	177	(100.0)	373	(100.0)
	fertile	55	(46.6)	53	38.4	87	(43.7)	140	(41.5)
3rd	irradiated	63	(53.4)	85	61.6	112	(56.3)	197	(58.5)
	total	118	(100.0)	138	(100.0)	199	(100.0)	337	(100.0)
	fertile	58	(56.3)	37	30.6	43	(31.6)	80	(30.7)
4th	irradiated	45	(43.7)	88	70.4	93	(68.4)	181	(69.3)
	total	103	(100.0)	125	(100.0)	136	(100.0)	261	(100.0)
Total	fertile	285	(49.4)	245	34.1	298	(34.6)	543	(34.3)
(4 h)	irradiated	292	(50.6)	473	65.9	566	(65.4)	1039	(65.7)

Insects 2023, 14, 661 22 of 24

References

1. Wattanapongsiri, A. A Revision of the Genera *Rhynchophorus* and *Dynamis* (Coleoptera: Curculionidae). *Sci. Bull. Dep. Agric. Thail.* **1966**, *1*, 328.

- 2. Murphy, S.; Briscoe, B. The Red Palm Weevil as an Alien Invasive: Biology and the Prospects For Biological Control as a Component of IPM a Threat to Palms. *Biocontrol News Inf.* **1999**, 20, 35–46.
- 3. Thomas, M.C. Giant Palm Weevils of the Genus Rhynchophorus (Coleoptera: Curculionidae) and Their Threat to Florida Palms. Florida Department of Agriculture and Consumer Services, Division of Plant Industry. DACS-P-01682: 1-2. 2010. Available online: https://www.fdacs.gov/content/download/66344/file/pest_alert_-_giant_palm_weevils_of_the_genus_rhynchophorus. pdf (accessed on 15 January 2021).
- 4. Inghilesi, A.; Mazza, G.; Cini, A.; Cervo, R. Comportamento Sociale E Riproduttivo Del Punteruolo Rosso Delle Palme: Approfondire Le Conoscenze Per Contrastare Questo Flagello. *Atti Accad. Naz. Ital. Entomol.* **2014**, *61*, 189–192.
- 5. Sacchetti, P.; Camera, A.; Granchietti, A.; Rosi, M.; Marzialetti, P. Prima Segnalazione In Italia Del Curculionide Delle Palme, *Rhynchophorus ferrugineus*. *Not. Del Cent. Sper. Per Il Vivaismo Di Pist.* **2005**, 144, 6–9.
- 6. Inghilesi, A.F.; Mazza, G.; Cervo, R.; Cini, A. A Network of Sex and Competition: The Promiscuous Mating System of an Invasive Weevil. *Curr. Zool.* **2015**, *61*, 85–97. [CrossRef]
- 7. AlDosary, N.; AlDobai, S.; Faleiro, J. Review on The Management of Red Palm Weevil *Rhynchophorus ferrugineus* Olivier in Date Palm *Phoenix dactylifera* L. *Emir. J. Food Agric.* **2016**, *28*, 34. [CrossRef]
- 8. El-Sebay, Y. Ecological Studies on the Red Palm Weevil *Rhynchophorus ferrugineus* Oliv. (Coleoptera Curculionidae) in Egypt. *Egypt. J. Agric. Res.* **2003**, *81*, 523–529. [CrossRef]
- 9. Faleiro, J.R. A Review of the Issues and Management of the Red Palm Weevil *Rhynchophorus ferrugineus* (Coleoptera: Rhynchophoridae) in Coconut and Date Palm During the Last One Hundred Years. *Int. J. Trop. Insect Sci.* **2006**, *26*, 135–154.
- 10. Ince, S.; Porcelli, F. Egg Laying and Egg Laying Behavior of Red Palm Weevil, *Rhynchophorus ferrugineus* (Olivier) 1790 (Coleoptera: Curculionidae). *Agric. Biol. J. N. Am.* **2011**, *2*, 1368–1374. [CrossRef]
- 11. Kaakeh, W. Longevity, Fecundity, and Fertility of The Red Palm Weevil, *Rynchophorus ferrugineus* Olivier (Coleoptera: Curculionidae) on Natural and Artificial Diets. *Emir. J. Food Agric.* **2005**, *17*, 23. [CrossRef]
- Musmeci, S.; Cristofaro, M.; Arnone, S.; Sasso, R.; Baccaro, S.; Pasquali, A.; Catarci, S. Controllo Del Punteruolo Rosso Mediante La Tecnica Dell'Insetto Sterile (SIT): Utopia o Realtà. Atti Accad. Naz. Ital. Entomol. 2013, 61, 239–246.
- 13. Dembilio, O.; Jacas, J.A. Basic Bio-Ecological Parameters of The Invasive Red Palm Weevil, *Rhynchophorus Ferrugineus* (Coleoptera: Curculionidae), In *Phoenix canariensis* Under Mediterranean Climate. *Bull. Entomol. Res.* **2011**, 101, 153–163. [CrossRef]
- 14. Klassen, W. Area-wide integrated pest management and the sterile insect technique. In Sterile Insect Technique: Principles and Practice in Area-Wide Integrated Pest Management; Dyck, V.A., Hendrichs, J., Robinson, A.S., Eds.; Springer: Dordrecht, The Netherlands, 2005; pp. 39–68. ISBN 978-1-4020-4051-1.
- 15. Llácer, E.; Santiago-Alvarez, C.; Jacas, J.A. Could Sterile Males Be Used to Vector a Microbiological Control Agent? The case of Rhynchophorus ferrugineus and Beauveria bassiana. Bull. Entomol. Res. 2013, 103, 241–250. [CrossRef] [PubMed]
- 16. Knipling, E.F. Possibilities of Insect Control or Eradication Through the Use of Sexually Sterile Males. *J. Econ. Entomol.* **1955**, *48*, 459–462. [CrossRef]
- 17. Knipling, E.F. The potential role of sterility for pest control. In *Principles of Insect Chemosterilization*; LaBrecque, G.C., Smith, C.N., Eds.; Century-Crofts: Appleton, NY, USA, 1968; pp. 7–40.
- 18. Robinson, A.S. Genetic Basis of the Sterile Insect Technique. In *Sterile Insect Technique: Principles and Practice in Area-Wide Integrated Pest Management;* CRC: Boca Raton, FL, USA, 2021.
- 19. Snow, J.W. Radiation, insects and eradication in North America: An overview from screw worm to boll worm. In *Modern Insect Control: Nuclear Techniques and Biotechnology, Proceedings of an International Symposium on Modern Insect Control: Nuclear Techniques and Biotechnology, Vienna, Austria, 16–20 November 1987*; IAEA International Atomic Energy Agency (IAEA): Vienna, Austria, 1988; ISBN 978-92-0-010388-9.
- 20. Vreysen, M.J.; Saleh, K.M.; Ali, M.Y.; Abdulla, A.M.; Zhu, Z.R.; Juma, K.G.; Dyck, V.A.; Msangi, A.R.; Mkonyi, P.A.; Feldmann, H.U. *Glossina austeni* (Diptera: Glossinidae) Eradicated on The Island of Unguja, Zanzibar, using the Sterile Insect Technique. *J. Econ. Entomol.* **2000**, 93, 123–135. [CrossRef] [PubMed]
- 21. Hendrichs, J.; Franz, G.; Rendon, P. Increased Effectiveness and Applicability of The Sterile Insect Technique Through Male-Only Releases for Control of Mediterranean Fruit Flies During Fruiting Seasons. *J. Appl. Entomol.* 1995, 119, 371–377. [CrossRef]
- 22. Benedict, M.Q.; Knols, B.G.; Bossin, H.C.; Howell, P.I.; Mialhe, E.; Caceres, C.; Robinson, A.S. Colonisation and Mass Rearing: Learning from Others. *Malar. J.* **2009**, *8*, S4. [CrossRef]
- 23. Rahalkar, G.W.; Harwalkar, M.R.; Rananavare, H.D.; Shantaram, K.; Ayengar, A.R.G. Laboratory studies on radiation sterilization of the Red Palm Weevil (*Rhynchophorus ferrugineus* Oliv.) males. *J. Plant. Crops* **1973**, *1*, 141–145.
- Ramachandran, C.P. Effects of Gamma Radiation on Various Stages of Red Palm Weevil, Rhynchophorus ferrugineus F. J. Nucl. Agric. Biol. 1991, 20, 218–221.
- 25. Lance, D.R.; McInnis, D.O. Biological basis of the sterile insect technique. In *Sterile Insect Technique: Principles and Practice in Area-Wide Integrated Pest Management*; Dyck, V.A., Hendrichs, J., Robinson, A.S., Eds.; CRC Press: Boca Raton, FL, USA, 2021; p. 30, ISBN 9781003035572.

Insects 2023, 14, 661 23 of 24

26. Gothi, K.K.; Hire, R.S.; Vijayalakshimi, N.; Dongre, T.K. Studies on Mating Behaviour of Radio-Sterilized Males of Red Palm Weevil, *Rhynchophorus ferrugineus* (Oliv). *J. Nucl. Agric. Biol.* **2007**, *36*, 65–72.

- 27. Al-Ayedh, H.Y.; Rasool, K.G. Sex Ratio and The Role of Mild Relative Humidity in Mating Behaviour of Red Date Palm Weevil *Rhynchophorus ferrugineus* Oliv. (Coleoptera: Curculionidae) Gamma-Irradiated Adults. *J. Appl. Entomol.* **2010**, *134*, 157–162. [CrossRef]
- 28. Prabhu, S.T.; Dongre, T.K.; Patil, R.S. Effect of Irradiation on The Biological Activities of Red Palm Weevil, *Rhynchophorus ferrugineus* Olivier. *Karnataka J. Agric. Sci.* **2010**, 23, 186–188.
- 29. Krishnakumar, R.; Maheswari, P. Assessment of the Sterile Insect Technique to manage Red Palm Weevil *Rhynchophorus ferrugineus* in coconut. In *Area-Wide Control of Insect Pests*; Vreysen, M.J.B., Robinson, A.S., Hendrichs, J., Eds.; Springer: Dordrecht, The Netherlands, 2007; pp. 475–485, ISBN 978-1-4020-6058-8.
- 30. Whitten, M.; Mahon, R. Misconceptions and constraints. In *Sterile Insect Technique: Principles and Practice in Area-Wide Integrated Pest Management*; Dyck, V.A., Hendrichs, J., Robinson, A.S., Eds.; Springer: Dordrecht, The Netherlands, 2005; pp. 601–626, ISBN 978-1-4020-4051-1.
- 31. Musmeci, S.; Belvedere, S.; Sasso, R.; Arnone, S.; Cristofaro, M.; Nobili, P.; La Marca, A.; De Biase, A. Last-male Sperm Precedence in *Rhynchophorus ferrugineus* (Olivier): Observations in Laboratory Mating Experiments with Irradiated Males. *Bull. Entomol. Res.* **2018**, *108*, 93–100. [CrossRef]
- 32. Parker, G.A. Sperm Competition and Its Evolutionary Consequences in the Insects. Biol. Rev. 1970, 45, 525–567. [CrossRef]
- 33. Gwynne, D.T. Male mating effort, confidence of paternity, and insect sperm competition. In *Sperm Competition and the Evolution of Animal Mating Systems*; Smith, R.L., Ed.; Academic Press: Orlando, FL, USA, 1984; pp. 117–149. ISBN 978-0-12-652570-0.
- 34. Calkins, C.O.; Parker, A.G. Sterile Insect Quality. In *Sterile Insect Technique: Principles and Practice in Area-Wide Integrated Pest Management*; Dyck, V.A., Hendrichs, J., Robinson, A.S., Eds.; Springer: Dordrecht, The Netherlands, 2005; pp. 269–296, ISBN 978-1-4020-4051-1.
- 35. Bakri, A.; Mehta, K.; Lance, D.R. Sterilizing insects with ionizing radiation. In *Sterile Insect Technique: Principles and Practice in Area-Wide Integrated Pest Management*; Dyck, V.A., Hendrichs, J., Robinson, A.S., Eds.; Springer: Dordrecht, The Netherlands, 2005; pp. 233–268. ISBN 978-1-4020-4051-1.
- 36. Mazza, G.; Inghilesi, A.F.; Stasolla, G.; Cini, A.; Cervo, R.; Benvenuti, C.; Francardi, V.; Cristofaro, M.; Arnone, S.; Roversi, P.F. Sterile *Rhynchophorus ferrugineus* Males Efficiently Impair Reproduction While Maintaining Their Sexual Competitiveness in a Social Context. *J. Pest Sci.* **2016**, *89*, 459–468. [CrossRef]
- 37. Baccaro, S.; Cemmi, A.; Di Sarcina, I.; Ferrara, G. *Gamma Irradiation Calliope Facility at ENEA–Casaccia Research Centre (Rome, Italy)*; Fusion and Technology for Nuclear Safety and Security Department Casaccia Research Centre: Rome, Italy, 2019; p. 49. Available online: https://iris.enea.it/retrieve/dd11e37c-d730-5d97-e053-d805fe0a6f04/RT-2019-04-ENEA.pdf (accessed on 6 June 2023).
- 38. Bates, D.; Mächler, M.; Bolker, B.; Walker, S. Fitting Linear Mixed-Effects Models Using Lme4. *J. Stat. Softw.* **2015**, *67*, 1–48. [CrossRef]
- 39. R Core Team. *A Language and Environment for Statistical Computing*; R-Foundation for Computer Statistics: Vienna, Austria, 2019. Available online: https://www.r-project.org/ (accessed on 10 January 2023).
- 40. Hothorn, T.; Bretz, F.; Westfall, P. Simultaneous Inference in General Parametric Models. *Biom. J. Biom. Z.* **2008**, *50*, 346–363. [CrossRef]
- 41. De Beer, C.J.; Moyaba, P.; Boikanyo, S.N.B.; Majatladi, D.; Venter, G.J.; Vreysen, M.J.B. Gamma Irradiation and Male *Glossina austeni* Mating Performance. *Insects* **2020**, *11*, 522. [CrossRef]
- 42. Ilboudo, K.; Camara, K.; Salou, E.W.; Gimonneau, G. Quality Control and Mating Performance of Irradiated *Glossina palpalis gambiensis* Males. *Insects* **2022**, *13*, 476. [CrossRef]
- 43. Cristofaro, M.; Sforza, R.F.H.; Roselli, G.; Paolini, A.; Cemmi, A.; Musmeci, S.; Anfora, G.; Mazzoni, V.; Grodowitz, M. Effects of Gamma Irradiation on the Fecundity, Fertility, and Longevity of the Invasive Stink Bug Pest *Bagrada hilaris* (Burmeister) (Hemiptera: Pentatomidae). *Insects* 2022, 13, 787. [CrossRef]
- 44. Bouyer, J.; Vreysen, M.J.B. Yes, Irradiated Sterile Male Mosquitoes Can Be Sexually Competitive! *Trends Parasitol.* **2020**, *36*, 877–880. [CrossRef] [PubMed]
- 45. Roselli, G.; Anfora, G.; Suckling, D.M.; Mazzoni, V.; Vanoni, V.; Menegotti, L.; Fellin, L.; Rossi Stacconi, M.V.; Ioriatti, C.; Cristofaro, M. Effects of Irradiation on Biology and Mating Behaviour of Wild Males of Brown Marmorated Stink Bug Using a 6 MV Medical Linear Accelerator. *Insects* 2023, 14, 460. [CrossRef] [PubMed]
- 46. Himuro, C.; Kohama, T.; Matsuyama, T.; Sadoyama, Y.; Kawamura, F.; Honma, A.; Ikegawa, Y.; Haraguchi, D. First Case of Successful Eradication of the Sweet Potato Weevil, *Cylas formicarius* (Fabricius), Using the Sterile Insect Technique. *PLoS ONE* **2022**, 17, e0267728. [CrossRef] [PubMed]

Insects 2023, 14, 661

47. Suckling, D.M.; Cristofaro, M.; Roselli, G.; Levy, M.C.; Cemmi, A.; Mazzoni, V.; Stringer, L.D.; Zeni, V.; Ioriatti, C.; Anfora, G. The Competitive Mating of Irradiated Brown Marmorated Stink Bugs, *Halyomorpha halys*, for the Sterile Insect Technique. *Insects* **2019**, 10, 411. [CrossRef]

24 of 24

48. Aldawood, A.S.; Rasool, K.G.; Sukirno, S.; Husain, M.; Sutanto, K.D.; Alduailij, M.A. Semi-Artificial Diet Developed For The Successful Rearing Of Red Palm Weevil: *Rhynchophorus ferrugineus* (Coleoptera: Dryphthoridae) in the Laboratory. *J. King Saud Univ. Sci.* **2022**, 34, 102272. [CrossRef]

Disclaimer/Publisher's Note: The statements, opinions and data contained in all publications are solely those of the individual author(s) and contributor(s) and not of MDPI and/or the editor(s). MDPI and/or the editor(s) disclaim responsibility for any injury to people or property resulting from any ideas, methods, instructions or products referred to in the content.