



Article

# What Drives Caterpillar Guilds on a Tree: Enemy Pressure, Leaf or Tree Growth, Genetic Traits, or Phylogenetic Neighbourhood?

Freerk Molleman <sup>1,\*</sup>, Urszula Walczak <sup>1</sup>, Iwona Melosik <sup>2</sup>, Edward Baraniak <sup>1</sup>, Łukasz Piosik <sup>3,†</sup> and Andreas Prinzing <sup>4</sup>

- Department of Systematic Zoology, Faculty of Biology, Institute of Environmental Biology, Adam Mickiewicz University in Poznań, Uniwersytetu Poznańskiego 6, 61-614 Poznań, Poland; urszula.walczak@amu.edu.pl (U.W.); edward.baraniak@amu.edu.pl (E.B.)
- Department of Genetics, Faculty of Biology, Institute of Experimental Biology, Adam Mickiewicz University in Poznań, Uniwersytetu Poznańskiego 6, 61-614 Poznań, Poland; iwona.melosik@amu.edu.pl
- Department of General Botany, Faculty of Biology, Institute of Experimental Biology, Adam Mickiewicz University in Poznań, Uniwersytetu Poznańskiego 6, 61-614 Poznań, Poland
- Ecosystèmes Biodiversité Evolution (ECOBIO), Campus de Beaulieu, Université de Rennes 1, 35042 Rennes, France; andreas.prinzing@univ-rennes1.fr
- \* Correspondence: fremol@amu.edu.pl
- † Passed away.

Simple Summary: The number of insects that feed on an individual tree can be influenced by the growth of leaves during the season, the size of the tree, genetic traits that affect leaf quality, and by the tree species that surround it. To estimate the relative importance of these processes, we determined the date on which leaves start unfolding in spring, trunk diameter, genotype, and neighbourhood of sessile oak trees, and sampled their caterpillar communities. We found that free-living caterpillars were less abundant on older leaves. Caterpillars were less diverse and experienced higher parasitism on larger trees. Leaf-mining casebearers were more abundant on trees that were genetically more homozygous. However, genome size was not important for any guild. In contrast to most previous studies, oaks surrounded by distantly related tree species tended to have higher caterpillar densities. Neighbourhoods were also related to species composition and diversity, but not to the average wingspans or specialization of species. Common species were less abundant on trees with high parasitism rates. Our results suggest that trees are not always better off in diverse forests, as large trees surrounded by distantly related species might actually suffer more insect damage.

Abstract: Communities of herbivorous insects on individual host trees may be driven by processes ranging from ongoing development via recent microevolution to ancient phylogeny, but the relative importance of these processes and whether they operate via trophic interactions or herbivore movement remains unknown. We determined the leaf phenology, trunk diameter, genotype, and neighbourhood of sessile oak trees (Quercus petraea), and sampled their caterpillar communities. We found that leaf development across a time period of days related to free-living caterpillars, which disappeared with leaf age. Tree growth across decades is related to increased parasitism rate and diversity of herbivores. The microevolution of oak trees across millennia is related to the abundance of leaf-mining casebearers, which is higher on more homozygous oaks. However, oak genome size was not important for any guild. In contrast to most previous studies, the phylogenetic distance of oaks from their neighbours measured in millions of years was associated with higher abundances of entire caterpillar guilds. Furthermore, on trees surrounded by only distantly related tree species, parasitism tended to be lower. Lower parasitism, in turn, was associated with higher abundances of codominant caterpillar species. Neighbourhoods and traits of trees were also related to community composition and diversity, but not to the average wingspans or specialization of species, consistent with the assembly of herbivore communities being driven by leaf traits and parasitism pressure on trees rather than by insect movement among trees. However, movement in rarer species may be responsible for concentration effects in more phylogenetically distant neighbourhoods. Overall, we suggest that the assembly of insects on a tree is mostly driven by trophic interactions controlled by



Citation: Molleman, F.; Walczak, U.; Melosik, I.; Baraniak, E.; Piosik, Ł.; Prinzing, A. What Drives Caterpillar Guilds on a Tree: Enemy Pressure, Leaf or Tree Growth, Genetic Traits, or Phylogenetic Neighbourhood? *Insects* 2022, 13, 367. https://doi.org/10.3390/insects13040367

Academic Editor: Gábor L. Lövei

Received: 22 February 2022 Accepted: 30 March 2022 Published: 8 April 2022

**Publisher's Note:** MDPI stays neutral with regard to jurisdictional claims in published maps and institutional affiliations



Copyright: © 2022 by the authors. Licensee MDPI, Basel, Switzerland. This article is an open access article distributed under the terms and conditions of the Creative Commons Attribution (CC BY) license (https://creativecommons.org/licenses/by/4.0/).

Insects 2022, 13, 367 2 of 20

a mosaic of processes playing out over very different time scales. Comparisons with the literature further suggest that, for oak trees, the consequences of growing amongst distantly related tree species may depend on factors such as geographic region and tree age.

**Keywords:** budburst phenology; population genetics; dispersal limitation; genome size; phylogenetic isolation; leaf miner; shelter building; concentration effect; functional traits

#### 1. Introduction

When an insect is searching for tree leaves in a forest, it faces leaf characteristics that result from processes that play out across days to millions of years. On the shortest time scale of days to weeks, leaves burst from buds and mature, and on the scale of decades, trees mature and grow larger. On the scale of centuries to millennia, genetic lineages within the host species become isolated, evolve, disperse, and outbreed. Finally, the tree species surrounding a tree have diverged from the host species during millions of years of evolution. These different processes have been shown to affect insect abundance or diversity on individual trees (introduced below), but their relative importance remains unknown.

As leaves of a host tree develop, their quality for herbivores decreases [1,2], reducing the abundance and diversity of herbivorous insects within a few weeks [3,4]. Trees may thus differ in insect communities at a given time due to variation in the timing of budburst ([5–11]; Figure 1, arrow 1). Furthermore, populations of hosts consist of individuals with different microevolutionary backgrounds, causing differences in palatability and defence traits [12–14]. Genetic lineages within plant species may hence harbour distinct insect lineages ([10,15–21]; Figure 1, arrow 2), but see [22–24]. Individuals will further differ in levels of heterozygosity, depending on the degree to which they are the results of crosses between lineages. The heterozygosity of a tree can increase the within-tree diversity of expressed traits. This within individual genetic diversity, can benefit herbivores (as was demonstrated using interspecific crosses, [25]), but can also suppress them due to the expression of a wider variety of defence traits ([26,27]; Figure 1, arrow 2). Individuals within a plant population can also vary in genome size [28–30]. While genome size affects insect herbivores across species [31], whether intraspecific variation in genome size of plants affects insect communities has rarely been studied in the field ([32]; Figure 1, arrow 2). Finally, the neighbouring trees may also affect leaf quality through resource competition [33,34], cooperation in the rhizosphere [35], or allelopathic interference [36], or they may reflect environmental conditions that affect leaf quality [37].

Besides leaf traits, herbivore communities on trees can also be affected by insect movements, which may be driven by tree neighbourhood and tree size. When neighbouring trees are of the same or closely related species, they can mutually act as sources of specialized herbivorous insects [38,39], and thus increase the rate of movement of specialized herbivores onto the individual tree. In contrast, trees surrounded by distantly related neighbours may experience lower levels of immigration by such specialists ([40]; Figure 1, arrow 4). Phylogenetic isolation (the average evolutionary distance to neighbouring trees in millions of years) can dramatically reduce leaf damage and herbivore abundance on trees [40–42]. Furthermore, a larger and thus older tree might have had more time to accumulate herbivore species, similar to older islands having accumulated more species [43]. Larger trees also form larger resource patches that are easier to detect (plant apparency hypothesis; [44,45]), and where the chance of local extinction is lower [43]. Species accumulation, apparency, and extinction risk may partly explain why herbivorous insect communities are often more species-rich on larger trees ([45-47]; Figure 1, arrow 5). These processes of insect colonization and extinction on individual trees can be independent of insect species traits and species identity (neutral), and thus only affect the diversity and abundance of insects, not community composition. In contrast, due to possible interactions between the neighbourhood and insect traits, we would expect the neighbourhood to also

Insects 2022, 13, 367 3 of 20

affect insect community composition [40,48]. In particular, we would expect a higher proportion of good dispersers and host plant generalists on trees with more distantly related neighbours [40].

The population density of insects feeding on a tree will be affected by natural enemy pressure, which can also vary among individual trees. Because natural enemy pressure affects herbivore performance, it can be regarded as one of the characteristics of a host tree, similar to leaf quality (Figure 1, arrow 6). Natural enemy pressure may vary among individual trees due to variation in the emission of herbivore-induced plant volatiles that natural enemies may use to orient toward herbivore-infested trees [49]. Enemy pressure on insects may also decline when host trees are surrounded by distantly related neighbours due to isolation and odor masking ([50–52]; Figure 1, arrow 7). Furthermore, specialized natural enemies such as parasitoids might be less at risk of local extinction on larger trees ([53]; Figure 1, arrow 8). Enemy pressure could also increase herbivore diversity by reducing the competitive dominance of some herbivore species over others [54]. Enemy pressure should hence be part of any comprehensive model explaining the abundance, diversity, and community composition of insect herbivores on trees [55,56]. Inversely, processes playing out over different time scales need to be accounted for when studying natural enemy pressure (Figure 1, arrows 7 and 8).

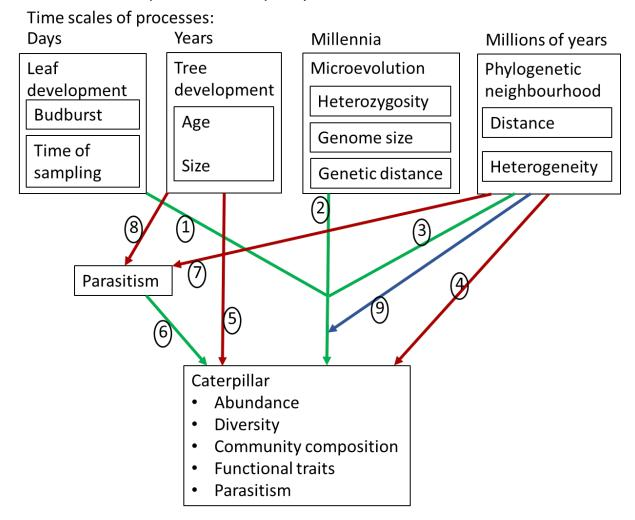
The degree of phylogenetic isolation of a tree may modify the effect of leaf traits on insect communities by affecting local adaptation within insect species. Herbivorous insects can show adaptations to individual trees or lineages of trees within a forest [57–63]. The degree of local adaptation is likely affected by insect movements and subsequent gene flow. On the one hand, more colonizers provide more genetic variation for natural selection to act on [64,65]. On the other hand, local adaptations may be swamped by a high rate of immigration of non-adapted new colonizers [63,66]. Such swamping may be limited enough for local adaptation to occur even when distances between conspecific trees are small compared to maximum dispersal distances of insects, as realized dispersal distances are often much shorter [67,68]. Furthermore, the rate of immigration can be especially low for species with wingless females [69] or when females mainly oviposit near their eclosion site [62,70]. Therefore, phylogenetically isolated trees might be sites of more (less swamping) or less (less genetic variation for selection to act on) local adaptation than less isolated trees. The degree of local adaptation will be reflected in insect abundances, as it would allow insects to thrive on trees with unfavourable traits, and hence weaken the relationship between tree traits and insect abundance (Figure 1, arrow 9 representing the interaction term phylogenetic isolation: trait).

How these characteristics of a given tree affect insects may also be contingent on their guild. Guilds of insect herbivores vary in their ability to manipulate leaves, affecting how they respond to leaf quality. Among caterpillars, leaf miners are particularly adept at manipulating leaf quality [71], and many species of leaf miner avoid structural and/or chemical defences that tend to concentrate in the cuticle and epidermis by feeding in the nutrient-rich mesophyll [72,73]. Therefore, natural leaf quality may be less relevant to leaf miners than to ectophages. Guilds also vary in the degree of host-plant specialization, and thus in the number of neighbouring tree species they can feed on. In particular, leaf miners tend to be highly host-plant-specific [74,75], and semi-concealed caterpillars tend to be more host-plant-specific than free-living ones [38]. Furthermore, herbivorous insect species will overall be more abundant than their parasitoids. Therefore, herbivorous insects might have a lower risk of local stochastic extinction on a small, isolated resource patch than their parasitoids. Finally, leaf miners and semi-concealed caterpillars can be sheltered against predation [76–80]. A lower mortality cost of slow development may permit these caterpillars to feed for a longer time, and thus to feed on leaves that are harder to digest. Different guilds need to be studied simultaneously to determine whether an insects' biology influences the various processes determining abundance and community composition on individual trees.

Insects 2022, 13, 367 4 of 20

#### Mechanisms:

- Performance of caterpillars affected by leaf quality and parasitism
- Insect movements between trees
- Insect adaptation to leaf quality of individual trees



**Figure 1.** Mechanisms through which processes at different time scales could affect caterpillar communities on individual trees as explained in the Introduction. The importance of particular mechanisms could vary between guilds. Note that both red and green arrows will affect the abundance and diversity of insects. Green arrows (i.e. leaf quality and parasitism) will in addition favour particular species and thereby affect community composition. Red arrows (movement) will either not affect community composition if dispersal is entirely random across taxa, or increase the proportion of good dispersers. The blue arrow depicts interaction terms between phylogenetic distance of the neighbourhood and tree traits.

While identifying the importance of any single one of these processes alone may still be a challenge, it will say little about the relative importance of each process compared to others. It might even produce a pseudo-correlation driven by processes not accounted for (e.g., [81,82] showing that the phylogenetic distance of neighbourhoods drives leaf development of oaks). Therefore, identifying the absolute and relative role of a given process at one scale requires accounting for all processes at all scales simultaneously. In addition, we predict that local adaptation causes statistical interactions between phylogenetic isolation and characteristics that affect leaf quality (Figure 1, arrow 9). Finally, differentiation be-

Insects 2022, 13, 367 5 of 20

tween guilds has rarely been done (but see, e.g., [83]) and, to our knowledge, never across multiple processes.

To gauge the relative contribution of the various processes discussed above (Figure 1), we sampled and reared spring caterpillars from sessile oak trees (Quercus petraea (Matt.) Liebl.) in a forest in Western Poland. The caterpillars were classified as casebearers (Coleophora spp. that mine into leaves from a portable case, made of silk and plant tissue), semi-concealed caterpillars (external feeders that construct shelters by rolling, joining, or bending leaves), and free-living caterpillars (external feeders that do not live inside shelters). We described the abundance and species composition of these insect assemblages and considered the effects of budburst phenology, tree size, genotype, and host trees' neighbourhood. As genotype, we used distances between samples based on their microsatellite profile, and the genome-wide metrics individual heterozygosity and genome size. The tree's neighbourhood was characterized as phylogenetic isolation (the average phylogenetic distance to the neighbouring trees), and phylogenetic heterogeneity (the variation in phylogenetic distance to the neighbouring trees). Sessile oaks were chosen because they (a) are important elements in European temperate forests [84], (b) have rich and diverse insect faunas [85,86], (c) are genetically diverse (including hybridization and introgression between Q. petraea and Q. robur L., [84,87–89]), and (d) provide ready comparisons with a rich literature.

#### 2. Material and Methods

# 2.1. Study Area of Focal Trees

We selected 25 individual sessile oak trees (*Q. petraea*) that form part of the canopy of the Puszcza Zielonka forest in Western Poland (52°33′12″ N 17°06′48″ E). The Puszcza Zielonka covers 12,202 ha of mostly managed forest, consisting of mainly sessile oaks and pines (*Pinus sylvestris* L.), often in mixed stands [90]. In some areas, there is a subcanopy of common hornbeam (*Carpinus betulus* L.). Near well-used roads, there is often an understorey consisting mainly of common hazel (*Corylus avellana* L.), the invasive black cherry (*Prunus serotina* Ehrh.), or bird cherry (*Prunus padus* L.). However, in most places, the understorey is kept short by grazing wildlife. Other common trees include European beech (*Fagus sylvatica* L.), black alder (*Alnus glutinosa* Gaertn.), pedunculate oak (*Q. robur*), spruce [*Picea abies* (L.) H. Kars], larch (*Larix occidentalis* Nutt.), silver birch (*Betula pendula* Roth.), maple (*Acer pseudoplatanus* L., *A. platanoides* L.), and elm (Ulmus glabra Huds; [90]).

We chose trees in two clusters (near the villages Zielonka and Kamińsko), and within clusters in groups of two or three trees that differed in neighbourhood. The minimum distance between two chosen trees was 20 meters. The maximum distance between groups was 7.4 kilometres. Because *Q. petraea* predominantly occurs on dryer soils, focal oak neighbourhoods consisted primarily of other oaks, pine trees, beech trees, and hornbeams. Thus, while the main tree species are similar to those in previous studies on effects of phylogenetic isolation, the diversity of trees was lower [40]. In addition, we focused on sessile oaks rather than including both *Q. petraea* and *Q. robur*.

#### 2.2. Phylogenetic Neighbourhood of Focal Trees

To calculate neighbourhood characteristics of focal trees, we used phylogenetic crown ages following Vialatte et al. [40]. The original publications used were [91–95]. Crown age represents the time when the oak lineage and the other lineage started to be physiologically and physically distinct from the perspective of phytophagous insects. This prevents the data from being dominated by the difference between angiosperms and gymnosperms. We omitted the understorey (not in touch with the crown of focal trees) in the characterization of the neighbourhood of individual trees because the understorey is not a major source of colonists for the canopy [96,97]. We calculated the degree of phylogenetic isolation as the average phylogenetic distance to neighbouring trees [40], and phylogenetic heterogeneity as the standard deviation of phylogenetic isolation (new metric).

Insects 2022, 13, 367 6 of 20

#### 2.3. Budburst Phenology and Tree Size

To estimate the day of 50% budburst for each focal tree, we visited all focal oak trees every three to four days during the period of oak budburst in 2019 (15 April–14 May). One observer scored four sides of the crown of each focal tree as having 1, 5, 10, 15, 10, 20, 30, etc. per cent budburst using binoculars. Notably, even at what we call "100% budburst", oaks may have many resting buds. We then calculated the average per cent budburst for each tree for each observation day, and plotted the percentages against time of observation for each tree. We interpolated the day of 50% budburst from these plots. We measured the circumference at breast height for all the trees in the spring of 2019, and calculated trunk diameter (DBH) assuming a circular cross-section.

#### 2.4. Genetic Characterization of Oaks

To evaluate the genetic population structure and diversity of oaks, we performed a population genetic investigation on 51 trees, considering between 17 SSR and 12 SSR loci depending on the analysis. For each tree, DNA was extracted from a small part of a winter bud (Supplementary File S1). To cytologically characterize individual oak trees, we evaluated nuclear DNA content using young leaves, and propidium iodide as DNA stains (internal standard, *Raphanus sativus* "Saxa". For 49 trees, we measured the DNA content of 10 adult leaves (Supplementary File S1).

#### 2.5. Caterpillar Collection and Rearing

We sampled the caterpillar communities of the focal trees between 17 May and 3 June 2019. From each tree, we took 2-4 branches by shooting a rope over a branch using a slingshot and either tearing the branch off [98], or sawing it off using the Short Cut Chain Saw with Guidex (Sodiel International, Lyon, France) or a dehorning wire connected to a rope. We caught the branches on a blue sheet and placed any caterpillars found on the sheet individually into vials with a piece of oak leaf. We then cut each branch into pieces and transported them to the laboratory in plastic bags. The next day, we carefully searched the branches for caterpillars, and placed each individual caterpillar in a 50 mL vial with a piece of oak leaf. We categorized caterpillars as casebearers, semi-concealed, or free-living. Free-living caterpillars were identified to family. We dried and weighed all the leaves to quantify the sampling effort for each branch. We reared the caterpillars to adulthood on leaves of Q. petraea at room temperature. We set and dried eclosing moths, and preserved parasitoids in 70% ethanol. We identified moths using taxonomic literature [99-101] and the Lepiforum [102] website. Since Coleophora lutipennella (Zell.) and C. flavipennella (Dup.) cannot be distinguished by the shape of their cases or external features of adults, we identified them based on the morphology of genitalia [103]. Other Coleophora spp. could be identified based on the characteristic cases [104], even when they did not produce adults. For each species, we derived information on wingspan (as a proxy of dispersal capacity; [105–107]) and host-plant use from the websites Plant Parasites of Europe [104], Catalogue of the Lepidoptera of Belgium [108], and Lepidoptera Mundi [109]. We calculated the community weighted average wingspan, and the proportion of individuals that was classified as host-plant specialist (proportion specialists). In addition, we classified species that only feed on oak out of the main neighbouring trees in this study (oak, beech, hornbeam, pine) as particular specialists and calculated the proportion of such individuals for each tree (proportion of particular specialists).

# 2.6. Data Analysis

We studied the total number of caterpillars collected, as well as the abundance of the guilds casebearers, semiconcealed, and free-living caterpillars, the three most common species, and the most common free-living caterpillar family. The analyses at the species level were necessarily limited to caterpillars that were reared to adulthood. For each group, the density of caterpillars was calculated as the number of caterpillars divided by the total dry mass of the leaves sampled. To obtain normally distributed residuals, caterpillar

Insects 2022, 13, 367 7 of 20

density was square root transformed for statistical analyses. We first fitted mixed models for total caterpillar density at the branch level with tree identity as a random effect using the R package 'Ime4' [110,111] and including branch height as a factor. This revealed that one tree had exceptionally high caterpillar densities on a low sun-exposed branch. Such branches were not sampled from other trees. When this outlier was removed from the data, branch position did not predict caterpillar abundance (results not shown). We then excluded this branch and pooled data from multiple branches per tree for the final analyses. We calculated the Simpson diversity (1-D) based on both the moths reared from each tree and identified cases of casebearers using the R package 'vegan' [111,112]. We calculated the parasitism rate for each tree as the proportion of parasitoids.

To test the predictions in Figure 1 regarding abundance, diversity, functional traits, and parasitism, we used a combination of OLS linear models (for linear predictors) and Mantel tests [110,113]. To perform model selection, we took the "dredge" approach using the R Package 'MuMIn' [114]. Thus, for each dependent variable, this function fitted all possible OLS models with the predictors and their interactions with phylogenetic isolation, and then sorted the results by the value of the Akaike Information Criterium corrected for small sample size (AICc). We subsequently took the ten best-fitting models (Supplementary File S2), and determined for each predictor and interaction how often it was included in these ten models (Table 1). We also noted the direction of the effect if it was consistent among models and was not part of an interaction (Table 1). To gauge how these ten best-fitting models performed differently from each other, we report the difference in AICc value between the top model and the tenth best-fitting model (Table 1). We examined the results of the top model and performed outlier exclusion when warranted (Supplementary File S2), and then indicated the level of significance of the selected predictors in the top model (Table 1). To test how the similarity among trees in caterpillar abundance is predicted by the genetic divergence among trees, we performed Mantel tests [113]. We used Provesti distances calculated from microsatellite data (Supplementary File S1) relative to similarity in the square root of caterpillar density and similarity in upper model residuals, using the R package 'ade4' [115]. To estimate which variables predict community composition, we performed a Permutational Multivariate Analysis of Variance (PERMANOVA) using the R package 'vegan' [111,112,116], which partitions the variation in community composition to potential predictors [117].

#### 3. Results

#### 3.1. Overview of the Data

As a result of our deliberate selection of focal trees, the degree of phylogenetic isolation ranged from zero (three trees surrounded by oaks) to 140 million years (three trees surrounded by pines or spruce). Among trees with intermediate phylogenetic isolation, the phylogenetic heterogeneity (standard deviation of phylogenetic isolation) ranged from zero (neighbours are all either beech or hornbeam) to 76.7 (neighbours are a mix of oaks and pines; Supplementary File S3). The budburst date of the focal trees ranged over 16 days, and DBH ranged from 40.1 to 65.9 cm (Supplementary File S3). We found significant differences between trees in microsatellite characteristics, individual heterozygosity, and genome size, and only minor spatial structure differences in the microsatellite data (Supplementary File S1). We collected 612 caterpillars from 25 focal trees, of which 179 were adult Lepidoptera and 126 produced parasitoids. We identified 214 individuals belonging to 22 species (combining adult Lepidoptera and casebearer cases). The three most common species were two casebearers—*C. lutipennella* and *C. flavipennella*—and one semi-concealed species—*Carcina quercana* (Fab.)—and geometrids were the most common family of free-living caterpillars (Supplementary File S3).

#### 3.2. Predictors of Caterpillar Abundance, Parasitism, Simpson Diversity, and Functional Traits

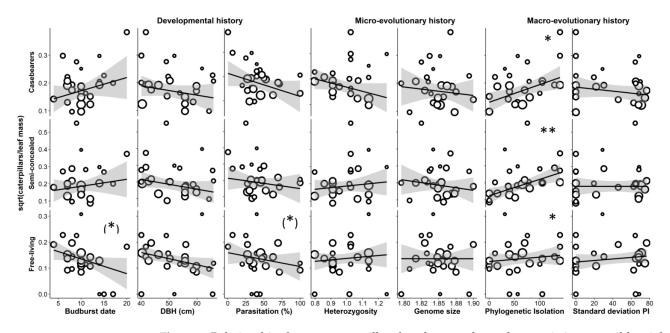
We explored how insect community parameters were affected by tree phenotypic and genetic traits and neighbourhood characteristics (Figure 1). In each case, the model

Insects 2022, 13, 367 8 of 20

comparison based on AICc did not yield a clearly favoured model (Supplementary File S2): the difference in AICc between the top model and the tenth best-fitting model did not exceed 3.3 (Table 1). Therefore, it was warranted to take into account the frequency of occurrence of predictors in the ten best-fitting models, rather than to focus only on the top model. Caterpillar abundance was mainly affected by the phylogenetic neighbourhood of the tree (all major guilds), and by parasitism rate (all three common species and Geometridae; Table 1). The effect of phylogenetic isolation was always positive: more phylogenetically isolated trees tended to have higher caterpillar abundance (Figure 2). On trees with higher parasitism rates, we tended to find lower abundances of co-dominant species (Table 1, Figure 3). Since this effect remained when reconstructing abundances before mortality due to parasitism (based on overall parasitism rates per tree; Supplementary File S2), this is unlikely to be an artefact. No interaction between phylogenetic isolation and other predictors was selected in the top models.

On trees that were sampled later during the 16-day sampling period, we tended to find far fewer free-living caterpillars, but the timing of sampling hardly affected the number of casebearers and semi-concealed caterpillars (Table 1). Budburst date and tree size had no significant effects on caterpillar abundance (Table 1).

Casebearers were less abundant on trees with higher individual heterozygosity (eight out of ten models including the top model; Table 1, Figure 2). One common casebearer species, *C. lutipennella*, appeared to respond to genetic divergence (the results of the Mantel test using raw abundance was significant, but not on residuals of the top model; Table 1). Individual heterozygosity did not have significant effects on the abundance of semi-concealed and freeliving caterpillars. Genome size did not predict any of the dependent variables considered.



**Figure 2.** Relationships between caterpillar abundance and tree characteristics per guild weighted by leaf mass. The characteristics of focal trees are ordered by the time scale at which each process plays out. Data derived from larger samples are depicted with larger circles. Relationships that were significant in OLS regressions are indicated with (\*) p < 0.1, \* p < 0.05, \*\* p < 0.01 and grey bands depict standard error. Spearman correlation coefficients are given in Supplementary File S2, Table S2.1, and results of multiple regression analyses are summarized in Table 1.

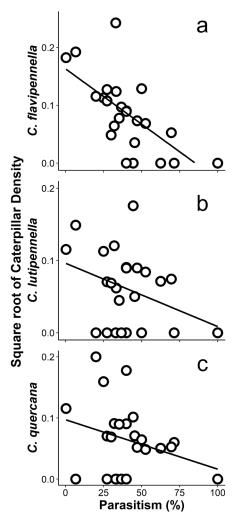
Insects **2022**, 13, 367 9 of 20

**Table 1.** Summary of results for caterpillar abundances, parasitism rate, Simpson diversity, and functional traits. The models used data from 25 trees, except for Simpson diversity and insect traits, where two trees were excluded due to a lack of reared adults, and for Mantel tests, one tree was excluded due to a lack of genetic data. The number of models for which each predictor was selected out of the ten best-fitting models is given for each dependent variable. The direction of the effect is indicated with a plus or minus sign if it is consistent among models and not part of an interaction term. Predictors that were included in the top model are surrounded by black lines, with. p < 0.1, \* p < 0.05, \*\* p < 0.01, and \*\*\* p < 0.001. The delta range denotes the difference in AICc between the top model and the tenth best-fitting model (Supplementary File S2). p-values from Mantel tests between genetic divergence and similarity in caterpillar abundance are given to the right, where 'Raw' is based on the raw abundance data, and 'Residuals' on the residuals of top models. p = 1.5 p = 1.5

Number of Linear Models out of Top 10 with:																			Mantel Tes	ts
Main Effect:									Interactions with PI							Range	<i>p</i> -Values			
Dependent Variable	n	Cluster	Day	BB	DBH	Par	IH	Fcyt	PI	sdPI	Day	BB	Diam	Par	IH	Fcyt	sdPI	Delta	Raw	Residuals
All caterpillars	612	1	3-	0	1-	4	0	1+	10+ **	1-	0	0	0	2-	0	0	0	2.8	0.400	0.541
Casebearers	214	3	2-	0	0	9-	8-	0	10 *	1-	0	0	0	8-	5+	0	0	3.3	0.153	0.094
C. flavipennella	48	0	1-	3-	1-	10- ***	3-	1-	4	0	0	0	0	0	2+	0	0	2.7	0.212	0.230
C. lutipennella	37	10	1-	5+	1-	7- ***	2-	2-	1+	0	0	0	0	0	0	0	0	2.3	0.044 *	0.152
Semi-concealed	261	1	2-	1+	2+	1-	1+	1+	10+ **	1-	0	0	0	0	0	0	0	2.9	0.436	0.614
C. quercana	35	0	1+	3+	1-	5-	0	0	3+	1+	0	0	0	0	0	0	0	2.7	0.130	0.191
Free living	136	1	8-	1-	1+	1-	2+	1+	9+ *	0	0	0	0	0	0	0	0	3.1	0.469	0.462
Geometrids	57	3	3-	1-	4-	4-*	0	0	0	8+ *	0	0	0	0	0	0	0	1.7	0.278	0.379
Parasitism rates	126	2	1+	2-	6+		1+	1-	2-	9+*	0	0	0		0	0	1+	2.6	0.342	0.182
Simpson diversity	214	9	2+	1+	8 **	2+	9-*	2-	9 ***	4-	2-	0	8- ***	0	1+	2+	0	3.3	0.38	0.767
Wingspan	214	5	3-	1+	1-	1-	1+	0	1+	1+	0	0	0	0	0	0	0	2.4	0.377	0.411
P. Specialists	214	1	1-	1-	1-	4-	2+	1-	0	1+	0	0	0	0	0	0	0	2.1	0.196	0.271
P. Particular Spec.	214	4	2-	0	2-	1-	1-	2-	1-	0	0	0	0	0	0	0	0	2.4	0.619	0.529

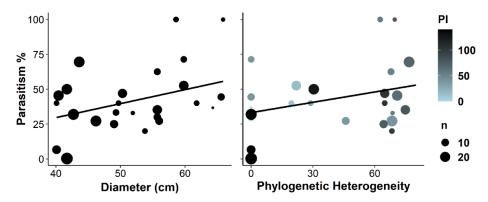
Insects **2022**, 13, 367 10 of 20

The parasitism rate was higher on larger trees, and lower in phylogenetically homogeneously distant neighbourhoods (Table 1, Figure 4). On large trees, the Simpson diversity of caterpillars was lower when they were more phylogenetically isolated, but there was no effect of phylogenetic isolation on smaller trees (Table 1, Figure 5). Simpson diversity was lower on trees with higher individual heterozygosity (Table 1), but this was only significant when the interaction between trunk diameter and phylogenetic isolation was included in the model (see also Figure 5). Therefore, this result is not robust albeit being significant in the top model (Supplementary File S2). The proportion of specialists tended to be lower when the parasitism rate was higher (Table 1). Community weighted average wingspan and the proportion of particular specialists were not significantly affected by any of the predictors (Table 1).

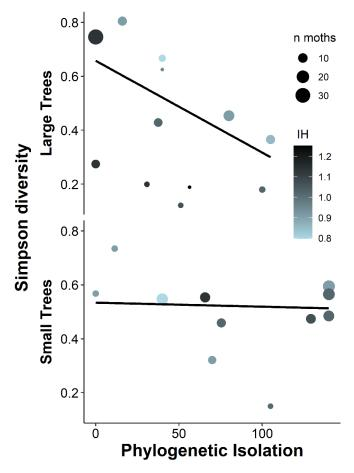


**Figure 3.** Relationships between the abundance of the three most common caterpillar species and overall parasitism on a tree., with (a) *Colephora flavipennella* OLS regression:  $R^2 = 49\%$ , p < 0.001, (b) *Colephora lutipennella*  $R^2 = 16\%$ , p = 0.051, (c) *Carcina quercana*  $R^2 = 11\%$ , p = 0.103. In multiple regression analyses, the abundance of both *Coleophora* species was significantly predicted by parasitism, and for *C. quercana*, parasitism was selected into the top model but was marginally significant (Table 1, Supplementary File S2). Since a given species may have been absent while parasitism rates were calculated for other species, there are points of zero abundance in these graphs.

Insects 2022, 13, 367 11 of 20



**Figure 4.** Relationships between caterpillar parasitism rate and trunk diameter, and phylogenetic heterogeneity of the neighbourhood (standard deviation of phylogenetic isolation). PI = phylogenetic isolation, n = sample size. In multiple regression analyses, trunk diameter and phylogenetic heterogeneity of the neighbourhood were included in the top model with trunk diameter being significant and phylogenetic heterogeneity marginally significant (Table 1, Supplementary File S2).



**Figure 5.** Simpson diversity of caterpillar communities based on larvae reared to adults and casebearer cases from small (DBH < 50 cm) and large (>50 cm) individual trees, illustrating the model with the lowest AICc value (Table 1). OLS Regression lines illustrate the interactive effects of phylogenetic isolation and tree size and use the number of identified moths (n moths) as weight. Both when using a large-small dichotomy and when using all continuous predictors, there is a significant interaction between diameter and phylogenetic isolation (Table 1). The additional effect of heterozygosity (IH, Table 1) is only significant if the interaction between DBH and phylogenetic isolation is accounted for. This probably reflects that for larger trees, points above the regression line tend to have lower heterozygosity than those below it. Note that the range of phylogenetic isolation is narrower for larger trees.

Insects **2022**, 13, 367 12 of 20

#### 3.3. Predictors of Caterpillar Community Composition

Caterpillar community composition (identified adults and casebearer cases) was mainly affected by sampling date (Table 2), reflecting that trees that were sampled later yielded lower numbers of free-living caterpillars, while semi-concealed caterpillars and casebearers remained at similar abundances (Table 1). Caterpillar community composition was also significantly predicted by the level of individual heterozygosity of the tree, and by both phylogenetic isolation and phylogenetic heterogeneity. Parasitism rate was a marginally significant predictor of caterpillar community composition (Table 2), probably reflecting that co-dominant species were more affected by parasitism than rarer species (Table 1).

**Table 2.** Results of PERMANOVA analysis of caterpillar communities on individual oak trees. SS = sum of squares, MS = mean squares, Day = sampling day, BB= date of 50% budburst, DBH = trunk diameter at breast height, Par = proportion of caterpillars parasitized, IH = standardized individual heterozygosity based on the mean observed heterozygosity, Fcyt = 2C nuclear DNA content (pg)), PI = phylogenetic isolation (ma), sdPI = phylogenetic heterogeneity (standard deviation of phylogenetic isolation). \* p < 0.05, \*\* p < 0.01.

	Day	BB	Diam	Par	IH	Fcyt	PI	sdPI	Residuals	Total
Df	1	1	1	1	1	1	1	1	16	24
SS	0.51	0.027	0.13	0.217	0.352	0.098	0.276	0.26	1.461	3.33
MS	0.51	0.027	0.129	0.217	0.352	0.098	0.276	0.26	0.091	1
Pseudo-F	5.584	0.292	1.418	2.374	3.856	1.073	3.026	2.844	0.439	
$\mathbb{R}^2$	0.15	0.01	0.04	0.07	0.11	0.03	0.08	0.08		
p	0.006 **	0.886	0.210	0.077	0.017 *	0.35	0.039 *	0.047 *		

#### 4. Discussion

To estimate the relative contribution of developmental, micro, and macroevolutionary processes to determining insect community parameters on individual trees, we sampled the caterpillar faunas of individual oak trees. In order of importance and robustness, our main findings are as follows. First, the dominant effect was that the presence of phylogenetically distant trees in the neighbourhood of a focal tree increased caterpillar abundance. Moreover, phylogenetic isolation and heterogeneity of the neighbourhood allowed us to predict the caterpillar community's composition reasonably. Furthermore, among larger trees, caterpillar communities tended to be less diverse when neighbouring trees were more distantly related. However, the effects of phylogenetic isolation on community composition and diversity were not accompanied by shifts in community averaged wingspan or the proportion of host-plant specialists. Second, the other consistent effect was that higher parasitism rates were associated with lower abundances of the most common caterpillar taxa. Third, we found that free-living caterpillars were only abundant for a short period after budburst, while the abundance of casebearers and semi-concealed caterpillars did not decline during the study period. Fourth, our data indicate that individual heterozygosity of trees affected caterpillar community composition as it reduced the abundance of casebearers. Fifth, caterpillar parasitism rates were higher on larger trees, and lower on those occurring in phylogenetically homogenously distant neighbourhoods. Sixth, we found no evidence that neighbourhood affected local adaptation. In total, 50% of caterpillars died without producing an adult moth or parasitoid, as is typical for this type of study [80]. Molecular methods could be used in future to evaluate the possible effects of parasitism on other causes of caterpillar death, but we have no reason to suspect that such bias would differ between trees. Our results should be substantiated by increasing the number of replicates, with multiple samplings within a season, and replicated across years and regions.

Insects **2022**, 13, 367 13 of 20

4.1. Why Was Caterpillar Abundance Higher on More Phylogenetically Isolated Trees, Opposite to Findings of Most Previous Studies?

The increase of caterpillar abundance that we found on more phylogenetically isolated trees is opposite to the decreases in insect herbivore abundance and leaf damage found in other studies [40,41], and commonly reported decreases in herbivory in more (phylogenetically) diverse vegetations [42,118,119]. However, our results are similar to those for oribatid mite faunas on oak branches [120], and predation by rodents on oak seeds [121]. One of the differences between earlier studies on tree herbivory and ours is that we worked on particularly old trees. Our trees were on average larger (average DBH 51.9 cm) than those used by Vialatte et al. ([40]; 29.7 cm) and Yguel et al. ([41]; 19.8 cm). Thus, we might speculate that different processes dominate at different stages of tree development (similar to [50]). At the seed level, concentration effects (predators and parasites concentrating on the few resources) appear to drive higher attack rates on seeds in more phylogenetically isolated neighbourhoods [121]. For intermediate-sized trees, the difficulty of reaching phylogenetically isolated trees appears to reduce insect abundance and diversity (Figure 1, arrow 4; [40]). On large trees, such effects on insect movements may then be reduced, and other mechanisms may dominate. At least four mechanisms may explain our finding of increased caterpillar abundance on more phylogenetically isolated tees. First, more phylogenetically isolated trees may have higher leaf quality [34,122], which attracts or supports higher insect abundance (Figure 1, arrow 3; [123]). Second, specialized insects may initially disperse randomly, and when they happen to reach a phylogenetically diverse neighbourhood, orient towards oaks, becoming concentrated on the few suitable trees (Figure 1, arrow 4; [120,124,125]). When these insects instead happen to reach a neighbourhood dominated by oaks, they will remain evenly distributed, and thus at low densities on individual trees. Third, insects may have a lower propensity to leave trees in a distantly related neighbourhood, even when these trees are being overexploited, because insects there have less information on nearby alternatives (Figure 1, arrow 4; [125,126]). As a result, isolated trees may, on average, have higher densities of herbivorous insects. Fourth, phylogenetic isolation may reduce parasitism (Figure 1, arrow 7; [51]) or predation pressure, allowing herbivorous insect populations to become larger (Figure 1, arrow 6). In our study, this trend was not significant (parasitism was only present in two out of ten best-fitting models; Table 1). Nevertheless, parasitism could play a role, because higher parasitism rates were associated with lower caterpillar abundances (Table 1) and parasitism rates tended to be high overall for those caterpillars that did not die of other causes (mean 43%).

## 4.2. How Could Neighbourhood Have Affected Community Composition?

Phylogenetic isolation of trees could have affected insect community composition by reducing the colonization rate of specialized species of herbivorous insects (Figure 1, arrow 4; [40]). However, we did not find a lower proportion of specialized individuals on more phylogenetically isolated trees. Phylogenetic isolation could also affect community composition if more widely dispersing species are more likely to colonize more phylogenetically isolated trees [40] or become concentrated on isolated trees [124]. Assuming that species with larger wings are better dispersers [106], we expected to find more individuals of species with larger wingspans on more phylogenetically isolated trees. However, we did not find an effect of phylogenetic isolation on the community weighted average wingspan. Thus, insect colonization and extinction on individual trees appears to be predominantly neutral. Perhaps moth dispersal in mixed forests is not strongly related to host-plant specialization and wingspan [127]. Alternatively, the mechanisms through which tree neighbourhood affects caterpillar community composition may be dominated by effects other than insect movements. In particular, traits of focal trees may be affected by their neighbourhood (Figure 1, arrow 3; [123]).

Insects **2022**, 13, 367 14 of 20

# 4.3. Why Is the Effect of Phylogenetic Isolation on Caterpillar Abundance Strong for Entire Caterpillar Guilds, but Not for the Dominant Species or Dominant Caterpillar Family?

That phylogenetic isolation increases general caterpillar abundance of, but not of the individual dominant species, suggests that phylogenetic isolation of trees increases the abundance of many rarer caterpillar species. This difference in responses to phylogenetic isolation of rare vs. common species may be due to differences in dispersal strategy. In particular, dominant species might have large resident populations on individual trees, while less abundant species more often disperse widely and then search for suitable hosts (known as 'in situ reproductive recruitment vs. immigration'; [128]). The resident populations will then not be affected by phylogenetic isolation, while widely dispersing species would often show concentration effects in phylogenetically diverse neighbourhoods [120,124].

#### 4.4. Why Did Only Casebearers Respond to Genetic Traits?

Casebearers had a lower abundance on trees with higher individual heterozygosity. We also found a correlation between genetic divergence and similarity in abundance in the casebearer C. lutipennella (Figure 1, arrow 2). Although genotype-phenotype (e.g., leaf quality) associations are often complex and difficult to disentangle, we speculate that casebearers may be particularly sensitive to increases in the diversity of leaf defences that may be caused by high levels of heterozygosity. This is only speculative because we do not know whether the level of heterozygosity we discovered represents a local or a genome-wide effect. Moreover, there are no data on whether the microsatellite markers are linked to any genes responsible for leaf traits that are essential to herbivores. The absence of significant relationships between heterozygosity and abundance of other guilds might reflect that under field conditions, any effect of genetic differences between trees is less important than effects of the environment [22–24]. This difference in response to heterozygosity between guilds is unexpected, because leaf miners (the casebearers in our study) are generally believed to be better at avoiding plant defences than external feeders [73]. However, successful manipulation of leaves might require particular combinations of host and leaf miner genes [59,129]. Perhaps no effects of genetic traits on the abundance or diversity of other herbivorous insects could be detected because insects have responded to host population structure by evolving lineages that are adapted to the various tree genotypes [59–61]. Alternatively, most herbivorous insects could be generalists with respect to the within-species lineages present in a vegetation. The effect of individual heterozygosity on Simpson diversity was not robust.

# 4.5. Why Is the Effect of Parasitism on Caterpillar Abundance Stronger for the Dominant Species Than for All Species Combined?

That parasitism decreases the abundance of common species but not others can be explained by functional responses to host density in parasitoids and by differences in dispersal strategies between dominant and rarer herbivore species. Since parasitoids usually concentrate their activity in patches with high host density [130–132], parasitoids can be expected to affect common caterpillar species more than rare ones. Furthermore, suppose that rarer herbivore species indeed disperse more widely than common species (as argued above). In that case, at a given tree and for a given caterpillar species, the parasitism rate during the previous year will have little effect on this year's abundance. In contrast, resident caterpillar populations would exhibit host-parasitoid population dynamics at the scale of individual trees, in case parasitoids also form resident populations. Across trees, only these resident populations would show a significant relationship between caterpillar abundance and parasitism.

## 4.6. Why Was Parasitism Rate High on Large Trees?

Parasitism rate was higher on larger trees, corroborating Klapwijk and Björkman ([133]; Figure 1, arrow 8). Perhaps larger trees are easier to find for parasitoids because they are more visually apparent, harbor a larger number of caterpillars, or emit stronger

Insects **2022**, 13, 367 15 of 20

chemical signals [44,134]. Larger trees could also support larger parasitoid populations with lower extinction risks [53,135], leading to higher parasitism rates. In addition, larger trees are likely to be older, increasing the probability of being colonized by parasitoid species that are capable of using this particular host tree and its particular herbivores. Overall, parasitoids appeared to play an important role in determining the abundances of caterpillar species among trees. Similarly, other natural enemies may have been important in determining caterpillar communities on our study trees [55].

## 4.7. Why Does the Abundance of Free-Living Caterpillars Rapidly Decrease over Time?

We found that later sampling dates yielded fewer free-living caterpillars, while other guilds were not affected by the sampling date. Spring caterpillars typically perform best on soft buds and very young leaves that may be less defended than older leaves [1,2]. Such food may allow high growth rates and thus a short development time. Free-living caterpillars are especially selected to develop fast to avoid predation, while semi-concealed caterpillars tend to experience lower daily predation rates [79] and can thus tolerate slower development. Such differences in growth rate and dependence on young leaves between free-living and semi-concealed caterpillars could explain the rapid decrease in free-living caterpillar density, which was not observed in semi-concealed caterpillars. Casebearers do not figure in this discussion because their cases can remain on the leaves when they are parasitized or have pupated.

#### 5. Conclusions

Albeit only correlative, our results suggest that leaf development across days decreases free-living caterpillar abundance; tree growth across decades increases parasitism of herbivores; heterozygosity in genetic characters evolved across millennia decreases casebearer abundance; high phylogenetic distance of oaks from their neighbours over millions of years increases the abundance of entire caterpillar guilds, decreases herbivore diversity, and reduces parasitism when neighbours are consistently distantly related; and parasitism in turn decreases the abundance of dominant caterpillar species. Our results further suggest that these relationships are driven by local trophic interactions selecting for particular herbivore species rather than by random movements among trees. This mosaic of processes playing out on very different scales might help to maintain the enigmatic diversity of insects on trees. Notably, the increase in caterpillar abundance in distantly related neighbourhoods would disfavour oaks in phylogenetically diverse stands, contrary to results of most previous studies [40–42,118]. Therefore, the consequences of growing amongst distantly related tree species may depend on factors such as geographic region and tree age.

**Supplementary Materials:** The following supporting information can be downloaded at: https://www.mdpi.com/article/10.3390/insects13040367/s1, Supplementary File S1: Population genetics (spatial genetic structure and diversity) and genome size of oaks in the study area; Supplementary File S2: Results of regression models; Supplementary File S3: Tree traits and caterpillar communities.

**Author Contributions:** The study was designed by F.M., U.W., A.P. and E.B. F.M. and U.W. performed field data collection and insect rearing; U.W. and E.B. identified the insects. Ł.P. performed genome size measurements of oaks. IM conducted microsatellite genotyping, population genetic, and genome size data analyses, and wrote Supplementary File S1. F.M. analysed the data and wrote the first draft of the MS and Supplementary Files S2 and S3. A.P., I.M. and U.W. contributed to the writing of the manuscript and discussed the results. All co-authors approved the MS, except Ł.P., who sadly passed away before the study was completed.

**Funding:** The research and APC was funded by grant No. 2018/29/B/NZ8/00112 to FM from the National Science Centre (NCN, Poland).

**Institutional Review Board Statement:** Not Applicable.

**Informed Consent Statement:** Not Applicable.

Insects 2022, 13, 367 16 of 20

**Data Availability Statement:** The data presented in this study and not included in the appendices are available on request from the corresponding author.

**Acknowledgments:** Fieldwork was carried out with kind permission of the Forestry Experimental Station in Murowana Goślina (Poznan University of Life Sciences). Microsatellite fragment analysis by capillary electrophoresis was performed by the Molecular Biology Techniques Laboratory (Faculty of Biology, Adam Mickiewicz University in Poznań). We are grateful to Joanna Ziomek and Urszula Eichert-Nowak for their help with searching for caterpillars. We are grateful for the insightful comments and suggestions of the reviewers.

**Conflicts of Interest:** The authors declare no conflict of interest.

#### References

- 1. Feeny, P.P. Effect of oak leaf tannins on larval growth of the winter moth *Operophtera brumata*. *J. Insect Physiol.* **1968**, 14, 805–817. [CrossRef]
- 2. Forkner, R.E.; Marquis, R.J.; Lill, J.T. Feeny revisited: Condensed tannins as anti-herbivore defences in leaf-chewing herbivore communities of *Quercus*. *Ecol. Entomol.* **2004**, 29, 174–187. [CrossRef]
- 3. Turčáni, M.; Patočka, J.; Kulfan, M. How do lepidopteran seasonal guilds differ on some oaks (*Quercus* spp.)—A case study. *J. For. Sci.* 2009, 55, 578–590. [CrossRef]
- 4. Seifert, C.L.; Jorge, L.R.; Volf, M.; Wagner, D.L.; Lamarre, G.P.A.; Miller, S.E.; Gonzalez-Akre, E.; Anderson-Teixeira, K.J.; Novotný, V. Seasonality affects specialisation of a temperate forest herbivore community. *Oikos* **2021**, *130*, 1450–1461. [CrossRef]
- 5. Crawley, M.; Akhteruzzaman, M. Individual variation in the phenology of oak trees and its consequences for herbivorous insects. *Funct. Ecol.* **1988**, *2*, 409–415. [CrossRef]
- 6. Eliason, E.A.; Potter, D.A. Budburst phenology, plant vigor, and host genotype effects on the leaf-galling generation of *Callirhytis cornigera* (Hymenoptera: Cynipidae) on pin oak. *Env. Entomol.* **2000**, *29*, 1199–1207. [CrossRef]
- 7. Chen, Z.; Clancy, K.M.; Kolb, T.E. Variation in budburst phenology of Douglas-fir related to western spruce budworm (Lepidoptera: Tortricidae) fitness. *J. Econ. Entomol.* **2003**, *96*, 377–387. [CrossRef]
- 8. Barker, H.L.; Holeski, L.M.; Lindroth, R.L. Genotypic variation in plant traits shapes herbivorous insect and ant communities on a foundation tree species. *PLoS ONE* **2018**, *13*, e0200954. [CrossRef]
- 9. Ekholm, A.; Tack, A.J.; Pulkkinen, P.; Roslin, T. Host plant phenology, insect outbreaks and herbivore communities—The importance of timing. *J. Anim. Ecol.* **2020**, *89*, 829–841. [CrossRef]
- 10. Faticov, M.; Ekholm, A.; Roslin, T.; Tack, A.J.M. Climate and host genotype jointly shape tree phenology, disease levels and insect attacks. *Oikos* **2019**, 129, 391–401. [CrossRef]
- 11. Hunter, M.D. A variable insect-plant interaction: The relationship between tree budburst phenology and population levels of insect herbivores among trees. *Ecol. Entomol.* **1992**, *17*, 91–95. [CrossRef]
- 12. Sthultz, C.M.; Gehring, C.A.; Whitham, T.G. Deadly combination of genes and drought: Increased mortality of herbivore-resistant trees in a foundation species. *Glob. Change Biol.* **2009**, *15*, 1949–1961. [CrossRef]
- 13. Pihain, M.; Gerhold, P.; Ducousso, A.; Prinzing, A. Evolutionary response to coexistence with close relatives: Increased resistance against specialist herbivores without cost for climatic-stress resistance. *Ecol. Lett.* **2019**, 22, 1285–1296. [CrossRef] [PubMed]
- 14. Bertić, M.; Schroeder, H.; Kersten, B.; Fladung, M.; Orgel, F.; Buegger, F.; Schnitzler, J.-P.; Ghirardo, A. European oak chemical diversity–from ecotypes to herbivore resistance. *New Phytol.* **2021**, 232, 818–834. [CrossRef] [PubMed]
- 15. Wimp, G.M.; Martinsen, G.D.; Floate, K.D.; Bangert, R.K.; Whitham, T.G. Plant genetic determinants of arthropod community structure and diversity. *Evolution* **2005**, *59*, 61–69. [CrossRef]
- 16. Bangert, R.; Turek, R.; Rehill, B.; Wimp, G.; Schweitzer, J.; Allan, G.J.; Bailey, J.; Martinsen, G.; Keim, P.; Lindroth, R. A genetic similarity rule determines arthropod community structure. *Mol. Ecol.* **2006**, *15*, 1379–1391. [CrossRef]
- 17. Whitham, T.G.; Bailey, J.K.; Schweitzer, J.A.; Shuster, S.M.; Bangert, R.K.; LeRoy, C.J.; Lonsdorf, E.V.; Allan, G.J.; DiFazio, S.P.; Potts, B.M.; et al. A framework for community and ecosystem genetics: From genes to ecosystems. *Nat. Rev. Genet.* **2006**, *7*, 510–523. [CrossRef]
- 18. Tack, A.J.; Roslin, T. The relative importance of host-plant genetic diversity in structuring the associated herbivore community. *Ecology* **2011**, 92, 1594–1604. [CrossRef]
- 19. Pohjanmies, T.; Tack, A.J.M.; Pulkkinen, P.; Elshibli, S.; Vakkari, P.; Roslin, T. Genetic diversity and connectivity shape herbivore load within an oak population at its range limit. *Ecosphere* **2015**, *6*, 1–11. [CrossRef]
- 20. Barker, H.L.; Riehl, J.F.; Bernhardsson, C.; Rubert-Nason, K.F.; Holeski, L.M.; Ingvarsson, P.K.; Lindroth, R.L. Linking plant genes to insect communities: Identifying the genetic bases of plant traits and community composition. *Mol. Ecol.* **2019**, *28*, 4404–4421. [CrossRef]
- 21. Eisenring, M.; Unsicker, S.B.; Lindroth, R.L.; Barton, K. Spatial, genetic and biotic factors shape within-crown leaf trait variation and herbivore performance in a foundation tree species. *Funct. Ecol.* **2020**, *35*, 54–66. [CrossRef]
- 22. Tack, A.J.M.; Johnson, M.T.J.; Roslin, T. Sizing up community genetics: It's a matter of scale. Oikos 2012, 121, 481–488. [CrossRef]

Insects **2022**, 13, 367 17 of 20

23. Gossner, M.M.; Brandle, M.; Brandl, R.; Bail, J.; Muller, J.; Opgenoorth, L. Where is the extended phenotype in the wild? The community composition of arthropods on mature oak trees does not depend on the oak genotype. *PLoS ONE* **2015**, *10*, e0115733. [CrossRef] [PubMed]

- 24. Field, E.; Schönrogge, K.; Barsoum, N.; Hector, A.; Gibbs, M. Individual tree traits shape insect and disease damage on oak in a climate-matching tree diversity experiment. *Ecol. Evol.* **2019**, *9*, 8524–8540. [CrossRef] [PubMed]
- 25. Pearse, I.S.; Baty, J.H. The predictability of traits and ecological interactions on 17 different crosses of hybrid oaks. *Oecologia* **2012**, 169, 489–497. [CrossRef] [PubMed]
- 26. Mopper, S.; Mitton, J.B.; Whitham, T.G.; Cobb, N.S.; Christensen, K.M. Genetic differentiation and heterozygosity in pinyon pine associated with resistance to herbivory and environmental stress. *Evolution* **1991**, *45*, 989–999. [CrossRef]
- 27. Walker, F.M.; Durben, R.; Shuster, S.M.; Lindroth, R.L.; Whitham, T.G. Heterozygous trees rebound the fastest after felling by beavers to positively affect arthropod community diversity. *Forests* **2021**, *12*, 694. [CrossRef]
- 28. Šmarda, P.; Bureš, P. Understanding intraspecific variation in genome size in plants. Preslia 2010, 82, 41–61.
- Dzialuk, A.; Chybicki, I.; Welc, M.; Śliwińska, E.; Burczyk, J. Presence of triploids among oak species. Ann. Bot. 2007, 99, 959–964.
  [CrossRef]
- 30. Zoldoš, V.; Papeš, D.; Brown, S.; Panaud, O.; Siljak-Yakovlev, S. Genome size and base composition of seven *Quercus* species: Inter-and intra-population variation. *Genome* **1998**, *41*, 162–168. [CrossRef]
- 31. Guignard, M.S.; Crawley, M.J.; Kovalenko, D.; Nichols, R.A.; Trimmer, M.; Leitch, A.R.; Leitch, I.J. Interactions between plant genome size, nutrients and herbivory by rabbits, molluscs and insects on a temperate grassland. *Proc. Biol. Sci.* 2019, 286, 20182619. [CrossRef] [PubMed]
- 32. Meyerson, L.A.; Cronin, J.T.; Bhattarai, G.P.; Brix, H.; Lambertini, C.; Lučanová, M.; Rinehart, S.; Suda, J.; Pyšek, P. Do ploidy level and nuclear genome size and latitude of origin modify the expression of *Phragmites australis* traits and interactions with herbivores? *Biol. Invasions* **2016**, *18*, 2531–2549. [CrossRef]
- 33. Kunstler, G.; Lavergne, S.; Courbaud, B.; Thuiller, W.; Vieilledent, G.; Zimmermann, N.E.; Kattge, J.; Coomes, D.A. Competitive interactions between forest trees are driven by species' trait hierarchy, not phylogenetic or functional similarity: Implications for forest community assembly. *Ecol. Lett.* **2012**, *15*, 831–840. [CrossRef] [PubMed]
- 34. Pretzsch, H.; Schütze, G.; Uhl, E. Resistance of European tree species to drought stress in mixed versus pure forests: Evidence of stress release by inter-specific facilitation. *Plant Biol.* **2013**, *15*, 483–495. [CrossRef]
- 35. Correia, A.; Galla, A.; Nunes, A.; Pereira, J. Ecological interactions between cork oak (*Quercus suber L.*) and stone pine (*Pinus pinea L.*): Results from a pot experiment. *Forests* **2018**, *9*, 534. [CrossRef]
- 36. Fernandez, C.; Monnier, Y.; Santonja, M.; Gallet, C.; Weston, L.A.; Prévosto, B.; Saunier, A.; Baldy, V.; Bousquet-Mélou, A. The impact of competition and allelopathy on the trade-off between plant defense and growth in two contrasting tree species. *Front. Plant Sci.* 2016, 7, 594. [CrossRef]
- 37. Sykes, M.T.; Prentice, I.C.; Cramer, W. A bioclimatic model for the potential distributions of north European tree species under present and future climates. *J. Biogeogr.* **1996**, 23, 203–233.
- 38. Seifert, C.L.; Volf, M.; Jorge, L.R.; Abe, T.; Carscallen, G.; Drozd, P.; Kumar, R.; Lamarre, G.P.; Libra, M.; Losada, M.E. Plant phylogeny drives arboreal caterpillar assemblages across the Holarctic. *Ecol. Evol.* **2020**, *10*, 14137–14151. [CrossRef]
- 39. Brändle, M.; Brandl, R. Is the composition of phytophagous insects and parasitic fungi among trees predictable? *Oikos* **2006**, *113*, 296–304. [CrossRef]
- 40. Vialatte, A.; Bailey, R.I.; Vasseur, C.; Matocq, A.; Gossner, M.M.; Everhart, D.; Vitrac, X.; Belhadj, A.; Ernoult, A.; Prinzing, A. Phylogenetic isolation of host trees affects assembly of local Heteroptera communities. *Proc. R. Soc. B Biol. Sci.* **2010**, 277, 2227–2236. [CrossRef]
- 41. Yguel, B.; Bailey, R.; Tosh, N.D.; Vialatte, A.; Vasseur, C.; Vitrac, X.; Jean, F.; Prinzing, A. Phytophagy on phylogenetically isolated trees: Why hosts should escape their relatives. *Ecol. Lett.* **2011**, *14*, 1117–1124. [CrossRef] [PubMed]
- 42. Grandez-Rios, J.M.; Lima Bergamini, L.; Santos de Araujo, W.; Villalobos, F.; Almeida-Neto, M. The effect of host-plant phylogenetic isolation on species richness, composition and specialization of insect herbivores: A comparison between native and exotic hosts. *PLoS ONE* **2015**, *10*, e0138031. [CrossRef] [PubMed]
- 43. Whittaker, R.J.; Triantis, K.A.; Ladle, R.J. A general dynamic theory of oceanic island biogeography. *J. Biogeogr.* **2008**, *35*, 977–994. [CrossRef]
- 44. Feeny, P. Plant apparency and chemical defense. In *Biochemical Interaction between Plants and Insects*; Springer: Berlin/Heidelberg, Germany, 1976; pp. 1–40.
- 45. Castagneyrol, B.; Giffard, B.; Péré, C.; Jactel, H.; Sipes, S. Plant apparency, an overlooked driver of associational resistance to insect herbivory. *J. Ecol.* **2013**, *101*, 418–429. [CrossRef]
- 46. Campos, R.I.; Vasconcelos, H.L.; Ribeiro, S.P.; Neves, F.S.; Soares, J.P. Relationship between tree size and insect assemblages associated with *Anadenanthera macrocarpa*. *Ecography* **2006**, 29, 442–450. [CrossRef]
- 47. Barker, H.L.; Holeski, L.M.; Lindroth, R.L.; Koricheva, J. Independent and interactive effects of plant genotype and environment on plant traits and insect herbivore performance: A meta-analysis with Salicaceae. *Funct. Ecol.* **2018**, *33*, 422–435. [CrossRef]
- 48. Barr, A.E.; van Dijk, L.J.A.; Hylander, K.; Tack, A.J.M. Local habitat factors and spatial connectivity jointly shape an urban insect community. *Landsc. Urban Plan.* **2021**, 214, 104177. [CrossRef]

Insects **2022**, 13, 367 18 of 20

49. Ghirardo, A.; Heller, W.; Fladung, M.; Schnitzler, J.P.; Schroeder, H. Function of defensive volatiles in pedunculate oak (*Quercus robur*) is tricked by the moth *Tortrix viridana*. *Plant Cell Environ*. **2012**, 35, 2192–2207. [CrossRef]

- 50. Castagneyrol, B.; Kozlov, M.V.; Poeydebat, C.; Toïgo, M.; Jactel, H. Associational resistance to a pest insect fades with time. *J. Pest Sci.* **2020**, *93*, 427–437. [CrossRef]
- 51. Yguel, B.; Bailey, R.I.; Villemant, C.; Brault, A.; Jactel, H.; Prinzing, A. Insect herbivores should follow plants escaping their relatives. *Oecologia* **2014**, *176*, 521–532. [CrossRef]
- 52. Perfecto, I.; Vet, L.E.M. Effect of a nonhost plant on the location behavior of two parasitoids: The tritrophic system of *Cotesia* spp. (Hymenoptera: Braconidae), Pieris rapae (Lepidoptera: Pieridae), and Brassica oleraceae. *Environ. Entomol.* **2003**, 32, 163–174. [CrossRef]
- 53. Cronin, J.T. Host-parasitoid extinction and colonization in a fragmented prairie landscape. *Oecologia* **2004**, *139*, 503–514. [CrossRef] [PubMed]
- 54. Janzen, D.H. Herbivores and the number of tree species in tropical forests. Am. Nat. 1970, 104, 501–528. [CrossRef]
- 55. Forkner, R.E.; Hunter, M.D. What goes up must come down? Nutrient addition and predation pressure on oak herbivores. *Ecology* **2000**, *81*, 1588–1600. [CrossRef]
- 56. Hunter, M.D.; Price, P.W. Playing chutes and ladders: Heterogeneity and the relative roles of bottom-up and top-down forces in natural communities. *Ecology* **1992**, *73*, 724–732.
- 57. Du Merle, P. Phenological resistance of oaks to the green oak leafroller, *Tortrix viridana* (Lepidoptera: Tortricidae). In *Mechanisms of Woody Plant Defenses against Insects*; Springer: Berlin/Heidelberg, Germany, 1988; pp. 215–226.
- 58. Van Dongen, S.; Backeljau, T.; Matthysen, E.; Dhondt, A.A. Synchronization of hatching date with budburst of individual host trees (*Quercus robur*) in the winter moth (*Operophtera brumata*) and its fitness consequences. *J. Anim. Ecol.* 1997, 66, 113–121. [CrossRef]
- 59. Mopper, S.; Stiling, P.; Landau, K.; Simberloff, D.; Van Zandt, P. Spatiotemporal variation in leafminer population structure and adaptation to individual oak trees. *Ecology* **2000**, *81*, 1577–1587. [CrossRef]
- Zandt, P.A.V.; Mopper, S. A meta-analysis of adaptive deme formation in phytophagous insect populations. Am. Nat. 1998, 152, 595–604. [CrossRef]
- 61. Schroeder, H.; Degen, B. Genetic structure of the green oak leaf roller (*Tortrix viridana* L.) and one of its hosts, *Quercus robur* L. *For. Ecol. Manag.* **2008**, 256, 1270–1279. [CrossRef]
- 62. Serra, G.; Maestrale, G.B.; Tore, S.; Casula, S.; Baratti, M. Host plant budburst and male-biased dispersal affect the genetic structure of the green oak leaf roller moth, *Tortrix viridana* (Lepidoptera: Tortricidae). *Biol. J. Linn. Soc.* **2019**, *127*, 56–74. [CrossRef]
- 63. Edmunds, G.F.; Alstad, D.N. Coevolution in insect herbivores and conifers: Scale insects adapt to intraspecific variation in pine defenses with a differentiated deme on each tree. *Science* **1978**, *199*, 941–945. [CrossRef] [PubMed]
- 64. Gandon, S.; Michalakis, Y. Local adaptation, evolutionary potential and host–parasite coevolution: Interactions between migration, mutation, population size and generation time. *J. Evol. Biol.* **2002**, *15*, 451–462. [CrossRef]
- 65. Jensen, J.D.; Bachtrog, D. Characterizing the influence of effective population size on the rate of adaptation: Gillespie's Darwin domain. *Genome Biol. Evol.* **2011**, *3*, 687–701. [CrossRef] [PubMed]
- 66. Tack, A.J.; Roslin, T. Overrun by the neighbors: Landscape context affects strength and sign of local adaptation. *Ecology* **2010**, *91*, 2253–2260. [CrossRef]
- 67. Lester, S.E.; Ruttenberg, B.I.; Gaines, S.D.; Kinlan, B.P. The relationship between dispersal ability and geographic range size. *Ecol. Lett.* **2007**, *10*, 745–758. [CrossRef]
- 68. Richardson, J.L.; Urban, M.C.; Bolnick, D.I.; Skelly, D.K. Microgeographic adaptation and the spatial scale of evolution. *Trends Ecol. Evol.* **2014**, *29*, 165–176. [CrossRef]
- 69. Van Dongen, S.; Backeljau, T.; Matthysen, E.; Dhondt, A. Genetic population structure of the winter moth (*Operophtera brumata* L.)(Lepidoptera, Geometridae) in a fragmented landscape. *Heredity* **1998**, *80*, 92–100. [CrossRef]
- 70. Schneider, I. Untersuchungen zur überwachung des Eichenwicklers, *Tortrix viridana* L.(Lepid., Tortricidae), mit seinem Pheromon. *Z. Für Angew. Entomol.* **1984**, *98*, 474–483. [CrossRef]
- 71. Gutzwiller, F.; Dedeine, F.; Kaiser, W.; Giron, D.; Lopez-Vaamonde, C. Correlation between the green-island phenotype and *Wolbachia* infections during the evolutionary diversification of Gracillariidae leaf-mining moths. *Ecol. Evol.* **2015**, *5*, 4049–4062. [CrossRef]
- 72. Cornell, H. Endophage-ectophage ratios and plant defense. Evol. Ecol. 1989, 3, 64-76. [CrossRef]
- 73. Connor, E.F.; Taverner, M.P. The evolution and adaptive significance of the leaf-mining habit. Oikos 1997, 79, 6–25. [CrossRef]
- 74. Hering, E. *Biology of Leaf Miners*; W. Junk: The Hague, The Netherlands, 1951.
- 75. Novotny, V.; Miller, S.E.; Baje, L.; Balagawi, S.; Basset, Y.; Cizek, L.; Craft, K.J.; Dem, F.; Drew, R.A.; Hulcr, J.; et al. Guild-specific patterns of species richness and host specialization in plant-herbivore food webs from a tropical forest. *J. Anim. Ecol.* **2010**, 79, 1193–1203. [CrossRef] [PubMed]
- 76. Cornell, H.V.; Hawkins, B.A. Survival patterns and mortality sources of herbivorous insects: Some demographic trends. *Am. Nat.* **1995**, *145*, 563–593. [CrossRef]
- 77. Hawkins, B.A.; Cornell, H.V.; Hochberg, M.E. Predators, parasitoids, and pathogens as mortality agents in phytophagous insect populations. *Ecology* **1997**, *78*, 2145–2152. [CrossRef]

Insects 2022, 13, 367 19 of 20

78. Connahs, H.; Aiello, A.; Van Bael, S.; Rodríguez-Castañeda, G. Caterpillar abundance and parasitism in a seasonally dry versus wet tropical forest of Panama. *J. Trop. Ecol.* **2011**, 27, 51–58. [CrossRef]

- 79. Tvardikova, K.; Novotny, V. Predation on exposed and leaf-rolling artificial caterpillars in tropical forests of Papua New Guinea. *J. Trop. Ecol.* **2012**, *28*, 331–341. [CrossRef]
- 80. Hrcek, J.; Miller, S.E.; Whitfield, J.B.; Shima, H.; Novotny, V. Parasitism rate, parasitoid community composition and host specificity on exposed and semi-concealed caterpillars from a tropical rainforest. *Oecologia* **2013**, *173*, 521–532. [CrossRef]
- 81. Yguel, B.; Courty, P.-E.; Jactel, H.; Pan, X.; Butenschoen, O.; Murray, P.J.; Prinzing, A. Mycorrhizae support oaks growing in a phylogenetically distant neighbourhood. *Soil Biol. Biochem.* **2014**, *78*, 204–212. [CrossRef]
- 82. Perot, T.; Balandier, P.; Couteau, C.; Delpierre, N.; Jean, F.; Perret, S.; Korboulewsky, N. Budburst date of *Quercus petraea* is delayed in mixed stands with *Pinus sylvestris*. *Agric*. *For*. *Meteorol*. **2021**, *300*, 108326. [CrossRef]
- 83. Castagneyrol, B.; Jactel, H.; Vacher, C.; Brockerhoff, E.G.; Koricheva, J. Effects of plant phylogenetic diversity on herbivory depend on herbivore specialization. *J. Appl. Ecol.* **2014**, *51*, 134–141. [CrossRef]
- 84. Bacilieri, R.; Ducousso, A.; Petit, R.J.; Kremer, A. Mating system and asymmetric hybridization in a mixed stand of European oaks. *Evolution* **1996**, *50*, 900–908. [CrossRef] [PubMed]
- 85. Southwood, T. The number of species of insect associated with various trees. J. Anim. Ecol. 1961, 30, 1-8. [CrossRef]
- 86. Brändle, M.; Brandl, R. Species richness of insects and mites on trees: Expanding Southwood. *J. Anim. Ecol.* **2001**, 70, 491–504. [CrossRef]
- 87. Lang, T.; Abadie, P.; Léger, V.; Decourcelle, T.; Frigerio, J.-M.; Burban, C.; Bodénès, C.; Guichoux, E.; Le Provost, G.; Robin, C. High-quality SNPs from genic regions highlight introgression patterns among European white oaks (*Quercus petraea* and *Q. robur*). bioRxiv 2021, 388447. [CrossRef]
- 88. Chybicki, I.; Burczyk, J. Realized gene flow within mixed stands of *Quercus robur* L. and *Q. petraea* (Matt.) L. revealed at the stage of naturally established seedling. *Mol. Ecol.* **2010**, *19*, 2137–2151. [CrossRef] [PubMed]
- 89. Petit, R.J.; Wagner, D.B.; Kremer, A. Ribosomal DNA and chloroplast DNA polymorphisms in a mixed stand of *Quercus robur* and *Q. petraea. Ann. Des Sci. For.* **1993**, *50*, 41–47. [CrossRef]
- 90. Forest Data Bank. Forests on Maps. Available online: https://www.bdl.lasy.gov.pl/portal/mapy-en (accessed on 1 October 2018).
- 91. Magallon, S.; Crane, P.R.; Herendeen, P.S. Phylogenetic pattern, diversity, and diversification of eudicots. *Ann. Mo. Bot. Gard.* **1999**, *86*, 297–372. [CrossRef]
- 92. Manos, P.S.; Doyle, J.J.; Nixon, K.C. Phylogeny, biogeography, and processes of molecular differentiation in *Quercus* subgenus *Quercus* (Fagaceae). *Mol. Phylogenetics Evol.* **1999**, 12, 333–349. [CrossRef]
- 93. Wikström, N.; Savolainen, V.; Chase, M.W. Evolution of the angiosperms: Calibrating the family tree. *Proc. R. Soc. Lond. Ser. B Biol. Sci.* **2001**, 268, 2211–2220. [CrossRef]
- 94. APG. An update of the Angiosperm Phylogeny Group classification for the orders and families of flowering plants: APG II. *Bot. J. Linn. Soc.* **2003**, *141*, 399–436. [CrossRef]
- 95. Poinar, G., Jr.; Chambers, K.L.; Buckley, R. Eoëpigynia burmensis gen. and sp. nov., an Early Cretaceous eudicot flower (Angiospermae) in Burmese amber. J. Bot. Res. Inst. Tex. 2007, 1, 91–96.
- 96. Gossner, M.M.; Chao, A.; Bailey, R.I.; Prinzing, A. Native fauna on exotic trees: Phylogenetic conservatism and geographic contingency in two lineages of phytophages on two lineages of trees. *Am. Nat.* **2009**, *173*, 599–614. [CrossRef] [PubMed]
- 97. Corff, J.; Marquis, R. Difference between understory and canopy in herbivore community composition and leaf quantity for two oak species in Missouri. *Ecol. Entomol.* **2001**, 24, 46–58. [CrossRef]
- 98. Youngentob, K.N.; Zdenek, C.; Gorsel, E.; Anderson, B. A simple and effective method to collect leaves and seeds from tall trees. *Methods Ecol. Evol.* **2016**, *7*, 1119–1123. [CrossRef]
- 99. Razowski, J. Zwójkówki–Tortricidae. Wstęp oraz podrodziny Tortricinae i Sparganothinae. In *Klucze do Oznaczania Owadów Polski*; Motyle—Lepidoptera Zeszyt 41b; PWN: Warszawa, Poland, 1969; p. 27.
- 100. Slamka, F. Die Zünslerartigen (Pyraloidea) Mitteleuropas; F. Slamka: Bratislava, Slovakia, 1997.
- 101. Nowacki, J. The Noctuids (Lepidoptera, Noctuidae) of Central Europe; F. Slamka: Bratislava, Slovakia, 1998.
- 102. Lepiforum, e.V. Bestimmungshilfe für die in Europa Nachgewiesenen Schmetterlingsarten. Available online: https://www.lepiforum.org (accessed on 20 November 2020).
- 103. Razowski, J. Motyle (Lepidoptera) Polski. Część XVI—Coleophoridae. In *Monografie Fauny Polski*; PWN: Warszawa, Poland; Kraków, Poland, 1990; Volume 18.
- 104. Ellis, W.N. Plant Parasites of Europe. Available online: https://bladmineerders.nl/ (accessed on 20 November 2020).
- 105. Jenkins, D.G.; Brescacin, C.R.; Duxbury, C.V.; Elliott, J.A.; Evans, J.A.; Grablow, K.R.; Hillegass, M.; Lyon, B.N.; Metzger, G.A.; Olandese, M.L. Does size matter for dispersal distance? *Glob. Ecol. Biogeogr.* **2007**, *16*, 415–425. [CrossRef]
- 106. Stevens, V.M.; Whitmee, S.; Le Galliard, J.F.; Clobert, J.; Bohning-Gaese, K.; Bonte, D.; Brandle, M.; Matthias Dehling, D.; Hof, C.; Trochet, A.; et al. A comparative analysis of dispersal syndromes in terrestrial and semi-terrestrial animals. *Ecol. Lett.* **2014**, *17*, 1039–1052. [CrossRef] [PubMed]
- 107. Ellers, J.; Van Alphen, J.J.; Sevenster, J.G. A field study of size–fitness relationships in the parasitoid *Asobara tabida*. *J. Anim. Ecol.* **1998**, *67*, 318–324. [CrossRef]
- 108. De Prins, J.; Steeman, C. Catalogue of the Lepidoptera of Belgium. Available online: https://projects.biodiversity.be/lepidoptera/(accessed on 20 November 2020).

Insects **2022**, 13, 367 20 of 20

- 109. Jonko, K. Lepidoptera Mundi. Available online: https://lepidoptera.eu/start/pl (accessed on 20 November 2020).
- 110. Bates, D.; Mächler, M.; Bolker, B.; Walker, S. lme4: Linear Mixed-Effects Models Using Eigen and S4. R Package Version 1.1–7. 2014. 2015. Available online: https://cran.r-project.org/web/packages/lme4/index.html (accessed on 20 June 2021).
- 111. R Core Team. R: A Language and Environment for Statistical Computing; R Foundation for Statistical Computing: Vienna, Austria, 2021.
- 112. Oksanen, J.; Kindt, R.; Legendre, P.; O'Hara, B.; Stevens, M.H.H.; Oksanen, M.J.; Suggests, M. The vegan package. *Community Ecol. Package* **2007**, *10*, 719.
- 113. Mantel, N. The detection of disease clustering and a generalized regression approach. Cancer Res. 1967, 27, 209-220.
- 114. Barton, K. MuMIn, Multi-Model Inference. Available online: https://CRAN.R-project.org/package=MuMIn (accessed on 20 June 2021).
- 115. Dray, S.; Dufour, A.-B. The ade4 package: Implementing the duality diagram for ecologists. J. Stat. Softw. 2007, 22, 1–20. [CrossRef]
- 116. Oksanen, J. Vegan: An Introduction to Ordination. Available online: http://cran.r-project.org/web/packages/vegan/vignettes/introvegan.pdf (accessed on 20 June 2021).
- 117. Anderson, M.J. A new method for non-parametric multivariate analysis of variance. Austral Ecol. 2001, 26, 32–46. [CrossRef]
- 118. Jactel, H.; Moreira, X.; Castagneyrol, B. Tree diversity and forest resistance to insect pests: Patterns, mechanisms, and prospects. *Annu. Rev. Entomol.* **2021**, *66*, 277–296. [CrossRef] [PubMed]
- 119. Alalouni, U.; Brandl, R.; Auge, H.; Schädler, M. Does insect herbivory on oak depend on the diversity of tree stands? *Basic Appl. Ecol.* **2014**, *15*, 685–692. [CrossRef]
- 120. Hidasi-Neto, J.; Bailey, R.I.; Vasseur, C.; Woas, S.; Ulrich, W.; Jambon, O.; Santos, A.M.C.; Cianciaruso, M.V.; Prinzing, A. A forest canopy as a living archipelago: Why phylogenetic isolation may increase and age decrease diversity. *J. Biogeogr.* **2019**, *46*, 158–169. [CrossRef]
- 121. Deniau, M.; Pihain, M.; Béchade, B.; Jung, V.; Brunellière, M.; Gouesbet, V.; Prinzing, A. Seeds and seedlings of oaks suffer from mammals and molluscs close to phylogenetically isolated, old adults. *Ann. Bot.* **2021**, *127*, 787–798. [CrossRef]
- 122. Moore, R.; Francis, B. Factors influencing herbivory by insects on oak trees in pure stands and paired mixtures. *J. Appl. Ecol.* **1991**, 8, 305–317. [CrossRef]
- 123. Castagneyrol, B.; Bonal, D.; Damien, M.; Jactel, H.; Meredieu, C.; Muiruri, E.W.; Barbaro, L. Bottom-up and top-down effects of tree species diversity on leaf insect herbivory. *Ecol. Evol.* **2017**, *7*, 3520–3531. [CrossRef]
- 124. Haynes, K.J.; Cronin, J.T. Matrix composition affects the spatial ecology of a prairie planthopper. *Ecology* **2003**, *84*, 2856–2866. [CrossRef]
- 125. Haynes, K.J.; Diekötter, T.; Crist, T.O. Resource complementation and the response of an insect herbivore to habitat area and fragmentation. *Oecologia* **2007**, *153*, 511–520. [CrossRef]
- 126. Charnov, E.L. Optimal foraging, the marginal value theorem. Theor. Popul. Biol. 1976, 9, 129–136. [CrossRef]
- 127. Asplen, M.K. Dispersal strategies in terrestrial insects. Curr. Opin. Insect Sci. 2018, 27, 16–20. [CrossRef] [PubMed]
- 128. Connor, E.F.; Faeth, S.H.; Simberloff, D. Leafminers on oak: The role of immigration and in situ reproductive recruitment. *Ecology* 1983, 64, 191–204. [CrossRef]
- 129. Bruce, T.J. Interplay between insects and plants: Dynamic and complex interactions that have coevolved over millions of years but act in milliseconds. *J. Exp. Bot.* **2015**, *66*, 455–465. [CrossRef] [PubMed]
- 130. Morrison, G.; Strong, D.R., Jr. Spatial variations in host density and the intensity of parasitism: Some empirical examples. *Environ. Entomol.* **1980**, *9*, 149–152. [CrossRef]
- 131. Veldtman, R.; McGeoch, M.A. Spatially explicit analyses unveil density dependence. *Proc. R. Soc. Lond. Ser. B Biol. Sci.* **2004**, 271, 2439–2444. [CrossRef]
- 132. Fernández-arhex, V.; Corley, J.C. The functional response of parasitoids and its implications for biological control. *Biocontrol Sci. Technol.* **2003**, *13*, 403–413. [CrossRef]
- 133. Klapwijk, M.J.; Björkman, C. Mixed forests to mitigate risk of insect outbreaks. Scand. J. For. Res. 2018, 33, 772-780. [CrossRef]
- 134. Vinson, S.B. Host selection by insect parasitoids. Annu. Rev. Entomol. 1976, 21, 109-133. [CrossRef]
- 135. Nieminen, M. Migration of moth species in a network of small islands. Oecologia 1996, 108, 643-651. [CrossRef]