



Article Efficacy Evaluation of Oregano Essential Oil Mixed with Bacillus thuringiensis israelensis and Diflubenzuron against Culex pipiens and Aedes albopictus in Road Drains of Italy

Athanasios Giatropoulos ¹, Romeo Bellini ², Dionysios T. Pavlopoulos ³, George Balatsos ¹, Vasileios Karras ¹, Fotis Mourafetis ¹, Dimitrios P. Papachristos ¹, Filitsa Karamaouna ¹, Marco Carrieri ², Rodolfo Veronesi ², Serkos A. Haroutounian ^{3,*} and Antonios Michaelakis ^{1,*}

- ¹ Benaki Phytopathological Institute, 8 Stefanou Delta Street, Kifissia, 14561 Athens, Greece
- ² Centro Agricoltura Ambiente "G. Nicoli", Via Sant'Agata 835, 40014 Crevalcore, Italy
- ³ Faculty of Animal Sciences, Agricultural University of Athens, Iera Odos 75, 11855 Athens, Greece
- * Correspondence: sehar@aua.gr (S.A.H.); a.michaelakis@bpi.gr (A.M.); Tel.: +30-21-0529-4247 (S.A.H.); +30-21-0818-0248 (A.M.)

Simple Summary: The continuous use of synthetic insecticides against mosquitoes has led to resistance problems, while the use of bio-insecticides may face limitations in their actual use in the field. Alternatively, binary mixtures of botanicals with conventional synthetic or bio-insecticides have been proven, primarily on the laboratory scale, to be potential eco-friendly mosquito larvicides. In the current study, we investigated in the field the joint action of a carvacrol rich oregano Essential Oil (EO) with two conventional insecticides, namely, the insect growth regulator diflubenzuron and the bio-insecticide *Bacillus thuringiensis israelensis* (*B.t.i.*), in road drains of Crevalcore city, Italy, against *Culex pipiens* and *Aedes albopictus*. The results showed that the application of mixtures of EO with diflubenzuron or *B.t.i.* provided sufficient control of immature mosquito population for a 2–3 week period. These findings suggest the potential of mixing carvacrol-rich EO with diflubenzuron and *B.t.i.* as an efficient eco-friendly alternative to single insecticide applications in road drains against *Cx. pipiens* and *Ae. albopictus* larvae.

Abstract: Mosquito management programs in the urban environment of Italian cities mainly rely on larval control with conventional insecticides, primarily targeting the road drains that constitute the principal mosquito breeding sites encountered in public. The repeated utilization of synthetic insecticides may have adverse effects on non-targets and lead to resistance development issues, while the performance of biopesticides encounters limitations in field use. Botanical insecticides as single larval control agents or in binary mixtures with conventional insecticides have been extensively studied in the laboratory as an effective and eco-friendly alternative mosquito control method with promising results. The study herein concerns the investigation, for the first time under realistic conditions in the field, of the joint action of a carvacrol-rich oregano Essential Oil (EO) with two conventional insecticides, namely, the insect growth regulator diflubenzuron and the bio-insecticide Bacillus thuringiensis israelensis (B.t.i.), in road drains in Crevalcore city, Italy, against Culex pipiens and Aedes albopictus. According to the obtained results, the application of both plain EO and its mixtures with diflubenzuron and B.t.i. exerted very high efficacy in terms of immature mosquito population reduction over a two-week period. Three weeks after treatment, the performance of the oil and its mixtures diminished but remained high, while the addition of diflubenzuron potentiated the persistent action of the oil against *Cx. pipiens*. These findings are indicative of the potential of mixing carvacrol-rich EO with diflubenzuron and B.t.i. as an efficient eco-friendly alternative to mono-insecticide applications in road drains against Cx. pipiens and Ae. albopictus larvae.

Keywords: mosquito larval control; insecticides mixtures; essential oil; oregano oil; carvacrol; diflubenzuron; *Bacillus thuringiensis israelensis*



Citation: Giatropoulos, A.; Bellini, R.; Pavlopoulos, D.T.; Balatsos, G.; Karras, V.; Mourafetis, F.; Papachristos, D.P.; Karamaouna, F.; Carrieri, M.; Veronesi, R.; et al. Efficacy Evaluation of Oregano Essential Oil Mixed with *Bacillus thuringiensis israelensis* and Diflubenzuron against *Culex pipiens* and *Aedes albopictus* in Road Drains of Italy. *Insects* 2022, *13*, 977. https:// doi.org/10.3390/insects13110977

Academic Editor: Barbara Conti

Received: 9 September 2022 Accepted: 22 October 2022 Published: 25 October 2022

Publisher's Note: MDPI stays neutral with regard to jurisdictional claims in published maps and institutional affiliations.



Copyright: © 2022 by the authors. Licensee MDPI, Basel, Switzerland. This article is an open access article distributed under the terms and conditions of the Creative Commons Attribution (CC BY) license (https:// creativecommons.org/licenses/by/ 4.0/).

1. Introduction

Mosquitoes constitute the most important group of medically important insects, and represent a considerable threat to human and animal health due to their ability to transmit a broad variety of viruses and other pathogens [1]. Aedes albopictus (Skuse 1894), widely known as the Asian tiger mosquito, is the most invasive mosquito species in the world and a field vector of dirofilarial heartworms and numerous viruses such as Chikungunya, Dengue, and Zika [2]. Following its first detection in Albania in 1979 [3], Ae. albopictus has been introduced and established in many European countries, mainly those of the Mediterranean basin and eastern Black Sea [4]. After its first introduction into Italy in 1990, today Ae. *albopictus* is widespread in every region of the country [5], and was conceivably involved in the large Chikungunya outbreaks of 2007 and 2017 [6] as well as the first autochthonous dengue outbreak of Italy in 2020 [7]. In addition, the common house mosquito Culex pipiens (Linnaeus 1758) is a complex species native to Europe and the principal vector of West Nile virus (WNV) infection outbreaks [8,9]. Europe experienced its first large-scale epidemic of WNV in 1996 in Romania; subsequently, several new cases of the disease in humans have been reported from southern and southeastern European countries [10]. In Italy, Cx. pipiens is ubiquitously distributed throughout the country [11] and has caused several seasonal WNV outbreaks, which have been recorded almost annually since 2008 [12].

Among the different mosquito control strategies, larval control by targeting the aquatic immatures constrained in water bodies has proven the most effective, proactive, target-specific, and safe approach [13,14]. The role of mosquito larval control for the prevention and control of WNV infection outbreaks is considered as part of an Integrated Vector Management (IVM) program to keep adult mosquito populations at density levels below those posing a public health risk [8]. In this respect, larvicidal applications in catch basins or road drains have been proposed as standard control measures in public areas in the context of practical management plans against *Ae. albopictus* in Europe [6]. Road drains constitute highly suitable sites for mosquito larvae growth, as they contain water along with many urban human byproducts that greatly pollute the respective micro-environments [6]. According to Guzzetta et al. [15], routine larviciding of public catch basins in European cities with temperate climates can limit the risk of autochthonous transmission as well as the size of potential epidemics caused by *Ae. albopictus*.

In Europe, larval control with conventional synthetic or bio-insecticides has long been used and is currently preferred as the primary mosquito control tool in mosquito management programs [16,17]. Currently, larviciding relies on a limited number of approved active substances for mosquito control in the European market under the EU Regulation 528/2012, i.e., the microbial insecticides *Bacillus thuringiensis* subsp. *israelensis* and *Bacillus sphaericus*, juvenile hormone mimics *s*-methoprene and pyriproxyfen, and chitin synthesis inhibitor diflubenzuron [18,19]. In Italy, larvicide treatment of road drains has resulted in the strong inhibition of adult emergence of *Ae. albopictus* and *Cx. pipiens* in diflubenzuron-treated catch basins [20]. Additionally, several diflubenzuron-based formulations have exerted high efficacy and good insecticide persistence against *Ae. albopictus* and *Cx. pipiens* in the Italian road drain system [21]. Finally, in the terms of an integrated pest control strategy against the tiger mosquito in Northern Italy, the utilization of *Bacillus thuringiensis israelensis* (*B.t.i*) and *Bacillus sphaericus* granules [22] for larvicidal treatments in both public and private catch basins has effectively reduced *Ae. albopictus* populations.

It must be noted, however, that continuous utilization of synthetic chemical insecticides may result in the development of resistance in mosquitoes [23,24]. In this respect, high levels of resistance of *Cx. pipiens* to diflubenzuron and focal distribution of diflubenzuron resistance mutations in *Cx. pipiens* have already been reported in Northern Italy [25,26]. On the other hand, it is well established that plant-derived products, e.g., essential oils (EOs), are less prone to inducing resistance compared to synthetic insecticides, as they contain a large number of active ingredients with multiple mechanisms of action on insects [27,28]. Thus, a constantly growing number of botanical EOs and plant extracts have been tested in various laboratories against mosquito larvae, showing their high efficacy through various

modes of action [29,30]. Carvacrol and carvacrol-containing EOs derived from Lamiaceae plant species such as *Origanum* spp. have been reported to display significant larvicidal effects in laboratory bioassays against *Ae. albopictus* and *Cx. pipiens* [31–33].

Laboratory scale experiments have revealed several binary mixtures composed of botanical and synthetic insecticides or biopesticides that display promising activities as a result of synergistic or additive toxic effects against mosquito larvae [34–38]. The utilization of these binary systems comprises an eco-friendly strategy for the control of mosquito larvae that may increase overall efficacy, minimize the possibility of resistance development, and lead to lower risk for non-targets and humans by enabling dose reduction [36,39]. Although the larvicidal properties of EOs against mosquitoes have been widely explored in laboratory conditions [27,29], there is a lack of potency evaluation in field trials, which may be attributed to the light and heat instability of phytochemicals compared to synthetic insecticides [18,39].

In a two-week field trial implemented during the summer of 2018 in catch basins of the urban area of Crevalcore (Northern Italy), which constitute common mosquito breeding sites, both crude and emulsified carvacrol-rich oregano oils (*Origanum vulgare* ssp. *hirtum*) proved to be efficient larvicidal agents against *Cx. pipiens* and *Ae. albopictus* [40]. As a follow up, we report herein the results of a complementary field study performed in the summer of 2019 in the road drains of the same urban area of Crevalcore, Italy, with the aim of assessing the effectiveness of carvacrol-rich crude oregano EO as a mixture with diflubenzuron and *B.t.i.* against *Ae. albopictus* and *Cx. pipiens* populations. The study focused on the impact of diflubezuron and *B.t.i.* on the performance of oregano EO.

2. Materials and Methods

2.1. Chemicals Tested

EO of oregano (*Origanum vulgare* var. *hirtum*, Lamiaceae) originated from Kilkis prefecture of Greece. and was kindly donated by Ecopharm Hellas SA. According to its chemical analysis [40], carvacrol constituted the oil's prevailing component (75.1%). Diflubenzuron liquid suspension concentrate (SC) formulation (DU-DIM 15 SC, 15% w/v) was provided by Arysta LifeScience. Liquid suspension concentrate (SC) formulation of *Bacillus thuringiensis* subsp. *israelensis* (*B.t.i.*) Serotype H14, Strain AM65-52 (Vectobac 12AS, 11.61% content of a.s.) was purchased from Sumitomo Chemical Agro Europe SAS.

2.2. Experimental Setup

The field trial was implemented in the urban area of Crevalcore, Italy, for three weeks, from the 4th to the 25th of July 2019. The application of crude carvacrol-rich oregano EO and the applied doses were determined on the basis of our previous results [40]. The first step of the trial involved the random selection of 29 road drains (dimensions 40×40 cm) colonized by mosquito larvae/pupae. The presence of at least one mature larva or pupa per water sample dipper was sufficient to consider the drain as colonized by mosquito larvae/pupae. The drains were closed hydraulic systems maintaining highly polluted water with suspended and floating materials. Then, seven drains were treated with 10 mL of oregano EO per drain, six with 10 mL oregano EO + 0.35 mL diflubenzuron liquid SC formulation (diluted in 30 mL of water) per drain (EO+DFB), and six with 10 mL oregano EO + 0.3 mL SC formulation of *B.t.i.* (diluted in 30 mL of water) per drain (EO+*B.t.i.*), with ten were left untreated as a control. The diflubenzuron-based formulation was applied at the recommended dose on the label for closed hydraulic systems. The applied dose of *B.t.i.* formulation was ten times higher than the average dose recommended on the label for open polluted water bodies due to the highly polluted water in closed hydraulic systems. The experimental road drains were sampled using a standard dipper of 0.5 lt capacity by collecting two water samples, waiting 2 min between the two samples. The collected mosquito larvae and pupae were transferred to the laboratory for the determination of age category, i.e., 1st–2nd instar larvae, 3rd–4th instar larvae and pupae, and their species. Mosquito samplings were performed just before the treatment (day 0, pre-treatment) and

every week at 7, 14, and 21 days post-treatment. The water depth and temperature were measured for each drain and each sampling time point, along with the meteorological data (temperature, precipitation) during the trial period, which were recorded from a weather station located 1.7 Km from the study area (Sant' Agata Bolognese weather station).

2.3. Data Analysis

The efficacy evaluation of the larvicidal treatments (EO, EO+DFB, EO+*B.t.i.*) in road drains against mosquitoes was determined through assessment of immature mosquito population reduction (%). This was calculated for each sampling day using Mulla's formula [41], which allows the determination of natural changes in mosquito populations for both treated and untreated sites:

% Population reduction = $100 - [(C1/T1) \times (T2/C2)] \times 100$

In the above formula, C1 is the mean number of mosquitoes per drain at the control site pre-treatment; C2 is the mean number of mosquitoes per drain at the control site post-treatment, T1 is the number of mosquitoes in each drain at the treatment site pre-treatment, and T2 is the number of mosquitoes in each drain at the treatment site post-treatment.

The mean (corrected) % of immature population reduction (+/– SEM) in each mosquito species and the total per drain were calculated. Data regarding the rate of population reduction at each sampling time point post treatment were analyzed with the non-parametric Kruskal–Wallis test (k samples) at $\alpha = 0.05$. The SPSS 21.0 statistical package was used for data analysis.

3. Results and Discussion

During the field trials, the immature mosquito population in the experimental drains was dominated by larvae of all stages (L1–L4), whereas a small number of pupae were detected (Figures 1 and 2); hence, the population composition was appropriate for the evaluation of larvicide treatments effects for the EO of oregano and its mixtures with diflubenzuron and *B.t.i.* targeting the larval mosquito stage. All experimental drains contained water throughout the field study, with a mean water depth of 17.6 cm (\pm 0.6) and a mean water temperature inside the drains of 26.5 (\pm 0.3) °C. Collected mosquito species belonged to *Cx. pipiens* and *Ae. albopictus*, as reported by Evergetis et al. [40] in mosquito samplings from catch basins treated with the same EO in the same area one year earlier in 2018. According to Figures 1 and 2, *Cx. pipiens* was more abundant compared to *Ae. albopictus*. It must be noted, however, that both species were present in the untreated control of road drains at each sampling time point throughout the pre- and post- treatment trial using the larvicidal agents.

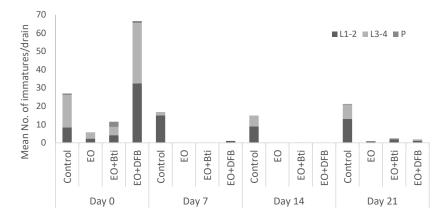


Figure 1. Immature mosquito population (1st–2nd and 3rd–4th instar larvae and pupae) of *Cx. pipiens* pre-treatment (Day 0) and post-treatment (Days 7, 14, and 21) with oregano essential oil (EO), oregano essential oil + diflubenzuron (EO+DFB), and oregano essential oil + *B.t.i.* (EO+*B.t.i.*) in road drains in Crevalcore, Italy, during July 2019.

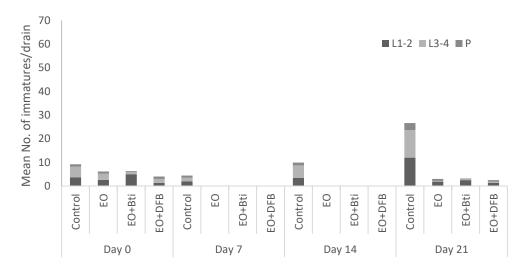


Figure 2. Immature mosquito population (1st–2nd and 3rd–4th instar larvae and pupae) of *Ae. albopictus* pre-treatment (Day 0) and post-treatment (Days 7, 14, and 21) with oregano essential oil (EO), oregano essential oil + diflubenzuron (EO+DFB), and oregano essential oil + *B.t.i.* (EO+*B.t.i.*) in road drains in Crevalcore, Italy, during July 2019.

From 4 July (treatment day 0) until 25 July when the trial was ended (after three weeks, on day 21), the mean air temperature was 20.3–26.8 °C; five rainfall events occurred, registering 2.5 to 36 mm rain (Figure 3).

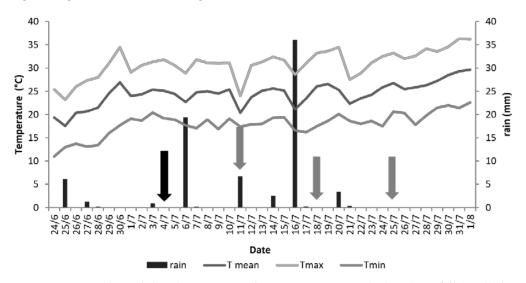


Figure 3. Meteorological data (min, max, and mean Temperature (°C) and rainfall (mm)) during the field study (4–25 July 2019) in Crevalcore, Italy. Data were obtained from the closest weather station, located 1.7 Km from the study area (Sant' Agata Bolognese weather station). The black arrow indicates Day 0 (treatment day); grey arrows indicate Days 7, 14, and 21 post-treatment.

The application of the EO and its mixtures with both insecticides exerted very high efficacy against *Cx. pipiens* and *Ae. albopictus* for 7 and 14 days post-treatment, displaying a 97.4–100% population reduction (Table 1). The results reported herein reveal the two-week strong persistent action of larvicidal treatments in road drains with carvacrolrich EO against immatures of *Cx. pipiens* and *Ae. albopictus*, as previously reported by Evergetis et al. [40]. The performance of EO and EO+*B.t.i.* against *Cx. pipiens*, as well as of all tested applications against *Ae. albopictus* in three weeks period was relatively lower although still high, providing a 72.4–83.1% reduction of mosquito population. On the contrary, the efficacy of the EO mixture with diflubenzuron against *Cx. pipiens* maintained very high (96.5%) population reduction for three weeks after treatment, indicating a higher

persistence capacity over the entire period of testing compared to the application of plain EO. This result can be explained by the chitin synthesis inhibitory activity of diflubenzuron.

Table 1. Mean % of immature population reduction (corrected using Mulla's formula) (+/ - SEM) of *Cx. pipiens* and *Ae. albopictus* at 7, 14, and 21 days post-treatment with oregano essential oil (EO), oregano essential oil + diflubenzuron (EO+DFB), and oregano essential oil + *B.t.i.* (EO+*B.t.i.*) in road drains in Crevalcore, Italy, during July 2019.

Time	Product -	Cx. pipiens			Ae. albopictus			Total			
		Ν	Mean%	SEM	p Value	Mean %	SEM	p Value	Mean %	SEM	p Value
Day 7	EO	7	100.0	0.0	0.102	100.0	0.0	1.000	100.0	0.0	0.102
	EO+ <i>B</i> . <i>t</i> . <i>i</i> .	6	100.0	0.0		100.0	0.0		100.0	0.0	
	EO+DFB	6	97.6	2.0		100.0	0.0		97.6	2.0	
Day 14	EO	7	100.0	0.0	0.338	100.0	0.0	1.000	100.0	0.0	0.338
	EO+B.t.i.	6	97.4	2.6		100.0	0.0		98.6	1.4	
	EO+DFB	6	100.0	0.0		100.0	0.0		100.0	0.0	
Day 21	EO	7	81.0	15.6	0.933	83.1	5.8	0.806	75.4	9.4	0.143
	EO+B.t.i.	6	72.4	18.8		82.7	9.5		76.0	11.6	
	EO+DFB	6	96.5	2.2		78.4	13.2		95.4	2.8	

For p > 0.05, no significant differences in population reduction rate between applications were identified for each sampling day post treatment using the non-parametric Kruskal–Wallis test (K samples).

Residual action comprises an important element for larvicidal treatments in control programs against mosquito larvae, as long-lasting treatments can potentially reduce the cost of larvicidal field applications, resistance development, and impacts on non-target organisms [17]. In this respect, efficacy in terms of the population reduction of the larvicidal applications with the EO, EO+B.t.i., and EO+DFB did not differ significantly during the post-treatment weekly samplings for either mosquito species (Table 1). Nevertheless, non-significant statistical differences between applications observed in certain cases may be attributed to the high variability in mosquito populations between the experimental road drains (replicates); the latter constitutes a study limitation due to the fact that the trial was conducted under realistic environmental conditions in the field against wild mosquito populations. In this respect, the population reduction in each treatment plot (EO, EO+B.t.i., EO+DFB) at each sampling day was corrected by Mulla's formula [41] considering mosquito population in the untreated control plot before and after treatment.

Our field trial findings show that crude carvacrol-rich oregano EO works efficiently under field conditions against mosquito larvae either alone or as a mixture with both authorized insecticides, a biopesticide (B.t.i.) and an insect growth regulator (diflubenzuron). Because EOs contain a mixture of active components capable of acting on insects at different target sites or with different modes of action, they are less prone to leading to resistance compared to synthetic insecticides [24,28,42,43], which represents a potential advantage of using oregano EO in mixtures with synthetic insecticides. The combined application of oregano EO with *B.t.i.* may be useful in cases where the activity of *B.t.i.* is affected by biological or environmental factors, such as reduced feeding activity of last instar larvae [44] and/or reduced availability of toxins to mosquitoes in polluted waters due to increased toxin adsorption by suspended organic matter particles [45,46]. From the perspective of developing novel products for mosquito larval control with multiple mechanisms of action to improve overall bioactivity and avoid resistance induction, it may be noted that apart from the direct toxic effect on larvae, the application of oregano EO in the breeding sites may exert a repellent activity on the egg-laying females, as has been determined in the field trial of Evergetis et al. [40]. On the other hand, the concomitant use of conventional insecticides with EO may mitigate possible drawbacks of the single oil application, such as the relatively high cost of production, significant variation in biological action due to variable composition, and quick evaporation in aqueous environments, which may reduce the residual activity [29,47,48].

Overall, the study herein provides experimental evidence of the capacity of carvacrolrich oregano EO for efficient application as a mixture with diflubenzuron or *B.t.i.* in road drains against *Ae. albopictus* and *Cx. pipiens,* resulting in immature population reduction for a 2–3 week period. Although the ability of botanicals to synergize with synthetic insecticides and biological control agents against mosquito larvae has been studied on the laboratory scale, field studies investigating their performance under actual conditions are particularly scarce. Considering the relatively higher cost of botanical insecticides and the limitations involved with their actual application, this integrated use of botanicals with other synthetic or bio- insecticides could prove an economically viable option for both the pesticide industry and users.

Author Contributions: Conceptualization, R.B., D.P.P., S.A.H. and A.M.; Data curation, A.G., D.T.P., G.B., V.K., F.M., F.K., M.C. and R.V.; Formal analysis, A.G., D.P.P. and M.C.; Funding acquisition, R.B., D.P.P., S.A.H. and A.M.; Methodology, A.G., R.B., D.T.P., G.B., V.K., F.M., F.K., M.C., R.V., S.A.H. and A.M.; Project administration, R.B., S.A.H. and A.M.; Resources, R.B., D.P.P., S.A.H. and A.M.; Supervision, R.B., S.A.H. and A.M.; Writing—original draft, A.G., S.A.H. and A.M.; Writing—review and editing, A.G., R.B., D.P.P., F.K., S.A.H. and A.M. All authors have read and agreed to the published version of the manuscript.

Funding: This study was supported by the LIFE CONOPS (LIFE12 ENV/GR/000466) project cofunded by the European Commission and the participating Organizations in the framework of a LIFE + Environment Policy and Governance project (www.conops.gr, accessed on 1 October 2022). The funders had no role in study design, data collection and analysis, decision to publish and manuscript preparation.

Data Availability Statement: All relevant data are within the paper.

Conflicts of Interest: The authors declare no conflict of interest. The funders had no role in the design of the study; in the collection, analyses, or interpretation of data; in the writing of the manuscript; or in the decision to publish the results.

References

- 1. Becker, N.; Petric, D.; Zgomba, M.; Boase, C.; Madon, M.; Dahl, C.; Kaiser, A. *Mosquitoes and Their Control*, 2nd ed.; Springer: Berlin/Heidelberg, Germany, 2010; 577p.
- 2. Medlock, J.M.; Hansford, K.M.; Versteirt, V.; Cull, B.; Kampen, H.; Fontenille, D.; Hendrickx, G.; Zeller, H.; Bortel, W.V.; Schaffner, F. An entomological review of invasive mosquitoes in Europe. *Bull. Entomol. Res.* **2015**, *105*, 637–663. [CrossRef]
- 3. Adhami, J.; Reiter, P. Introduction and establishment of *Aedes (Stegomyia) albopictus* Skuse (Diptera: Culicidae) in Albania. *J. Am. Mosq. Control Assoc.* **1998**, *14*, 340–343.
- European Centre for Disease Prevention and Control (ECDC). Aedes albopictus—Current Known Distribution in Europe, August 2022. Available online: https://www.ecdc.europa.eu/en/publications-data/aedes-albopictus-current-known-distributionmarch-2021 (accessed on 9 August 2022).
- 5. Romiti, F.; Casini, R.; Magliano, A.; Ermenegildi, A.; De Liberato, C. *Aedes albopictus* abundance and phenology along an altitudinal gradient in *Lazio region* (central Italy). *Parasit. Vectors* **2022**, *15*, 92. [CrossRef]
- Bellini, R.; Michaelakis, A.; Petrić, D.; Schaffner, F.; Alten, B.; Angelini, P.; Aranda, C.; Becker, N.; Carrieri, M.; Di Luca, M.; et al. Practical management plan for invasive mosquito species in Europe: I. Asian tiger mosquito (*Aedes albopictus*). *Travel Med. Infect. Dis.* 2020, 35, 101691. [CrossRef]
- Barzon, L.; Gobbi, F.; Capelli, G.; Montarsi, F.; Martini, S.; Riccetti, S.; Sinigaglia, A.; Pacenti, M.; Pavan, G.; Rassu, M.; et al. Autochthonous dengue outbreak in Italy 2020: Clinical, virological and entomological findings. *J. Travel Med.* 2021, 28, 130. [CrossRef]
- 8. Bellini, R.; Zeller, H.; Van Bortel, W. A review of the vector management methods to prevent and control outbreaks of West Nile virus infection and the challenge for Europe. *Parasit. Vectors* **2014**, *7*, 323. [CrossRef]
- Rizzoli, A.; Bolzoni, L.; Chadwick, E.A.; Capelli, G.; Montarsi, F.; Grisenti, M.; de la Puente, J.M.; Muñoz, J.; Figuerola, J.; Soriguer, R.; et al. Understanding West Nile virus ecology in Europe: *Culex pipiens* host feeding preference in a hotspot of virus emergence. *Parasit. Vectors* 2015, *8*, 213. [CrossRef]
- García-Carrasco, J.M.; Muñoz, A.R.; Olivero, J.; Segura, M.; Real, R. Predicting the spatio-temporal spread of West Nile virus in Europe. PLoS Negl. Trop. Dis. 2021, 15, e0009022. [CrossRef]
- Di Luca, M.; Toma, L.; Boccolini, D.; Severini, F.; La Rosa, G.; Minelli, G.; Bongiorno, G.; Montarsi, F.; Arnoldi, D.; Capelli, G.; et al. Ecological Distribution and CQ11 Genetic Structure of *Culex pipiens* Complex (Diptera: Culicidae) in Italy. *PLoS ONE* 2016, 11, e0146476. [CrossRef]

- 12. Riccò, M.; Peruzzi, S.; Balzarini, F. Epidemiology of West Nile Virus infections in humans, Italy, 2012–2020: A summary of available evidences. *Trop. Med. Infect. Dis.* 2021, *6*, 61. [CrossRef]
- 13. Killeen, G.F.; Fillinger, U.; Knols, B.G. Advantages of larval control for African malaria vectors: Low mobility and behavioural responsiveness of immature mosquito stages allow high effective coverage. *Malar. J.* **2002**, *1*, 8. [CrossRef]
- 14. Rey, J.R.; Walton, W.E.; Wolfe, R.J.; Connelly, C.R.; O'Connell, S.M.; Berg, J.; Sakolsky-Hoopes, G.E.; Laderman, A.D. North American wetlands and mosquito control. *Int. J. Environ. Res. Public Health* **2012**, *9*, 4537–4605. [CrossRef]
- 15. Guzzetta, G.; Trentini, F.; Poletti, P.; Baldacchino, F.A.; Montarsi, F.; Capelli, G.; Rizzoli, A.; Rosà, R.; Merler, S.; Melegaro, A. Effectiveness and economic assessment of routine larviciding for prevention of chikungunya and dengue in temperate urban settings in Europe. *PLoS Negl. Trop. Dis.* **2017**, *11*, e0005918. [CrossRef]
- Benelli, G. Research in mosquito control: Current challenges for a brighter future. *Parasitol. Res.* 2015, 114, 2801–2805. [CrossRef]
 Zhou, G.; Lo, E.; Githeko, A.K.; Afrane, Y.A.; Yan, G. Long-lasting microbial larvicides for controlling insecticide resistant and
- outdoor transmitting vectors: A cost-effective supplement for malaria interventions. *Infect. Dis. Poverty* 2020, *9*, 162. [CrossRef]
 18. Baldacchino, F.; Caputo, B.; Chandre, F.; Drago, A.; della Torre, A.; Montarsi, F.; Rizzoli, A. Control methods against invasive Aedes mosquitoes in Europe: A review. *Pest Manag. Sci.* 2015, *71*, 1471–1485. [CrossRef]
- 19. European Chemicals Agency (ECHA). Available online: https://echa.europa.eu/el/information-on-chemicals/biocidal-products (accessed on 11 July 2022).
- 20. Caputo, B.; Ienco, A.; Manica, M.; Petrarca, V.; Rosà, R.; della Torre, A. New adhesive traps to monitor urban mosquitoes with a case study to assess the efficacy of insecticide control strategies in temperate areas. *Parasit. Vectors* **2015**, *8*, 134. [CrossRef]
- 21. Bellini, R.; Albieri, A.; Carrieri, M.; Colonna, R.; Donati, L.; Magnani, M.; Pilani, R.; Veronesi, R.; Chiot, G.; Lanza, N. Efficacy and lasting activity of four IGRs formulations against mosquitoes in catch basins of northern Italy. *Eur. Mosq. Bull.* **2009**, *27*, 33–46.
- 22. Baldacchino, F.; Bussola, F.; Arnoldi, D.; Marcantonio, M.; Montarsi, F.; Capelli, G.; Rosà, R.; Rizzoli, A. An integrated pest control strategy against the Asian tiger mosquito in northern Italy: A case study. *Pest Manag. Sci.* **2017**, *73*, 87–93. [CrossRef]
- 23. Nauen, R. Insecticide resistance in disease vectors of public health importance. Pest Manag. Sci. 2007, 63, 628–633. [CrossRef]
- Pichler, V.; Caputo, B.; Valadas, V.; Micocci, M.; Horvath, C.; Virgillito, C.; Akiner, M.; Balatsos, G.; Bender, C.; Besnard, G.; et al. Geographic distribution of the V1016G knockdown resistance mutation in *Aedes albopictus*: A warning bell for Europe. *Parasit. Vectors* 2022, 15, 280. [CrossRef]
- 25. Grigoraki, L.; Puggioli, A.; Mavridis, K.; Douris, V.; Montanari, M.; Bellini, R.; Vontas, J. Striking diflubenzuron resistance in *Culex pipiens*, the prime vector of West Nile Virus. *Sci. Rep.* **2017**, *7*, 11699. [CrossRef]
- Porretta, D.; Fotakis, E.A.; Mastrantonio, V.; Chaskopoulou, A.; Michaelakis, A.; Kioulos, I.; Weill, M.; Urbanelli, S.; Vontas, J.; Bellini, R. Focal distribution of diflubenzuron resistance mutations in *Culex pipiens* mosquitoes from Northern Italy. *Acta Trop.* 2019, 193, 106–112. [CrossRef]
- Piplani, M.; Bhagwat, D.P.; Singhvi, G.; Sankaranarayanan, M.; Balana-Fouce, R.; Vats, T.; Chander, S. Plant-based larvicidal agents: An overview from 2000 to 2018. *Exp. Parasitol.* 2019, 199, 92–103. [CrossRef]
- 28. Sengül Demirak, M.S.; Canpolat, E. Plant-based bioinsecticides for mosquito control: Impact on insecticide resistance and disease transmission. *Insects* **2022**, *13*, 162. [CrossRef]
- 29. Pavela, R. Essential oils for the development of eco-friendly mosquito larvicides: A review. *Ind. Crops Prod.* 2015, 76, 174–187. [CrossRef]
- Ntalli, N.; Koliopoulos, G.; Giatropoulos, A.; Menkissoglu-Spiroudi, U. Plant secondary metabolites against arthropods of medical importance. *Phytochem. Rev.* 2019, 18, 1255–1275. [CrossRef]
- 31. Traboulsi, A.F.; Taoubi, K.; El-Haj, S.; Bessiere, J.M.; Rammal, S. Insecticidal properties of essential plant oils against the mosquito *Culex pipiens molestus* (Diptera: Culicidae). *Pest Manag. Sci.* **2002**, *58*, 491–495. [CrossRef]
- Giatropoulos, A.; Kimbaris, A.; Michaelakis, A.; Papachristos, D.P.; Polissiou, M.G.; Emmanouel, N. Chemical composition and assessment of larvicidal and repellent capacity of 14 Lamiaceae essential oils against *Aedes albopictus*. *Parasitol. Res.* 2018, 117, 1953–1964. [CrossRef]
- Youssefi, M.R.; Tabari, M.A.; Esfandiari, A.; Kazemi, S.; Moghadamnia, A.A.; Sut, S.; Dall'Acqua, S.; Benelli, G.; Maggi, F. Efficacy
 of two monoterpenoids, carvacrol and thymol, and their combinations against eggs and larvae of the West Nile vector *Culex
 pipiens*. *Molecules* 2019, 24, 1867. [CrossRef]
- Mulla, M.S.; Su, T. Activity and biological effects of neem products against arthropods of medical and veterinary importance. J. Am. Mosq. Contr. Assoc. 1999, 15, 133–152.
- 35. Murugan, K.; Thangamathi, P.; Jeyabalan, D. Interactive effect of botanicals and *Bacillus thuringiensis* subsp *israelensis* on *Culex quinquefasciatus* Say. *J. Sci. Ind. Res.* **2002**, *61*, 1068–1076.
- 36. Shaalan, E.A.; Canyon, D.V.; Younes, M.W.; Abdel-Wahab, H.; Mansour, A.H. Synergistic efficacy of botanical blends with and without synthetic insecticides against *Aedes aegypti* and *Culex annulirostris* mosquitoes. *J. Vector Ecol.* **2005**, *30*, 284–288.
- 37. Senthil Nathan, S.; Kalaivani, K. Combined effects of azadirachtin and nucleopolyhedrovirus (SpltNPV) on *Spodoptera litura* Fabricius (Lepidoptera: Noctuidae) larvae. *Biol. Control* **2006**, *39*, 1.
- 38. Mahesh Kumar, P.; Kovendan, K.; Murugan, K. Integration of botanical and bacterial insecticide against *Aedes aegypti* and *Anopheles stephensi*. *Parasitol. Res.* **2013**, *112*, 761–771. [CrossRef]
- 39. Pavela, R.; Maggi, F.; Iannarelli, R.; Benelli, G. Plant extracts for developing mosquito larvicides: From laboratory to the field, with insights on the modes of action. *Acta Trop.* **2019**, *193*, 236–271. [CrossRef]

- Evergetis, E.; Bellini, R.; Balatsos, G.; Michaelakis, A.; Carrieri, M.; Veronesi, R.; Papachristos, D.P.; Puggioli, A.; Kapsaski-Kanelli, V.-N.; Haroutounian, S.A. From bio-prospecting to field assessment: The case of carvacrol rich essential oil as a potent mosquito larvicidal and repellent agent. *Front. Ecol. Evol.* 2018, *6*, 204. [CrossRef]
- Mulla, M.S.; Norland, R.L.; Fanara, D.M.; Darwazeh, H.A.; McKean, D.W. Control of chironomid midges in recreational lakes. J. Econ. Entomol. 1971, 64, 300–307. [CrossRef]
- 42. Feng, R.; Isman, M.B. Selection for Resistance to Azadirachtin in the Green Peach Aphid, *Myzus persicae*. *Experientia* **1995**, 51, 831–833. [CrossRef]
- Pavela, R.; Benelli, G. Essential oils as ecofriendly biopesticides? Challenges and constraints. *Trends Plant Sci.* 2016, 21, 1000–1007. [CrossRef]
- 44. Wraight, S.P.; Molloy, D.P.; Jamnback, H.; McCoy, P. Effects of temperature and instar on the efficacy of *Bacillus thuringiensis* var. israelensis and Bacillus sphaericus strain 1593 against Aedes stimulans larvae. *J. Invertebr. Pathol.* **1981**, *38*, 78–87. [CrossRef]
- 45. Srivastava, R.; Bhalwar, R.; Tilak, V.W. A mathematical model for predicting the persistence and efficacy of *Bacillus thuringiensis* var. israelensis in relation to water pollution. *Med. J. Armed Forces India* **1998**, *54*, 107–110.
- Tetreau, G.; Stalinski, R.; Kersusan, D.; Veyrenc, S.; David, J.P.; Reynaud, S.; Després, L. Decreased toxicity of *Bacillus thuringiensis* subsp. israelensis to mosquito larvae after contact with leaf litter. *Appl. Environ. Microbiol.* 2012, 78, 5189–5195. [PubMed]
- 47. Isman, M.B. Botanical insecticides: For richer, for poorer. Pest Manag. Sci. 2008, 64, 8–11. [CrossRef]
- Miresmailli, S.; Isman, M.B. Botanical insecticides inspired byplant–herbivore chemical interactions. *Trends Plant Sci.* 2014, 19, 29–35. [CrossRef]