



# Article Multiparametric Analytical Solution for the Eigenvalue Problem of FGM Porous Circular Plates

# Krzysztof Kamil Żur \* D and Piotr Jankowski

Faculty of Mechanical Engineering, Bialystok University of Technology, 45C, 15-351 Bialystok, Poland; piotrjankowski1995@gmail.com

\* Correspondence: k.zur@pb.edu.pl

Received: 11 March 2019; Accepted: 20 March 2019; Published: 22 March 2019



**Abstract:** Free vibration analysis of the porous functionally graded circular plates has been presented on the basis of classical plate theory. The three defined coupled equations of motion of the porous functionally graded circular/annular plate were decoupled to one differential equation of free transverse vibrations of plate. The one universal general solution was obtained as a linear combination of the multiparametric special functions for the functionally graded circular and annular plates with even and uneven porosity distributions. The multiparametric frequency equations of functionally graded porous circular plate with diverse boundary conditions were obtained in the exact closed-form. The influences of the even and uneven distributions of porosity, power-law index, diverse boundary conditions and the neglected effect of the coupling in-plane and transverse displacements on the dimensionless frequencies of the circular plate were comprehensively studied for the first time. The formulated boundary value problem, the exact method of solution and the numerical results for the perfect and imperfect functionally graded circular plates have not yet been reported.

**Keywords:** eigenvalue problem; axisymmetric and non-axisymmetric vibrations; multiparametric special functions; circular plate; functionally graded porous material

# 1. Introduction

Functionally graded materials (FGMs) are a class of composite materials, which are made of the ceramic and metal mixture such that the material properties vary continuously in appropriate directions of structural components. In the processes of preparing functionally graded material, micro-voids and porosities may appear inside material in view of the technical issues. Zhu et al. [1] reported that many porosities appear in material during the functionally graded material preparation process by the non-pressure sintering technique. Wattanasakulpong et al. [2] reported that many porosities exist in the intermediate area of the functionally graded material fabricated by utilizing a multi-step sequential infiltration technique because of the problem with infiltration of the secondary material into the middle area. In that case, less porosities appear in the top and bottom area of material because infiltration of the material is easier in these zones.

In recent years, a significant number of articles about the free vibrations of porous functionally graded (FGM) plates have appeared in the literature due to their wide applications in many fields of engineering such as aeronautical, civil, mechanical, automotive, and ocean engineering. The gradation of properties in functionally graded materials and the diverse distributions of porosity have a significant effect on distributions of the mass and the stiffness of plates and therefore their natural frequencies. The knowledge about influence of distribution of the material properties on dynamics of plates is very important because it allows us to predict the frequency of plates and find their optimal parameters. Additionally, the comprehensive investigation of the effect of functionally

graded material with porosities and diverse boundary conditions on the natural frequencies of plates is the first important step to designing their safe and rational active vibration control system.

We note that, in most engineering applications, the classical plate theory is often used to analyze the dynamic behavior of thin lightweight plates. It is impossible to review all works focused on mechanical behavior of porous FGM structures; then, we limit ourselves to chronological review of some of the works focused on mechanical behavior of porous and porous FGM plates that are closely related to our work.

Jabbari et al. [3] studied the buckling of thin saturated porous circular plate with the layers of piezoelectric actuators. Buckling load was obtained for clamped circular plate under uniform radial compressive loading. The same authors presented the buckling analysis of clamped thin saturated porous circular plate with sensor-actuator layers under uniform radial compression [4,5] investigated thermal and mechanical stability of clamped thin saturated and unsaturated porous circular plates with piezoelectric actuators. Rad and Shariyat [6] solved the three-dimensional magneto-elastic problem for asymmetric variable thickness porous FGM circular supported on the Kerr elastic foundation using the differential quadrature method and the state space vector technique. Barati et al. [7] studied buckling of functionally graded piezoelectric rectangular plates with porosities based on the four-variable plate theory. Mechab et al. [8] studied free vibration of the FGM nanoplate with porosities resting on Winkler and Pasternak elastic foundation based on the two-variable plate theory. Mojahedin et al. [9] analyzed buckling of radially loaded clamped saturated porous circular plates based on higher order shear deformation theory. Wang and Zu [10] analyzed vibration behaviors of thin FGM rectangular plates with porosities and moving in the thermal environment using the method of harmonic balance and the Runge–Kutta technique. Gupta and Talha [11] analyzed flexural and vibration response of porous FGM rectangular plates using nonpolynomial higher-order shear and the normal deformation theory. Wang and Zu [12] analyzed vibration characteristics of longitudinally moving sigmoid porous FGM plates based on the von Kármán nonlinear plate theory. Ebrahimi et al. [13] studied free vibration of smart shear deformable rectangular plates made of porous magneto-electro-elastic functionally graded materials. Feyzi and Khorshidvand [14] studied axisymmetric post-buckling behavior of a saturated porous circular plate with simply supported and clamped boundary conditions. Wang and Zu [15] studied large-amplitude vibration of thin sigmoid functionally graded plates with porosities. Wang et al. [16] studied vibrations of longitudinally travelling FGM porous thin rectangular plates using the Galerkin method and the four-order Runge–Kutta method. Ebrahimi et al. [17] used a four-variable shear deformation refined plate theory for free vibration analysis of embedded smart rectangular plates made of magneto-electro-elastic porous functionally graded materials. Shahverdi and Barati [18] developed nonlocal strain-gradient elasticity model for vibration analysis of porous FGM nano-scale rectangular plates. Shojaeefard et al. [19] studied free vibration and thermal buckling of micro temperature-dependent FGM porous circular plate using the generalized differential quadrature method. Barati and Shahverdi [20] presented a new solution to examine large amplitude vibration of a porous nanoplate resting on a nonlinear elastic foundation modeled based on the four-variable plate theory. Kiran et al. [21] studied free vibration of porous FGM magneto-electro-elastic skew plates using the finite element formulation. Cong et al. [22] presented an analytical approach to buckling and post-buckling behavior analysis of FGM rectangular plates with porosities under thermal and thermomechanical loads based on the Reddy's higher-order shear deformation theory. Kiran and Kattimani [23] studied free vibration and static behavior of porous FGM magneto-electro-elastic rectangular plates using the finite element method. Arshid and Khorshidvand [24] analyzed free vibration of saturated porous FGM circular plates integrated with piezoelectric actuators using the differential quadrature method. Shahsavari et al. [25] used the quasi-3D hyperbolic theory for free vibration of porous FGM rectangular plates resting on Winkler, Pasternak and Kerr foundations.

#### 2. Contribution of Current Study

The aim of the paper is to formulate and solve the boundary value problem for the free axisymmetric and non-axisymmetric vibrations of FGM circular plate with even and uneven porosity distributions and diverse boundary conditions. The defined coupled equations of motion for the porous FGM circular plate were decoupled based on the properties of physical neutral surface. The general solution of the decoupled equation of motion of a porous FGM circular plate was defined as the linear combination of the Bessel functions functionally dependent on the material parameters. The obtained characteristic equations allow us to comprehensively study the effect of the distribution of material parameters and the formulated boundary conditions on the natural frequencies of axisymmetric and non-axisymmetric vibrations of the circular plates without the necessity to solve a new eigenvalue problem for plates with a steady distribution of parameters.

Authors of many previous papers (e.g., [26–30]) presented the free transverse vibration analysis of the perfect (without porosity) FGM circular plates using the equation of motion including only the coefficient of the pure bending stiffness varying in the thickness direction of the plate. The coefficients of the extensional stiffness and the bending-extensional coupling stiffness were neglected because the effect of the coupled in-plane and transverse displacements was omitted for obtaining simplified solution to the eigenvalue problem.

In the present paper, the obtained equation of motion of the perfect and imperfect FGM circular plates includes the coefficients of extensional stiffness, bending-extensional coupling stiffness and bending stiffness, which appeared by decoupling the in-plane and transverse displacements using the properties of the physical neutral surface. The differences between the values of numerical results for the eigenfrequencies of the perfect FGM circular plate with and without the coupling effect are shown for diverse boundary conditions.

To the best knowledge of authors, there are no studies which focus on the free axisymmetric and non-axisymmetric vibrations of FGM and porous FGM circular plates. In particular, the obtained exact solution, the multiparametric frequency equations and the calculated eigenfrequencies for the free vibrations of perfect and imperfect FGM circular plates with clamped, simply supported, sliding and free edges have not yet been reported. The present paper fills this void in the literature.

#### 3. FGM Circular Plate with Porosities

Consider a porous FGM thin circular plate with radius R and thickness h presented in the cylindrical coordinate  $(r, \theta, z)$  with the *z*-axis along the longitudinal direction. The geometry and the coordinate system of the considered circular plate are shown in Figure 1. The FGM plate contains evenly (*e*) and unevenly (*u*) distributed porosities along the plate's thickness direction. The cross-sections of the FGM circular plates with the two various types of distribution of porosities are shown in Figure 2.

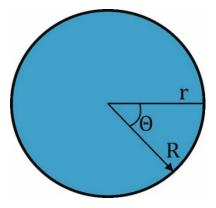
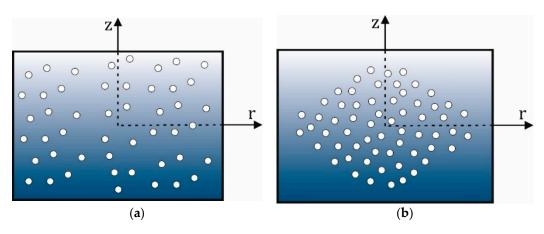


Figure 1. The geometry and the coordinate system of the porous FGM circular plate.



**Figure 2.** The cross-sections of the porous FGM circular plate: (**a**) even distribution; (**b**) uneven distribution.

The functionally graded material is a mixture of a ceramic (*c*) and a metal (*m*). If the volume fraction of the ceramic part is  $V_c$  and the metallic part is  $V_m$ , we have the well-known dependence:

$$V_c(z) + V_m(z) = 1.$$
 (1)

Based on the modified rule of mixtures [16] with the porosity volume fraction  $\psi$  ( $\psi \ll 1$ ), the Young's modulus, the density and the Poisson's ratio for evenly (*e*) distributed porosities over the cross-section of the plate have the general forms:

$$E^{e}(z,\psi) = E_{c}\left[V_{c}(z) - \frac{\psi}{2}\right] + E_{m}\left[V_{m}(z) - \frac{\psi}{2}\right],$$
(2a)

$$\rho^{e}(z,\psi) = \rho_{c} \left[ V_{c}(z) - \frac{\psi}{2} \right] + \rho_{m} \left[ V_{m}(z) - \frac{\psi}{2} \right], \tag{2b}$$

$$\nu^{e}(z,\psi) = \nu_{c} \left[ V_{c}(z) - \frac{\psi}{2} \right] + \nu_{m} \left[ V_{m}(z) - \frac{\psi}{2} \right].$$
(2c)

The volume fraction of the ceramic part changes continually along the thickness and can be defined as [31]

$$V_c(z,g) = \left(\frac{z}{h} + \frac{1}{2}\right)^g, \quad g \ge 0,$$
(3)

where *g* is the power-law index of the material. A change in the power *g* of functionally graded material results in a change in the portion of the ceramic and metal components in the circular plate. We assume that the composition is varied from the bottom surface (z = -h/2) to the top surface (z = h/2) of the circular plate. After substituting the variation of the ceramic part  $V_c(z,g)$  from Equation (3) into Equation (2), the material properties of the functionally graded circular plate with evenly distributed porosities are defined in the final form:

$$E^{e}(z,g,\psi) = (E_{c} - E_{m})\left(\frac{z}{h} + \frac{1}{2}\right)^{g} + E_{m} - \frac{\psi}{2}(E_{c} + E_{m}),$$
(4a)

$$\rho^{e}(z,g,\psi) = (\rho_{c} - \rho_{m}) \left(\frac{z}{h} + \frac{1}{2}\right)^{g} + \rho_{m} - \frac{\psi}{2}(\rho_{c} + \rho_{m}),$$
(4b)

$$\nu^{e}(z,g,\psi) = (\nu_{c} - \nu_{m}) \left(\frac{z}{h} + \frac{1}{2}\right)^{g} + \nu_{m} - \frac{\psi}{2}(\nu_{c} + \nu_{m}).$$
(4c)

For the functionally graded circular plate with unevenly (u) distributed porosities [16], the material properties in Equations (4) can be replaced by the following forms:

$$E^{u}(z,g,\psi) = (E_{c} - E_{m})\left(\frac{z}{h} + \frac{1}{2}\right)^{g} + E_{m} - \frac{\psi}{2}(E_{c} + E_{m})\left(1 - \frac{2|z|}{h}\right),$$
(5a)

$$\rho^{u}(z,g,\psi) = (\rho_{c} - \rho_{m}) \left(\frac{z}{h} + \frac{1}{2}\right)^{g} + \rho_{m} - \frac{\psi}{2}(\rho_{c} + \rho_{m}) \left(1 - \frac{2|z|}{h}\right),$$
(5b)

$$\nu^{u}(z,g,\psi) = (\nu_{c} - \nu_{m}) \left(\frac{z}{h} + \frac{1}{2}\right)^{g} + \nu_{m} - \frac{\psi}{2}(\nu_{c} + \nu_{m}) \left(1 - \frac{2|z|}{h}\right).$$
(5c)

In this case, the porosity linearly decreases to zero at the top and the bottom of the cross-section of the plate. The effect of Poisson's ratio is much less on the mechanical behavior of FGM plates than the Young's modulus [32,33], thus the Poisson's ratio will assume to be constant  $v^e = v^u = v$  in the whole volume of the porous FGM circular plate.

#### 4. Constitutive Relations and Governing Equations

In most practical applications, the ratio of the radius R to the thickness h of the plate is more than 10; then, the assumptions of classical plate theory (CPT) are applicable and rotary inertia and shear deformation can be successfully omitted.

For a thin circular plate, the displacement field has the form:

$$u_r(r,\theta,z,t) = u(r,\theta,t) - z \frac{\partial w(r,\theta,t)}{\partial r},$$
(6a)

$$u_{\theta}(r,\theta,z,t) = v(r,\theta,t) - \frac{z}{r} \frac{\partial w(r,\theta,t)}{\partial \theta},$$
(6b)

$$w(r,\theta,z,t) = w(r,\theta,t),$$
(6c)

where u, v and w are the radial, circumferential and transverse displacements of the midplane (z = 0) of the plate at time t. Based on the linear strain–displacement relations and Hook's law, the resultant forces and the moments for porous FGM circular plate ( $i = \{e, u\}$ ) can be expressed in the following form [34]:

$$\begin{pmatrix} N_{rr}^{i} \\ N_{\theta\theta}^{i} \\ N_{r\theta}^{i} \end{pmatrix} = \begin{bmatrix} A_{11}^{i} & A_{12}^{i} & 0 \\ A_{12}^{i} & A_{11}^{i} & 0 \\ 0 & 0 & A_{33}^{i} \end{bmatrix} \begin{pmatrix} \varepsilon_{rr}^{0} \\ \varepsilon_{\theta\theta}^{0} \\ \gamma_{r\theta}^{0} \end{pmatrix} + \begin{bmatrix} B_{11}^{i} & B_{12}^{i} & 0 \\ B_{12}^{i} & B_{11}^{i} & 0 \\ 0 & 0 & B_{33}^{i} \end{bmatrix} \begin{pmatrix} \kappa_{rr} \\ \kappa_{\theta\theta} \\ \kappa_{r\theta} \end{pmatrix},$$
(7a)

$$\begin{pmatrix} M_{rr}^{i} \\ M_{\theta\theta}^{i} \\ M_{r\theta}^{i} \end{pmatrix} = \begin{bmatrix} B_{11}^{i} & B_{12}^{i} & 0 \\ B_{12}^{i} & B_{11}^{i} & 0 \\ 0 & 0 & B_{33}^{i} \end{bmatrix} \begin{pmatrix} \varepsilon_{rr}^{0} \\ \varepsilon_{\theta\theta}^{0} \\ \gamma_{r\theta}^{0} \end{pmatrix} + \begin{bmatrix} D_{11}^{i} & D_{12}^{i} & 0 \\ D_{12}^{i} & D_{11}^{i} & 0 \\ 0 & 0 & D_{33}^{i} \end{bmatrix} \begin{pmatrix} \kappa_{rr} \\ \kappa_{\theta\theta} \\ \kappa_{r\theta} \end{pmatrix},$$
(7b)

where

$$\left(\varepsilon_{rr}^{0},\varepsilon_{\theta\theta}^{0},\gamma_{r\theta}^{0}\right) = \left(\frac{\partial u}{\partial r},\frac{1}{r}\frac{\partial v}{\partial \theta} + \frac{u}{r},\frac{1}{r}\frac{\partial u}{\partial \theta} + \frac{\partial v}{\partial r} - \frac{v}{r}\right),\tag{8a}$$

$$(\kappa_{rr},\kappa_{\theta\theta},\kappa_{r\theta}) = \left(-\frac{\partial^2 w}{\partial r^2}, -\frac{1}{r^2}\frac{\partial^2 w}{\partial \theta^2} - \frac{1}{r}\frac{\partial w}{\partial r}, -\frac{2}{r}\frac{\partial^2 w}{\partial r\partial \theta} + \frac{2}{r^2}\frac{\partial w}{\partial \theta}\right)$$
(8b)

are the in-plane strains and curvatures of midplane, respectively.

We assume that the material properties are varied from the bottom surface (z = -h/2) to the top surface (z = h/2) of the plate; then, the coefficients of extensional stiffness  $A_{kl}^i$ , bending-extensional

coupling stiffness  $B_{kl}^i$  and bending stiffness  $D_{kl}^i$  can be defined for FGM circular plate with *i*-th distribution of porosities in the general forms:

$$\left(A_{11}^{i}, B_{11}^{i}, D_{11}^{i}\right) = \int_{-h/2}^{h/2} \frac{E^{i}(z, g, \psi)}{1 - \nu^{2}} \left(1, z, z^{2}\right) dz,$$
(9a)

$$\left(A_{12}^{i}, B_{12}^{i}, D_{12}^{i}\right) = \int_{-h/2}^{h/2} \frac{\nu E^{i}(z, g, \psi)}{1 - \nu^{2}} \left(1, z, z^{2}\right) dz, \tag{9b}$$

$$\left(A_{33}^{i}, B_{33}^{i}, D_{33}^{i}\right) = \int_{-h/2}^{h/2} \frac{E^{i}(z, g, \psi)}{2(1+\nu)} \left(1, z, z^{2}\right) dz.$$
(9c)

Additionally, the stiffness coefficients from Equation (9) satisfy the equations

$$A_{12}^i + 2A_{33}^i = A_{11}^i, \quad B_{12}^i + 2B_{33}^i = B_{11}^i, \quad D_{12}^i + 2D_{33}^i = D_{11}^i.$$
 (10)

The resultant forces and the moments can be also defined by

$$\left(N_{rr}^{i}, N_{\theta\theta}^{i}, N_{r\theta}^{i}\right) = \int_{-h/2}^{h/2} \left(\sigma_{rr}^{i}, \sigma_{\theta\theta}^{i}, \tau_{r\theta}^{i}\right) dz, \qquad (11a)$$

$$\left(M_{rr}^{i}, M_{\theta\theta}^{i}, M_{r\theta}^{i}\right) = \int_{-h/2}^{h/2} \left(\sigma_{rr}^{i} z, \sigma_{\theta\theta}^{i} z, \tau_{r\theta}^{i} z\right) dz, \tag{11b}$$

where the stress components and the strain components have the form:

$$\begin{pmatrix} \sigma_{rr}^{i} \\ \sigma_{\theta\theta}^{i} \\ \tau_{r\theta}^{i} \end{pmatrix} = \begin{pmatrix} \frac{E^{i}(z,g,\psi)}{1-\nu^{2}}(\varepsilon_{rr}+\nu\varepsilon_{\theta\theta}) \\ \frac{E^{i}(z,g,\psi)}{1-\nu^{2}}(\varepsilon_{\theta\theta}+\nu\varepsilon_{rr}) \\ \frac{E^{i}(z,g,\psi)}{2(1+\nu)}(2\gamma_{r\theta}) \end{pmatrix},$$
(12)

$$\begin{pmatrix} \varepsilon_{rr} \\ \varepsilon_{\theta\theta} \\ 2\gamma_{r\theta} \end{pmatrix} = \begin{pmatrix} \varepsilon_{rr}^{0} + z\kappa_{rr} \\ \varepsilon_{\theta\theta}^{0} + z\kappa_{\theta\theta} \\ \gamma_{r\theta}^{0} + z\kappa_{r\theta} \end{pmatrix}.$$
 (13)

# 4.1. Coupled Equations of Motion

Using the Hamilton's principle [34] and ignoring in-plane inertia forces, the equilibrium equations of motion of the porous FGM thin circular plate have the forms:

$$\frac{\partial N_{rr}^{i}}{\partial r} + \frac{1}{r} \left( \frac{\partial N_{r\theta}^{i}}{\partial \theta} + N_{rr}^{i} - N_{\theta\theta}^{i} \right) = 0, \qquad (14a)$$

$$\frac{\partial N_{r\theta}^{i}}{\partial r} + \frac{1}{r} \frac{\partial N_{\theta\theta}^{i}}{\partial \theta} + \frac{2}{r} N_{r\theta}^{i} = 0, \qquad (14b)$$

$$\frac{\partial^2 M_{rr}^i}{\partial r^2} + \frac{2}{r} \frac{\partial M_{rr}^i}{\partial r} + \frac{1}{r^2} \frac{\partial^2 M_{\theta\theta}^i}{\partial \theta^2} - \frac{1}{r} \frac{\partial M_{\theta\theta}^i}{\partial r} + \frac{2}{r} \frac{\partial^2 M_{r\theta}^i}{\partial r \partial \theta} + \frac{2}{r^2} \frac{\partial M_{r\theta}^i}{\partial \theta} = \rho^i h \frac{\partial^2 w}{\partial t^2}, \tag{14c}$$

where the resultants forces and the moments can be obtained using Equations (7) and (8), and can be presented in the following form:

$$N_{rr}^{i} = A_{11}^{i} \frac{\partial u}{\partial r} + A_{12}^{i} \left( \frac{1}{r} \frac{\partial v}{\partial \theta} + \frac{u}{r} \right) - B_{11}^{i} \frac{\partial^{2} w}{\partial r^{2}} - B_{12}^{i} \left( \frac{1}{r^{2}} \frac{\partial^{2} w}{\partial \theta^{2}} + \frac{1}{r} \frac{\partial w}{\partial r} \right),$$
(15a)

$$N_{\theta\theta}^{i} = A_{12}^{i} \frac{\partial u}{\partial r} + A_{11}^{i} \left( \frac{1}{r} \frac{\partial v}{\partial \theta} + \frac{u}{r} \right) - B_{12}^{i} \frac{\partial^{2} w}{\partial r^{2}} - B_{11}^{i} \left( \frac{1}{r^{2}} \frac{\partial^{2} w}{\partial \theta^{2}} + \frac{1}{r} \frac{\partial w}{\partial r} \right),$$
(15b)

$$N_{r\theta}^{i} = A_{33}^{i} \left( \frac{1}{r} \frac{\partial u}{\partial \theta} + \frac{\partial v}{\partial r} - \frac{v}{r} \right) - B_{33}^{i} \left( \frac{2}{r} \frac{\partial^{2} w}{\partial r \partial \theta} - \frac{2}{r^{2}} \frac{\partial w}{\partial \theta} \right),$$
(15c)

$$M_{rr}^{i} = B_{11}^{i} \frac{\partial u}{\partial r} + B_{12} \left( \frac{1}{r} \frac{\partial v}{\partial \theta} + \frac{u}{r} \right) - D_{11}^{i} \frac{\partial^{2} w}{\partial r^{2}} - D_{12}^{i} \left( \frac{1}{r^{2}} \frac{\partial^{2} w}{\partial \theta^{2}} + \frac{1}{r} \frac{\partial w}{\partial r} \right),$$
(16a)

$$M_{\theta\theta}^{i} = B_{12}^{i} \frac{\partial u}{\partial r} + B_{11}^{i} \left( \frac{1}{r} \frac{\partial v}{\partial \theta} + \frac{u}{r} \right) - D_{12}^{i} \frac{\partial^{2} w}{\partial r^{2}} - D_{11}^{i} \left( \frac{1}{r^{2}} \frac{\partial^{2} w}{\partial \theta^{2}} + \frac{1}{r} \frac{\partial w}{\partial r} \right),$$
(16b)

$$M_{r\theta}^{i} = B_{33}^{i} \left( \frac{1}{r} \frac{\partial u}{\partial \theta} + \frac{\partial v}{\partial r} - \frac{v}{r} \right) - D_{33}^{i} \left( \frac{2}{r} \frac{\partial^{2} w}{\partial r \partial \theta} - \frac{2}{r^{2}} \frac{\partial w}{\partial \theta} \right).$$
(16c)

In Equation (14c),  $\rho^i$  is the averaged material density of the FGM circular plate for the *i-th* distribution of porosities presented in the general form:

$$\rho^{i} \equiv \rho^{i}(g, \psi) = \frac{1}{h} \int_{-h/2}^{h/2} \rho^{i}(z, g, \psi) dz, \ i = \{e, u\}.$$
(17)

Substituting Equations (15) and (16) into Equation (14), and using relations given in Equation (10), we get the coupled equilibrium equations of motion of the porous FGM circular plate presented in terms of displacement components:

$$A_{11}^{i}\left(\frac{\partial^{2}u}{\partial r^{2}} + \frac{1}{r}\frac{\partial u}{\partial r} - \frac{u}{r^{2}} - \frac{1}{r^{2}}\frac{\partial v}{\partial \theta} + \frac{1}{r}\frac{\partial^{2}v}{\partial r\partial \theta}\right) + A_{33}^{i}\left(\frac{1}{r^{2}}\frac{\partial^{2}u}{\partial \theta^{2}} - \frac{1}{r}\frac{\partial^{2}v}{\partial r\partial \theta} - \frac{1}{r^{2}}\frac{\partial v}{\partial \theta}\right) - B_{11}^{i}\frac{\partial \nabla^{2}w}{\partial r} = 0, \quad (18a)$$

$$A_{11}^{i}\left(\frac{1}{r^{2}}\frac{\partial u}{\partial \theta} + \frac{1}{r}\frac{\partial^{2} u}{\partial r\partial \theta} + \frac{1}{r^{2}}\frac{\partial^{2} v}{\partial \theta^{2}}\right) + A_{33}^{i}\left(\frac{1}{r^{2}}\frac{\partial u}{\partial \theta} - \frac{1}{r}\frac{\partial^{2} u}{\partial r\partial \theta} + \frac{\partial^{2} v}{\partial r^{2}} + \frac{1}{r}\frac{\partial v}{\partial r} - \frac{v^{2}}{r}\right) - B_{11}^{i}\frac{1}{r}\frac{\partial \nabla^{2} w}{\partial \theta} = 0,$$
(18b)

$$D_{11}^{i}\nabla^{2}\nabla^{2}w - B_{11}^{i}\nabla^{2}\varepsilon = -\rho^{i}h\frac{\partial^{2}w}{\partial t^{2}},$$
(18c)

where  $\nabla^2 = \frac{\partial^2}{\partial r^2} + \frac{1}{r} \frac{\partial}{\partial r} + \frac{1}{r^2} \frac{\partial^2}{\partial \theta^2}$  is the Laplace operator presented in polar coordinates and

$$\varepsilon = \frac{\partial u}{\partial r} + \frac{1}{r} \frac{\partial v}{\partial \theta} + \frac{u}{r}.$$
(19)

#### 4.2. Decoupled Equation of Motion

Equation (18) show that the in-plane stretching and bending are coupled because the reference surface is a geometrical midplane. We can eliminate this coupling by introducing the physical neutral surface, where the in-plane displacements will be omitted. The in-plane displacements of the midplane can be expressed in terms of the slopes of deflection in the following form:

$$u(r,\theta,t) = z_0 \frac{\partial w(r,\theta,t)}{\partial r},$$
(20a)

$$v(r,\theta,t) = z_0 \frac{1}{r} \frac{\partial w(r,\theta,t)}{\partial \theta},$$
(20b)

where  $z_0$  is the distance between the midplane and the physical neutral surface. By substituting Equation (20) into Equations (6) and (15) and introducing  $z = z_0$ , the in-plane displacements u, v and the in-plane forces  $N_{rr}^i$ ,  $N_{\theta\theta}^i$ ,  $N_{r\theta}^i$  must equal zero based on properties of the physical neutral surface. By substituting Equation (20) into Equation (15)

$$N_{rr}^{i} = \left(z_{0}A_{11}^{i} - B_{11}^{i}\right)\frac{\partial^{2}w}{\partial r^{2}} + \left(z_{0}A_{12}^{i} - B_{12}^{i}\right)\left(\frac{1}{r^{2}}\frac{\partial^{2}w}{\partial \theta^{2}} + \frac{1}{r}\frac{\partial w}{\partial r}\right) = 0,$$
(21a)

$$N_{\theta\theta}^{i} = \left(z_0 A_{12}^{i} - B_{12}^{i}\right) \frac{\partial^2 w}{\partial r^2} + \left(z_0 A_{11}^{i} - B_{11}^{i}\right) \left(\frac{1}{r^2} \frac{\partial^2 w}{\partial \theta^2} + \frac{1}{r} \frac{\partial w}{\partial r}\right) = 0,$$
(21b)

$$N_{r\theta}^{i} = \left(z_{0}A_{33}^{i} - B_{33}^{i}\right)\left(\frac{2}{r}\frac{\partial^{2}w}{\partial r\partial\theta} - \frac{2}{r^{2}}\frac{\partial w}{\partial\theta}\right) = 0$$
(21c)

and assuming that the Poisson's ratio is constant, distance  $z_0$  can be obtained from relations:

$$z_0 A_{11}^i - B_{11}^i = z_0 A_{12}^i - B_{12}^i = z_0 A_{33}^i - B_{33}^i = 0,$$
(22)

where

$$z_{0} = \frac{B_{11}^{i}}{A_{11}^{i}} = \frac{B_{12}^{i}}{A_{12}^{i}} = \frac{B_{33}^{i}}{A_{33}^{i}} = \frac{\int_{-h/2}^{h/2} E^{i}(z,g,\psi)zdz}{\int_{-h/2}^{h/2} E^{i}(z,g,\psi)dz}.$$
(23)

By substituting Equations (20) and (23) into Equations (18c) and (19), we obtain the decoupled equation of transverse vibration of the porous FGM thin circular plate in the form:

$$\mathfrak{D}^i \nabla^2 \nabla^2 w = -\rho^i h \frac{\partial^2 w}{\partial t^2},\tag{24}$$

where

$$\mathfrak{D}^{i} = D_{11}^{i} - \frac{\left(B_{11}^{i}\right)^{2}}{A_{11}^{i}}.$$
(25)

# 5. Solution of the Problem

Taking into account a harmonic solution, the small vibration of the porous FGM circular plate may be expressed as follows:

$$w(r,\theta,t) = W(r)\cos(n\theta)\cos(\omega t),$$
(26)

where W(r) is the radial mode function as the small deflection compared with the thickness *h* of the plate, *n* is the integer number of diagonal nodal lines,  $\theta$  is the angular coordinate, and  $\omega$  is the natural frequency. By substituting Equation (26) into Equation (24) using the dimensionless coordinate  $\xi = r/R$  ( $0 < \xi \le 1$ ), the general governing differential equation assumes the following form:

$$\mathcal{L}_n(W) = \rho^i h \omega^2 W, \tag{27}$$

where  $\mathcal{L}_n(\cdot)$  is the differential operator defined by

$$\mathcal{L}_{n}(\cdot) \equiv \mathfrak{D}^{i} \frac{d^{4}}{d\xi^{4}} + \frac{2\mathfrak{D}^{i}}{\xi} \frac{d^{3}}{d\xi^{3}} - \frac{(1+2n^{2})\mathfrak{D}^{i}}{\xi^{2}} \frac{d^{2}}{d\xi^{2}} + \frac{(1+2n^{2})\mathfrak{D}^{i}}{\xi^{3}} \frac{d}{d\xi} + \frac{(n^{4}-4n^{2})\mathfrak{D}^{i}}{\xi^{4}}.$$
 (28)

The calculated general forms of material density  $\rho^i$  and the coefficients of extensional stiffness  $(A_{11}^i)$ , extensional-bending coupling stiffness  $(B_{11}^i)$  and bending stiffness  $(D_{11}^i)$  for the porous FGM circular plate are presented in the following general forms:

$$\rho^{i} = \frac{\rho_{c}(2x - \psi - g\psi) + \rho_{m}(2xg - \psi - \psi g)}{2x(1 + g)},$$
(29a)

$$A_{11}^{i} = \frac{E_{c}h}{1-\nu^{2}} \left[ \frac{(2x-\psi-g\psi) + \frac{E_{m}}{E_{c}}(2xg-\psi-g\psi)}{2x(1+g)} \right],$$
(29b)

$$B_{11}^{e} = B_{11}^{u} = \frac{E_{c}h^{2}}{(1-\nu^{2})} \left[ \frac{g\left(1-\frac{E_{m}}{E_{c}}\right)}{2(1+g)(2+g)} \right],$$
(29c)

$$D^{i} = \frac{E_{c}h^{3}}{12(1-\nu^{2})} \left[ \frac{y(6g^{2}+6g+12) - \psi(1+g)(2+g)(3+g) + \frac{E_{m}}{E_{c}} \left[ y(2g^{3}+6g^{2}+16g) - \psi(1+g)(2+g)(3+g) \right]}{2y(1+g)(2+g)(3+g)} \right],$$
(29d)

8 of 24

where x = y = 1 for the even distribution (i = e) of porosities and x = 2, y = 4 for the uneven (i = u) distribution of porosities. The extensional-bending coupling stiffness  $B_{11}^i$  has the same form for both types of porosities.

By substituting the obtained forms from Equation (29) into Equation (27), the generalized ordinary differential equation with variable coefficients is obtained as:

$$\mathcal{L}_n(W)_{\chi} = \lambda^2 \mu^i W, \tag{30}$$

where

$$\mathcal{L}_{n}(\cdot)_{\chi} \equiv \left(\chi_{1}^{i} + \chi_{2}^{i}\right) \frac{d^{4}}{d\xi^{4}} + \frac{2(\chi_{1}^{i} + \chi_{2}^{i})}{\xi} \frac{d^{3}}{d\xi^{3}} - \frac{(1 + 2n^{2})(\chi_{1}^{i} + \chi_{2}^{i})}{\xi^{2}} \frac{d^{2}}{d\xi^{2}} + \frac{(1 + 2n^{2})(\chi_{1}^{i} + \chi_{2}^{i})}{\xi^{3}} \frac{d}{d\xi} + \frac{(n^{4} - 4n^{2})(\chi_{1}^{i} + \chi_{2}^{i})}{\xi^{4}}, \quad (31)$$

$$\chi_1^i = \frac{6xg^2(E_c - E_m)^2}{E_c(1+g)(2+g)^2[E_c(\psi + g\psi - 2x) + E_m(\psi + g\psi - 2xg)]},$$
(32)

$$\chi_{2}^{i} = \frac{E_{c}[y(12+6g+6g^{2})-\psi(1+g)(2+g)(3+g)]+E_{m}[y(16g+6g^{2}+2g^{3})-\psi(1+g)(2+g)(3+g)]}{2yE_{c}(1+g)(2+g)(3+g)},$$
(33)

$$\mu^{i} = \frac{(-g\psi - \psi + 2x) - \frac{\rho_{m}}{\rho_{c}}(g\psi + \psi - 2xg)}{2x(1+g)},$$
(34)

$$\lambda = \omega R^2 \sqrt{\rho_c h / D_c},\tag{35}$$

$$D_c = \frac{E_c h^3}{12(1-\nu^2)}.$$
(36)

The boundary conditions on the outer edge ( $\xi = 1$ ) of the porous FGM circular plate may be one of the following: clamped, simply supported, sliding supported and free. These conditions may be written in terms of the radial mode function  $W(\xi)$  in the following form:

• Clamped:

$$W(\xi)|_{\xi=1} = 0,$$
 (37a)

$$\left. \frac{dW}{d\xi} \right|_{\xi=1} = 0. \tag{37b}$$

• Simply supported:

$$W(\xi)|_{\xi=1} = 0,$$
 (38a)

$$M(W)\bigg|_{\xi=1} = \left[\frac{d^2W}{d\xi^2} + \frac{\nu}{\xi}\frac{dW}{d\xi} - \frac{\nu n^2}{\xi^2}W\right]_{\xi=1} = 0.$$
 (38b)

• Sliding supported:

$$\left. \frac{dW}{d\xi} \right|_{\xi=1} = 0,\tag{39a}$$

$$V(W)\bigg|_{\xi=1} = \left[\frac{d^{3}W}{d\xi^{3}} + \frac{1}{\xi}\frac{d^{2}W}{d\xi^{2}} - \left(\frac{1+2n^{2}-\nu n^{2}}{\xi^{2}}\right)\frac{dW}{d\xi} + \left(\frac{3n^{2}-\nu n^{2}}{\xi^{3}}\right)W\bigg]_{\xi=1} = 0, \quad (39b)$$

• Free:

$$M(W)|_{\xi=1} = 0,$$
 (40a)

$$V(W)|_{\xi=1} = 0.$$
(40b)

The static forces M(W) and V(W) are the normalized radial bending moment and the normalized effective shear force, respectively.

The one multiparametric general solution of the defined differential Equation (30) for FGM circular/annular plates with the two various types of distribution of porosities ( $i = \{e, u\}$ ) is obtained in the following form:

$$W_n^i(\xi,\lambda,g,\psi) = C_1 J_n \Big[ \left(\lambda\sqrt{\mathfrak{M}_i}\right)^{1/2} \xi \Big] + C_2 I_n \Big[ \left(\lambda\sqrt{\mathfrak{M}_i}\right)^{1/2} \xi \Big] + C_3 Y_n \Big[ \left(\lambda\sqrt{\mathfrak{M}_i}\right)^{1/2} \xi \Big] + C_4 K_n \Big[ \left(\lambda\sqrt{\mathfrak{M}_i}\right)^{1/2} \xi \Big], \quad (41)$$

where n  $(n \in \mathbb{N}^+)$  is the number of nodal lines,  $C_1$ ,  $C_2$ ,  $C_3$ ,  $C_4$  are the constants of integration,  $J_n\left[\left(\lambda\sqrt{\mathfrak{M}_i}\right)^{1/2}\xi\right]$ ,  $I_n\left[\left(\lambda\sqrt{\mathfrak{M}_i}\right)^{1/2}\xi\right]$ ,  $Y_n\left[\left(\lambda\sqrt{\mathfrak{M}_i}\right)^{1/2}\xi\right]$ ,  $K_n\left[\left(\lambda\sqrt{\mathfrak{M}_i}\right)^{1/2}\xi\right]$  are the Bessel functions as particular solutions of Equation (30), and  $\mathfrak{M}_i$  is the generalized multiparametric function defined as:

$$\mathfrak{M}_{i} \equiv \mathfrak{M}_{i}(x, y, g, \psi, E_{m}, E_{c}, \rho_{m}, \rho_{c}) = \frac{\Omega_{1}^{i}}{\Omega_{2}^{i} + \Omega_{3}^{i}}, \ \mathfrak{M}_{i} \ge 1 \forall g \in [0, \infty] \land \forall \psi \in [0, 1),$$

$$(42)$$

where

$$\Omega_1^i = -E_c x (2+g)^2 [\rho_c (g\psi + \psi - 2x) + \rho_m (g\psi + \psi - 2xg)],$$
(43a)

$$\Omega_2^i = \frac{12xyg^2(E_c - E_m)^2 \rho_c}{E_c(g\psi + \psi - 2x) + E_m(g\psi + \psi - 2xg)'}$$
(43b)

$$\Omega_{3}^{i} = \frac{(2+g)\rho_{c} \left[ E_{c} \left[ y \left( 12+6g+6g^{2} \right) - \psi(1+g)(2+g)(3+g) \right] + E_{m} \left[ y \left( 16g+6g^{2}+2g^{3} \right) - \psi(1+g)(2+g)(3+g) \right] \right]}{3+g}.$$
(43c)

The functions  $J_n\left[\left(\lambda\sqrt{\mathfrak{M}_i}\right)^{1/2}\xi\right]$  and  $I_n\left[\left(\lambda\sqrt{\mathfrak{M}_i}\right)^{1/2}\xi\right]$  are the limited linear independent solutions  $\left(\lim_{\xi\to 0}J_n\left[\left(\lambda\sqrt{\mathfrak{M}_i}\right)^{1/2}\xi\right]<\infty, \lim_{\xi\to 0}I_n\left[\left(\lambda\sqrt{\mathfrak{M}_i}\right)^{1/2}\xi\right]<\infty\right)$  of Equation (30) for the axisymmetric and non-axisymmetric deflections at center ( $\xi=0$ ) of the porous FGM circular plate and diverse values of the physically justified parameters  $\lambda$ , g and  $\psi$ . The particular solutions  $Y_n\left[\left(\lambda\sqrt{\mathfrak{M}_i}\right)^{1/2}\xi\right]$  and  $K_n\left[\left(\lambda\sqrt{\mathfrak{M}_i}\right)^{1/2}\xi\right]$  are unlimited  $\left(\lim_{\xi\to 0}Y_n\left[\left(\lambda\sqrt{\mathfrak{M}_i}\right)^{1/2}\xi\right]=-\infty, \lim_{\xi\to 0}K_n\left[\left(\lambda\sqrt{\mathfrak{M}_i}\right)^{1/2}\xi\right]=\infty\right)$  for the deflection at the center of the plate, then, the general solution (41) for the porous FGM circular plate can be presented in the new form:

$$W_n^i(\xi, \lambda, g, \psi) = C_1 \Psi_1 + C_2 \Psi_2, \tag{44}$$

where

$$\Psi_1 \equiv J_n \left[ \left( \lambda \sqrt{\mathfrak{M}_i} \right)^{1/2} \xi \right], \tag{45a}$$

$$\Psi_2 \equiv I_n \left[ \left( \lambda \sqrt{\mathfrak{M}_i} \right)^{1/2} \xi \right].$$
(45b)

By applying the general solution (44) and the boundary conditions (37–40) as well as assuming the existence of the non-trivial constants  $C_1$  and  $C_2$ , the general nonlinear multiparametric characteristic equations of the FGM circular plate with the two various types of distribution of porosities were obtained in the form:

Clamped (C):

$$\Delta_{C}^{i}(\lambda, g, \psi, n, x, y) \equiv \left| \begin{array}{c} \Psi_{1} & \Psi_{2} \\ \frac{\partial \Psi_{1}}{\partial \xi} & \frac{\partial \Psi_{2}}{\partial \xi} \end{array} \right|_{\xi=1} = 0;$$
(46a)

• Simply supported (SS):

$$\Delta_{SS}^{i}(\lambda, g, \psi, n, x, y) \equiv \left| \begin{array}{cc} \Psi_{1} & \Psi_{2} \\ M[\Psi_{1}] & M[\Psi_{2}] \end{array} \right|_{\xi=1} = 0;$$
(46b)

Symmetry 2019, 11, 429

• Sliding supported (S):

$$\Delta_{S}^{i}(\lambda, g, \psi, n, x, y) \equiv \begin{vmatrix} \frac{\partial \Psi_{1}}{\partial \xi} & \frac{\partial \Psi_{2}}{\partial \xi} \\ V[\Psi_{1}] & V[\Psi_{2}] \end{vmatrix}_{\xi=1} = 0;$$
(46c)

• Free (F):

$$\Delta_F^i(\lambda, \mathbf{g}, \psi, n, x, y) \equiv \begin{vmatrix} M[\Psi_1] & M[\Psi_2] \\ V[\Psi_1] & V[\Psi_2] \end{vmatrix}_{\xi=1} = 0.$$
(46d)

If x = y = 1 is introduced to Equations (42) and (45), then the obtained characteristic Equation (46) will be valid for the FGM circular plates with even (i = e) distribution of porosities. If x = 2, y = 4 is introduced to Equations (42) and (45), then the obtained characteristic equations (46) will be valid for the FGM circular plates with uneven (i = u) distribution of porosities.

The general solution for the perfect (without porosity) FGM circular plate can be obtained from Equation (44) and presented in the following form:

$$W_n(\xi,\lambda,g) \equiv \lim_{\psi \to 0} W_n^i(\xi,\lambda,g,\psi) = C_1 \lim_{\psi \to 0} J_n \left[ \left( \lambda \sqrt{\mathfrak{M}_i} \right)^{1/2} \xi \right] + C_2 \lim_{\psi \to 0} I_n \left[ \left( \lambda \sqrt{\mathfrak{M}_i} \right)^{1/2} \xi \right].$$
(47)

After calculations, the final form of general solution for the perfect FGM circular plate is expressed as

$$W_n(\xi,\lambda,g) = J_n\left[\left(\lambda\sqrt{\mathfrak{P}}\right)^{1/2}\xi\right] + I_n\left[\left(\lambda\sqrt{\mathfrak{P}}\right)^{1/2}\xi\right],\tag{48}$$

where

$$\mathfrak{Y} = \frac{E_c(2+g)^2(3+g)(E_c+gE_m)(\rho_c+g\rho_m)}{\rho_c(1+g)[12E_c^2+(28g+16g^2+4g^3)E_cE_m+(7g^2+4g^3+g^4)E_m^2]}.$$
(49)

The general solution for the perfect FGM circular plate with negligible effect of the coupling in-plane and transverse displacements ( $A_{11}^i \rightarrow 0, B_{11}^i \rightarrow 0$ ) has the form:

$$W_n(\xi,\lambda,g) = C_1 J_n \left[ \left( \lambda \sqrt{\mathfrak{P}} \right)^{1/2} \xi \right] + C_2 I_n \left[ \left( \lambda \sqrt{\mathfrak{P}} \right)^{1/2} \xi \right],$$
(50)

where

$$\mathfrak{P} = \frac{E_c(2+g)(3+g)(\rho_c + g\rho_m)}{\rho_c[3E_c(2+g+g^2) + E_m(8g+3g^2+g^3)]}.$$
(51)

#### 6. Parametric Study

The every single fundamental and lower dimensionless frequencies of the free axisymmetric and non-axisymmetric vibrations of porous FGM circular plate were calculated for diverse values of the power-law index *g*, the porosity volume fraction  $\psi$  and different boundary conditions using the Newton method aided by a calculation software.

The Poisson's ratio is taken as  $\nu = 0.3$  and its variation is assumed to be negligible. In the present study, aluminum is taken as the metal and alumina is taken as the ceramic material. The values of Young's modulus and densities are taken as follows:  $E_m = 70$  GPa,  $E_c = 380$  GPa,  $\rho_m = 2702$  kg/m<sup>3</sup>,  $\rho_c = 3800$  kg/m<sup>3</sup>.

# 6.1. Imperfect FGM Circular Plate

The obtained numerical results for the first three dimensionless frequencies  $\lambda = \omega R^2 \sqrt{\rho_c h/D_c}$  of the axisymmetric (n = 0) and non-axisymmetric (n = 1) vibrations of the perfect  $(\psi \rightarrow 0)$  homogeneous  $(g \rightarrow 0)$  circular plate with various boundary conditions are presented in Table 1 and compared with the results obtained by Wu and Liu [35], Yalcin et al. [36], Zhou et al. [37] and

Duan et al. [38]. The obtained numerical results for the perfect homogeneous circular plate are in excellent agreement with those available in the literature.

		Clamped			nply ported	Sliding Supported		Free	
	λ				1	n			
		0	1	0	1	0	1	0	1
	Present	10.215	21.260	4.935	13.898	14.682	3.082	9.003	20.474
	[35]	10.216	21.260	4.935	13.898	14.682	3.082	9.003	20.475
$\lambda_0$	[36]	10.215	21.260	4.935	13.898	-	-	9.003	20.474
	[37]	10.215	21.260	4.935	13.898	-	-	9.003	20.474
	[38]	10.215	21.260	4.935	13.898	-	-	9.003	20.474
	Present	39.771	60.828	29.720	48.478	49.218	28.398	38.443	59.812
	[35]	39.771	60.829	29.720	48.478	49.218	28.399	38.443	59.812
$\lambda_1$	[36]	39.771	60.828	29.720	48.479	-	-	38.443	59.811
	[37]	39.771	60.828	29.720	48.478	-	-	38.443	59.811
	[38]	39.771	60.828	29.719	48.478	-	-	38.443	59.812
	Present	89.104	120.079	74.156	102.773	103.499	72.859	87.750	118.952
	[35]	89.104	120.079	74.156	102.772	103.499	72.859	87.750	118.95
$\lambda_2$	[36]	89.104	120.079	74.156	102.773	-	-	87.705	118.95
-	[37]	89.104	120.080	74.156	102.773	-	-	87.750	118.95
	[38]	89.104	120.079	74.156	102.773	-	-	87.750	118.95

Table 1. The dimensionless frequencies of the perfect homogeneous circular plate.

The calculated fundamental dimensionless frequencies  $\lambda_0$  of the axisymmetric (n = 0) and non-axisymmetric (n = 1) vibrations of the FGM circular plate with evenly (i = e) and unevenly (i = u) distributed porosity are presented in Tables 2–5. In the parametric study, values of the power-law index of FGMs is taken as  $g = \{0, 0.2, 0.4, 0.6, 1, 2, 3, 4, 5\}$  and values of the porosity volume fraction is taken as  $\psi = \{0, 0.05, 0.1, 0.2, 0.3\}$ .

							g				
i	n	ψ	0	0.2	0.4	0.6	1	2	3	4	5
							$\lambda_0$				
		0	10.215	9.481	8.896	8.436	7.797	7.090	6.867	6.777	6.724
		0.05	10.286	9.522	8.905	8.414	7.718	6.920	6.661	6.559	6.503
	0	0.1	10.362	9.566	8.914	8.387	7.623	6.712	6.401	6.280	6.219
		0.2	10.535	9.668	8.932	8.315	7.374	6.113	5.612	5.402	5.305
е		0.3	10.745	9.792	8.948	8.207	6.993	5.034	3.949	3.312	2.923
		0	21.260	19.731	18.514	17.557	16.228	14.756	14.292	14.105	13.993
		0.05	21.406	19.816	18.533	17.510	16.062	14.402	13.863	13.650	13.533
	1	0.1	21.564	19.909	18.552	17.454	15.866	13.968	13.222	13.069	12.94
		0.2	21.925	20.121	18.590	17.304	15.346	12.723	11.680	11.242	11.04
		0.3	22.362	20.380	18.622	17.081	14.554	10.478	8.220	6.894	6.084
		0	10.215	9.481	8.896	8.436	7.797	7.090	6.867	6.777	6.724
		0.05	10.288	9.544	8.949	8.478	7.819	7.079	6.844	6.751	6.698
	0	0.1	10.364	9.611	9.004	8.521	7.840	7.065	6.816	6.719	6.666
		0.2	10.523	9.751	9.120	8.612	7.882	7.023	6.738	6.630	6.577
и		0.3	10.696	9.903	9.246	8.710	7.923	6.959	6.622	6.495	6.438
		0	21.260	19.731	18.514	17.557	16.228	14.756	14.292	14.105	13.99
		0.05	21.411	19.864	18.624	17.644	16.272	14.733	14.244	14.050	13.94
	1	0.1	21.568	20.001	18.738	17.734	16.316	14.703	14.182	13.983	13.87
		0.2	21.901	20.293	18.980	17.923	16.404	14.617	14.023	13.798	13.68
		0.3	22.260	20.610	19.243	18.127	16.490	14.483	13.782	13.517	13.39

Table 2. The dimensionless fundamental frequencies of the clamped porous FGM circular plate.

							g				
i	п	ψ	0	0.2	0.4	0.6	1	2	3	4	5
							$\lambda_0$				
		0	4.935	4.580	4.297	4.075	3.767	3.425	3.317	3.274	3.248
		0.05	4.969	4.600	4.302	4.064	3.728	3.343	3.218	3.168	3.141
	0	0.1	5.005	4.621	4.306	4.051	3.683	3.242	3.092	3.033	3.004
		0.2	5.089	4.670	4.315	4.017	3.562	2.953	2.711	2.609	2.563
е		0.3	5.190	4.730	4.322	3.965	3.378	2.432	1.908	1.600	1.412
-		0	13.898	12.898	12.103	11.477	10.608	9.646	9.343	9.220	9.147
		0.05	13.993	12.954	12.115	11.446	10.500	9.415	9.062	8.923	8.847
	1	0.1	14.097	13.015	12.127	11.410	10.372	9.131	8.708	8.543	8.460
		0.2	14.333	13.153	12.152	11.312	10.032	8.317	7.635	7.349	7.218
		0.3	14.618	13.322	12.173	11.166	9.514	6.849	5.373	4.506	3.977
		0	4.935	4.580	4.297	4.075	3.767	3.425	3.317	3.274	3.248
		0.05	4.970	4.611	4.323	4.095	3.777	3.420	3.306	3.261	3.236
	0	0.1	5.006	4.643	4.349	4.116	3.787	3.413	3.292	3.246	3.220
		0.2	5.083	4.710	4.406	4.160	3.808	3.393	3.255	3.203	3.177
и		0.3	5.167	4.784	4.467	4.207	3.828	3.362	3.199	3.137	3.110
		0	13.898	12.898	12.103	11.477	10.608	9.646	9.343	9.220	9.147
		0.05	13.997	12.985	12.174	11.534	10.637	9.631	9.311	9.185	9.113
	1	0.1	14.099	13.075	12.249	11.592	10.666	9.611	9.273	9.141	9.069
		0.2	14.317	13.266	12.408	11.716	10.724	9.555	9.167	9.020	8.948
		0.3	14.551	13.473	12.580	11.850	10.780	9.468	9.009	8.836	8.759

**Table 3.** The dimensionless fundamental frequencies of the simply supported porous FGM circular plate.

 Table 4. The dimensionless fundamental frequencies of the porous FGM circular plate with sliding support.

							g				
i	n	ψ	0	0.2	0.4	0.6	1	2	3	4	5
							$\lambda_0$				
		0	14.682	13.626	12.785	12.124	11.206	10.190	9.870	9.740	9.66
		0.05	14.782	13.685	12.798	12.092	11.092	9.946	9.573	9.426	9.34
	0	0.1	14.892	13.749	12.811	12.053	10.956	9.646	9.199	9.025	8.93
		0.2	15.141	13.895	12.837	11.950	10.597	8.786	8.066	7.764	7.62
е		0.3	15.442	14.074	12.860	11.796	10.051	7.236	5.676	4.761	4.20
-		0	3.082	2.860	2.684	2.545	2.352	2.139	2.072	2.045	2.02
		0.05	3.103	2.873	2.687	2.538	2.328	2.088	2.010	1.980	1.96
	1	0.1	3.126	2.886	2.690	2.530	2.300	2.025	1.931	1.894	1.87
		0.2	3.178	2.917	2.695	2.509	2.225	1.844	1.693	1.630	1.60
		0.3	3.242	2.954	2.700	2.476	2.110	1.519	1.191	0.999	0.88
		0	14.682	13.626	12.785	12.124	11.206	10.190	9.870	9.740	9.66
		0.05	14.786	13.717	12.861	12.184	11.237	10.174	9.836	9.703	9.62
	0	0.1	14.895	13.812	12.940	12.246	11.268	10.154	9.795	9.656	9.58
		0.2	15.124	14.014	13.107	12.377	11.328	10.094	9.684	9.529	9.45
и		0.3	15.372	14.233	13.289	12.518	11.388	10.002	9.518	9.334	9.25
		0	3.082	2.860	2.684	2.545	2.352	2.139	2.072	2.045	2.02
		0.05	3.104	2.880	2.700	2.558	2.359	2.136	2.065	2.037	2.02
	1	0.1	3.127	2.890	2.716	2.571	2.365	2.131	2.056	2.027	2.01
		0.2	3.175	2.942	2.752	2.598	2.378	2.119	2.033	2.000	1.98
		0.3	3.227	2.988	2.790	2.628	2.391	2.100	1.998	1.960	1.94

							g				
i	n	ψ	0	0.2	0.4	0.6	1	2	3	4	5
							$\lambda_0$				
		0	9.003	8.355	7.840	7.435	6.872	6.248	6.052	5.973	5.926
		0.05	9.064	8.391	7.848	7.415	6.802	6.099	5.870	5.780	5.731
	0	0.1	9.132	8.431	7.856	7.391	6.718	5.915	5.641	5.534	5.480
		0.2	9.284	8.521	7.872	7.328	6.498	5.388	4.946	4.761	4.675
е		0.3	9.469	8.630	7.886	7.233	6.163	4.437	3.481	2.919	2.576
		0	20.474	19.002	17.830	16.908	15.628	14.211	13.764	13.584	13.476
		0.05	20.615	19.084	17.848	16.863	15.468	13.870	13.350	13.145	13.033
	1	0.1	20.767	19.173	17.866	16.809	15.280	13.452	12.829	12.586	12.464
		0.2	21.115	19.378	17.902	16.665	14.779	12.253	11.248	10.827	10.633
		0.3	21.535	19.628	17.934	16.450	14.016	10.091	7.916	6.639	5.859
		0	9.003	8.355	7.840	7.435	6.872	6.248	6.052	5.973	5.926
		0.05	9.067	8.411	7.886	7.471	6.890	6.239	6.032	5.950	5.903
	0	0.1	9.133	8.470	7.935	7.509	6.909	6.226	6.007	5.921	5.875
		0.2	9.274	8.593	8.037	7.590	6.947	6.190	5.938	5.843	5.796
и		0.3	9.426	8.728	8.149	7.676	6.983	6.133	5.836	5.724	5.674
		0	20.474	19.002	17.830	16.908	15.628	14.211	13.764	13.584	13.476
		0.05	20.620	19.129	17.935	16.992	15.670	14.188	13.718	13.531	13.425
	1	0.1	20.771	19.262	18.045	17.078	15.713	14.160	13.660	13.466	13.361
		0.2	21.091	19.543	18.279	17.261	15.798	14.077	13.505	13.288	13.182
		0.3	21.437	19.848	18.532	17.457	15.881	13.948	13.273	13.017	12.903

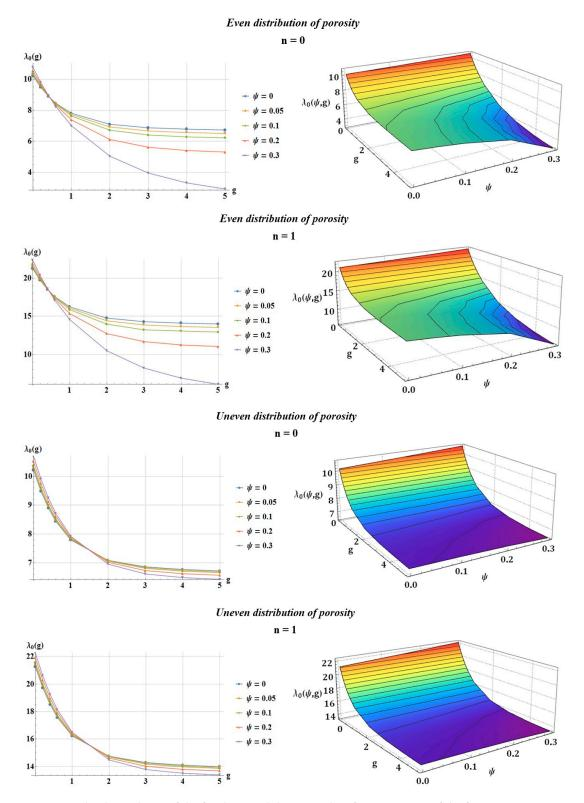
Table 5. The dimensionless fundamental frequencies of the free porous FGM circular plate.

The dependences of the fundamental dimensionless frequencies  $\lambda_0$  of the free axisymmetric (n = 0) and non-axisymmetric (n = 1) vibrations of the circular plate on selected values of the power-law index and the porosities volume fraction are presented in Figures 3–6 as the two-dimensional (2D) and three-dimensional (3D) graphs for the two various types of distribution of porosity and all considered boundary conditions.

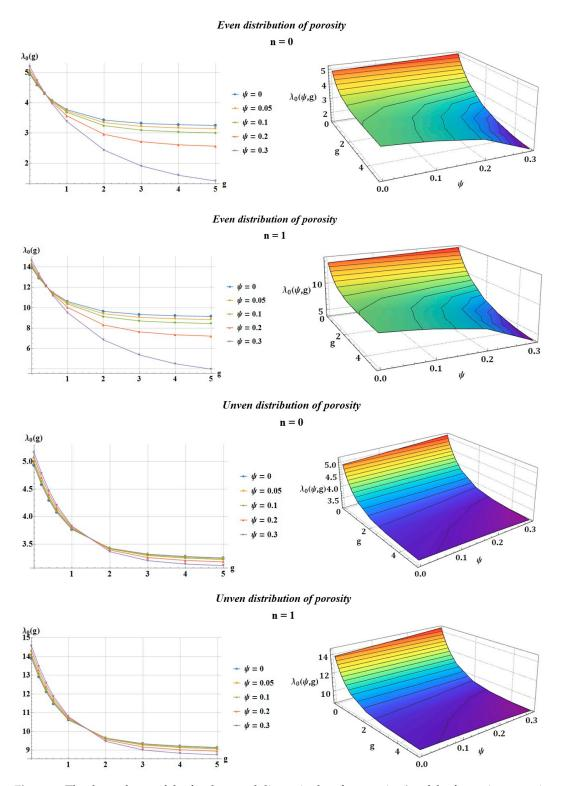
## 6.2. Perfect FGM Circular Plate

The obtained general solution (48) and the defined boundary conditions (37 ÷ 40) were used to calculate the first three dimensionless frequencies  $\lambda$  of the axisymmetric (n = 0) and non-axisymmetric (n = 1) vibrations of the perfect ( $\psi = 0$ ) FGM circular plate with various boundary conditions.

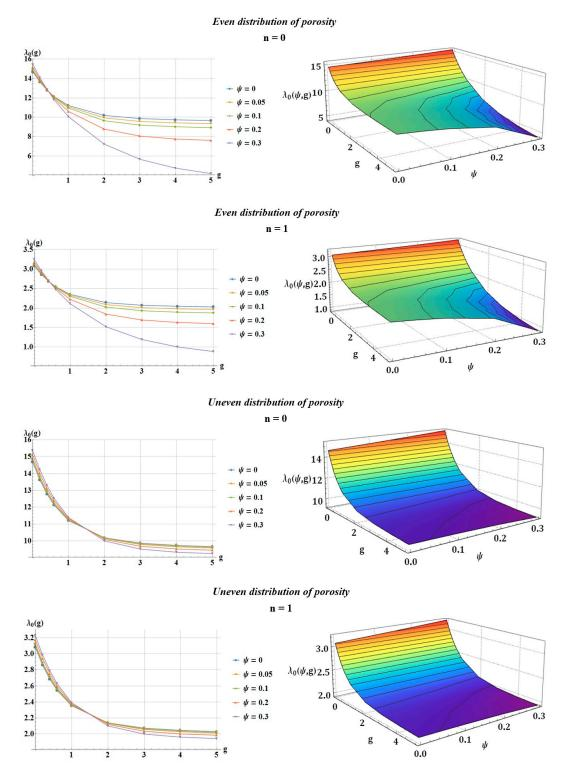
The obtained numerical results are presented in Tables 6–9 for selected values of the power-law index *g*. Numerical results obtained for the clamped and simply supported plates (Tables 6 and 7) were compared with the results presented in the paper [27], where the effect of the coupling in-plane and transverse displacements was omitted.



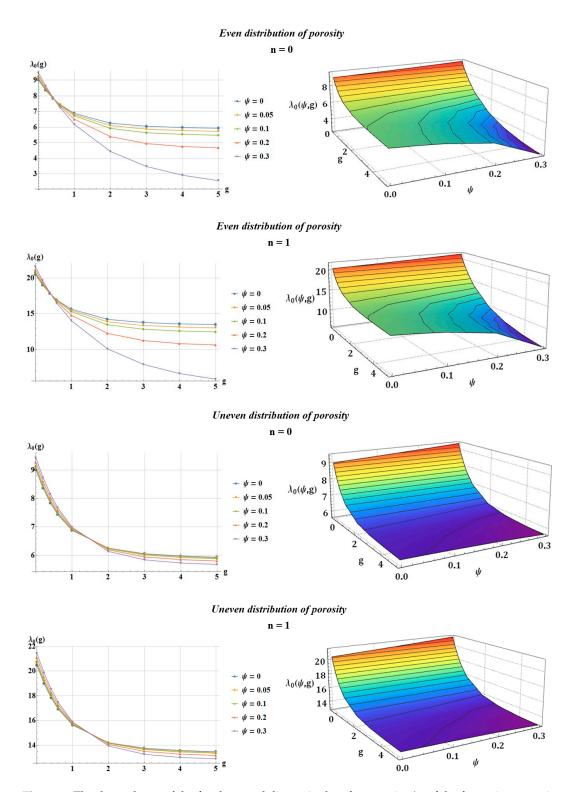
**Figure 3.** The dependence of the fundamental dimensionless frequencies  $\lambda_0$  of the free axisymmetric (n = 0) and non-axisymmetric (n = 1) vibrations on selected values of the power-law index and the porosity volume fraction of the clamped circular plate with evenly and unevenly distributed porosities.



**Figure 4.** The dependence of the fundamental dimensionless frequencies  $\lambda_0$  of the free axisymmetric (n = 0) and non-axisymmetric (n = 1) vibrations on selected values of the power-law index and the porosity volume fraction of the simply supported circular plate with evenly and unevenly distributed porosities.



**Figure 5.** The dependence of the fundamental dimensionless frequencies  $\lambda_0$  of the free axisymmetric (n = 0) and non-axisymmetric (n = 1) vibrations on selected values of the power-law index and the porosity volume fraction of the sliding supported circular plate with evenly and unevenly distributed porosities.



**Figure 6.** The dependence of the fundamental dimensionless frequencies  $\lambda_0$  of the free axisymmetric (n = 0) and non-axisymmetric (n = 1) vibrations on selected values of the power-law index and the porosity volume fraction of the free circular plate with evenly and unevenly distributed porosities.

n	λ		g								
		<i>/</i> .	1	2	3	4	5	$\infty$			
	$\lambda_0$	Present [27]	7.797 8.498	7.090 8.123	6.867 7.911	6.777 7.733	6.724 7.573	5.199 -			
0	$\lambda_1$	Present [27]	30.357 33.086	27.604 31.625	26.737 30.798	26.386 30.107	26.177 29.485	20.243			
	$\lambda_2$	Present [27]	68.012 74.127	61.845 70.855	59.902 69.002	59.116 67.453	58.649 66.059	45.352			
1	$\lambda_0 \ \lambda_1 \ \lambda_2$	Present	16.228 46.430 91.655	14.756 42.219 83.344	14.292 40.893 80.725	14.105 40.357 79.667	13.993 40.038 79.037	10.821 30.961 61.118			

Table 6. The dimensionless frequencies of the clamped perfect FGM circular plate.

Table 7. The dimensionless frequencies of the simply supported perfect FGM circular plate.

п	λ		g							
			1	2	3	4	5	$^{\infty}$		
	$\lambda_0$	Present [27]	3.767 4.105	3.425 3.924	3.317 3.821	3.274 3.736	3.248 3.658	2.512		
0	$\lambda_1$	Present [27]	22.685 24.724	20.628 23.633	19.980 23.015	19.717 22.498	19.562 22.033	15.127		
	$\lambda_2$	Present [27]	56.602 61.692	51.470 58.968	49.853 57.426	49.199 56.137	48.810 54.977	37.744		
1	$\begin{array}{c} \lambda_0 \\ \lambda_1 \\ \lambda_2 \end{array}$	Present	10.608 37.003 78.446	9.646 33.648 71.332	9.343 32.591 69.091	9.220 32.163 68.185	9.147 31.909 67.646	7.074 24.675 52.310		

Table 8. The dimensionless frequencies of the free perfect FGM circular plate.

n	λ	<i>g</i>								
	71	1	2	3	4	5	$\infty$			
	$\lambda_0$	6.872	6.248	6.052	5.973	5.926	4.582			
0	$\lambda_1$	29.343	26.682	25.844	25.505	25.303	19.567			
	$\lambda_2$	66.979	60.905	58.992	58.218	57.757	44.663			
	$\lambda_0$	15.628	14.211	13.764	13.584	13.476	10.421			
1	$\lambda_1$	45.653	41.513	40.209	39.682	39.368	30.443			
	$\lambda_2$	90.799	82.565	79.971	78.922	78.298	60.547			

Table 9. The dimensionless frequencies of the perfect FGM circular plate with sliding support.

n	λ	g								
		1	2	3	4	5	$\infty$			
	$\lambda_0$	11.206	10.190	9.870	9.740	9.663	7.473			
0	$\lambda_1$	37.568	34.161	33.088	32.654	32.396	25.051			
	$\lambda_2$	79.000	71.836	69.579	68.667	68.124	52.680			
	$\lambda_0$	2.352	2.139	2.072	2.045	2.029	1.568			
1	$\lambda_1$	21.676	19.711	19.091	18.841	18.692	14.454			
	$\lambda_2$	55.612	50.569	48.981	48.338	47.956	37.084			

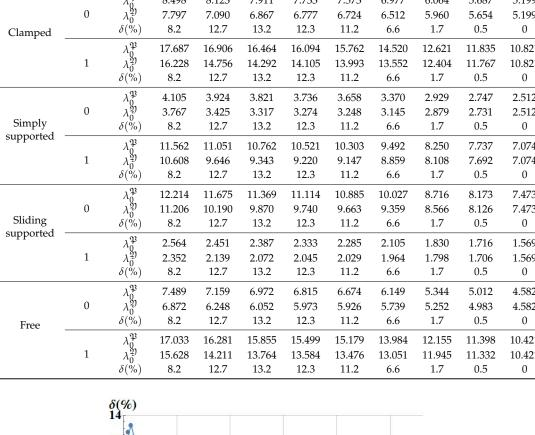
The fundamental dimensionless frequencies of the perfect FGM circular plates with and without the effect of the coupling in-plane and transverse displacements obtained for selected values of the power-law index and diverse boundary conditions are presented in Table 10. Additionally, the differences (errors) between obtained results were calculated according to the equation:

$$\delta(\%) = \left| \frac{\lambda_0^{\mathfrak{P}} - \lambda_0^{\mathfrak{P}}}{\lambda_0^{\mathfrak{P}}} \right| \cdot 100\%, \tag{52}$$

where  $\lambda_0^{\mathfrak{P}}$  and  $\lambda_0^{\mathfrak{P}}$  are the fundamental dimensionless frequencies of the perfect FGM circular plate without and with effect of the coupling in-plane and transverse displacements, respectively. Figure 7 presents the dependence of the differences (errors) between obtained results for the power-law index  $g \ge 0.$ 

Table 10. The differences between the fundamental dimensionless frequencies of the perfect FGM circular plates with and without effect of the coupling in-plane and transverse displacements.

g BCs n λ 1 2 3 4 5 10 30 60  $\infty$  $\lambda_0^{\mathfrak{P}}$  $\lambda_0^{\mathfrak{P}}$ 8.498 8.123 7.911 7.733 7.573 6.977 6.064 5.687 5.199 0 7.797 7.090 6.867 6.777 6.724 6.512 5.960 5.654 5.199  $\delta(\%)$ 8.2 12.7 13.2 12.3 11.2 6.6 1.7 0.5 0 Clamped  $\begin{array}{c} \lambda_0^{\mathfrak{P}} \\ \lambda_0^{\mathfrak{P}} \\ \lambda_0^{\mathfrak{P}} \\ \delta(\%) \end{array}$ 17.687 16.906 15.762 14.520 12.621 11.835 10.821 16.464 16.094 1 16.228 14.756 14.292 12.404 11.767 10.821 14.105 13.993 13.552 8.2 12.7 13.2 12.3 11.2 1.70.5 0 6.6  $\begin{array}{c}\lambda_{0}^{\mathfrak{P}}\\\lambda_{0}^{\mathfrak{P}}\\\delta(\%)\end{array}$ 4.105 3.924 2.929 2.747 2.512 3.821 3.736 3.658 3.370 0 3.767 3.425 3.317 3.274 3.248 3.145 2.879 2.731 2.512 Simply 8.2 12.7 13.2 12.3 11.2 6.6 1.70.5 0 supported  $\begin{array}{c} \lambda_0^{\mathfrak{P}} \\ \lambda_0^{\mathfrak{P}} \\ \lambda_0^{\mathfrak{P}} \\ \delta(\%) \end{array}$ 11.562 11.051 10.762 7.074 10.521 10.303 9.492 8.250 7.737 1 10.608 9.646 9.343 9.220 8.108 7.692 7.074 9.147 8.859 8.2 12.7 13.2 12.3 11.2 6.6 1.70.5 0  $\lambda_0^{\mathfrak{P}}$  $\lambda_0^{\mathfrak{P}}$ 12.214 11.675 11.369 11.114 10.885 10.027 8.716 8.173 7.473 0 11.206 10.190 9.870 9.740 9.663 9.359 8.566 8.126 7.473 Sliding  $\delta(\%)$ 8.2 12.7 13.2 12.3 11.2 6.6 1.70.5 0 supported  $\lambda_0^{\mathfrak{P}}$   $\lambda_0^{\mathfrak{P}}$   $\delta(\%)$ 2.564 2.451 2.387 2.333 2.285 2.105 1.830 1.716 1.569 1 2.352 2.139 2.072 2.045 2.029 1.964 1.798 1.706 1.569 8.2 12.7 13.2 12.3 11.2 6.6 1.70.5 0  $\lambda_0^{\mathfrak{P}}$  $\lambda_0^{\mathfrak{P}}$ 7.489 7.159 6.972 6.815 6.674 6.149 5.344 5.012 4.582 0 6.872 6.248 6.052 5.973 5.926 5.739 5.252 4.983 4.582  $\delta(\%)$ 8.2 12.7 13.2 12.3 11.2 6.6 1.70.5 0 Free 17.033 16.281 15.855 15.499 15.179 13.984 12.155 11.398 10.421 1 15.628 14.211 13.764 13.584 13.051 11.945 11.332 10.421 13.476 8.2 12.7 13.2 12.3 11.2 6.6 1.70.5 0



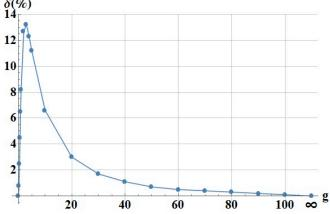


Figure 7. The dependence of the differences (errors) between the fundamental dimensionless frequencies of the perfect FGM circular plate without  $(\lambda_0^{\mathfrak{P}})$  and with  $(\lambda_0^{\mathfrak{P}})$  effect of the coupling in-plane and transverse displacements for diverse values of the power-law index.

## 7. Discussion

#### 7.1. Imperfect FGM Circular Plate

The numerical results for the fundamental dimensionless frequencies of the porous FGM circular plates presented in Tables 2–5 and Figures 3–6 show the following dependences:

- the fundamental eigenfrequency  $\lambda_0$  of the axisymmetric and non-axisymmetric vibrations of the circular plate decreases with the increasing value of the power-law index *g* for the two considered distributions of porosities and all considered values of the porosity volume fraction  $\psi$ ;
- for the evenly distributed porosities, the fundamental eigenfrequency  $\lambda_0$  of the axisymmetric and non-axisymmetric vibrations of the plate increases with the increasing value of the porosity volume fraction  $\psi$  for  $g \in [0, 0.4]$  and decreases for  $g \in [0.6, 5]$ ;
- for the unevenly distributed porosities, the fundamental eigenfrequency  $\lambda_0$  of the axisymmetric and non-axisymmetric vibrations of the plate increases with the increasing value of the porosity volume fraction  $\psi$  for  $g \in [0, 1]$  and decreases for  $g \in [2, 5]$ ;
- the influence of values of the porosity volume fraction  $\psi$  on the values of the fundamental eigenfrequency  $\lambda_0$  of the axisymmetric and non-axisymmetric vibrations of the plate is smaller for the unevenly distributed porosities than for the evenly distributed porosities;
- for the evenly distributed porosities, the fundamental eigenfrequency  $\lambda_0$  of the axisymmetric and non-axisymmetric vibrations of plate decreases faster for  $\psi = 0.3$  with the increasing values of the power-law index *g* than for  $\psi = \{0, 0.1, 0.2\}$ ;
- for the unevenly distributed porosities, the fundamental eigenfrequency  $\lambda_0$  of the axisymmetric and non-axisymmetric vibrations of the plate decreases slowly with the increasing values of the power-law index *g* for all considered values of the porosity volume fraction  $\psi$ .

The observed dependences exist because of the diverse influence of porosity distributions, values of the power-law index and the porosity volume fraction on decreasing (increasing) the ratios of mass to stiffness of the considered circular plates. The all observed dependences are independent of the considered boundary conditions which influence only the values of the dimensionless frequencies of the plate.

#### 7.2. Perfect FGM Circular Plate

It can be observed that the values of dimensionless frequencies of the perfect FGM circular plates obtained by omitting the effect of coupling in-plane and transverse displacements are higher than the values of the dimensionless frequencies of the considered plate with the coupling effect. The differences (errors) between the calculated dimensionless frequencies of free axisymmetric and non-axisymmetric vibration of the perfect FGM circular plate with and without the coupling effect are significant for the power-law index  $g \in [0, 20]$ , but, for  $g \in [20, \infty]$ , these differences decrease from 2% to 0%. It can be observed from Table 10 that the differences between the calculated dimensionless frequencies are independent of the modes of vibrations and the boundary conditions of the considered circular plate.

#### 8. Conclusions

This paper presents the influence of two different types of distribution of porosities on the free vibrations of the thin functionally graded circular plate with clamped, simply supported, sliding supported, and free edges. To this aim, the boundary value problem was formulated and a solution was obtained in the exact form. The universal multiparametric characteristic equations were defined using the properties of the multiparametric general solution obtained for the plate with even and uneven distribution of porosities. The effects of the power-law index, the volume fraction index and diverse boundary conditions on the values of the dimensionless frequencies of the free axisymmetric and non-axisymmetric vibrations of the circular plate were comprehensively studied. Additionally, the

influences of the power-law index and different boundary conditions on the values of dimensionless frequencies of the FGM circular plate without porosities were also presented.

The presented multiparametric analytical approach can be effectively applying for free vibration of circular and annular plates with other diverse models of an FGM and FGM porous material. The material parameters can be modeled via the exponential or sigmoid functions, as well as Mori–Tanaka functions or other homogenization techniques [39–44]. Diverse applied homogenization techniques only have an influence on the forms of the final replaced plate's stiffnesses and directly on the function  $\mathfrak{M}_i$  presented in the obtained general solution in the present paper. It will be the goal of future papers.

The obtained multiparametric general solution will allow for studying the influences of diverse additional complicating effects such as stepped thickness, cracks, additional mounted elements expressed by only additional boundary conditions on the dynamic behavior of the porous functionally graded circular and annular plates. The exact frequencies of vibration presented in non-dimensional form can serve as benchmark values for researchers and engineers to validate their analytical and numerical methods applied in design and analysis of porous functionally graded structural elements.

**Author Contributions:** Formal analysis, K.K.Ż. and P.J.; Investigation, K.K.Ż. and P.J.; Methodology, K.K.Ż.; Visualization, P.J.; Writing—original draft, K.K.Ż. and P.J.

**Funding:** This research was funded by the Ministry of Science and Higher Education, Poland, grant number S/WM/4/2017.

Conflicts of Interest: The authors declare no conflict of interest.

#### References

- Zhu, J.; Lai, Z.; Yin, Z.; Jeon, J.; Lee, S. Fabrication of ZrO<sub>2</sub>-NiCr functionally graded material by powder metallurgy. *Mater. Chem. Phys.* 2001, 68, 130–135. [CrossRef]
- 2. Wattanasakulpong, N.; Prusty, B.G.; Kelly, D.W.; Hoffman, M. Free vibration analysis of layered functionally graded beams with experimental validation. *Mater. Des.* **2012**, *36*, 182–190. [CrossRef]
- Jabbari, M.; Farzaneh Joubaneh, E.; Khorshidvand, A.R.; Eslami, M.R. Buckling analysis of porous circular plate with piezoelectric actuator layers under uniform radial compression. *Int. J. Mech. Sci.* 2013, 70, 50–56. [CrossRef]
- Khorshidvand, A.R.; Farzaneh Joubaneh, E.; Jabbari, M.; Eslami, M.R. Buckling analysis of a porous circular plate with piezoelectric sensor–actuator layers under uniform radial compression. *Acta Mech.* 2014, 225, 179–193. [CrossRef]
- 5. Mojahedin, A.; Farzaneh Joubaneh, E.; Jabbari, M. Thermal and mechanical stability of a circular porous plate with piezoelectric actuators. *Acta Mech.* **2014**, *225*, 3437–3452. [CrossRef]
- Behravan Rad, A.; Shariyat, M. Three-dimensional magneto-elastic analysis of asymmetric variable thickness porous FGM circular plates with non-uniform tractions and Kerr elastic foundations. *Compos. Struct.* 2015, 125, 558–574. [CrossRef]
- 7. Barati, M.R.; Sadr, M.H.; Zenkour, A.M. Buckling analysis of higher order graded smart piezoelectric plates with porosities resting on elastic foundation. *Int. J. Mech. Sci.* **2016**, *117*, 309–320. [CrossRef]
- Mechab, I.; Mechab, B.; Benaissa, S.; Serier, B.; Bachir Bouiadjra, B. Free vibration analysis of FGM nanoplate with porosities resting on Winkler Pasternak elastic foundations based on two-variable refined plate theories. *J. Braz. Soc. Mech. Sci. Eng.* 2016, *38*, 2193–2211. [CrossRef]
- 9. Mojahedin, A.; Jabbari, M.; Khorshidvand, A.R.; Eslami, M.R. Buckling analysis of functionally graded circular plates made of saturated porous materials based on higher order shear deformation theory. *Thin-Walled Struct.* **2016**, *99*, 83–90. [CrossRef]
- 10. Wang, Y.Q.; Zu, J.W. Vibrations behaviors of functionally graded rectangular plates with porosities and moving in thermal environment. *Aerosp. Sci. Technol.* **2017**, *69*, g550–g562. [CrossRef]
- Gupta, A.; Talha, M. Influence of porosity on the flexural and vibration response of gradient plate using nonpolynomial higher-order shear and normal deformation theory. *Int. J. Mech. Mater. Des.* 2017, 14, 277–296. [CrossRef]

- 12. Wang, Y.Q.; Zu, J.W. Vibration characteristics of moving sigmoid functionally graded plates containing porosities. *Int. J. Mech. Mater. Des.* **2018**, *14*, 473–489. [CrossRef]
- 13. Ebrahimi, F.; Jafari, A.; Barati, M.R. Free vibration analysis of smart porous plates subjected to various physical fields considering neutral surface position. *Arab. J. Sci. Eng.* **2017**, *42*, 1865–1881. [CrossRef]
- 14. Feyzi, M.R.; Khorshidvand, A.R. Axisymmetric post-buckling behavior of saturated porous circular plates. *Thin-Walled Struct.* **2017**, *112*, 149–158. [CrossRef]
- 15. Wang, Y.Q.; Zu, J.W. Large-amplitude vibration of sigmoid functionally graded thin plates with porosities. *Thin-Walled Struct.* **2017**, *119*, 911–924. [CrossRef]
- 16. Wang, Y.Q.; Wan, Y.H.; Zhang, Y.F. Vibrations of longitudinally travelling functionally graded material plates with porosities. *Eur. J. Mech. A/Solids* **2017**, *66*, 55–68. [CrossRef]
- 17. Ebrahimi, F.; Jafari, A.; Barati, M.R. Vibration analysis of magneto-electro-elastic heterogeneous porous material plates resting on elastic foundations. *Thin-Walled Struct.* **2017**, *119*, 33–46. [CrossRef]
- Shahverdi, H.; Barati, M.R. Vibration analysis of porous functionally graded nanoplates. *Int. J. Eng. Sci.* 2017, 120, 82–99. [CrossRef]
- Shojaeefard, M.H.; Googarchin, H.S.; Ghadiri, M.; Mahinzare, M. Micro temperature-dependent FG porous plate: Free vibration and thermal buckling analysis using modified couple stress theory with CPT and FSDT. *Appl. Math. Model.* 2017, *50*, 633–655. [CrossRef]
- 20. Barati, M.R.; Shahverdi, H. Nonlinear vibration of nonlocal four-variable graded plates with porosities implementing homotopy perturbation and Hamiltonian methods. *Acta Mech.* **2018**, 229, 343–362. [CrossRef]
- 21. Kiran, M.C.; Kattimani, S.C.; Vinyas, M. Porosity influence on structural behaviour of skew functionally graded magneto-electro-elastic plate. *Compos. Struct.* **2018**, *191*, 36–77. [CrossRef]
- 22. Cong, P.H.; Chien, T.K.; Khoa, N.D.; Duc, N.D. Nonlinear thermomechanical buckling and post-buckling response of porous FGM plates using Reddy's HSDT. *Aerosp. Sci. Technol.* **2018**, 77, 419–428. [CrossRef]
- Kiran, M.C.; Kattimani, S.C. Assessment of porosity influence on vibration and static behaviour of functionally graded magneto-electro-elastic plate: A finite element study. *Eur. J. Mech. A/Solids* 2018, 71, 258–277. [CrossRef]
- 24. Arshid, E.; Khorshidvand, A.R. Free vibration analysis of saturated porous FG circular plates integrated with piezoelectric actuators via differential quadrature method. *Thin-Walled Struct.* **2018**, 125, 220–233. [CrossRef]
- Shahsavari, D.; Shahsavari, M.; Li, L.; Karami, B. A novel quasi-3D hyperbolic theory for free vibration of FG plates with porosities resting on Winkler/Pasternak/Kerr foundation. *Aerosp. Sci. Technol.* 2018, 72, 134–149. [CrossRef]
- 26. Ebrahimi, F.; Rastgo, A. An analytical study on the free vibration of smart circular thin FGM plate based on classical plate theory. *Thin-Walled Struct.* **2008**, *46*, 1402–1408. [CrossRef]
- 27. Lal, R.; Ahlawat, N. Axisymmetric vibrations and buckling analysis of functionally graded circular plates via differential transform method. *Eur. J. Mech. A/Solids* **2015**, *52*, 85–94. [CrossRef]
- 28. Lal, R.; Ahlawat, N. Buckling and vibration of functionally graded non-uniform circular plates resting on Winkler foundation. *Lat. Am. J. Solids Struct.* **2015**, *12*, 2231–2258. [CrossRef]
- 29. Żur, K.K. Quasi-Green's function approach to free vibration analysis of elastically supported functionally graded circular plates. *Compos. Struct.* **2018**, *183*, 600–610. [CrossRef]
- 30. Żur, K.K. Free vibration analysis of elastically supported graded annular plates via quasi-Green's function method. *Compos. Part B* 2018, 144, 37–55. [CrossRef]
- 31. Reddy, J.N.; Wang, C.M.; Kitipornchai, S. Axisymmetric bending of functionally graded circular and annular plates. *Eur. J. Mech. A/Solids* **1999**, *18*, 185–199. [CrossRef]
- 32. Wattanasakulong, N.; Chaikittiratana, A. Flexural vibration of imperfect functionally graded beams based on Timoshenko beam theory: Chebyshev collocation method. *Meccanica* **2015**, *50*, 1331–1342. [CrossRef]
- 33. Delale, F.; Erdogan, F. The crack problem for a non-homogeneous plane. *Asme J. Appl. Mech.* **1983**, *50*, 609–614. [CrossRef]
- 34. Reddy, J.N. Theory and Analysis of Elastic Plates and Shells; CRC Press: Boca Raton, FL, USA, 2006.
- 35. Wu, T.Y.; Liu, G.R. Free vibration analysis of circular plates using generalized differential quadrature rule. *Comput. Methods Appl. Mech. Eng.* **2002**, *191*, 5365–5380. [CrossRef]
- Yalcin, H.S.; Arikoglu, A.; Ozkol, I. Free vibration analysis of circular plates by differential transformation method. *Appl. Math. Comput.* 2009, 212, 377–386. [CrossRef]

- 37. Zhou, Z.H.; Wong, K.W.; Xu, X.S.; Leung, A.Y.T. Natural vibration of circular and annular thin plates by Hamiltonian approach. *J. Sound Vib.* **2011**, *330*, 1005–1017. [CrossRef]
- 38. Duan, G.; Wang, X.; Jin, C. Free vibration analysis of circular thin plates with stepped thickness by the DSC element method. *Thin-Walled Struct.* **2014**, *85*, 25–33. [CrossRef]
- 39. Mori, T.; Tanaka, K. Average stress in matrix and average elastic energy of materials with misfitting inclusions. *Acta Metall.* **1973**, *21*, 571–574. [CrossRef]
- 40. Chung, Y.L.; Chi, S.H. The residual stress of functionally graded materials. *J. Chin. Inst. Civ. Hydraul. Eng.* **2001**, *13*, 1–9.
- 41. Chi, S.H.; Chung, Y. Mechanical behavior of functionally graded material plates under transverse load—Part I: Analysis. *Int. J. Solids Struct.* **2006**, *43*, 3657–3674. [CrossRef]
- 42. Ke, L.-L.; Wang, Y.-S.; Yang, J.; Kitipornchai, S. Nonlinear free vibration of size-dependent functionally graded nanobeams. *Int. J. Eng. Sci.* 2012, *50*, 256–267. [CrossRef]
- 43. Hornung, U. Homogenization and Porous Media; Springer: Berlin, Germany, 1997.
- 44. Adrianov, I.V.; Awrejcewicz, J.; Danishevskyy, V. *Asymptotical Mechanics of Composites: Modelling Composites without FEM*; Springer: Berlin, Germany, 2018.



© 2019 by the authors. Licensee MDPI, Basel, Switzerland. This article is an open access article distributed under the terms and conditions of the Creative Commons Attribution (CC BY) license (http://creativecommons.org/licenses/by/4.0/).