



# Article Changing Perceptions and Uses of "Companion Animal" Public and Pseudo-Public Spaces in Cities during COVID-19 Pandemic: The Case of Beijing

Haoxian Cai 🗅 and Wei Duan \*🗅

School of Landscape Architecture, Beijing Forestry University, Beijing 100083, China \* Correspondence: duanwei@bjfu.edu.cn

Abstract: This paper examines the debate over the place of "companion animal" public space in China's cities. With the COVID-19 outbreak, this debate has entered a new phase, where the social response to the outbreak may have fundamentally changed the public's use and perception of "companion animal" public and pseudo-public space. This paper combines quantitative and qualitative analysis of posts and comments on two of China's largest social media platforms with a big data approach, based on a case study in Beijing, China. There were statistically significant differences in the perception and use of "companion animal" public spaces and pseudo-public spaces before and after the pandemic. We attribute the impact of the pandemic on "companion animal" spaces to three pathways: changes in opportunity, changes in ability, and changes in motivation. We found that the pandemic led to an increase in the amount of time available to some people but a decrease in the amount of "companion animal" public space available due to the pandemic closure. In addition, the use of "companion animal" public spaces in pseudo-public spaces declined, while those located within the open urban green space on the city's outskirts stood out after the outbreak. With the normalisation of the pandemic, there will be new challenges for the development and operation of companion-animal-related public spaces in cities, which will be the next focus of research. In addition, governments and social media should work together to promote and support sustainable animal ethical practices to better respond to the crisis. These findings will help complement the urban services system and guide future planning, design, and evaluation of related spaces.

Keywords: public space; privatisation; companion animals; animal ethics; China; COVID-19

### 1. Introduction

Cities, as spaces where high densities of people and goods congregate, provide an important channel for spreading infectious diseases. Urbanisation promotes spatial overlap between hosts within vectors, which facilitates the rapid spread of pathogens [1], as recently shown by COVID-19. At least 60% of newly developing infectious illnesses are thought to be spread from wild to domesticated animals and people [2]. According to recent research investigations, it is likely that COVID-19 originates from zoonotic diseases [3]. In complex urban systems, urban livestock and pet-keeping practices, the mobility of animals in urban spaces, and the direct impact of urbanisation on their physical environment become driving forces that may generate diverse transmission chains at the wildlife-domestic animalhuman interface [1,4]. Among these, urban companion animals, the leading domestic animal species in urban spaces, have essential links and critical functions in the pandemic transmission interface. In contrast to rural regions, companion animals are completely included into family life in urban settings, where their living circumstances, such as free range and frequent outdoor activities, may result in intimate encounters between human and urban wildlife [5]. As a result, there is a renewed social debate about urban companion animals [6,7].



Citation: Cai, H.; Duan, W. Changing Perceptions and Uses of "Companion Animal" Public and Pseudo-Public Spaces in Cities during COVID-19 Pandemic: The Case of Beijing. *Land* 2022, 11, 1475. https://doi.org/ 10.3390/land11091475

Academic Editors: Francesca Ugolini and David Pearlmutter

Received: 14 August 2022 Accepted: 1 September 2022 Published: 3 September 2022

**Publisher's Note:** MDPI stays neutral with regard to jurisdictional claims in published maps and institutional affiliations.



**Copyright:** © 2022 by the authors. Licensee MDPI, Basel, Switzerland. This article is an open access article distributed under the terms and conditions of the Creative Commons Attribution (CC BY) license (https:// creativecommons.org/licenses/by/ 4.0/). The study of companion animals In urban spaces has a long history in academia. Since the development of zoogeography, the question of human–animal interactions in cities and how different urban spaces shape complex, mutually constructed human–companion animal relationships have been important research topics [8,9]. In the literature related to humans and companion animals, in public spaces, in particular, dogs have been a very important area of research [10], with research currently focusing on discussions around the dichotomous relationship between human and companion animal oppositions in urban spaces and the contradiction between better integrating dogs into social life and regulating their rights in urban space [6,11].

At the same time, debates about the end of public space have gradually come to the forefront with the rise of urban privatisation [12]. The most controversial of these is privately owned public open space (POPOS) or private public space (POPS), as opposed to publicly owned open spaces, such as parks and squares, which the government traditionally provides; it is an outdoor or semi-outdoor space on private land or private property, built and managed by private investment in exchange for public use through government incentives [12]. Therefore, some scholars have begun to examine the impact of the privatisation of urban public space on companion animal space, mainly from a politics of rights perspective. For example, Sue Donaldson has repeatedly discussed the negative impact of the privatisation of public space on animal rights, highlighting the significant practical and conceptual challenges facing "companion animal" public space [13]. Marie Carmen argues that the privatisation of public space has given capitalist corporations free reign over urban space to maximise their profits and infringe on the rights of companion animals [14]. "Companion animal" public space is a relatively new but growing area of urban research. In many countries, urban planners are beginning to incorporate this companion animal element into land use decisions, with "companion animal" public space being one of these [6]. In the United States, dog parks are common as "companion animal" public spaces in cities across the country [10,15]. However, most cities in China lack dedicated companion animal parks for humans to interact with their companion dogs, and thus the relevant spaces in China are all rather vague.

The shift from an agrarian to an industrial, post-industrial, digital society has primarily influenced the perception of companion animal spaces as "companion animal" public spaces. However, the COVID-19 outbreak seems to have been a turning point, with the government setting restrictions to limit social gatherings and crowding and to avoid contagion. People have experienced a degree of lockdown, and society has changed significantly in various ways [16,17]. The COVID-19 outbreak is likely to affect the perception and use of "companion animal" public spaces. The possible impact of COVID-19 on public space has been discussed in the literature [18–21]. However, there is still a lack of empirical research on the "companion animal" public space in China. Thus, in the Chinese context that is experiencing a new type of urbanism very different from that of the West [22,23], we based our social media data on Weibo and Xiaohongshu, using content analysis methods in conjunction with natural language (NLP) analysis and GIS spatial analysis to investigate the extent to which the epidemic will change the way people perceive and use "companion animal" public spaces and pseudo-public spaces. At the same time, we conducted semistructured in-depth interviews to support the validation and correction of the big data findings in order to conduct a more in-depth study. The results of this study will help to complement the functional system of urban services and guide the planning, design, and evaluation of related spaces in the future.

### 2. Materials and Methods

Beijing is one of China's most crowded and dynamic metropolises, with a relatively well-developed public space infrastructure. Then, as one of the most thriving real-estate markets in China, property values are well above the national average, with shopping centres and commercial complexes ranked in the top tier in China. High property values lead to gentrification, and there is a strong need for social isolation and spatial control of the city's pseudo-public spaces. In addition, as Beijing is the capital, it is also representative of the management of the pandemic. Thus, by choosing this city, we can better investigate the effectiveness of urban governance of public and pseudo-public spaces for "companion animals" during the outbreak.

As the study was conducted on "companion animals" in public and pseudo-public spaces, urban companion animals do not have language skills, so we turned to the owners who are closest to their companion animals and reflect their needs, as well as the public who have a close relationship with them. According to the China Pet Industry White Paper 2021, the number of pets in China is predicted to reach 220 million in 2022, with dogs accounting for the largest share. Therefore, we decided to study the pet dogs that are kept in the largest numbers and most studied in the literature. We first ruled out the questionnaire approach due to its inherent reliance on participant responses, as there may be issues of recall and social desirability bias [24]. In addition, the information received from participants is difficult to verify independently, especially for green space surveys in the parkland category, where there is a large margin of error [25]. There are also significant limitations to direct in situ observations, as samples outside of a given observation time cannot be reliably estimated, thus requiring multiple observations over different days and seasons to ensure reliability [26], and thus direct observation studies that require significant time and often lack longitudinal depth and breadth. At the same time, there are certain shortcomings in big data methods of measurement, which can be well compensated for by in-depth interviews [27]. In addition, Flick et al. mention that respondents' views are more likely to be expressed in a reasonably open design rather than in a standardised questionnaire [28]. Therefore, we selected a method of social media big data combined with semi-structured in-depth interviews to investigate. The method we chose has three advantages.

Firstly, our comprehensive research methodology allows us to collect a wealth of data. Social media data mining allows us to collect much larger volumes of data than traditional field research, and computational profiling of the data helps us to perceive better and identify the changing focus of urban perceptions and uses of public and pseudo-public spaces for "companion animals". Our analysis is based on verbatim and textual big data analysis, which allows us to fully reflect the media landscape on the subject of urban companion animals and urban multi-species interactions and relationships. The flexibility and adaptability of in-depth interviews allows us to obtain more in-depth information and evidence, and to explore more perspectives, layers, and dimensions of the issues uncovered by social media data.

Second, the study data we used are reliable and general. Due to the internet's ongoing development over the past few years, it has integrated into people's lives. The fast growth of social media and the widespread use of smartphones have created more and more well-liked and respected platforms for individuals to openly express their thoughts. New methods for comprehending the traits of social activity are made available by the large volume of data on social media. Textual data from social media create a large database of public impressions, including information that is challenging to obtain through conventional polls. In addition, the atmosphere on the internet is more relaxed and less morally constrained, which better reflects the true psychological state of the interviewees. In-depth interviews, although they may be subject to greater ethical and identity constraints, allow for more in-depth and repeated discussion of certain topics and an understanding of the reasons behind them. Fitting the results from the in-depth interviews to the big data, thus, allows for a high degree of accuracy and generalisability of the data.

Thirdly, social media data combined with a semi-structured in-depth interview approach have allowed us to reflect public perceptions during the outbreak accurately. The Chinese central government encouraged the populace to limit their exposure to public settings after the COVID-19 outbreak. Provincial and local governments have proceeded to create more stringent community access management measures in accordance with the central government's epidemic prevention plans, mandating the populace to remain indoors in order to further stop the spread of the virus. Popular social media has consequently evolved into the fundamental platforms for individuals to learn about the progression of the disease and share their opinions. Therefore, the greatest approach to comprehend public thoughts and attitudes during an outbreak is through textual data from social media. Additionally, because social media data are instantaneous, they may give quick and efficient feedback on shifts in perception as the pandemic develops. At the same time, the semi-structured in-depth interview approach makes up for the shortcomings of big data by providing a great deal of in-depth information compared to the relatively short and fast information conveyed by big data. It also provides a new perspective on public perceptions during the outbreak.

However, it is equally important to recognise the limits of our strategy. Highly diverse social media users occasionally influence and hold the perceptions of the general population, limiting the representativeness of social media data for profiling. In addition, the non-social-media-loving public may introduce more error into the analysis part of our big data study, thus limiting the generalisation of the findings. Moreover, the study is only at a preliminary stage, the scope of the study is limited to Beijing, China, and the number of respondents in the in-depth interviews is limited by the study and, thus, the sample size is small. In addition, the overall perspective of the study is from a macro perspective, and future research is needed to combine more methods for multiple perspectives and further segmentation.

Our research methodology was divided into primary data collection, data processing, data analysis (including natural language (NLP) analysis and spatial and content analysis), and semi-structured in-depth interviews, as shown in Figure 1. To collect data for the study, we used a Python web crawler to search the original text posted by Weibo and Xiaohongshu users from 1 May 2018 to 1 May 2022, restricting the search to Beijing, China, based on the two Chinese keywords "dog walking space" and "good places to walk your dog", with the time interval divided into before (January 2020) and after the outbreak, as shown in Appendix A Figure A1. We save the crawled blog data to a local server as the main data source. Weibo is one of the most important social media platforms in China. Similar to Twitter in its powerful interactive features and timely information updates, it has a significant impact on the organisation of social life and public opinion. In the textual resources of Weibo, key and commonly used words can reflect various public narratives and the extent to which the public pays attention to these narratives [29]. Xiaohongshu (Little Red Book), a lifestyle platform and consumer decision portal, can effectively complement and corroborate the Weibo data with its "place seeding" and how-to reviews. Our next step was to clean up the data by removing duplicate content and ads. We obtained a sample of 26,550 valid blog posts, of which 13,150 were posted before the pandemic and 13,400 during the pandemic, totalling over 4.4 million words.

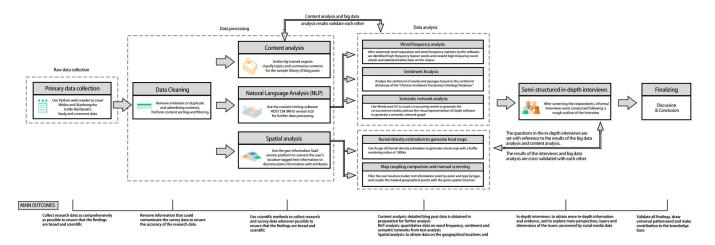


Figure 1. Framework diagram of research ideas.

For the data processing, we used the content mining software ROST CM (WHU version 6.0) to perform a natural language processing (NLP) analysis of the acquired textual material. The starting point for the content analysis was to identify the most frequently occurring semantic units in all the text material to provide an overview of potential research topics. Thus, the first NLP analysis we performed was a word frequency analysis. After building a custom lexicon relevant to the research subject, we filtered and segmented the crawled Weibo and Xiaohongshu text data. We removed auxiliary words (e.g., "due to", "this") and merged duplicate words (e.g., "don't" and "can't", "dog", and "hairy child"). High-frequency feature words regarding public perceptions of urban companion animals were identified through automatic software word separation and word frequency statistics. Eventually, we produced perceptual word cloud maps of the most commonly used words in the corpus, as shown in Figures 2 and 3, word frequency statistics for the top 40 words before and during the pandemic, as shown in Table 1 and Word frequency rose charts, shown in Figures 4 and 5.

Table 1. Frequency statistics	for the top 40 words befo	ore and during the pandemic.
-------------------------------	---------------------------	------------------------------

(Befo	ore the Outbreak)		(During the Outbreak)					
Rank	Word	Frequency	Rank	Word	Frequency			
1	Address	3562	1	Tickets	3120			
2	Dog walking	2819	2	Location	2916			
3	Traffic	2787	3	Parking	2752			
4	Parking	2680	4	Free	2353			
5	Tickets	2235	5	Pandemic	2073			
6	Beijing	1388	6	Dog walking	1687			
7	Netizen	1212	7	Weekends	1223			
8	Navigation	975	8	Camping	1089			
9	Kilometres	971	9	BBQ	986			
10	Hours	863	10	Picnics	957			
11	Support	851	11	Less and less	935			
12	Pet friendly	796	12	Pets	926			
13	Camping	785	13	Beijing	870			
14	Location	754	14	The park is huge	855			
15	Place	735	15	Photo shoots	823			
16	Photo-taking	653	16	Good places to go	812			
17	Minutes	640	17	Cost	801			
18	Travel with dogs	628	18	Recommended	763			
19	Today	617	19	Friendly	728			
20	Less crowded	603	20	Address	682			
21	District	579	21	Playability	656			
22	Disadvantages	562	22	Dogs	621			
23	Car journey	537	23	Blowing wind	607			
24	Pet friendly park	439	24	Lawn	583			
25	Tents	426	25	Recently	529			
26	Overall rating	423	26	Next to	514			
27	Kite flying	415	27	Cute pets	472			
28	Fees	389	28	Minutes	453			
29	Shiba Inu	354	29	Enjoy the flowers	422			
30	Free parking	341	30	Scenic spots	395			
31	Dogs can be walked	339	31	Enjoy the greenery	354			
32	Golden retriever	315	32	Everyone	351			
33	Self-drive	286	33	Around the area	315			
34	No entrance fee	283	34	Suitable for	278			
35	Recommended	274	35	Parking fees	263			
36	Route description	271	36	It's all about the dogs	251			
37	Parking lot	265	37	Leash	229			
38	Approximate	261	38	With hills and water	217			
39	Beijing Adoption	247	39	Specific location	214			
40	Opening hours	239	40	Tents	208			



Figure 2. Perceptive word cloud map (before the outbreak).



Figure 3. Perceptive word cloud map (during the outbreak).

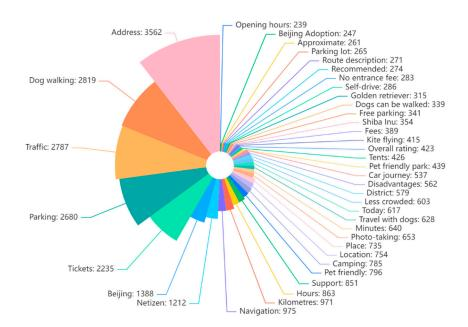


Figure 4. Word frequency rose chart (before the outbreak).

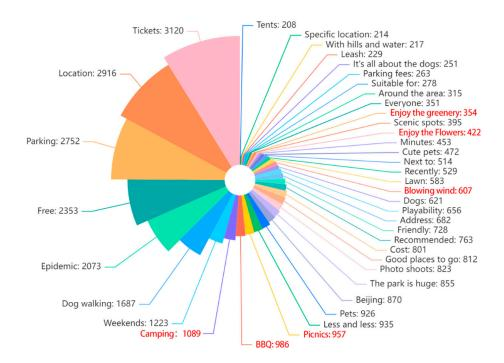


Figure 5. Word frequency rose chart (during the outbreak).

After reading the details of the sample of valid blog posts, we analysed the correlations between high-frequency words and used Wordcount V2 to generate a co-occurrence matrix of co-occurring words. Then, we used the visual representation of the Gephi software to generate semantic network diagrams, as shown in Figures 6 and 7. We then performed the sentiment analysis of text data by using a sentiment lexicon based on the Chinese Sentiment Vocabulary Ontology Library to understand the public's general feelings towards companion animal space, as shown in Figures 8 and 9, and Appendix A Figure A2.




Figure 6. Semantic network diagram (before the outbreak).




Figure 7. Semantic network diagram (during the outbreak).

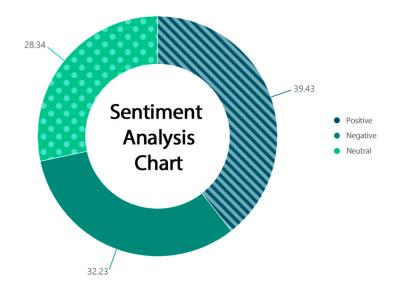


Figure 8. Sentiment analysis chart (before the outbreak).

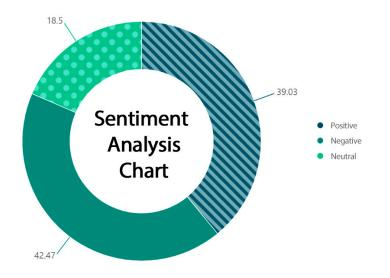
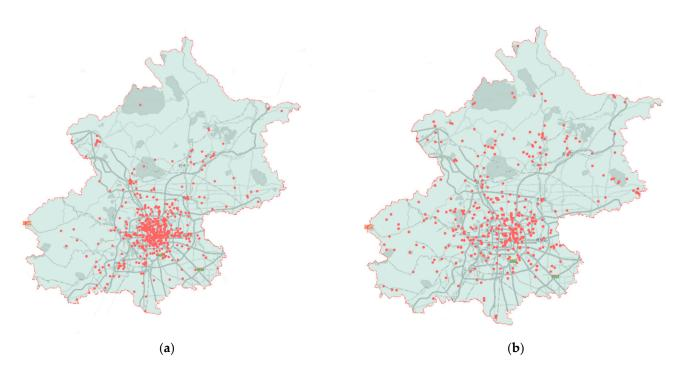
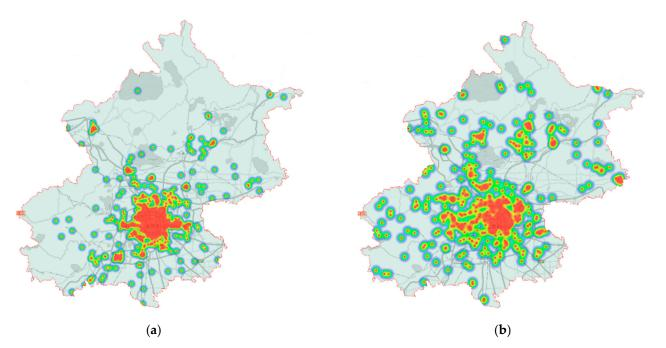


Figure 9. Sentiment analysis chart (during the outbreak).

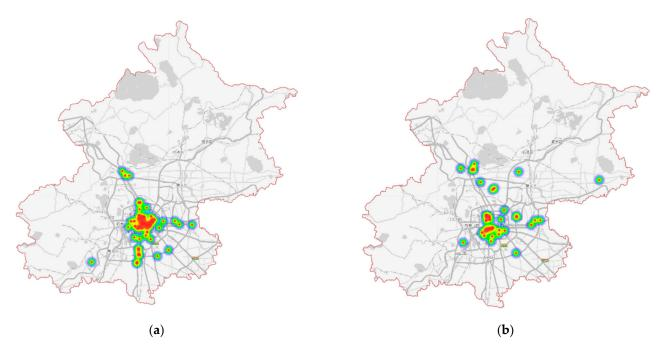
The next step is spatial analysis. We use the Yijingzhilian Geographic Information SaaS platform to convert the user-tagged location text information into discrete point information with attributes, as shown in Figure 10. In addition, to better present the visualisation results, we generated a heat map by Arch GIS kernel density analysis with a buffer rendering radius of 1000 m, as shown in Figure 11. In addition, we also identified, recorded, and analysed the marked points in the pseudo-public space, generating the heat map shown in Figure 12. Geotagging by users on social media is generally motivated by the idea of marking "places worth remembering", which is highly credible and representative [30]. The location of the user's marker reflects, to some extent, the number and spatial distribution of "companion animals" in public spaces. In addition, to further analyse the types of "companion animal" public spaces and improve the accuracy, we conducted a point-by-point screening to identify the classification and coupled the marked geographical points with the green space structure plan of Beijing, as shown in Figure 13.



**Figure 10.** (a) Geographical distribution of user markers (before the outbreak); (b) geographical distribution of user markers (during the outbreak).



**Figure 11.** (**a**) Heat map of the geographic distribution of user markers (before the outbreak); (**b**) heat map of the geographic distribution of user markers (during the outbreak).



**Figure 12.** (a) Heat map of the distribution of pseudo-public space markers (before the outbreak); (b) heat map of the distribution of pseudo-public space markers (during the outbreak).

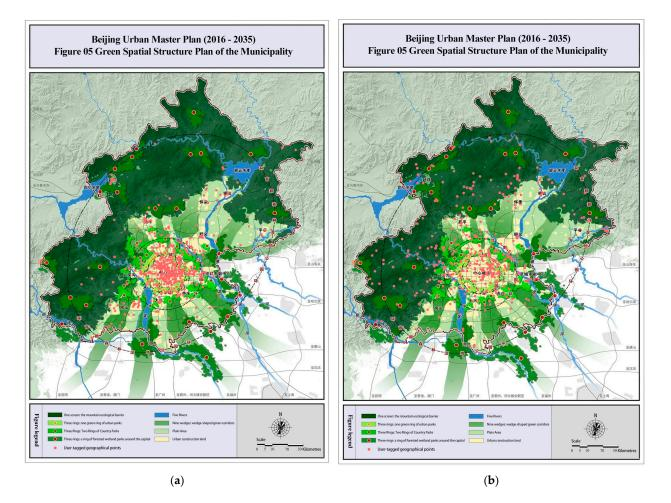


Figure 13. (a) Coupling of user geographic markers and planning maps (before the outbreak);(b) coupling of user geographic markers and planning maps (during the outbreak).

Then, a content analysis and topic summary of the sample database of blog posts were conducted by uniformly trained experts. In order to raise accuracy, the topics in the sample database were individually identified by three experts. Cross-referencing was carried out after the identification was completed. In the case of inconsistent themes, experts proofread and discussed until an agreed outcome was reached. We then used the detailed blog post data combined with the results of the big data analysis to interpret relevant social dynamics that reflect public perceptions of the relationship between public and pseudo-public spaces for urban companion animals and COVID-19.

As a final step, we invited respondents to participate in in-depth interviews, Sargeant defined how to ensure the quality of qualitative research participants [31], and we built on his work to select participants who could best inform our research questions and improve our understanding of changes in public perception and use of "companion animal" public spaces and pseudo-public spaces before and after the outbreak. For example, the inclusion criteria for respondents were Beijing residents, having lived with the dogs for more than 6 months before and during the outbreak, being between 18 and 60 years old, etc. Due to the impact of the epidemic containment, we mainly used Tencent Meetings online face-to-face and telephone interviews. This is considered one of the safest methods compared to the restrictions of movement and risk of infection that would result from more traditional faceto-face public surveys. A total of 12 Beijing residents were interviewed in semi-structured indepth interviews. Consistent with rooting theory, we used a maximum variation sampling strategy to select residents with different lifestyles and conditions, aiming to provide a variety of perspectives. We did not offer any remuneration or incentives to participants. Interviews with respondents ranged from 19 to 33 min in length and were conducted by two interviewers working together in a semi-structured question-and-answer format, divided into an interviewer who was responsible for the interview and an interviewer who was responsible for recording and asking additional questions. We used digital equipment for recording and further transcription and manual thematic coding. All participants gave verbal and written consent to record their interview sessions and followed their views on whether to anonymise their identities. Similar studies, such as C Mayen Huerta et al. [32] and Charlotte Collins et al. [33], have used in-depth interviews to better understand the association between UGS use and other variables. To enhance the scientific validity of the interview questions, we drew, in part, on the Monash Dog Owner Relationship Scale (MDORS) developed by Fleur Dwyer et al. in designing the questions [34]. The use of this scale allows researchers to increase their understanding of human–companion dog relationships by allowing direct comparisons between groups of participants from different demographic or cultural contexts. We also refer, in part, to the Development and Reliability of the Dogs and Physical Activity (DAPA) Tool developed by Hayley E. Cutt et al., which can be used to retest individual, social context, physical environment, and policy-related factors that influence dog owners' dog walking behaviour confidence assessment [35]. The in-depth interview questions consisted of several basic sections, as shown in Appendix A Figure A3, with the questions being fine-tuned to the respondents. The first part collected information about the interviewees and their families, educational level, employment status, and dog status; the second part asked about the general and material impact of the epidemic on the perception and use of the "companion animal" space by the respondents and their pets. In the third part, the focus of the survey was on the mental and psychological effects.

### 3. Results

We derived perceptual word cloud maps before and during the pandemic by performing word frequency analysis on the cleaned social media data for NLP analysis, as shown in Figures 2 and 3. In this case, the frequency of words in the text is proportional to their size. During the COVID-19 outbreak, for the public space of "companion animals", the preoutbreak crawl showed that the most frequently used words were "Address", "Traffic", "Dog walking", "Parking", and "Tickets". We can see that accessibility and ease of parking are the top priorities for people choosing public spaces for companion animals. There is also much discussion of dog-related topics, such as "Dog hunting", "Chinese Field Dogs", and "Walking dogs without a leash", to name a few popular and common topics.

Surprisingly, the results of the post-pandemic word frequency survey show that words such as "Tickets", "Location", "Parking", and "Free" continue to top the list of words that express dog owners' strong need for "companion animal" public space, while the frequency of activities such as "Camping", "BBQ", "Picnic", and "Blowing wind" and so on has also increased significantly, as shown in Figures 4 and 5. In contrast to public opinion during the pandemic, where public perceptions of urban companion animals tended to be mainly negative experiences [6], for dog owners in Beijing, the word "epidemic" is also at the top of the list, but it is clearly not the main focus of attention. Perhaps as a result of the normalisation of the pandemic, many dog owners tend to see the "epidemic" simply as a social backdrop, focusing mainly on helping their dogs to find new outdoor spaces or as an after-dinner talker, such as "I can't get out of Beijing because of the epidemic, but I went to Shentang Yu at the weekend, which is one of the few pet-friendly places, and I highly recommend it." "It's rare to see a dog wearing a breathing mask, lol." "Taking Old Man Bear (dog's name) for a walk after lunch, I met Tammy's mother in full armor walking her dog in the yard too!".

To further explore issues related to public perception, we conducted a semantic network analysis of high-frequency words before and after the pandemic, as shown in Figures 6 and 7. We can easily see that, before and during the pandemic, the semantic network diagram presents a distinct core, basically with several core words as a group expanding outwards diffusely. The hierarchical relationships between the core words are relatively similar. After careful analysis, we identified that "Address", "Traffic", "Park", "Navigation", and "Parking lot" were strongly correlated with each other before the pandemic. Meanwhile, during the pandemic, "Tickets", "Friendly", "Location", "Pandemic", "Parking", "Dog", and "Lawn" have a strong correlation between the words.

In addition, we conducted sentiment analysis on the blog posts before and after the pandemic, mainly analysing the sentiment polarity (i.e., positive, neutral, and negative sentiment) and sentiment intensity of the words with sentiment components within each utterance, and then calculated the total value of each utterance to determine its sentiment category. In order to determine the overall attitude and sentiment tendency of the total opinion data sample, we statistically integrated all statements, as shown in Figures 8 and 11, and found that, before the pandemic, positive sentiment accounted for 39.43% (5283), negative sentiment accounted for 32.23% (4318), and neutral sentiment accounted for 28.34% (3799). During the pandemic, the proportion of positive sentiments was 39.03% (5132), negative sentiments 42.47% (5584), and neutral sentiments 18.5% (2434). We can see that, especially during the pandemic, most bloggers expressed more personal sentiment on the topic of "companion animals" in public spaces, with negative sentiment increasing by 10.24%.

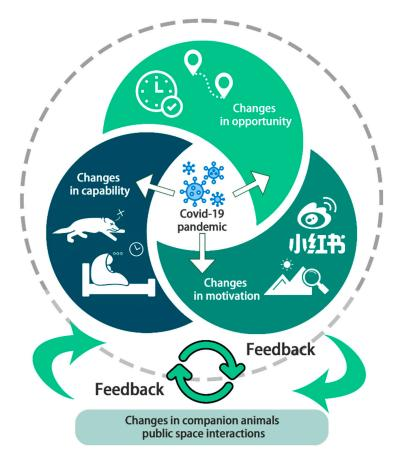
Subsequently, in order to analyse the number and spatial distribution of "companion animal" public spaces, we extracted the geographical locations marked by users from social media data, with a total of 1586 valid points, including 749 before and 837 during the pandemic, as shown in Figure 10. Heat maps were generated to better present the results, as shown in Figure 11. It is clear that the prominent distribution locations were in the urban areas of Beijing, both before and during the pandemic. However, when it comes to identifying the types of "companion animal" public spaces before and after the pandemic, we find that the largest proportion of points is still in scenic areas and parks, with 83% (621) before the pandemic and 91% (761) during the pandemic. In contrast, the remaining points are mainly in pseudo-public spaces, such as shopping plazas and public spaces attached to buildings and certain streets. Comparing the heat maps before and during the pandemic, as shown in Figure 11, it is clear that the density of geographic markers in the built-up area decreases and the density of markers in the surrounding areas increases. After coupling the markers with the Green Spatial Structure Plan in Beijing Urban Master Plan (2016–2035), as shown in Figure 13, we can find that the markers in the peripheral areas are mainly located in parks and green areas, as well as major scenic spots, which coincides with our

differentiation of marker types. Comparing the heat map of pseudo-public space markers, we can also find that the proportion of pseudo-public space has a clear tendency to decrease during the pandemic compared to the pre-pandemic period, as shown in Figure 12.

Afterwards, the content of the blogs was evaluated by uniformly trained experts and the posts were categorised into two themes: 1. the need for and feelings about public spaces for "companion animals" and 2. the experience of owning a companion animal. Finally, following semi-structured in-depth interviews, three central themes were identified: 1. changes in time and space for dog walking, 2. changes in motivations and attitudes towards dog walking, and 3. crisis management of pets during epidemics. Based on these three themes and the results of the analysis above, we continue in the next section of the discussion with a further analysis of the changing perceptions and use of public and pseudo-public spaces for "companion animals" in the city.

### 4. Discussion

The pandemic has profoundly changed public perceptions and usage of public and pseudo-public spaces for "companion animals". After reading all the comments, combined with the results of the big data analysis and the results of the in-depth interviews, referring to the COM-B behavioural model developed by Michie et al. [36], we conclude that the impact of the pandemic on the dynamics of direct interaction between humans and their pets with "companion animal" public and pseudo-public spaces can be summarised in three distinct but not mutually exclusive pathways: changes in opportunity, changes in capacity, and changes in motivation, as in Figure 14. Of course, the intensity and direction of these three pathways may vary considerably depending on demographic, regional, and national socioeconomic, political, cultural, and social factors and environmental factors, and potentially relevant changes in severity and response to the pandemic.



**Figure 14.** A conceptual framework of pandemic influences on the direct interaction of humans and their pets with "companion animals" public and pseudo-public spaces.

(1) Changes in opportunities related to the factors that facilitate or make possible spatial interactions with "companion animal" space, including the amount of interaction, the duration of contact, and how they interact. Firstly, regarding the number of interactions and the timing of contact, the pandemic had both positive and negative effects on humans and their pets with the "companion animal" space. On the positive side, the use of "companion animal" spaces increased for some residents during the pandemic. Survey data showed over 2000 blog posts expressing more time and similar sentiments during the pandemic, perhaps due to the use of teleworking during the pandemic increasing the time available for other activities for some residents [37]. As one user, "buzz Lightyear's wife", posted: "I've spent a lot more time with my pals and had more opportunities to walk my dog this year because of the pandemic. It has probably been the most life-affirming year I have had." However, there is also a negative side to this, with less access to "companion animal" space for the wider public. During the pandemic, many places, such as shopping centres, community spaces, and major urban parks, were closed to reduce infection rates [38,39]. For low-risk and above-containment areas, working from home for long periods of time under the epidemic, people become distant from each other [40-42] and dogs' physical and mental health and well-being are seriously affected by reduced range of motion, less exercise, and less dog-to-dog communication [43]. As a result, the survey data show that, compared to the pre-pandemic period, the word frequency statistics show that words such as "Tickets", "Location", "Parking", and "Free", which express the strong demand of dog owners for "companion animal" public spaces, are still at the top of the list, while the frequency of activities such as "Camping", "BBQ", "Picnic", and "Blowing wind" and so on has also increased significantly, as shown in Figures 4 and 5. The reduced access to "companion animal" spaces may, therefore, be one of the main drivers of the increased demand for such green spaces during the pandemic. For example, one user named "Ollie with long eyelashes" excitedly posted about her desire: "The closure was lifted at 12 pm, so I quickly asked my friends to take my pups out for a run, and I was very happy to have just a shallow 3-min run".

During our in-depth interviews, interviewee 01 told us that, although some parks and green spaces were off-limits to dogs before the epidemic, in practice, the relevant no-dog rule existed in name only and, in some cases, it was possible to slip in and walk dogs when park guards were not looking. There was only a sign indicating the ban, and the associated penalties were almost non-existent. However, during the epidemic control period, almost all respondents mentioned that they found that even city parks near their residential areas were no longer allowed to walk their dogs, and that regulations were much stricter than before the epidemic. At the same time, the monitoring of dog walking in street green areas and green areas attached to buildings has also become very strict. Overall, respondents generally felt that, while, before the epidemic, it was mainly a subjective desire to take their pets to "companion animal" public spaces, after the epidemic, it was forced to become an immediate necessity, and the frequency and time spent walking dogs was significantly reduced. As a result of the epidemic, they rarely met other dog walkers, and thus many respondents reported that their and their dogs' social needs were not being met and that they were more depressed than before the epidemic. At the same time, respondent 04 mentioned that her dog walking behaviour and the way she used the public space for "companion animals" was very much dependent on the "dog walking culture" in the small area she visited, for example, whether dogs are walked on leashes, whether owners can follow their pets onto lawns, etc, which the big data cannot measure. After the epidemic, however, this dynamic use of "companion animal" public spaces has, to some extent, disappeared, as people are not allowed to gather in large numbers. In conclusion, the pandemic has increased the amount of time available to some people, but the amount of public space available for "companion animal" has decreased due to the closure and, with the normalisation of the pandemic, the construction and operation of urban public space will face new challenges. The next focus of research will be the balance between planning and design, management and operation, and policy implementation.

In addition, the pandemic may not only change the amount of "companion animal" space a person has access to, but also the way they interact with "companion animal" space. For urban green spaces, the closure of many major urban parks may have increased people's use of nearby natural environments and reduced their access to natural environments away from where they live. However, this is not absolute. For example, Figure 11 show that the general use of "companion animal" spaces by Beijing residents for several years has shifted from a concentration in built-up areas and city parks in the main urban areas before the pandemic to areas such as country parks outside of the city. We can see from this that, under the normal state of the pandemic, people are more inclined to go to suburban green spaces than before. For example, "Zhao Erdog loves chillies" posted: "Under the cherished sun, I took my dog for a walk in this small wood. The city is becoming more and more green, but there are fewer and fewer places for the dogs to roam. Even without the towering walls, the walls built by the human heart are unbreakable. Do we have to take our dogs into the mountains to have a place in the valley? Alas! For now, let's just walk our dogs and cherish them." For the built-up areas of the city, as parks and other green spaces are not the first places visited by pets and their owners, they are most often used in built-up areas [44]; usually, pet owners walk their dogs underneath their neighbourhoods or on the streets without a clear destination and, naturally, they do not need to make a point to record it. Thus, the main types of sites in our marker data are scenic and public green spaces, while built-up areas are mainly pseudo-public spaces, as shown in Figure 12. Pseudo-public spaces were more heavily regulated during the pandemic, so the number of geographic markers recommended was low.

In the in-depth interviews, the majority of respondents said that they went to pseudopublic spaces, such as shopping centres and plazas to walk their dogs prior to the epidemic in order to meet their own related needs and to take their dogs for a walk. However, there were some exceptions; for example, interviewee 12 mentioned going to private pet parks specifically for their dogs to give them an amusement-park-like experience, while some respondents said they went for grooming and maintenance and to show off their dogs and give their dogs a taste of "busy city life". However, during the epidemic, there were more risks to be avoided due to the ever-changing policies, and some respondents even said they did not walk their dogs in pseudo-public spaces at all after the outbreak. Unsurprisingly, the big data analysis points to a clear downward trend in the proportion of pseudo-public space. Although we cannot confirm whether this downward trend is due to the pandemic or privatisation, or a combination of both, it also reveals another problem: the use of "companion animal" public space in pseudo-public spaces decline in status, and those located within the open urban green space on the outskirts of the city stand out during the pandemic outbreak. How Beijing's economy and urban planning will respond to this change in spatial usage and its consequences will be an essential consideration for future urbanisation.

(2) Competence is the psychological and physical ability of pets and their owners to interact with "companion animal" public spaces. Firstly, on a physical level, it is clear that, if a person is infected with COVID-19, the pet will also be placed in temporary quarantine by the pet facility, which will stop their use of the "companion animal" space. However, for pets in pandemic areas, in addition to being taken away for isolation, there are also many one-size-fits-all policies, such as the one in Beijing's Daxing district, where a week-long dog-catching spree and forced "innocuity treatment" has caused discontent among dog owners. A netizen named "Christa-meng" commented on the news of the pet quarantine: "Can we pay attention to the recent dog arrests in Daxing District, with police cars squatting in front of the district in the early hours of the morning? Why not go straight to the breeding source if they are not allowed to breed? It is not fair to euthanize a fur baby raised for seven or eight years outside the Fifth Ring Road because it was taken away with a single word!" "A small milk dumpling said, "This may cause some people who don't really love dogs to abandon them and turn them into stray dogs. It adds to the burden on society." These comments quickly sparked outrage as the public began to expose various extreme COVID-19 prevention measures. Statistics show that negative sentiment increased by 10.24%. A careful reading of the blog post reveals three

main sources of negative comments; the first is dissatisfaction with the local community's one-size-fits-all policy of compulsory confiscation and "innocuity treatment" disposal of pets on health grounds, the second is dissatisfaction with the increasing difficulty in finding places to walk pets, and the third is dissatisfaction with the extreme negativity against pets in society, such as the extreme comments about directly linking pets to COVID-19.

In addition, in the in-depth interview, interviewee 06 told us that he had never travelled with his dog again afterwards because he had a need to transport his pets but, also, because the epidemic quarantine delayed a lot of time during the transport process and his own pets died of starvation and thirst as a result. At the same time, many interviewees also mentioned the complete lack of measures taken by the government during the epidemic, which was basically people-oriented, with dogs being treated as accessories to people. Some respondents said that they were forced to separate from their dogs because of the quarantine and could leave them with neighbours who had dogs or pet shops, while others said that there were no measures in place to deal with the situation and that their pets were forced to starve to death. It is also worth noting that the government has been lax in the management of dogs, as the epidemic is more loosely controlled in rural Beijing. As a result, survey respondents in rural areas reported that they were largely unaffected or minimally affected. A few respondents said that dogs were never taken out of their compounds, so, naturally, the impact was minimal. Overall, however, the cruel treatment of companion animals and the abandonment and even killing of animals to prevent humans from being infected in the above incidents reflect a strong anthropocentrism. Animals are reduced to resources for human growth when anthropocentrism is strong, and there is no ethical analysis of whether human demands and aspirations are appropriate. [45]. Emerging human-to-human infectious illnesses are seen as public health emergencies that solely endanger human health due to species barriers; hence, most matching emergency plans only offer treatment and refuge for people, while excluding the companion animals that share their homes. Although the central government and local authorities in China have begun to actively correct excessive pandemic prevention measures by issuing circulars to educate the public on animal protection, there are still no contingency plans proposed for the arrangement of relevant spaces.

On a psychological level, our sentiment analysis survey of the public opinion data sample showed a slight increase in overall negative sentiment, as the uncertainty and fear associated with the outbreak, as well as the massive blockade and economic recession, may have led to increased symptoms of anxiety, depression, post-traumatic stress disorder, and other forms of psychological disorders in the general population, even if people were not infected with COVID-19. At the same time, pets may experience behavioural changes due to changes in owners and the outside environment [46,47], such as frequent barking or fear of noise and the inability to be left alone in the home [48]. Such changes may facilitate the possibility of spatial interaction with "companion animals". As a result, the frequency of activity words has increased significantly in the survey data. For example, "Kafka Chou Chou" says: "Every time the city was closed during the pandemic, I tried to take my dog Bao out to play, hiding her in the trunk every time, and then letting her sit in the car after the pandemic checkpoint, because she was not used to seeing people outside. Then depression usually stayed by itself, hiding under the table for half a day, and it was only afterwards that she was taken out for walks every day for about 3 months that she slowly got better". Thus, we can also see from this that changes in ability sometimes lead to changes in motivation and, ultimately, to changes in behaviour and that there is a complex inter-relationship between the three drivers of the behavioural model.

(3) Motivation is a process in the human brain that motivates and guides behaviour, and the spread of the COVID-19 disease may have significantly altered people's motivation to interact with "companion animals" public space. In addition to the changes mentioned above in motivation due to changes in the available time, opportunities and accessibility, and physiological and psychological changes caused by the pandemic, during the pandemic, many users recommend "companion animal" spaces through geolocation marking and

the creation of various tags, such as "#Dangers of having a dog without a walk during a pandemic", created an information ecosystem defined by an unprecedented amount of data that profoundly influenced other users' motivations and behaviours [49,50]. For example, "small bok choy" said: "I've always seen online that it's good to walk your dog here, so I stopped by today to take a look. I don't know, it's pretty big, love it, love it, and my boyfriend played in it all afternoon, tomorrow I'll bring Fu (dog's name) to experience it". In our in-depth interviews, our respondents said that local residents in Beijing chose places to walk their dogs before the epidemic mainly out of local and lived experience, either by experiencing them first or by seeing people walking their dogs on the road and then recording them before taking them for a walk, or, in some cases, by recommendations from friends and family or by looking at tips on the internet. However, after the epidemic and, therefore, the ready change in policy, there was a lot of reliance on recommendations from the internet. However, this is not without its exceptions, as some respondents said that, in order to save time, they tended to go to familiar places rather than those recommended on the internet when there was a suitable space to walk their dog, and that, if they really wanted to walk their dog for a break, they basically chose to go to the more remote suburban green areas.

In addition, on the one hand, we can see from the pattern of changes in high-frequency words in Table 1, Figures 4 and 5, such as the significant increase in the frequency of activity words, that the positive attitudes of pet owners toward the public space of "companion animal" increased during the outbreak. On the other hand, however, the overall public's negative attitudes toward companion animals also increased significantly, even to pathological fear [7], which partly contributed to the statistical increase in the proportion of negative sentiments posted by pet owners during the pandemic. Although the two groups, pet owners and the wider public, partially overlap, the conflict between them exacerbates the social perception of multi-species conflict, leading to a variety of vicious conflicts [7] that are detrimental to the sustainability of the "companion animal" public space. We argue that social media plays a vital role during a pandemic, influencing the motivations and behaviours of users. Government interventions in the "companion animal" public space based on social media theories of critical knowledge, attitudes, intentions, and behaviour change could play a significant role. A shift from self-regulation of social media platforms to government intervention may be a positive step.

## 5. Conclusions

This paper examines the changing perceptions and use of "companion animals" in public and pseudo-public spaces in the city during the COVID-19 pandemic, using Beijing, China, as an example. The study was based on a Python web crawler that collected relevant text and comment data from Chinese social media Weibo and Xiaohongshu, followed by natural language (NLP) analysis, spatial analysis, and content analysis of the pre- and post-pandemic social media data, and, finally, semi-structured in-depth interviews were conducted. The big data revealed statistically significant differences in the perception and use of "companion animal" public spaces and pseudo-public spaces before and after the outbreak. Referring to the COM-B behavioural model developed by Michie et al., we conclude that the impact of the pandemic on the dynamics of direct interaction between humans and their pets with "companion animal" public and pseudo-public spaces can be attributed to three pathways: changes in opportunity, changes in ability, and changes in motivation, with complex inter-relationships between the three drivers. We found that the pandemic has acted as a mirror and catalyst to expose the multi-species coexistence of humans and animals in China's cities. The pandemic has increased the amount of time available to some people but reduced the amount of public space available for "companion animals" due to the pandemic's closure. As pandemics become normalised, the operation of public spaces related to "companion animals" in cities will face new challenges, and the balance between planning, design, management, operation, and policy implementation will be the next focus of research. In addition, due to species barriers, emerging human-tohuman infectious diseases are perceived as public health crises that threaten only human

health. Therefore, most corresponding emergency plans only provide treatment and shelter for humans while neglecting the companion animals that live with them, especially in "companion animal" public spaces. There is still a lack of contingency planning by the Chinese central government and local authorities to arrange these spaces. In addition, the survey showed that the use of "companion animal" public spaces in pseudo-public spaces declined, while those in open urban green spaces on the outskirts of the city stood out after the outbreak, creating new requirements for the future development of Beijing's urban green space system and related policies. At the same time, pet owners' perceptions and behaviours regarding "companion animal" public spaces are heavily influenced by social media during pandemics, and the potential for abandonment and cross-species infections resulting from the acceptance of negative information about them can make companion animals a new public safety hazard. However, discussions about "companion animal" public spaces on social media are not actively regulated and appropriately intervened in, in some cases, leaving a very conflicted and confusing impression and stirring up group antagonism. We argue that there could be a shift from self-regulation on social media platforms to government intervention and joint efforts between government and social media to advocacy and support for sustainable animal ethics practices to better respond to the crisis.

Humans and companion animals merge, constitute, and permeate each other in everyday urban spaces. More research is needed to determine how to more thoroughly analyse the more complex relationships between "companion animal" public spaces and urban spaces and how these relationships are expressed in social media. The future of public space is uncertain due to the normalisation of pandemics, and more research is needed from different parts of the world.

Author Contributions: Conceptualisation, H.C. and W.D.; methodology, W.D.; software, H.C.; validation, W.D. and H.C.; formal analysis, H.C.; investigation, H.C.; resources, W.D.; data curation, H.C.; writing—original draft preparation, H.C.; writing—review and editing, W.D.; visualisation, H.C.; supervision, W.D.; project administration, W.D.; funding acquisition, W.D. All authors have read and agreed to the published version of the manuscript.

**Funding:** This research was funded by fundamental research funds for central universities (2018ZY10) and National Natural Science Foundation of China, project No. 51508024.

**Institutional Review Board Statement:** Ethical review and approval were waived for this study, due to involving no more than minimal risk.

Informed Consent Statement: Informed consent was obtained from all subjects involved in the study.

Data Availability Statement: Data supporting reported results can be found by contacting the authors.

Acknowledgments: I would like to thank Associate Professor Duan Wei for his strong support for this research work. Also, I would like to thank Haoning Liu and Shaojie Wang for their great contributions for this study.

Conflicts of Interest: The authors declare no conflict of interest.

# Appendix A

100 回時がたた 10	A	В	С	D	E	F	зн		JA
101       BBY/AD       BX2+TR62498 <sup>4</sup> /MB2/WWL/EXP       2021-02-08       2021-02-08         102       BBY/AD       BBY/AD       SUBBARGE       SUBBARGE       2021-02-08       2021-02-08         103       BBY/AD       BBY/AD       SUBBARGE       SUBBARGE       SUBBARGE       SUBBARGE       2021-02-08       2021-02-08         103       BBY/AD       BBY/AD       SUBBARGE	1100 遛狗好去处		https://www.dba	京遛狗好去外 狗狗;	友好餐/ https://ci.xi	推荐两个适合带狗狗去耍的地方 ~ 我们最喜欢去的是The rug朝阳公园店。店里分室内室外两个区域,天气好的时候可以带着狗狗坐在外面晒太阳,冷的时候也能55		2020-10-13	normal
1102       BMPS-AD:       LILEBARD       MIDD: AVM-ALC/T-2007(ALC/T-2007, ALC/T-2007, ALC/T-	1101 遛狗好去处	顺义千亩花海停						2021-05-08	normal
102         BDP3-26.         BVP3-26.								2019-06-07	normal
105 BBW/32:         None         https://www.itemistangewisty.20 FX70EF142         2019-01-27         command           105 BBW/32:         Mitty 2019         https://www.itemistangewisty.20 FX70EF142         2019-01-27         command         2019-01-27         2								2021-05-01	normal
105 BBW/32:         None         https://www.itemistangewisty.20 FX70EF142         2019-01-27         command           105 BBW/32:         Mitty 2019         https://www.itemistangewisty.20 FX70EF142         2019-01-27         command         2019-01-27         2	1104 遛狗好去处	新西凤渠湿地公	https://www.dba	京去哪玩  鮮为人知	的小众i https://ci.xia	[惊恐R]北京近期还可以去哪玩?![派对R]居然发现一处小众公园! [咩R]人少鲁美潘娃完美去处! [害羞R]答应我! 趁没火前赶紧冲一波! ○○○公园位于南于20	#北京選好	\$\$2022-05-15	normal
107 回频学会、報照公園         mbp://www.thanel.com         mbp://www.thanel								2019-01-27	normal
1010         副時子会社         法認識的学会社         2014        2014        2014 <td< td=""><td>1106 遛狗好去处</td><td>楼台村</td><td>https://www.dba</td><td>京近郊遛狗好去处;</td><td>来了i不thttps://ci.xia</td><td>小狗勾除了在大马路上溜溜 小花园里玩玩 很难放开绳子好好跑一下 所以带她出来跑一跑 晒晒太阳 😳 这个开放式的草坪离北京市区开车大概一个多小时 导航直行2</td><td>2</td><td>2021-04-19</td><td>normal</td></td<>	1106 遛狗好去处	楼台村	https://www.dba	京近郊遛狗好去处;	来了i不thttps://ci.xia	小狗勾除了在大马路上溜溜 小花园里玩玩 很难放开绳子好好跑一下 所以带她出来跑一跑 晒晒太阳 😳 这个开放式的草坪离北京市区开车大概一个多小时 导航直行2	2	2021-04-19	normal
100回期時たが、課題公司、         100回期時たが、課題公司、         100回期時たが、課題公司、         100回期時たが、         2020-023 normal         2020-024 normal         1020 normal         1010 normal	1107 運狗好去处	朝阳公园	https://www.db	京春日,朝阳公园多	高马河道https://ci.xia	北京的天气越来越好啦,周末带吞去朝阳公园旁边的亮马河边溜溜,微风轻拂,柳树飘摇,暖洋洋的阳光照在小狗的身上,真是惬意又舒适的周末午后。    吞见了20	#朝阳公園	3 2022-03-27	normal
1111 副時子公式         第66年代の         1012	1108 遛狗好去处	北京温榆河公园	https://www.dba	京遛娃   这10座免费	告大公匠https://ci.xia	10家适合遛娃的大公园,既能赏花又能带娃野餐搭帐篷,而且全部免费开放! 北京温榆河公园:一步一景的城市绿肺 朝阳、顺义、昌平交界处,东园以自然景 27	7 #清明出訪	府2022-04-01	normal
1111 @WF324         Separation         Mittage/March (Separation)         2021-0-06         normal           1113 @WF324         Inteps/www.pice@WF324         File@WF324	1109 遛狗好去处	绿堤公园	https://www.dba	京绿堤公园,狗娃	子们放区https://ci.xia	上个周末,因疫情憋在家的我们,终于按耐不住了。遛狗游击队安排了一次春游踏青~算好了晴天但是没得算到大风(失望R),在一场兵荒马乱中让狗狗们好好的 <sup>45</sup>		2020-03-23	normal
1111 20097264         Sepaipted         Impa/www.commediates/Laborational/Laboratinde/Laboratinde/Laborational/Laborational/Laborational/Laboratio	1110 遛狗好去处	京城森林公园	https://www.dba	京周末遛狗好去处		上周六的天气特别好,是太阳很大不太冷的北方冬天,为了不辜负这么好的下午就带着迈氏兄妹去公园玩了 😌 🛆 这次是被朋友推荐,相约一起去的位于东五环门8		2019-12-30	normal
1113       副時子会社       出点用整弦索動       1114       副時子会社       1115       1114       1115       11115       1115       1115 <td>1111 遛狗好去处</td> <td>鸟鸣涧驿站</td> <td>https://wwv京</td> <td>郊遛娃遛狗 逃离城 </td> <td>市、回Lhttps://ci.xia</td> <td>又到了一年一度玩水季节!安静去年推荐的几处玩水地点,近日被疯狂点赞,看来大家的需求都是一样一样滴~ 我们家也chao爱玩水,今天又跑延庆探探路,这26</td> <td>7</td> <td>2021-06-06</td> <td>normal</td>	1111 遛狗好去处	鸟鸣涧驿站	https://wwv京	郊遛娃遛狗 逃离城	市、回Lhttps://ci.xia	又到了一年一度玩水季节!安静去年推荐的几处玩水地点,近日被疯狂点赞,看来大家的需求都是一样一样滴~ 我们家也chao爱玩水,今天又跑延庆探探路,这26	7	2021-06-06	normal
1111 調節好大於         1115 調節好大約         1115 調節子約         1115 3115 3115 31 315 31 315 31 315 3115 3115 31 315 31 315 3113	1112 遛狗好去处	北京						0 2022-04-13	normal
1115 mpiPy Ab       Skright Back       Skright Back <t< td=""><td>1113 遛狗好去处</td><td>北京糖爸爸宠物</td><td>https://www.dba</td><td>京周边遛狗好去处</td><td>[2] 宠 https://ci.xia</td><td>最近进入了伏天,北京每天都热到不行,作为短鼻狗的Whisky @你的威士忌呀 更是可怜,因为怕中暑,已经好几天没出门玩啦。趁着周末下了点雨,气温稍稍徉18</td><td>1 #周末好去</td><td>52019-07-26</td><td>normal</td></t<>	1113 遛狗好去处	北京糖爸爸宠物	https://www.dba	京周边遛狗好去处	[2] 宠 https://ci.xia	最近进入了伏天,北京每天都热到不行,作为短鼻狗的Whisky @你的威士忌呀 更是可怜,因为怕中暑,已经好几天没出门玩啦。趁着周末下了点雨,气温稍稍徉18	1 #周末好去	52019-07-26	normal
1111 國際好去处       国際的子校型       国際的子校型       国際的子校型       国際の子校型       第第第       野餐       外表均可満足、数1口支配局的之具上生主地、毎高株不把、只是前       非常大用       2020-01-01       moral         1117       國際好大型       大大学会       大学会       2020-01-01       2000-01-01       2020-01-01       2020-01-01       2000-01-01       2000-01-01       2020-01-01       2000-01-01       2020-01-01       2000-01-01       2000-01-01       2000-01-01       2000-01-01       2000-01-01       2000-01-01       2000-01-01 </td <td>1114 遛狗好去处</td> <td>稻地坑</td> <td>https://wwv开</td> <td>车一个半小时间门头</td> <td>沟稻地/https://ci.xia</td> <td>免费的就是最棒哒(赞R) 推荐指数♡♡♡♡♡ 优点:无门票 免费停车 不用扫健康宝 可遛狗 可玩水 可露营 可钓鱼 缺点:无卫生间 上山小路杂草较多 没搜到官方67</td> <td>0 #周末去明</td> <td>8,2022-04-26</td> <td>normal</td>	1114 遛狗好去处	稻地坑	https://wwv开	车一个半小时间门头	沟稻地/https://ci.xia	免费的就是最棒哒(赞R) 推荐指数♡♡♡♡♡ 优点:无门票 免费停车 不用扫健康宝 可遛狗 可玩水 可露营 可钓鱼 缺点:无卫生间 上山小路杂草较多 没搜到官方67	0 #周末去明	8,2022-04-26	normal
1117 需約子会         http://www.rbg         1116	1115 遛狗好去处	马家湾湿地公园	https://wwv打	卡北京周末遛狗好去	去处(1) https://ci.xia	在北京好多公园都不让狗狗进去,超级难过有木有!  我不想每次都去狗公园,想要一个人狗都可以玩儿的地方。今天意外找到一个可以搭帐篷,又可以让狗狗捎13	#北京運行	9 2022-04-11	normal
1118       mBMY大处       252,220-740       comma         1119       mBMY大处       246,220-740       comma       2020-04-10       comma         1100       mBMY大处       246,220-740       comma       2020-04-10       comma         1101       mBMY大处       246,240-740       comma       2020-04-10       comma         1101       mBMY大处       246,240-740       comma       2020-04-10       comma         1121       mBMY大处       top://www.ic#asthytes/faithes/faithes/faithes/faithes/faithes/faithes/faithes/faithes/faithes/faithes/faithes/faith	1116 遛狗好去处	温榆河白各庄湖	https://www.dba	京温榆河-垂钓/遛娃	/放风等https://ci.xi	北京这两天的天空实在太美了,不可辜负。 老少娱乐、遛狗子、钓鱼、风筝、露营、野餐、外卖均可满足。 家门口这温榆河边是十足宝地,每周都来吧,只是谓6	#北京周辺	2022-05-15	normal
1119 面的子去处       金融商家中心市物149_2/mm       241       242       442       442       444	1117 遛狗好去处		https://wwv攻	略丨机场附近也有遗	留狗好艺https://ci.xia	哈喽大家好~周末攻略虽迟但到!最近身心疲惫严重拖延不过下个月要休假带孩子们回内蒙啦(派对R)下一份攻略可能不远啦~ (我是废话的分割线) 来~~64	#柴犬日常	2021-08-24	normal
110 皿的好去处         大調545 <ul></ul>	1118 遛狗好去处	宠乐会宠物乐园	https://www.dba	京遛狗好去处,游泳	k池大茸https://ci.xia	天气愈来愈热,已经很久没带狗子出去玩了,趁着周末去放风狂奔,夏天如果能游泳就更好了~ 〇 游泳 迷宫 晃桥 滑梯 超大草坪!不是假草皮哦~带着狗子\40	0	2020-07-10	normal
1121 調節子会         https://www.ichempi/exite#200-2010/exite#2014/exit#2014/exit#2014/exite#2014/exite#2014/exit#2014/exite#2014/exit	1119 遛狗好去处	金榆路高安屯北	https://wwv 🕅	北京遛娃遛狗野营	好去处 <sup>4</sup> https://ci.xia	蓝天白云好日子,每年春天的春游活动安排起来!因为带着面包(柯基犬),许多公园禁止遛狗,所以就选择了家附近的坝河边,是一个郊游,野餐,烧烤的好;28	2	2020-04-01	normal
1122 顧問好去处         1123         11244         1124         1124	1120 遛狗好去处	六渡马场	https://wwv	渡马场北京周边游	春游露?https://ci.xi	一直很喜欢有山有水的地方 上周末就冲了房山的六渡 导航到 六渡马场就可以 路过四渡和五渡 也都有人在露营 但个人还是感觉六渡更美些哈 名副其实的马场 有26	#北京周辺	5 2022-04-19	normal
1123 面的好去处       1125 面的好去       1125 面的好去处       1125 面的好去处       1125 面的好去       1125 面的 Http:///////////////////////////////////	1121 遛狗好去处		https://www.dba	京可以搭帐篷的公园	30个力https://ci.xia	前两篇写了北京【适合邂娃】的90个公园和【适合赏花】的28个公园,这篇来写一写北京市内可【搭帐篷】的公园。应该是史上最全了!! 以下大多数公园都是24	94 #北京周末	\$ 2022-03-09	normal
1124 細胞好大处         温齢回好大处         温齢回好大人         温齢回子大型         近期的中大型         111         #####201-02-0         111         #####201-02-0         111         #####201-02-0         111         #####201-02-0         111         #####201-02-0         111         #####201-02-0         111         #####201-02-0         111         #####201-02-0         111         #####201-02-0         111         #####201-02-0         111         #####201-02-0         111         #####201-02-0         111         #####201-02-0         111         #####201-02-0         111         #####201-02-0         111         #####201-02-0         111         #####201-00-0         111         #####201-00-0         111         #####201-00-0         111         #####201-00-0         111         #####201-00-0         111         #####201-00-0         111         #####201-00-0         111         #####201-00-0         111         ######201-00-0         111         ####################################	1122 遛狗好去处	北京电影学院怀	https://www.db	京遛狗好去处	https://ci.xia	怀柔的北影学院门口 可以带着滑板轮滑鞋 特别适合带着狗子一起锻炼 Ps预定史宾格展示奶狗 公母都有,欢迎来我主页云吸狗 奶狗已满月 定金500全款2000 #%1	#宠物 #非	EF 2022-03-09	video
1125 顧助好去处       Manner Coffee(kittps://www.ipigube/1149/j.mww/ipigube/1149/j.mww.ipigube/1149/j.mww.ipi	1123 運狗好去处	玉渡山景区	https://www.db	京郊区 五一出游	好去处,https://ci.xia	这次的玉渡山之行简直是宝藏之旅,想要野餐(鸡露营,游山玩水,遛娃遛狗,拥抱自然的姐妹们可一定要收藏起来,带上美食和装备咱们一起出发吧~ 🛆 疫情的10		2022-05-02	normal
1125 顧助好去处       Manner Coffee(kittps://www.ipigube/1149/j.mww/ipigube/1149/j.mww.ipigube/1149/j.mww.ipi	1124 遛狗好去处	温榆河左堤路与	https://wwv五	一温榆河露营野餐	遛娃当https://ci.xia	北京疫情下的生活就是且玩且珍惜,说不定哪天就不能出门了(笑哭R)五一这两天的天气温度适宜,真的很适合露营野餐(A),过段时间肯定跟往年一样秒入夏,511	1 #北京選好	1022-05-02	normal
1127 国際好去处 1128 国際好去处 1228 国的甘去 1128 日本 1128 国際分去处 1128 国際好去处 1128 国際好去处 1128 国際好去处 1128 国際好去处 1128 国際好去处 1128 国際好去处 1128 国際好去处 1128 国際好去处 1228 国的甘去 1128 日本 1128 国際分去处 1128 国際分去处 1128 国際分去处 1228 国的甘去 1128 日本 1128 国際分去处 1228 国的甘去 1128 日本 1228 日本 12	1125 遛狗好去处	Manner Coffee	https://wwv 遛	狗我熟   养狗人必须	页知道的 https://ci.xia	自从养狗之后恨不得随时把狗子带在身边看世界,但还是有很多地方是限制狗狗入内的,所以分享几个我知道的遛狗好去处[哇R]——————————————————————50		at 2021-07-24	normal
1128 調節好去处         https://www.6KRH/7.1cfi、理目帶時/ittops://xik/電前大振行/128         目前の         129         120	1126 遛狗好去处		https://www.dba	京真的少有的可以追	留狗的么https://ci.xia			2022-04-04	normal
1129 国際好去处 4回5人2000年1月1日1日1日1日1日1日1日1日1日1日1日1日1日1日1日1日1日1日1	1127 遛狗好去处	群生大院	https://www.dbi	京周边带带娃绝美服	生地 https://ci.xia	疫情不能出京,所以选择了周边游,因为家里有狗,又要带狗,又要节假日人少,又要不弹窗,又又又要不堵车,往返时长少,还还还要商业化不浓郁,自然风;20	2 #北京運転	封2022-04-17	normal
1131 顧時子会社 急速体表来 1132 顧時子会社 北京 1132 顧時子会社 北京 1133 顧時子会社 北京 1135 顧時子会社 北京 1135 顧時子会社 北京 1135 顧時子会社 北京 1135 顧時子会社 北京 1135 顧時子会社 北京 1135 顧時子会社 小市 1135 顧時子会社 小市 1135 顧時子会社 小市 1135 顧時子会社 小市 1135 顧時子会社 小市 1135 顧時子会社 小市 1135 福時子会社 1135 福時子会社 1135 福時子会社 1137 福時子会社	1128 遛狗好去处		https://wwv疫	情出不了北京,夏E	日带狗玩 https://ci.xia	废情关系近期北京是出不去了,市区公园也大多数不让带狗进入,周末又去了趟神堂峪,这应该是为数不多宠物友好的,水多不会中暑,外加一路平道的公园了,16	1 #我家宠物	财2021-08-08	normal
1131 調節好去处         1132         1131 第節好去处         1132         1131 第節好去处         1131 第節好去处         1131 第節的子点处         1131 第節的子点         1131 第節的子点处         1131 第節的子点处         1131 第節的子点处         1131 第節的子点处         1131 第節的子点处         1131 第節的子点处         1131 第節的子点         1131 第節的子点处         1131 第節的子点         1131 第自的子点         1131 第自的子点 <td>1129 遛狗好去处</td> <td>朝阳大悦城</td> <td></td> <td></td> <td></td> <td></td> <td></td> <td>常 2021-12-06</td> <td>normal</td>	1129 遛狗好去处	朝阳大悦城						常 2021-12-06	normal
1133 顧時子会社 通時期公園 https://www.信本離時   古安教行長型編卵發行曲的姿後, JAG 今天在客口口发現了一家/小橋前空被放力公園, 距南市区後近辺通明期公園, 位于か庄经形技术开发区, 長年天臣(1) 年前に足速 2022-05-12 normal 1133 顧時子会社 首古家常い(1) 年前に見速 2022-05-12 normal 1133 顧時子会社 1135 顧時子会社 1135 福時子(1) 年前に大阪本(1) 年前にした、安美大阪大阪大阪大阪大阪大阪大阪大阪大阪大阪大阪大阪大阪大阪大阪大阪大阪大阪大阪	1130 遛狗好去处	金地未未来	https://wwv快				#拉布拉爹	\$2022-03-12	normal
1133 国際好去处 1133 国際好去处 1134 国際好去处 1134 国際好去处 1134 国際好去处 1136 国際好去处 1138 国際分去处 1138 国際分去 (1138 国界) 1138 国際分去 (1138 国界) 1138 国際分去处 1138 国際分去 (1138 国界) 1138 国家分去 (1138 国界) 1138 国家分去 (1138 国界) 1138 国家分去 (1138 国界) 1138								表 2022-04-29	normal
1131 編節好去处         https://vivie         https://v	1132 遛狗好去处								
1135 国際好去处 https://www.ic/常等機想91 日勝号1022Https://u.xit.一字在是没販方法了、健身内燃業方、保持的生産体が「学家用(学家用)(要求用物助先法法型用)(一種素用)(日進考外的膨低調加点」在各物業有的最大高合物業有的非法会利用。10-mmal 1137 国際好去处 3支索電源地公園 计数方/www.ic/常等機進91 日勝号1022Https://u.xit.一字在是没販方法了、健身内燃業方、加速力学校上、 1136 国際好去处 3支索電源地公園 Https://www.ic/常等時後述了、「新生用、加速力学校」」、「新生用」」、「新生用」、「新生用」」、「新生用」、「新生用」」、「新生用」、「新生用」」」、「新生用」」、「新生用」」、「新生用」」、「新生用」」、「新生用」」、「新生用」」」、「新生用」」、「新生用」」、「新生用」」」、「新生用」」」、「新生用」」、「新生用」」」、「新生用」」」、「新生用」」、「新生用」」」、「新生用」」、「新生用」」」、「新生用」」」、「新生用」」」、「新生用」」」、「新生用」」」、「新生用」」」、「新生用」」」、「新生用」」」、「新生用」」」、「新生用」」」、「新生用」」」、「新生用」」」、「新生用」」」									
1133  調節好去处 与蒸売調地公園 https://www.ir/売2種珍述(1) https://www.ir/売2種/ https://www.ir/売2#/ https://www.ir/完2#/		长峪城登山步道							normal
1137 届時好去处 1137 届時好去处 1138 届時好去处 1138 届時好去处 1138 届時好去处 1138 届時分去处 1138 国時分去 1138 国時分	1135 遛狗好去处		https://www.sta	京带狗徒步!白瀑表				試2022-05-01	normal
1133 顧問好去处 1133 顧問好去处 1133 顧問好去处 1133 顧問好去处 1133 顧問好去处 1139 顧問好去处 1139 顧問分表 2139  2139 第2139 第2339 第2139 第	1136 遛狗好去处	马家湾湿地公园							
1139 運動好去处 双数線 https://www.6周思一山 北京南辺 双数をHttps://u.xit点電辺識 双数/u  其林/v/v/年一へつりに帯学速素林火车、乗快振吸双印度か一门上泡点水中的开车弯道比较多。差不多几十公里全是u型弯直角弯(笑男用)、303 年間回一山2022-04-16 normal 1140 運動好去处 北京 https://www.6局還面  法計加5//u.xit点電辺識  交数/tbl/st/ml/st/st/	1137 遛狗好去处							财2021-08-09	normal
1143 顧野好去处 北京 http://www有周一山  北京小球域 142 155 455: 構式会理解制件等45 後之時回: 建設2-36 里面都足山会大石泉和/塔警描交着,很有意思! 一 近注意: 1,停车子要进度解料/5%1504 年期同一山1222-04-19 normal 1143 顧野好去处 毛茨 一 秋日://www有周一山12322-04-19 normal 1142 顧野好去处 马索普加快点 152 252 152 152 152 152 152 152 152 152	1138 遛狗好去处		https://www.dba	京遛狗 不出京帯小	小去撒里 https://ci.xia	假期带小踩点遛狗地 京门铁路 看到攻略沿途有隧道有扳道房,风景也是非常美好,变成了十一假期踩点的第一个目的地。百度地图搜野溪站(一定不是野溪公交10	4		
1141 篇時好去处 一長天 https://www.古房識時一一份理题因北菜时的ps://u.xiHelb 大浆状积是整備發展的開始液通/AB 五一不出京,北京也有佳美的风景。这次又让我发现了一份编融在完成门头和内面比风大线合、它编品位于整定下量"140 年代出页"[120220-502 normal 1142 篇時好去处 小客店 "就你的"并此"。这时发出"小家"的关系的面上成大线合、它编品位于整定下量"140 年代出页"[120220-502 normal 1143 篇時好去处 None https://www、街用湖菜用小菜用小菜、黄水和香油的"菜用"。在一次香油和色素。"22 年北流圈注意的大量。" 22 1-06-12 normal 1143 篇時好去处 None https://www、日本電影合量的公園、小菜店 计量的生活的"大量"和一次,用水和金属的一次,黄水和金属的一次,黄水和金属的一次,黄水和金属的一次。 22 1-06-12 normal 1144 篇時好去处 北京區 "如果」 140 年代出页"[12022-06:22 normal 1144 篇時好去处 北天星公园 计比型》/www、日本電影合置的公園、小菜店、黄水和金属的小菜用。 22 1-06-12 normal 1144 篇時好去处 北天星公园 计比型》/www、日本電影之意。 22 1-06-12 normal 1144 篇時好去处 和同量生态公司 机构成	1139 遛狗好去处	双龙峡	https://wwv每	周一山   北京周边	双龙峡 https://ci.xia	北京周边游!双龙峡!森林小火车!一个可以带狗坐森林火车、乘快艇吹风的地方~ 门头沟这个地方开车弯道比较多,差不多几十公里全是u型弯直角弯(笑哭R), 30	3 #每周一山	Li{2022-04-16	normal
1142 團的并為少 马索管理地公園,就自20處出字,Entrips //dix 超分及集守或援制。截近成先学業與在素券每半个月,可憋坏每日调焊整和这個時子在總。马上安排出门腳軟樹上来,请多必先马住它——马索管理地公园。位25 出流量頭;2021-10-25 normal 1143 圖的好表处 None 11143 圖的好表处 北天堡公园 由tbs://www.D-二電能卡電調約云圖 时bs://ci.xit无壁公园,几乎沒錄入 公园,不知定你,你在後級打 住在附近的小伙伴可以去逛飯利 報期,都回日常 相比原用未表朝儿 1145 圖的好表少 北天堡公园 由tbs://www.D-二電能卡電調約云圖 mbs://ci.xit无壁公园,几乎沒錄入 公园,不知定你,你在後級打 住在附近的小伙伴可以去逛飯利 報期,都回日常 相比原用未表朝心。 1145 圖的好為少 和同性生态之间。 和bs://www.D-二電能卡電調約云圖 mbs://www.D-二電能卡電調約云圖 14當一個人一般的 44個人一個人一個人一個人一個人一個人一個人一個人一個人一個人一個人一個人	1140 遛狗好去处	: 北京	https://www每						
1143 運動好去处 None https://www電牛节北京南辺電動 日静 https://ci.xi 平时上班也设办法指導的去好好活 节層日再把一个人放到家里 直的太可怜了 但是无年一族帶胸出行直的非常不万便 这次理師絕好了共享电车 ▲临时起意去了21 2020-612 normal 1144 運動好去处 北天堂公园 https://www、又一主義は示重部分画 https://ci.xi 天空公園 小野发徒人 公司パ大中不小 停车场级计 住在斜近的小伙牛可以去在亚鲸門 希腊 + 酒町日常 半近雨活大車馬。 # 酒り + 酒町日常 半近雨活大車馬。 # 酒り # 酒町日常 2021-01-20 normal 1145 運動好去外 早期湾生态回 https://www、豆牛童味用和同时、常儿可用、一种酒り + 酒町日常 半近雨活大車馬。 # 酒り + 酒町日常 半近雨活大車馬。 # 酒り + 酒町日常 2022-04-10 normal # 二 1145 開助好去外 早期湾生态回 https://www、豆牛童味用和日子 2022-04-10 normal # 二 1145 開助好去外 早期湾生态公園 https://www、豆牛童味用和日子 2022-04-10 normal # 二 1145 開助好去外 早期湾生态回 https://www、豆牛童味用和日子 2022-04-10 normal # 1145 開助好去外 早期湾生态回 https://www、豆牛童味用和日子 2022-04-10 normal # 1145 用的日子 # 二 1145 用的日子 # 1145 用作用	1141 遛狗好去处	一线天	https://www.dba	京遛狗   一秒重返西	西北荒荡https://ci.xia	Hello 大家好我是爱遛狗爱拍照的花卷儿妈   五一不出京,北京也有绝美的风景,这次又让我发现了一处隐藏在京郊门头沟的西北风大峡谷,它就是位于爨底下最 <sup>*</sup> 14	0 #不出远门	ji 2022-05-02	normal
1143 顧助好去处 None https://www福午节北市周辺市物 日遊 https://www福午节北市周辺市物 日遊 https://www福午节北市周辺市物 日遊 https://www福午节北市周辺市物 日遊 https://www福午节北市周辺市物 日遊 https://www 又 空電北京運動公園 https://www 又 空電北京電公 国 https://www 又 空電北市電公 AD http://www ス http://www AD http://wwww	1142 遛狗好去处	马家湾湿地公园	https://www每	周郊游 北京又成计	比平, 泛https://ci.xia	好久没来写攻略啦!最近虎虎子禁足在家养伤半个月,可憋坏我们啦[哭惹R <mark>]</mark> 这周终于痊愈,马上安排出门踏秋啦! 来,请务必先马住它——马家湾湿地公园。 \$22	5 #北京運行	2021-10-25	normal
1145 调响好去处 最词酒生态公园 https://www.北京卿询阅未带小土柴出gail.https://ci.xi.图14 常营公园 免门票免停车费,充物友好 但是里面非常一般到处超是光秃秃的去调酶响散步环行,如果大老玩想去野餐带狗子刚照片照大可不必 图5.6传说中们5 #御狗日常 2022-04-10 normal 🔻	1143 遛狗好去处							2021-06-12	normal
								3 2021-12-07	normal
			https://www.db	京遛狗周末带小土势	≴出gaiì https://ci.xia	图1-4 常营公园 兔门票免停车费,宠物友好 但是里面非常一般到处都是光秃秃的去邋邏狗散步还行,如果大老远想去野餐带狗子刷照片那大可不必 图5.6传说中的5	#遛狗日常	8 2022-04-10	normal 👻
	Sh	eet1				· · · · · · · · · · · · · · · · · · ·			Þ

Figure A1. Some of the original text posted by Xiaohongshu users crawled using a web crawler.

C	D	E			H		J	K	
	正面词	负面词	程度词	否定词	正面句子	医面得分	负面句子	<b>娄</b> 负面得分	总得
《娃出差的第二天我有点慌了要自己上班遛狗喂狗陪狗玩收拾锅碗》		多事,平板,疲惫			0	0	1	-3	-3
5后悔转岗了,当个一线多么舒服啊每天走来走去,身体还健康,ì	健康,清静,舒服,到家,坚持	后悔			3	4	0	0	4
▶日遛狗美照					0	0	0	0	0
happinesstop5快乐好难找,每天都乏味。记录一些微不足道甚至,	快乐,可爱,开心,完美,美好	乏味,微不足道,无	极大		6	9	2	-2	7
_班emo下班遛狗就欢脱					0	0	0	0	0
则评了各种遛狗方式,还是让狗去游泳最耗体力。妈的,带它跑了!	坚持不懈,天作之合,夸赞,	任性,冷冰冰,犹豫	很		5	10	3	-5	5
>天说以后养俩狗一个叫玛莎一个叫拉蒂出去遛狗:玛莎拉蒂!!	新鲜				1	1	0	0	1
-个细节引热议!#城管:这个得罚#遛狗##快手#@快手亮哥得表					0	0	0	0	0
《死了小呼遛狗路上看到我们小区有人在遛鸭子� 鸭子主人和小呼	人和,客气	救命			1	1	0	0	1
爸爸像遛狗那样端东西进来给我吃一点也不羡慕抖音那些剥好栗子给	幸福,羨慕				1	2	0	0	2
战发布了∶#雪地里撒欢#下雪啦#遛狗##快手#@快手L黑宝的铲屎↑					0	0	0	0	0
【整治流浪犬创建文明城】由于流浪犬无节制繁育、自行走失、部	安全,突出,专业,保障,切实	严重,吓人,扰民,无			3	14	2	-7	7
-周遛狗实录我什么时候才能拍到高清的布丁呢	才能				1	1	0	0	1
置狗真好玩啊哈哈哈哈哈哈哈哈哈哈	哈哈,好玩				1	6	0	0	6
戈在看:【城管回应贾乃亮视频中遛狗行为:应罚款200元】#跟新		罚款			0	0	1	-1	-1
比京寻狗家中小狗,名字:小小,是个小泰迪,于11月8日早上6点	帮助				1	1	0	0	1
比京宠物领养姓名:松松性别:母年龄:5个月*领养要求:希望好好对待,	好好,希望,无偿,田园	流浪			1	2	0	0	2
也们工作我遛狗					0	0	0	0	0
5素day2-因为口腔溃疡紧急补充VC,吃了两个橙子。今天已经开如		溃疡,敷衍			0	0	2	-2	-2
109-32边牧两岁公未绝育疫苗全小时候三针疫苗本找不到了还有-	健康		非常		1	2	0	0	2
醫狗刚出门在楼道里闻到了泡面的味道我真的会疯					0	0	0	0	0
a 蹈狗拍的感谢二月带我看见街上看不见的东西	感谢				1	1	0	0	1
这个点除了我小区已经没有人遛狗了,偏偏刘汤汤一路上还磨磨蹭。		磨磨蹭蹭		没有	1	1	0	0	1
的复数 计子子 化二乙二 化二乙二 化二乙二 化二乙二 化二乙二 化二乙二 化二乙二 化二	容易,希望,用心	争吵		没有	1	1	0	0	1
置狗打卡,周一、二北京高会答辩!					0	0	0	0	0
1丸早点回来哦,和引力们一起遛狗,打雪仗,堆雪人響 制作我	浪漫				1	1	0	0	1
最近今天没运动,今晚趁着遛狗�的空,在楼下空跳绳五百个,跳					0	0	0	0	0
■狗不牵狗,到底是谁溜谁					0	0	0	0	0
	好多				1	1	0	0	1
\张老师今日流程↓早六点半起床喂狗做早饭晾衣服七点半上班上4		偷懒			0	0	0	0	0
「家公交不太方便,下车得走好长时间,公交车也比较少,我今天≹		硬牛牛.随便.没理	很	不能	3	4	2	-3	1
我的考拉再也不会回来了,以前遛狗可以消除我所有的负面情绪,3			IK	-1.00	1	2	0	0	2
则才下班,公司楼下有俩男的遛狗,狗狗是胖嘟嘟很可爱的柯基,			很	不是	1	3	4	-4	-1
与刘大家最近都在晒单,我也来啦,哈哈哈,买的东西不多但是送 <sup>1</sup>		青山ががた川古	很	TIVE	2	6	0	0	6
当57.7% 敢近都在"哈平,我也不过,哈哈哈,关切不已不多但定这 笛糖总动员这种引战的是不是有毛病啊,招你惹你了,还有附和的。		小心.毛病.违法.附	10.1	不是	0	0	1	-3	-3
【我的每日日记】公历2021年11月9日天蝎座星期二农历辛丑年牛鱼		小心, 七两, 违法, 酌 垃圾	很	不能	3	3	4	-3	-3
【我的每日日记】公历2021年11月9日天蠋座星期二次历年五年午。 今天是什么天气啊,你们在干什么?我好冷啊,出门都不想,可是影		救命	11X	-INHE	0	0	4	-12	-9
が人走日公人で啊,你们在十日公:我好冷啊,而日都不愿,可是到 为希望能在一周内筹备好你的归来不用遛狗的快乐其实心里是牵挂!		困难	很		1	2	0	-1	2
和童能在一周内寿奋好你的归来不用逼狗的厌厉兵头心里定军在! E福就是在家美美的喝上一锅腌笃鲜,出门遛狗,两个人又钻进苍!		) 上 一 上 一 一 上	אוך		1	2	0	0	2
F 備就定仕家夫夫的喝上一辆腌马蚌,出门遛狗,两个人又珀进仓。 6 的大川雪于空个短袖溜狗,而他的加加丰浩个谢还更再空个掉口!					1	2	0	0	2

**Figure A2.** Results of the sentiment analysis based on the *Chinese Sentiment Vocabulary Ontology Library*.

# Broad question set for the interview:

### Part 1 - Basic information

- What is your age? Gender? Level of education (tertiary or higher, below tertiary)? Employment status (employed, unemployed) and occupation? Household income (A. Below RMB 5,000 B. RMB 5,000-10,000 C. Above RMB 10,000)?
   Location of residence (urban, suburban, rural)? Self-rated physical condition (healthy, unhealthy)?
- How many years have you had the dog (how old is the dog)? Number? What breed? Size of dog?

#### Part2—General and material impact

- What were the main places where dogs were usually walked before the outbreak? What were the main types? What
  was the frequency and duration? What would you say is particularly convenient or inconvenient about the place
  where you walk your dog?
- What are the main places where dogs are usually walked after the epidemic? What were the main types? What was the frequency and duration? What would you say is particularly convenient or inconvenient about the place where you walk your dog?
- Do you think time spent with dogs and walking them has increased or decreased since the outbreak and why?
- How were your dogs handled during the closure? Did the government give any support or issue any policy on this?
- How do you usually find a suitable place to walk your dog? By what means? Do you have any online recommendations for places to walk your dog?
- Have you tried private pet parks and taking your dog for grooming and maintenance? Has the frequency of visits to relevant places changed since the outbreak? Why?
- Have you tried walking your dog in shopping centres and plazas, such as Sanlitun and Outlets, and has the frequency of visits to these places changed since the outbreak? Why?

### Part3—Psychological and spiritual influences

- Has there been any significant change in your dog's mood or behaviour since the outbreak? Has there been any change in the number of interactions with you?
- Has the mindset and reasons for walking dogs changed or are there any concerns about walking dogs after the outbreak compared to before the outbreak? Specifically?
- Do you think the quality of life for the dogs went up or down during the epidemic especially during the closure? What were the overall benefits and drawbacks?

Figure A3. Broad question set for the semi-structured in-depth interviews.

# References

- 1. Hassell, J.M.; Begon, M.; Ward, M.J.; Fèvre, E.M. Urbanization and disease emergence: Dynamics at the wildlife–livestock–human interface. *Trends Ecol. Evol.* **2017**, *32*, 55–67. [PubMed]
- 2. Karesh, W.B.; Dobson, A.; Lloyd-Smith, J.O.; Lubroth, J.; Dixon, M.A.; Bennett, M.; Aldrich, S.; Harrington, T.; Formenty, P.; Loh, E.H. Ecology of zoonoses: Natural and unnatural histories. *Lancet* **2012**, *380*, 1936–1945. [PubMed]
- Nguyen, T.T.; Abdelrazek, M.; Nguyen, D.T.; Aryal, S.; Nguyen, D.T.; Reddy, S.; Nguyen, Q.V.H.; Khatami, A.; Nguyen, T.T.; Hsu, E.B. Origin of novel coronavirus causing COVID-19: A computational biology study using artificial intelligence. *Mach. Learn. Appl.* 2022, *9*, 100328. [PubMed]
- 4. Soulsbury, C.D.; White, P.C. Human–wildlife interactions in urban areas: A review of conflicts, benefits and opportunities. *Wildl. Res.* **2015**, *42*, 541–553.
- 5. Braun, B. Environmental issues: Writing a more-than-human urban geography. Prog. Hum. Geogr. 2005, 29, 635–650.
- 6. Middle, I. Between a dog and a green space: Applying ecosystem services theory to explore the human benefits of off-the-leash dog parks. *Landsc. Res.* **2019**, *45*, 81–94.
- 7. Yin, D.; Gao, Q.; Zhu, H.; Li, J. Public perception of urban companion animals during the COVID-19 outbreak in China. *Health Place* **2020**, *65*, 102399.
- 8. Emel, J.; Urbanik, J. Animal Geographies: Exploring the Spaces and Places of Human-Animal Encounters; Lantern Books: New York, NY, USA, 2010.
- 9. Barua, M. Volatile ecologies: Towards a material politics of human—Animal relations. Environ. Plan. A 2014, 46, 1462–1478.
- 10. Urbanik, J.; Morgan, M. A tale of tails: The place of dog parks in the urban imaginary. *Geoforum* **2013**, 44, 292–302.
- 11. Schneider, T.J.; Maguire, G.S.; Whisson, D.A.; Weston, M.A. Regulations fail to constrain dog space use in threatened species beach habitats. *J. Environ. Plan. Manag.* **2020**, *63*, 1022–1036.
- 12. Carmona, M. The "public-isation" of private space–towards a charter of public space rights and responsibilities. *J. Urban. Int. Res. Placemak. Urban Sustain.* **2022**, *15*, 133–164.
- 13. Donaldson, S. Animal agora: Animal citizens and the democratic challenge. Soc. Theory Pract. 2020, 46, 709–735.
- 14. Shingne, M.C. The more-than-human right to the city: A multispecies reevaluation. In *Animals in the City;* Routledge: Abingdon, UK, 2021; pp. 30–55.
- 15. Gómez, E.; Baur, J.W.; Malega, R. Dog park users: An examination of perceived social capital and perceived neighborhood social cohesion. *J. Urban Aff.* **2018**, *40*, 349–369.
- 16. Paköz, M.Z.; Sözer, C.; Doğan, A. Changing perceptions and usage of public and pseudo-public spaces in the post-pandemic city: The case of Istanbul. *Urban Des. Int.* **2022**, *27*, 64–79.
- 17. Appiah, E.; Enyetornye, B.; Ofori, V.; Enyetornye, J.; Kwamena Abbiw, R. Health and economic consequences: How COVID-19 affected households with pet and their pets. A systematic review. *Cogent Soc. Sci.* **2022**, *8*, 2060542.
- 18. Wang, S.; Li, A. Demographic Groups' Differences in Restorative Perception of Urban Public Spaces in COVID-19. *Buildings* **2022**, *12*, 869.
- 19. Noszczyk, T.; Gorzelany, J.; Kukulska-Kozieł, A.; Hernik, J. The impact of the COVID-19 pandemic on the importance of urban green spaces to the public. *Land Use Policy* **2022**, *113*, 105925.
- 20. Bustamante, G.; Guzman, V.; Kobayashi, L.C.; Finlay, J. Mental health and well-being in times of COVID-19: A mixed-methods study of the role of neighborhood parks, outdoor spaces, and nature among US older adults. *Health Place* **2022**, *76*, 102813.
- 21. Feng, X.; Astell-Burt, T. Perceived Qualities, Visitation and Felt Benefits of Preferred Nature Spaces during the COVID-19 Pandemic in Australia: A Nationally-Representative Cross-Sectional Study of 2940 Adults. *Land* **2022**, *11*, 904.
- 22. Jiang Haiyan, H.F.; Liu, W.; Ma, Y. Research Progress on Privately Owned Open Space and Enlightenment to Publicization of Affiliated Green Space. *Urban Stud.* 2020, 27, 7–11.
- 23. Wang Yiming, C.J. Dimensions of the Publicness of Urban Space and Defining Features of "Public" and "Private" in Western Research. *Urban Plan. Int.* 2017, 32, 59–67.
- 24. Evenson, K.R.; Wen, F.; Hillier, A.; Cohen, D.A. Assessing the contribution of parks to physical activity using GPS and accelerometry. *Med. Sci. Sports Exerc.* **2013**, *45*, 1981. [PubMed]
- 25. Evenson, K.R.; Wen, F.; Golinelli, D.; Rodríguez, D.A.; Cohen, D.A. Measurement properties of a park use questionnaire. *Environ. Behav.* **2013**, *45*, 526–547.
- 26. Cohen, D.A.; Sehgal, A.; Williamson, S.; Marsh, T.; Golinelli, D.; McKenzie, T.L. New recreational facilities for the young and the old in Los Angeles: Policy and programming implications. *J. Public Health Policy* **2009**, *30*, S248–S263. [PubMed]
- Ruslin, R.; Mashuri, S.; Rasak, M.S.A.; Alhabsyi, F.; Syam, H. Semi-structured Interview: A Methodological Reflection on the Development of a Qualitative Research Instrument in Educational Studies. *IOSR J. Res. Method Educ. IOSR-JRME* 2022, 12, 22–29.
- 28. Flick, U. An Introduction to Qualitative Research; SAGE: Newbury Park, CA, USA, 2018.
- 29. Lu, Y.; Qiu, J.; Jin, C.; Gu, W.; Dou, S. The influence of psychological language words contained in microblogs on dissemination behaviour in emergency situations–mediating effects of emotional responses. *Behav. Inf. Technol.* **2022**, *41*, 1337–1356.
- Sharag-Eldin, A.; Ye, X.; Spitzberg, B.; Tsou, M.-H. The role of space and place in social media communication: Two case studies of policy perspectives. J. Comput. Soc. Sci. 2019, 2, 221–244.
- 31. Sargeant, J. Qualitative research part II: Participants, analysis, and quality assurance. J. Grad. Med. Educ. 2012, 4, 1–3.

- 32. Mayen Huerta, C.; Cafagna, G. Snapshot of the use of urban green spaces in Mexico City during the COVID-19 pandemic: A qualitative study. *Int. J. Environ. Res. Public Health* **2021**, *18*, 4304.
- Collins, C.; Haase, D.; Heiland, S.; Kabisch, N. Urban green space interaction and wellbeing–investigating the experience of international students in Berlin during the first COVID-19 lockdown. Urban For. Urban Green. 2022, 70, 127543.
- 34. Dwyer, F.; Bennett, P.C.; Coleman, G.J. Development of the Monash dog owner relationship scale (MDORS). *Anthrozoös* 2006, *19*, 243–256. [CrossRef]
- Cutt, H.E.; Giles-Corti, B.; Knuiman, M.W.; Pikora, T.J. Physical activity behavior of dog owners: Development and reliability of the Dogs and Physical Activity (DAPA) tool. *J. Phys. Act. Health* 2008, *5*, S73–S89.
- 36. Michie, S.; Van Stralen, M.M.; West, R. The behaviour change wheel: A new method for characterising and designing behaviour change interventions. *Implement. Sci.* 2011, *6*, 42. [CrossRef] [PubMed]
- 37. Day, B.H. The value of greenspace under pandemic lockdown. Environ. Resour. Econ. 2020, 76, 1161–1185. [CrossRef] [PubMed]
- Derks, J.; Giessen, L.; Winkel, G. COVID-19-induced visitor boom reveals the importance of forests as critical infrastructure. *For. Policy Econ.* 2020, *118*, 102253. [CrossRef] [PubMed]
- Grima, N.; Corcoran, W.; Hill-James, C.; Langton, B.; Sommer, H.; Fisher, B. The importance of urban natural areas and urban ecosystem services during the COVID-19 pandemic. *PLoS ONE* 2020, 15, e0243344.
- Kleinschroth, F.; Kowarik, I. COVID-19 crisis demonstrates the urgent need for urban greenspaces. *Front. Ecol. Environ.* 2020, 18, 318. [CrossRef] [PubMed]
- 41. Venter, Z.S.; Aunan, K.; Chowdhury, S.; Lelieveld, J. COVID-19 lockdowns cause global air pollution declines. *Proc. Natl. Acad. Sci. USA* **2020**, *117*, 18984–18990. [CrossRef]
- 42. Venter, Z.S.; Barton, D.N.; Gundersen, V.; Figari, H.; Nowell, M. Urban nature in a time of crisis: Recreational use of green space increases during the COVID-19 outbreak in Oslo, Norway. *Environ. Res. Lett.* **2020**, *15*, 104075.
- 43. Hoffman, C.L. The experience of teleworking with dogs and cats in the United States during COVID-19. *Animals* **2021**, *11*, 268. [CrossRef]
- 44. Gaunet, F.; Pari-Perrin, E.; Bernardin, G. Description of dogs and owners in outdoor built-up areas and their more-than-human issues. *Environ. Manag.* **2014**, *54*, 383–401.
- 45. Norton, B.G. Environmental ethics and weak anthropocentrism. Environ. Ethics 1984, 6, 131–148.
- Oliva, J.L.; Johnston, K.L. Puppy love in the time of Corona: Dog ownership protects against loneliness for those living alone during the COVID-19 lockdown. *Int. J. Soc. Psychiatry* 2021, 67, 232–242. [PubMed]
- Parente, G.; Gargano, T.; Di Mitri, M.; Cravano, S.; Thomas, E.; Vastano, M.; Maffi, M.; Libri, M.; Lima, M. Consequences of COVID-19 lockdown on children and their pets: Dangerous increase of dog bites among the paediatric population. *Children* 2021, *8*, 620.
- 48. Bowen, J.; García, E.; Darder, P.; Argüelles, J.; Fatjó, J. The effects of the Spanish COVID-19 lockdown on people, their pets, and the human-animal bond. *J. Vet. Behav.* **2020**, *40*, 75–91.
- 49. Van Stipriaan, B.; Kearns, R.A. Bitching about a billboard: Advertising, gender and canine (re) presentations. *N. Z. Geogr.* 2009, *65*, 126–138. [CrossRef]
- Limaye, R.J.; Holroyd, T.A.; Blunt, M.; Jamison, A.F.; Sauer, M.; Weeks, R.; Wahl, B.; Christenson, K.; Smith, C.; Minchin, J. Social media strategies to affect vaccine acceptance: A systematic literature review. *Expert Rev. Vaccines* 2021, 20, 959–973.