Polymers **2017**, *9*, 216

Supplementary Materials: Block Copolymer Membranes from Polystyrene-b-poly(solketal methacrylate) (PS-b-PSMA) and Amphiphilic Polystyrene-b-poly(glyceryl methacrylate) (PS-b-PGMA)

Sarah Saleem, Sofia Rangou, Clarissa Abetz, Brigitte Lademann, Volkan Filiz and Volker Abetz

Due to difference in solubility behaviour of polystyrene-*b*-poly(solketal methacrylate) (PS-*b*-PSMA) and polystyrene-*b*-poly(glyceryl methacrylate) (PS-*b*-PGMA), the hydroxyl groups of the polymers PS-*b*-PGMA were protected with *tert*-butyldimethylsilyl chloride in the presence of DMF and imidazole at room temperature. Following is the detailed characterization with GPC and ¹H-NMR.

Reaction Scheme:

Figure S1. Route of synthesis of PS-*b*-(Bu^tMe₂Si-PGMA).

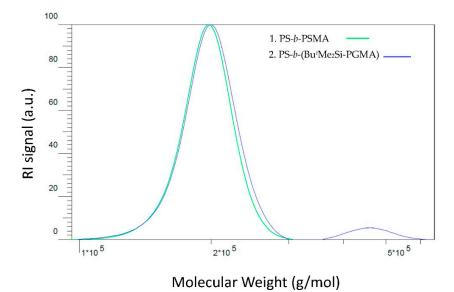


Figure S2. GPC traces (measurement in THF at 30°C using PS standards): (1) PS-*b*-PSMA; (2) PS-*b*-(Bu^tMe₂Si-PGMA).

Polymers **2017**, *9*, 216

| Polymers * | Mn (kg/mol) ** | Mn (kg/mol) *** | PDI |
|--|----------------|-----------------|------|
| PS ₈₃ -b-PSMA ₁₇ | 176 | 191 | 1.02 |
| **** PS ₈₇ - <i>b</i> -PGMA ₁₃ | 167 | - | - |
| PS_{84} - b - $(Bu^tMe_2Si$ - $PGMA)_{16}$ | 174 | 199 | 1.05 |

^{*} lower case numbers indicate weight fraction (%) of the blocks; **molecular weights from ¹H-NMR based on PS-precursor molecular weight from GPC; ***apparent GPC molecular weights; **** Insoluble polymer in THF, for this reason molecular weight is calculated by PS precursor (measurement in THF at 30°C) in combination with weight percentages derived from ¹H-NMR in DMF *d7*, assuming 100% conversion.

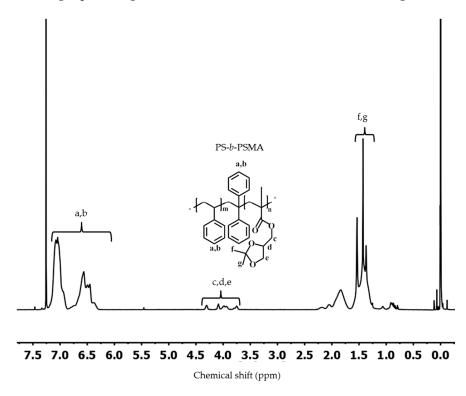


Figure 3. ¹H-NMR spectra of PS-*b*-PSMA in CDCl₃.

Polymers **2017**, 9, 216

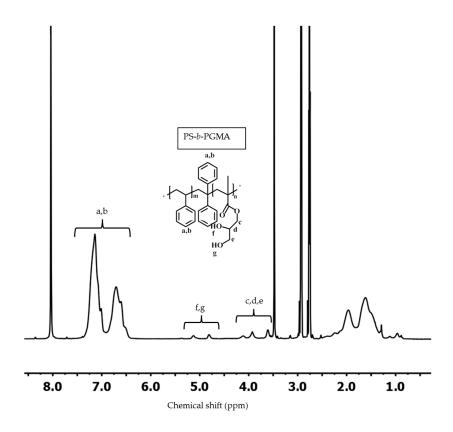


Figure S4. ¹H-NMR spectra of PS-*b*-PGMA in DMF-*d*7.

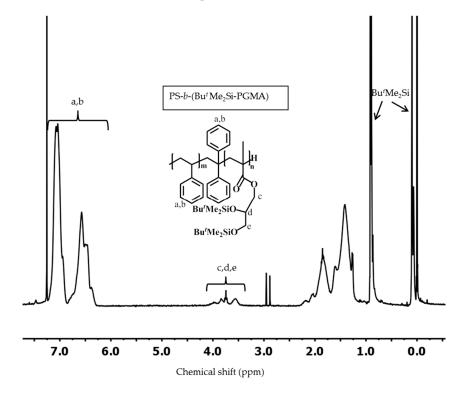


Figure S5. ¹H-NMR spectra of PS-*b*-(Bu^tMe₂Si-PGMA) in CDCl₃.