Supplementary Materials

Agarose Hydrogels Enriched by Humic Acids as the Complexation Agent


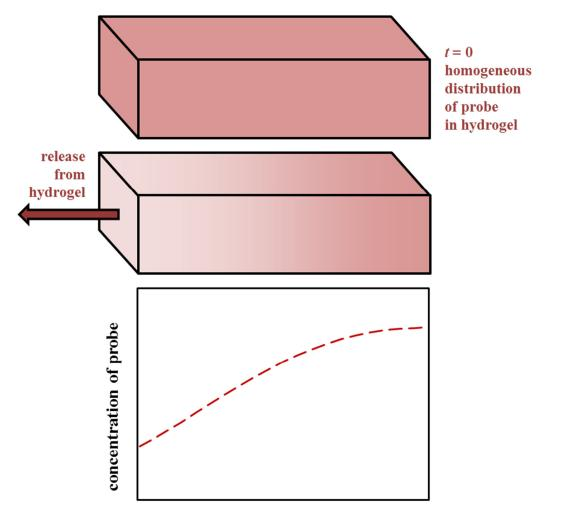


Figure S1. Pure agarose hydrogel (**left**) and agarose hydrogel enriched by humic acids (**right**) in cuvettes.



distance from interface

Figure S2. Schematic illustration of release experiment




Figure S3. SEM of lyophilized hydrogels (ZEISS EVO LS 10): pure agarose hydrogel (**left**) and agarose hydrogel enriched by humic acids (**right**)