Supporting Information

Figure S1. The reaction scheme of PEEU

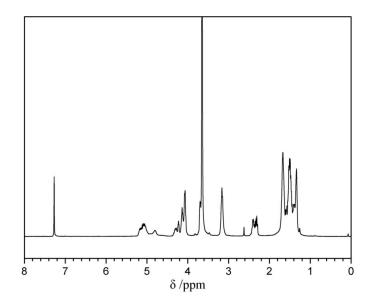


Figure S2. ¹H NMR spectrum of PEEU

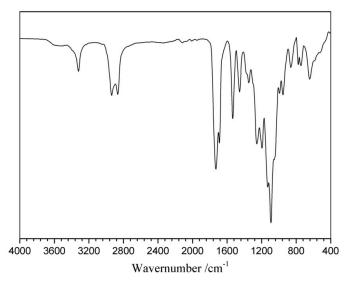


Figure S3. FT-IR spectrum of PEEU

Figure S4. The reaction scheme of PMEH

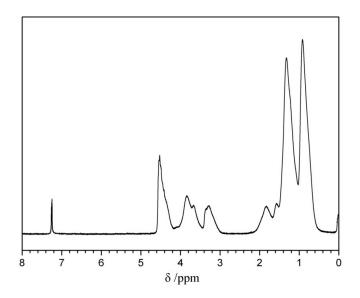


Figure S5. 1 H NMR spectrum of PMEH

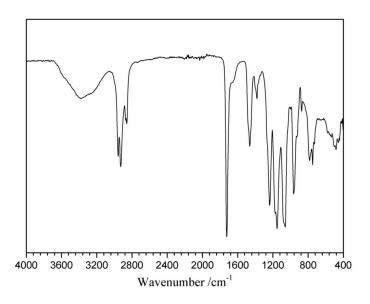


Figure S6. FT-IR spectrum of PMEH

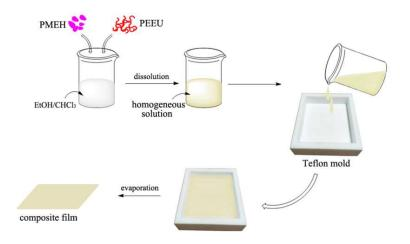


Figure S7. Preparation of composite film

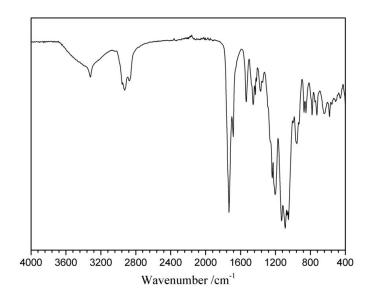


Figure S8. FT-IR spectrum of PMPU-10