



Supplementary Materials: ZIP4 Is a Novel Cancer Stem Cell Marker in High-Grade Serous Ovarian Cancer

Qipeng Fan, Wen Zhang, Robert E. Emerson and Yan Xu

Tumors formed from Patient-Derived Xenograft model

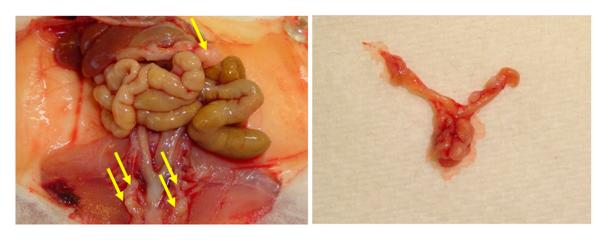
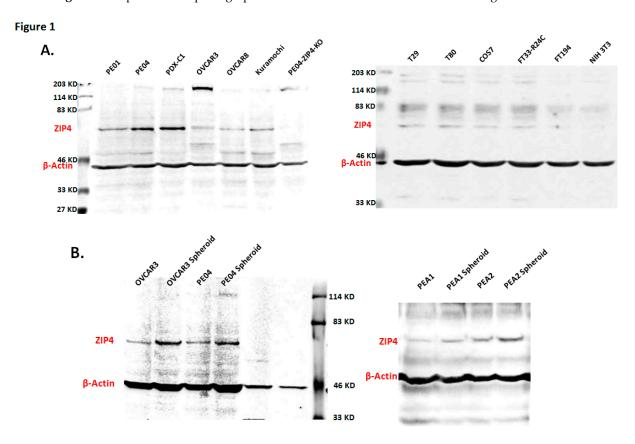


Figure S1. Representative photographs of tumors formed in Patient-Derived Xenograft model.



Cancers 2020 S2 of S2

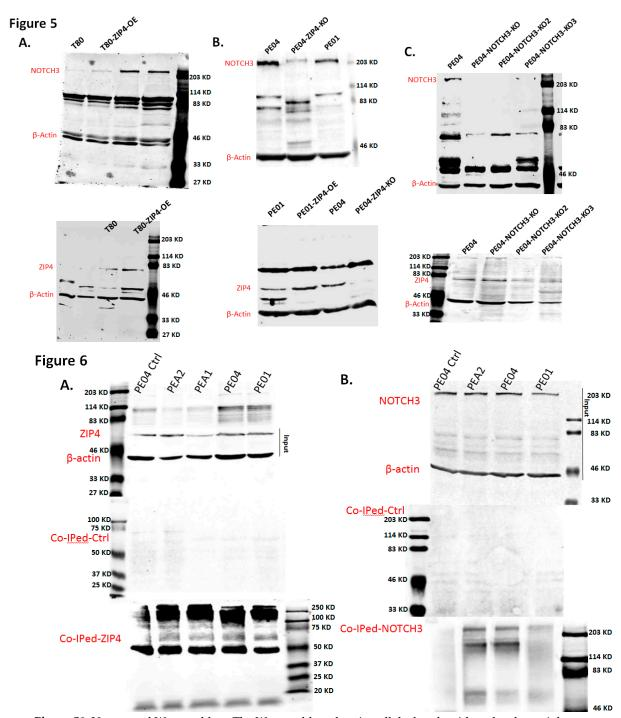


Figure S2. Uncropped Western blots. The Western blots showing all the bands with molecular weight markers for Figs 1, 5, and 6.

Publisher's Note: MDPI stays neutral with regard to jurisdictional claims in published maps and institutional affiliations.



© 2020 by the authors. Licensee MDPI, Basel, Switzerland. This article is an open access article distributed under the terms and conditions of the Creative Commons Attribution (CC BY) license (http://creativecommons.org/licenses/by/4.0/).