



Article

The Experience of Oncology Healthcare Providers in the Central Italy during the COVID-19 Lockdown

Alessandra Fabi ^{1,*} , Patrizia Pugliese ², Pina Tiziana Falbo ³, Domenico Corsi ⁴, Maria Agnese Fabbri ⁵, Bruno Vincenzi ⁶, Emilio Bria ⁷, Francesco Angelini ⁸, Alessandro Bonucci ², Arianna Pellegrino ⁹, Chiara Falcicchio ², Anita Caruso ¹⁰, Luca Giacomelli ¹¹, Valentina Mirisola ¹¹, Simonetta Papa ¹¹, Francesco Cognetti ^{12,13}, Gennaro Ciliberto ¹⁴ and Maria Perrone ²

- Phase I Studies and Precision Medicine Unit, IRCCS Regina Elena National Cancer Institute, 00144 Rome, Italy
- Psyconcology Unit, IRCCS Regina Elena National Cancer Institute, 00144 Rome, Italy; patrizia.pugliese@ifo.gov.it (P.P.); alessandro.bonucci@ifo.gov.it (A.B.); chiara.falcicchio@ifo.gov.it (C.F.); maria.perrone@ifo.gov.it (M.P.)
- ³ Istituto Neurotraumatologico Italiano (INI), Grottaferrata, 00046 Rome, Italy; tiziana.falbo@gruppoini.it
- Medical Oncology, San Giovanni Calibita Fatebenefratelli Hospital, 00100 Rome, Italy; domenico.corsi@libero.it
- ⁵ Medical Oncology, Brelcolle Hospital, 01100 Viterbo, Italy; agnese.fabbri@yahoo.it
- Medical Oncology, University Campus Biomedico, 00100 Rome, Italy; b.vincenzi@unicampus.it
- Comprehensive Cancer Center, Fondazione Policlinico Universitario Agostino Gemelli IRCCS, Università Cattolica del Sacro Cuore, 00100 Rome, Italy; emilio.bria@policlinicogemelli.it
- Medical Oncology, Regina Apostolorum Hospital, Albano Laziale, 00041 Rome, Italy; angelini.f@libero.it
- ⁹ Medical Oncology, G. Paolo II P.O. Vito Fazzi, 73100 Lecce, Italy; arianna_pellegrino@libero.it
- Psiconcology Service, IRCCS Regina Elena National Cancer Institute, 00144 Rome, Italy; anita.caruso@ifo.gov.it
- Polistudium SRL, 20135 Milan, Italy; luca.giacomelli@polistudium.it (L.G.); valentina.mirisola1@posta.istruzione.it (V.M.); simonetta.papa@polistudium.it (S.P.)
- Medical Oncology 1, IRCCS Regina Elena National Cancer Institute, 00144 Rome, Italy; francesco.cognetti@ifo.gov.it
- Department of Clinical and Molecolar Medicine, Sapienza University, 00100 Rome, Italy
- Scientific Direction, IRCCS Regina Elena National Cancer Institute, 00144 Rome, Italy; gennaro.ciliberto@ifo.gov.it
- * Correspondence: alessandra.fabi@ifo.gov.it

Received: 21 August 2020; Accepted: 13 October 2020; Published: 18 October 2020



Simple Summary: Few data in the literature are available about the psychological impact of COVID-19 pandemic on healthcare providers in Italy, especially with regards to different regions. In the present work, the "VIRARE" survey was addressed to all the healthcare providers in the Lazio region and, in particular, to those working in the oncology field. Healthcare providers' opinions on the impact and on the management of the pandemic have been analyzed, to provide an exhaustive overview about the level of their experienced psychological distress.

Abstract: While the emotional response of healthcare providers during the COVID-19 pandemic has been extensively investigated in countries in the Far-East, little is known about the psychological impact and the associated emotional distress of healthcare providers in Italy, especially with regard to different regions. The aim of the "VIRARE" survey, which was addressed to all the healthcare providers in the Lazio region (central Italy) and, in particular, to those working in the oncology field, is to analyze their opinion on the impact and management of the pandemic, to better understand the level of their psychological distress. A global good psychological response of healthcare providers to the pandemic has emerged, independently from their different occupations in the oncology field.

Cancers 2020, 12, 3031 2 of 9

Healthcare providers show a high degree of resilience, identifying the major causes of distress the difficulty of the management of this situation, the obstacles in their working activity and expressing a high degree of dissatisfaction with how Italian institutions handled this situation. This survey also provides a direct comparison between COVID-19-infected (or directly in contact with COVID-19-infected patients) and uninfected healthcare providers, identifying the sub-category of infected professionals that reported signs of depression as particularly vulnerable.

Keywords: COVID-19; survey; emotional distress; healthcare providers

1. Introduction

The coronavirus disease 2019 (COVID-19) pandemic remains a public health emergency of international concern [1]. Italy was the first Western country to face the pandemic. Unfortunately, the Italian regional healthcare system was overwhelmed by the impossibility of effectively responding to the needs of the multitude of patients [2], and the implementation of measures to protect patients and healthcare providers from COVID-19 infection [3–5]. Up to May 2020, a record 21,981 healthcare providers were infected and more than 200 of them died in Italy due to COVID-19 [6].

This severe emergency consequently caused major distress to healthcare providers, mainly due to the lack of organization to counteract this unexpected emergency (e.g., shortage of personal protective equipment). In addition, they were subjected to emotional distress caused by the fear of getting infected and the fear of infecting close relatives (patients, family and friends), and this feeling was further worsened by the perception of the absence of an immediate remedy for this problem.

While the emotional distress of healthcare providers exposed to SARS-CoV-2 infection has already been investigated in different countries, especially in countries in the Far-East [7–11], few data in the literature are available about the psychological impact of the COVID-19 pandemic and the associated emotional distress of healthcare providers in Italy [12,13]. In particular, considering that the pandemic had a different impact in different areas of Italy, there is a lack of information from single regions. Furthermore, to our knowledge, the emotional distress perceived by healthcare providers has never been correlated with the actual exposure to SARS-CoV-2 infection.

The "VIRARE" survey was addressed to all the healthcare providers in the Lazio region (central Italy), and in particular to those working in the oncology field. Indeed, cancer patients constitute the most relevant example of vulnerability during this COVID-19 emergency. Consequently, health operators in this field must provide a strong and efficient response to the needs of cancer patients during the pandemic, with a consequent emotional and work overload which has not been evaluated in the literature. The aim is to analyze their opinion on the impact of the pandemic and its management, and to better understand the level of psychological impact, anxiety, depression and stress. The answers to the "VIRARE" questionnaire may help identify the principal factors of emotional distress, also providing a direct comparison between COVID-19-infected (or those directly in contact with COVID-19-infected patients) and uninfected healthcare providers, between healthcare providers in direct contact with patients compared to other healthcare professionals and by stratifying healthcare providers by their field of practice and place of work.

2. Results

2.1. Survey Respondents

In total, 472 healthcare providers in the Lazio region completed the "VIRARE" survey. A total of 82% (n = 387) of respondents were working in the oncology field. Among all healthcare providers, a total of 166 (39%) were tested for COVID-19 by swab or serum test. The sociodemographic and occupational characteristics of healthcare providers are summarized in Table 1.

Cancers 2020, 12, 3031 3 of 9

Table 1. Healthcare provider sample description.

Male 152 (32%) Mean age (range); years 48 (32–65) Healthcare providers with children 331 (70%) Family size 54 (11%) Nobody 90 (19%) 1 person 93 (20%) 2 people 130 (28%) 3 people 105 (22%) Cocupation 7 (1%) General practitioner 7 (1%) Oncologist 77 (16%) Surgery specialist 37 (8%) Radiotherapist 12 (2%) Gynecologist 13 (3%) Endocrinologist 10 (2%) Pneumologist 11 (2%) Radiologist 11 (2%) Radiologist 11 (2%) Radiologist 11 (2%) Pathologist 6 (1%) Psychologist 4 (1%) Orthopedic 5 (1%) Gastroenterologist 60 (13%) Psychologist 31 (6%) Pharmacist 4 (1%) Other healthcare professional 47 (13%) Nurse/social health operator	Characteristic	n (%)
Male	Gender	
Mean age (range); years	Female	320 (68%)
Healthcare providers with children 331 (70%) 70%	Male	152 (32%)
Family size	Mean age (range); years	48 (32–65)
Nobody 90 (19%) 10 person 93 (20%) 12 person 93 (20%) 130 (28%) 130 (28%) 130 (28%) 105 (22%)	Healthcare providers with children	331 (70%)
Nobody	Family size	E4 (110/)
1 person 93 (20%) 130 (28%) 33 people 30 (20%) 130 (28%) 35 people 105 (22%) 105 (2	Nobody	` '
130 (28%) 3 people 130 (28%) 105 (22%)	1 person	, ,
Specifie	2 people	, ,
No (22%) Cocupation Cocup	3 people	
General practitioner		105 (22%)
General practitioner	Occupation	
Oncologist 77 (16%) Surgery specialist 37 (8%) Radiotherapist 12 (2%) Gynecologist 13 (3%) Endocrinologist 10 (2%) Pneumologist 11 (2%) Radiologist 21 (4%) Pathologist 6 (1%) Neurologist 4 (1%) Orthopedic 5 (1%) Gastroenterologist 60 (13%) Psychologist 21 (4%) Biologist 31 (6%) Pharmacist 4 (1%) Other healthcare professional 47 (13%) Nurse/social health operator 106 (22%) Workplace Private outpatient clinic 13 (3%) Hospital outpatient clinic 127 (27%) Frontline department in COVID-19 patient care (first aid, intensive and sub-intensive care, etc.) 30 (6%) Other hospital department 176 (37%) Hospital pharmacy 2 (<1%)	General practitioner	7 (1%)
Surgery specialist 37 (8%) Radiotherapist 12 (2%) Gynecologist 13 (3%) Endocrinologist 10 (2%) Pneumologist 11 (2%) Radiologist 21 (4%) Pathologist 6 (1%) Neurologist 4 (1%) Orthopedic 5 (1%) Gastroenterologist 60 (13%) Psychologist 21 (4%) Biologist 31 (6%) Pharmacist 4 (1%) Other healthcare professional 47 (13%) Nurse/social health operator 106 (22%) Workplace Private outpatient clinic 13 (3%) Hospital outpatient clinic 127 (27%) Frontline department in COVID-19 patient care (first aid, intensive and sub-intensive care, etc.) 30 (6%) Other hospital department 176 (37%) Hospital pharmacy 2 (<1%)		77 (16%)
Radiotherapist 12 (2%) Gynecologist 13 (3%) Endocrinologist 10 (2%) Pneumologist 11 (2%) Radiologist 21 (4%) Pathologist 6 (1%) Neurologist 4 (1%) Orthopedic 5 (1%) Gastroenterologist 60 (13%) Psychologist 21 (4%) Biologist 21 (4%) Pharmacist 4 (1%) Other healthcare professional 47 (13%) Nurse/social health operator 106 (22%) Workplace Private outpatient clinic 13 (3%) Frontline department in COVID-19 patient care (first aid, intensive and sub-intensive care, etc.) 30 (6%) Frontline department in COVID-19 patient care (first aid, intensive and sub-intensive care, etc.) 30 (6%) Frontline department in COVID-19 patient care (first aid, intensive and sub-intensive care, etc.) 30 (6%) Frontline department in COVID-19 patient care (first aid, intensive and sub-intensive care, etc.) 30 (6%) Frontline department in COVID-19 patient care (first aid, intensive and sub-intensive care, etc.) 30 (6%)	<u> </u>	37 (8%)
Gynecologist 13 (3%) Endocrinologist 10 (2%) Pneumologist 11 (2%) Radiologist 21 (4%) Pathologist 6 (1%) Neurologist 4 (1%) Orthopedic 5 (1%) Gastroenterologist 60 (13%) Fyschologist 21 (4%) Biologist 31 (6%) Pharmacist 4 (1%) Other healthcare professional 47 (13%) Nurse/social health operator 106 (22%) Workplace Private outpatient clinic 13 (3%) Hospital outpatient clinic 127 (27%) Frontline department in COVID-19 patient care (first aid, intensive and sub-intensive care, etc.) 30 (6%) Other hospital department 176 (37%) Hospital pharmacy 2 (<1%) Extra hospital pharmacy 1 (<1%) Laboratory 43 (9%)		
Endocrinologist 10 (2%) Pneumologist 11 (2%) Radiologist 21 (4%) Radiologist 21 (4%) Pathologist 6 (1%) Neurologist 4 (1%) Orthopedic 5 (1%) Gastroenterologist 60 (13%) Psychologist 21 (4%) 60 (13%) Psychologist 21 (4%) Biologist 21 (4%) Biologist 21 (4%) Biologist 21 (4%) Pharmacist 4 (1%) (4%) Pharmacist 4 (1%) (4%)	ı	` '
Pneumologist 11 (2%) Radiologist 21 (4%) Pathologist 6 (1%) Neurologist 4 (1%) Orthopedic 5 (1%) Gastroenterologist 60 (13%) Psychologist 21 (4%) Biologist 31 (6%) Pharmacist 4 (1%) Other healthcare professional 47 (13%) Nurse/social health operator 106 (22%) Workplace Private outpatient clinic 13 (3%) Hospital outpatient clinic 127 (27%) Frontline department in COVID-19 patient care (first aid, intensive and sub-intensive care, etc.) 30 (6%) Other hospital department 176 (37%) Hospital pharmacy 2 (<1%)	, 0	, ,
Radiologist 21 (4%) Pathologist 6 (1%) Neurologist 4 (1%) Orthopedic 5 (1%) Gastroenterologist 60 (13%) Psychologist 21 (4%) Biologist 31 (6%) Pharmacist 4 (1%) Other healthcare professional 47 (13%) Nurse/social health operator 106 (22%) Workplace Private outpatient clinic 13 (3%) Hospital outpatient clinic 127 (27%) Frontline department in COVID-19 patient care (first aid, intensive and sub-intensive care, etc.) 30 (6%) Other hospital department 176 (37%) Hospital pharmacy 2 (<1%)		` '
Pathologist 6 (1%) Neurologist 4 (1%) Orthopedic 5 (1%) Gastroenterologist 60 (13%) Psychologist 21 (4%) Biologist 31 (6%) Pharmacist 4 (1%) Other healthcare professional 47 (13%) Nurse/social health operator 106 (22%) Workplace Private outpatient clinic 13 (3%) Hospital outpatient clinic 127 (27%) Frontline department in COVID-19 patient care (first aid, intensive and sub-intensive care, etc.) 30 (6%) Other hospital department 176 (37%) Hospital pharmacy 2 (<1%)	0	
Neurologist 4 (1%) Orthopedic 5 (1%) Gastroenterologist 60 (13%) Psychologist 21 (4%) Biologist 31 (6%) Pharmacist 4 (1%) Other healthcare professional 47 (13%) Nurse/social health operator 106 (22%) Workplace Private outpatient clinic 13 (3%) Hospital outpatient clinic 127 (27%) Frontline department in COVID-19 patient care (first aid, intensive and sub-intensive care, etc.) 30 (6%) Other hospital department 176 (37%) Hospital pharmacy 2 (<1%)	· · · · · · · · · · · · · · · · · · ·	. ,
Orthopedic 5 (1%) Gastroenterologist 60 (13%) Psychologist 21 (4%) Biologist 31 (6%) Pharmacist 4 (1%) Other healthcare professional 47 (13%) Nurse/social health operator 106 (22%) Workplace Private outpatient clinic 13 (3%) Hospital outpatient clinic 127 (27%) Frontline department in COVID-19 patient care (first aid, intensive and sub-intensive care, etc.) 30 (6%) Other hospital department 176 (37%) Hospital pharmacy 2 (<1%)	· · · · · · · · · · · · · · · · · · ·	` '
Gastroenterologist 60 (13%) Psychologist 21 (4%) Biologist 31 (6%) Pharmacist 4 (1%) Other healthcare professional 47 (13%) Nurse/social health operator 106 (22%) Workplace Private outpatient clinic 13 (3%) Hospital outpatient clinic 127 (27%) Frontline department in COVID-19 patient care (first aid, intensive and sub-intensive care, etc.) 30 (6%) Other hospital department 176 (37%) Hospital pharmacy 2 (<1%)		` '
Psychologist 21 (4%) Biologist 31 (6%) Pharmacist 4 (1%) Other healthcare professional 47 (13%) Nurse/social health operator 106 (22%) Workplace Private outpatient clinic 13 (3%) Hospital outpatient clinic 127 (27%) Frontline department in COVID-19 patient care (first aid, intensive and sub-intensive care, etc.) 30 (6%) Other hospital department 176 (37%) Hospital pharmacy 2 (<1%) Extra hospital pharmacy 1 (<1%) Laboratory 43 (9%)		` '
Biologist 31 (6%) Pharmacist 4 (1%) Other healthcare professional 47 (13%) Nurse/social health operator 106 (22%) Workplace Private outpatient clinic 13 (3%) Hospital outpatient clinic 127 (27%) Frontline department in COVID-19 patient care (first aid, intensive and sub-intensive care, etc.) 30 (6%) Other hospital department 176 (37%) Hospital pharmacy 2 (<1%)	· · · · · · · · · · · · · · · · · · ·	
Pharmacist 4 (1%) Other healthcare professional Nurse/social health operator 47 (13%) Workplace 106 (22%) Private outpatient clinic 13 (3%) Hospital outpatient clinic 127 (27%) Frontline department in COVID-19 patient care (first aid, intensive and sub-intensive care, etc.) 30 (6%) Other hospital department 176 (37%) Hospital pharmacy 2 (<1%)		
Other healthcare professional Nurse/social health operator 106 (22%) Workplace Private outpatient clinic 13 (3%) Hospital outpatient clinic 127 (27%) Frontline department in COVID-19 patient care (first aid, intensive and sub-intensive care, etc.) 30 (6%) Other hospital department Hospital department 176 (37%) Hospital pharmacy 2 (<1%) Extra hospital pharmacy 1 (<1%) Laboratory 43 (9%)		` '
Nurse/social health operator Workplace Private outpatient clinic 13 (3%) Hospital outpatient clinic 127 (27%) Frontline department in COVID-19 patient care (first aid, intensive and sub-intensive care, etc.) 30 (6%) Other hospital department 176 (37%) Hospital pharmacy 2 (<1%) Extra hospital pharmacy 1 (<1%) Laboratory 43 (9%)		, ,
Private outpatient clinic 13 (3%) Hospital outpatient clinic 127 (27%) Frontline department in COVID-19 patient care (first aid, intensive and sub-intensive care, etc.) 30 (6%) Other hospital department 176 (37%) Hospital pharmacy 2 (<1%) Extra hospital pharmacy 1 (<1%) Laboratory 43 (9%)	1	` '
Private outpatient clinic 13 (3%) Hospital outpatient clinic 127 (27%) Frontline department in COVID-19 patient care (first aid, intensive and sub-intensive care, etc.) 30 (6%) Other hospital department 176 (37%) Hospital pharmacy 2 (<1%) Extra hospital pharmacy 1 (<1%) Laboratory 43 (9%)	Workplace	. ,
Hospital outpatient clinic 127 (27%) Frontline department in COVID-19 patient care (first aid, intensive and sub-intensive care, etc.) 30 (6%) Other hospital department 176 (37%) Hospital pharmacy 2 (<1%) Extra hospital pharmacy 1 (<1%) Laboratory 43 (9%)		13 (3%)
Frontline department in COVID-19 patient care (first aid, intensive and sub-intensive care, etc.) Other hospital department Hospital pharmacy Extra hospital pharmacy Laboratory 30 (6%) 176 (37%) 2 (<1%) 1 (<1%) 43 (9%)		, ,
Other hospital department 176 (37%) Hospital pharmacy 2 (<1%)		` '
Hospital pharmacy 2 (<1%) Extra hospital pharmacy 1 (<1%) Laboratory 43 (9%)		, ,
Extra hospital pharmacy 1 (<1%) Laboratory 43 (9%)	1 1	, ,
Laboratory 43 (9%)	1 1 ,	` ,
• • • • • • • • • • • • • • • • • • • •	1 1 ,	` '
Littor '/U/11/9/-1	Other	79 (17%)

2.2. Evaluation of the Impact of the COVID-19 Pandemic on the Overall Sample

In total, 50% (n = 212) of healthcare providers consider the measures adopted by their hospital or clinic to limit the spread of coronavirus as "quite satisfactory".

Most of them (n = 366; 86%) believed that this emergency interfered a lot in their working life. In 38% (n = 159) of cases, their activity was partially suspended; 20% (n = 87) and 14% (n = 58) of healthcare providers reported a decreased or unaltered workload, respectively, while 28% of cases (n = 121) considered their workload augmented.

Work-related stress is a potential cause of concern for healthcare professionals. Indeed, the majority of healthcare providers considered this period as quite (n = 291; 51%) or very (n = 163; 38%) distressing. Despite this perception, which was accompanied, in most cases, by a feeling of intense (n = 177; 42%) or very intense (n = 59; 14%) fear, there was no evidence for relevant psychological discomfort. Most healthcare providers did not lose their personal interests (n = 210; 49%), did not try to remove this event (n = 275; 65%) or avoided thinking about it (n = 205; 48%), did not have physical reactions of anxiety or stress thinking about this event (n = 313; 74%), and did not have sleep disturbances (n = 258; 60%), nor did they dream about this situation (n = 313; 74%).

The close proximity to a high number of COVID-19 patients, or the emergency situation experienced in a less direct way, denoted a change in the reported perception of social relations: the majority

Cancers 2020, 12, 3031 4 of 9

of healthcare providers (n = 313; 74%) claimed to feel closer to people who suffer from their health conditions, without relating this perception to an augmented perception of their religious faith (in 59% of cases, n = 251).

A general agreement about one's own personal ability to deal with this emergency was reported: 79% (n = 335) of healthcare providers believed they dealt with this moment well, with courage (n = 335; 79%) and in the most correct way (n = 360; 84%).

2.3. Impact of the Pandemic on Healthcare Providers Reporting Psychological Stress

A further analysis on the psychological impact of this emergency was carried out by identifying four subgroups, considering only healthcare providers who answered "quite/a lot" to the following questions, denoting a greater level of psychological stress (Figure 1):

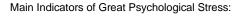
- Do you find this moment stressful? (n = 382; 90%);
- Do you feel sensations of fear? (n = 236; 55%);
- Do you consider this moment as an emotional shock? (n = 191; 45%);
- Do you feel depressed? (n = 130; 31%).

Of note, the feeling of a "stressful moment" is the most shared by healthcare providers if compared to the other indicators.

In these identified subgroups, characterized by a perception of stress, fear and shock feelings were amplified compared to the overall population, the emergency is linked in particular to the fear of terrible events (up to 76% of cases) and, above all, to a feeling of "paralysis" in their daily life (up to 94% of cases).

These categories of healthcare providers believe that all of these feelings could lead to a change in the personal scale of values (up to 74% of cases).

However, also in these subgroups, a particular degree of psychological discomfort is not reported. The event is not considered to cause physical stress reactions or sleep disturbances and also these categories of healthcare providers did not try to remove this event or avoided thinking about it, in line with what was reported by the overall population.



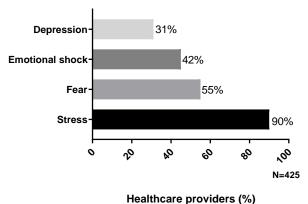


Figure 1. Percentage of healthcare providers who reported greater psychological distress compared to the overall population. This was categorized on the basis of four main indicators (depression feelings, emotional shock perception, sensation of fear or stress).

2.4. Impact of the Pandemic on Healthcare Providers Affected or Working Close to COVID-19-Infected Patients

A total of 72 healthcare providers (17%) reported to have worked in a COVID-19 department or to have contracted COVID-19. This subgroup has been defined as healthcare providers at "high risk" of stress and psychological consequences because most healthcare professionals working in isolation units

Cancers **2020**, 12, 3031 5 of 9

and hospitals very often did not receive any training for providing themselves mental healthcare [14]. Their answers have been analyzed and compared with those of other healthcare providers who were defined as "low risk" (n = 353; 83%) and who neither worked in a COVID-19 department nor contracted the infection (Figure 2B).

Among the "high-risk" healthcare providers, 56 (78%) were tested for COVID-19 and 20 (28%) received a positive diagnosis of COVID-19, resulting in home isolation. A total of 110 (31%) of healthcare providers from the "low-risk" category was tested for COVID-19 and no one from the group reported having contracted the infection.

In the high-risk population, an increased workload was reported in a higher proportion of cases (n = 34; 47%) compared with the low-risk population (n = 87; 25%), and this emergency was considered a major obstacle for the work activity for almost all high-risk healthcare providers (n = 67; 93%).

Even in these subgroups, the distress and the feeling of a life blockage were mainly reported. Sixty-five (90%) of the high-risk healthcare providers reported to be quite or very stressed and this opinion was also reported in the same proportion by low-risk healthcare providers.

However, the majority of high- and low-risk healthcare providers believed themselves to have handled the emergency with courage and in the most correct way.

As for the overall population, a further analysis on the psychological impact of this emergency was carried out by identifying four subgroups within the high- and low-risk sample, according to the same criteria reported above (Figure 2A).

Among these subgroups, the presence of depressing feelings seems to have the most relevant role on the psychological outcome.

In particular, in the high-risk healthcare providers group, 27 cases (37% of the high-risk category, 6% of the total) reported feeling depressed (Figure 2B) and the presence of psychological discomfort was underlined by sleep disturbances (n = 21; 78%), fear of terrible events (n = 26; 96%), physical reactions of stress (n = 12; 44%) and a feeling of oppression (n = 17; 63%) reported in a greater proportion.

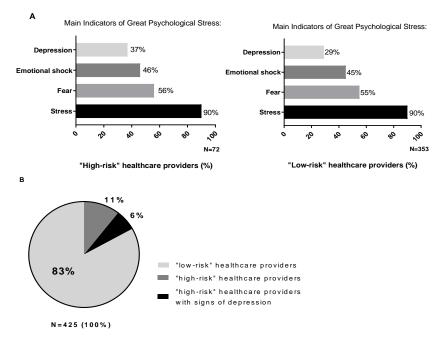


Figure 2. (**A**) Percentages of high- and low-risk healthcare providers who reported greater psychological distress, categorized on the basis of four main indicators (depression feelings, emotional shock perception, sensation of fear or stress). (**B**) In total, 17% of the healthcare providers worked in a COVID-19 department or contracted COVID-19 (high-risk category, dark gray and black segments). Among them, 6% reported signs of depressing feelings, linked to a worse global psychological outcome (black segment). Light gray segment corresponds to "low-risk" healthcare providers.

Cancers 2020, 12, 3031 6 of 9

2.5. Evaluation of the Impact of the COVID-19 Pandemic among Healthcare Providers According to Their Different Fields of Practice or Place of Work

The responses of health workers of the oncology field (n = 387; 82%) were compared to those of health workers of other settings (n = 85; 18%). No differences in the personal perception of the emergency and in the management of this situation emerged, compared with the overall analysis.

The same results were obtained by further stratifying the health workers according to their profession or place of work, as reported in detail in the "occupation" and "workplace" sections of Table 1.

This suggests a common perspective about how to handle the emergency, independently of personal job experiences and skill.

2.6. Impact of the Pandemic on Healthcare Providers in Direct Contact with Patients Compared to Other Healthcare Professionals

The impact of the pandemic was compared between healthcare workers in close contact with patients (n = 373; 77%) and those working outside a hospital setting (n = 9; 23%), such as psychologists, biologists and other healthcare workers (administrative workers, data managers, pharmaceutical representatives). For both groups, the emergency was perceived as a major obstacle for their work activity (n = 293; 86%, for hospital operators; n = 73; 85%, for external operators) although for different reasons, considering that workload was reported to be suspended/decreased for the majority of operators not in contact with patients (n = 51; 65%). This determined an increased feeling of stress along with a feeling of "paralysis" in their daily life, reported as more perceived consequences, in line with the results of the overall sample.

For instance, in 87% (n = 75) of cases, healthcare workers working outside s hospital setting were not tested for COVID-19.

2.7. General Opinion on the Management of the Emergency

Regarding the personal opinion on how the institutions handled this emergency, most healthcare providers reported an unsatisfactory judgment; they referred to a perception of neglect and disorganization by the institutions in 73% of cases (n = 309) and in 78% of cases (n = 333), they would have liked to do something to change the management of the emergency.

This perception was also common to all subgroups that were analyzed.

3. Discussion

Up to May 2020, at least the 8.3% of total COVID-19 cases in Italy were represented by healthcare providers (Italian Health Institute) [6] since the onset of outbreak in February. This poses a high emotional challenge for this category, and the psychological consequences of this emergency need to be investigated.

The aim of the survey was to evaluate the psychological impact of the COVID-19 epidemic on healthcare providers in the Lazio region of central Italy, especially on those working in the oncology field, and to correlate emotional distress with the actual exposure to SARS-CoV-2 infection, an issue poorly investigated to date. The response rate was quite high. Even if not all health professional categories (such as residential care home healthcare providers) are represented, the sample (n = 472 of respondents out of 598 delivered surveys) could be considered representative of the healthcare provider category in central Italy (Lazio region) and in particular of those working in the oncology field, representing 82% of responders.

The survey analysis was carried out on the overall population and considered different subgroups of healthcare providers, in particular, those who reported greater psychological distress or healthcare providers who worked in a COVID-19 department or were infected.

For each subgroup analyzed, the major cause of distress seems to be related to the difficulty in the management of this situation and the obstacles in their working activity more than the anxiety of Cancers **2020**, *12*, 3031 7 of 9

facing the health emergency. Nevertheless, a global good psychological response to the pandemic is reported. This is related in particular to the resilience of the healthcare workers, who did not stop their activity because of the emergency, nor did they physically endure the emergency. Indeed, healthcare providers reported that they did not experience any particular psychological or physical discomfort, in line with some other studies [11,15]. The healthcare provider profession is seen as a "mission to be accomplished"; healthcare providers declare to have managed the situation with courage and in the best possible way, and this perception is common to all subgroups.

Another common perception to all healthcare providers is a global dissatisfaction with the management of the pandemic by the institutions; it emerges clearly how healthcare providers would have liked to change the management of this emergency. A considerable cause of dissatisfaction could be due to the low number of COVID-19 tests carried out: 60% of healthcare providers were not tested. Considering that this survey was carried out at the end of the first phase of the pandemic, the plan for COVID-19 tests among healthcare professionals should have been better defined. On the contrary, health workers show greater confidence towards their hospital or clinic, which implemented specific guidelines and procedures to deal with the emergency independently in most cases.

Among health workers of COVID-19 departments or those affected by COVID-19 (high-risk category), the sub-category that reported signs of depression was found to be particularly vulnerable. Even if they represent a small part of the sample (27 out of 72 cases), they can be considered as a category which needs an enhanced sustenance; a psychological support plan could be implemented and suggested for this category. Indeed, even if the COVID-19 emergency exalted the role of the healthcare providers among the "non-experts", on the part of the operators themselves, there is the awareness of the impossibility of predicting catastrophic phenomena with such a high number of victims and the impossibility to cope with all aspects of public safeguards without adequate support.

4. Materials and Methods

A team of oncologists and psychologists working in the oncological setting developed the "VIRARE" survey—II VIssuto dell'opeRAtoRE Sanitario nell'era COVID-19 (the experience of the health worker in the COVID-19 era)—at IFO Regina Elena in Rome, a referral cancer center in central Italy; the Italian Association of Medical Oncology (AIOM) and the Italian Society of Psycho-Oncology (SIPO) endorsed the survey.

A questionnaire of 39 items covering several areas was designed: (1) demographic and occupational data (seven questions); (2) daily work organization during the epidemic (three questions); (3) personal information with respect to the management of COVID-19 infection and precautionary measures (five questions); (4) psychological impact of the COVID-19 outbreak and mental health status (twenty-two questions); and (5) opinion on the emergency management (two questions).

The survey was addressed to all the healthcare providers in the Lazio region (private or public structures), in particular to those working in the oncology field, aged \geq 30 years and able to access the online survey anonymously delivered by the Survey MonkeyTM tool (SVMK Inc., San Mateo, CA, USA), from 25 April to 3 May 2020.

Potential participants were contacted via the mailing lists of AIOM and SIPO members or by announcements on social networks. People who wished to participate were asked to contact the AIOM scientific secretary to verify if they met the inclusion criteria.

On the basis of collected data, a general overview on the psychological impact of COVID-19 pandemic was provided, along with comparisons between different subpopulations of healthcare providers. In particular, the following comparative analyses evaluating the psychological response were carried out: overall population compared to healthcare providers who reported a greater level of psychological stress, or healthcare providers affected/working close to COVID-19-infected patients; a comparison between healthcare providers working in the oncology field and other healthcare providers; a comparison between healthcare providers stratified by their different fields of practice or places of work.

Cancers 2020, 12, 3031 8 of 9

All data were analyzed by descriptive statistics by using a Microsoft Office Excel worksheet.

5. Conclusions

In conclusion, this survey gives a comprehensive insight into the personal experience of health workers in central Italy during the COVID-19 pandemic, suggesting an overall good psychological response to this extraordinary emergency situation. Of note, this perception is common to all the healthcare providers, independently from their field or place of work, suggesting the awareness by each healthcare professional of their mission. To better define this particular aspect, ad hoc psychological studies for health professionals would be necessary. Furthermore, even though the Lazio region had the least contagion and mortality thanks to the early organization of prevention, mainly due to the delayed onset of the first infections, this survey reveals a request for more support from the institutions.

Author Contributions: Conceptualization, A.F., P.P., M.P.; methodology, A.F., P.P., L.G., M.P.; formal analysis, L.G., V.M., S.P.; investigation, A.F., P.P., P.T.F., D.C., M.A.F., B.V., E.B., F.A., A.B., A.P., C.F., A.C., L.G., V.M., S.P., F.C., G.C., M.P.; data curation, L.G. and V.M.; writing—original draft preparation, S.P.; writing—review and editing, A.F., P.P., P.T.F., D.C., M.A.F., B.V., E.B., F.A., A.B., A.P., C.F., A.C., L.G., V.M., S.P., F.C., G.C., M.P.; supervision, A.F. and G.C. All authors have read and agreed to the published version of the manuscript.

Funding: This research received no external funding.

Acknowledgments: Editorial assistance was provided by Aashni Shah (Polistudium SRL, Milan, Italy). This assistance was supported by internal funds.

Conflicts of Interest: The authors declare no conflict of interest.

References

- 1. Wang, C.; Pan, R.; Wan, X.; Tan, Y.; Xu, L.; Ho, C.S.H.; Ho, R.C.M. Immediate Psychological Responses and Associated Factors during the Initial Stage of the 2019 Coronavirus Disease (COVID-19) Epidemic among the General Population in China. *Int. J. Environ. Res. Public Health* **2020**, *17*, 1729. [CrossRef] [PubMed]
- 2. Armocida, B.; Formenti, B.; Ussai, S.; Palestra, F.; Missoni, E. The Italian health system and the COVID-19 challenge. *Lancet Public Health* **2020**, *5*, e253. [CrossRef]
- 3. Fabi, A.; Ferretti, G.; Cognetti, F. How to restructure the management of Italian oncological patients during and after COVID-19 pandemic? *Eur. Rev. Med. Pharmacol. Sci.* **2020**, 24, 6478–6479. [PubMed]
- 4. Ballatore, Z.; Bastianelli, L.; Merloni, F.; Ranallo, N.; Cantini, L.; Marcantognini, G.; Berardi, R. Scientia Potentia Est: How the Italian World of Oncology Changes in the COVID-19 Pandemic. *JCO Glob. Oncol.* **2020**, *6*, 1017–1023. [CrossRef] [PubMed]
- 5. Ferioli, M.; Cisternino, C.; Leo, V.; Pisani, L.; Palange, P.; Nava, S. Protecting healthcare workers from SARS-CoV-2 infection: Practical indications. *Eur. Respir. Rev.* **2020**, 29, 200068. [CrossRef] [PubMed]
- 6. Italian Health Institute. Available online: https://www.iss.it. (accessed on 10 June 2020).
- 7. Huang, L.; Wang, Y.; Liu, J.; Ye, P.; Chen, X.; Xu, H.; Qu, H.; Ning, G. Factors Influencing Anxiety of Health Care Workers in the Radiology Department with High Exposure Risk to COVID-19. *Med. Sci. Monit.* **2020**, 26, e926008. [PubMed]
- 8. Shahzad, F.; Du, J.; Khan, I.; Fateh, A.; Shahbaz, M.; Abbas, A.; Wattoo, M.U. Perceived Threat of COVID-19 Contagion and Frontline Paramedics' Agonistic Behaviour: Employing a Stressor–Strain–Outcome Perspective. *Int. J. Environ. Res. Public Health* **2020**, *17*, 5102. [CrossRef] [PubMed]
- Xiao, X.; Zhu, X.; Fu, S.; Hu, Y.; Li, X.; Xiao, J. Psychological impact of healthcare workers in China during COVID-19 pneumonia epidemic: A multi-center cross-sectional survey investigation. *J. Affect. Disord.* 2020, 274, 405–410. [CrossRef] [PubMed]
- 10. Monterrosa-Castro, Á.; Redondo-Mendoza, V.; Mercado-Lara, M. Psychosocial factors associated with symptoms of generalized anxiety disorder in general practitioners during the COVID-19 pandemic. *J. Investig. Med.* **2020.** [CrossRef] [PubMed]
- 11. Liu, Q.; Luo, D.; E Haase, J.; Guo, Q.; Wang, X.Q.; Liu, S.; Xia, L.; Liu, Z.; Yang, J.; Yang, B.X. The experiences of health-care providers during the COVID-19 crisis in China: A qualitative study. *Lancet Glob. Health* **2020**, 8, e790–e798. [CrossRef]

Cancers 2020, 12, 3031 9 of 9

12. Rossi, R.; Socci, V.; Pacitti, F.; Di Lorenzo, G.; Di Marco, A.; Siracusano, A.; Rossi, A. Mental Health Outcomes Among Frontline and Second-Line Health Care Workers During the Coronavirus Disease 2019 (COVID-19) Pandemic in Italy. *JAMA Netw. Open* 2020, 3, e2010185. [CrossRef] [PubMed]

- 13. Barello, S.; Graffigna, G. Caring for Health Professionals in the COVID-19 Pandemic Emergency: Toward an "Epidemic of Empathy" in Healthcare. *Front. Psychol.* **2020**, *11*, 1431. [CrossRef] [PubMed]
- 14. Lima, C.K.T.; Carvalho, P.M.D.M.; Lima, I.D.A.A.S.; Nunes, J.V.A.D.O.; Saraiva, J.S.; De Souza, R.I.; Da Silva, C.G.L.; Neto, M.L.R. The emotional impact of Coronavirus 2019-nCoV (new Coronavirus disease). *Psychiatry Res.* **2020**, *287*, 112915. [CrossRef]
- 15. Shechter, A.; Diaz, F.; Moise, N.; Anstey, D.E.; Ye, S.; Agarwal, S.; Birk, J.L.; Brodie, D.; Cannone, D.E.; Chang, B.; et al. Psychological distress, coping behaviors, and preferences for support among New York healthcare workers during the COVID-19 pandemic. *Gen. Hosp. Psychiatry* **2020**, *66*, 1–8. [CrossRef]

Publisher's Note: MDPI stays neutral with regard to jurisdictional claims in published maps and institutional affiliations.



© 2020 by the authors. Licensee MDPI, Basel, Switzerland. This article is an open access article distributed under the terms and conditions of the Creative Commons Attribution (CC BY) license (http://creativecommons.org/licenses/by/4.0/).