

MDPI

Review

Not All Maca Is Created Equal: A Review of Colors, Nutrition, Phytochemicals, and Clinical Uses

Deanna M. Minich ^{1,2,3,4,*}, Kim Ross ^{3,4,5,6}, James Frame ^{7,8}, Mona Fahoum ^{3,9,10}, Wendy Warner ^{3,11} and Henry O. Meissner ^{12,13}

- Human Nutrition and Functional Medicine, Adjunct Faculty, University of Western States, Portland, OR 97213, USA
- ² Food & Spirit, LLC, Port Orchard, WA 98366, USA
- Symphony Natural Health, Inc., West Valley City, UT 84119, USA; kim.ross@symphonynaturalhealth.com (K.R.); mona.fahoum@symphonynaturalhealth.com (M.F.); dr@wendywarnermd.com (W.W.)
- Symphony Natural Health Institute, West Valley City, UT 84119, USA
- Kim Ross Consulting, LLC, Lakewood Ranch, FL 34211, USA
- ⁶ College of Nutrition, Sonoran University of Health Sciences, Tempe, AZ 85282, USA
- Symphony Natural Health Holdings Inc., Craigmuir Chambers, Road Town, Tortola VG1110, (BVI), UK; james.frame@naturalhi.com
- ⁸ Natural Health International Pty Ltd., Sydney, NSW 2000, Australia
- Meridian Medicine, Seattle, WA 98133, USA
- Bastyr Center for Natural Health, Bastyr University, Kenmore, WA 98028, USA
- Wendy Warner, MD, PC, Yardley, PA 19067, USA
- National Institute of Complementary Medicine, Health Research Institute, Western Sydney University, Building J, 158-160 Hawkesbury Road, Westmead, NSW 2145, Australia; dr.meissner@ttdintnl.com.au
- Therapeutic Research, TTD International Pty Ltd., 39 Leopard Ave., Elanora-Gold Coast, QLD 4221, Australia
- * Correspondence: deannaminich@hotmail.com

Abstract: Maca (*Lepidium meyenii*, *Lepidium peruvianum*) is part of the *Brassicaceae* family and grows at high altitudes in the Peruvian Andes mountain range (3500–5000 m). Historically, it has been used as a nutrient-dense food and for its medicinal properties, primarily in enhancing energy and fertility. Scientific research has validated these traditional uses and other clinical applications by elucidating maca's mechanisms of action, nutrition, and phytochemical content. However, research over the last twenty years has identified up to seventeen different colors (phenotypes) of maca. The color, hypocotyl size, growing location, cultivation, and post-harvest processing methods can have a significant effect on the nutrition content, phytochemical profile, and clinical application. Yet, research differentiating the colors of maca and clinical applications remains limited. In this review, research on the nutrition, phytochemicals, and various colors of maca, including black, red, yellow (predominant colors), purple, gray (lesser-known colors), and any combination of colors, including proprietary formulations, will be discussed based on available preclinical and clinical trials. The gaps, deficiencies, and conflicts in the studies will be detailed, along with quality, safety, and efficacy criteria, highlighting the need for future research to specify all these factors of the maca used in publications.

Keywords: adaptogen; glucosinolates; hormones; *Lepidium meyenii*; Lepidium peruvianum; maca; menopause; phenotype; prostate; reproductive health



Citation: Minich, D.M.; Ross, K.; Frame, J.; Fahoum, M.; Warner, W.; Meissner, H.O. Not All Maca Is Created Equal: A Review of Colors, Nutrition, Phytochemicals, and Clinical Uses. *Nutrients* **2024**, *16*, 530. https://doi.org/10.3390/ nu16040530

Academic Editor: Young-Eun Cho

Received: 25 November 2023 Revised: 9 January 2024 Accepted: 17 January 2024 Published: 14 February 2024



Copyright: © 2024 by the authors. Licensee MDPI, Basel, Switzerland. This article is an open access article distributed under the terms and conditions of the Creative Commons Attribution (CC BY) license (https://creativecommons.org/licenses/by/4.0/).


1. Introduction

Maca refers to two distinct species known as *Lepidium meyenii* and *Lepidium peruvianum* [1], which are classified as the wild and cultivated forms of the plant, respectively. Maca is an annual cruciferous root vegetable and one of 249 known *Lepidium* species of plants [2]. It belongs to the same botanical *Brassicaceae* family as the turnip, cabbage,

Nutrients 2024, 16, 530 2 of 46

mustard, and broccoli, yet it is phytochemically distinct from this vegetable group [3]. Its predominant and native growing location is 3500–5000 m above sea level in Peru's high, harsh-weathered Andean plateaus [4–8].

Due to its rising consumer demand in China, it has also begun to be cultivated in select areas with high altitudes, such as the Yunnan province of China (2800–3500 m) [9,10] and even Tibet (above 3000 m) [11,12]. However, the maca cultivated in these non-native locations exhibit different characteristics since the growing environment can significantly affect the plant phenotype and composition [8]. As reported by the American Botanical Council, there is a potential toxic feature of Chinese maca due to the use of pesticides and herbicides to accommodate for the difference in altitude relative to the Andean highlands, alongside chemical contamination in the agricultural settings in parts of China, especially the Yunnan province [13]. In 2018, the Botanicals Adulterants Prevention Program reported on maca powder being diluted with corn, wheat, and yam powders [14]. While there was an initial boom in the production and prices of Chinese maca, the demand and prices have declined drastically over the years [15]. Peruvian maca continues to uphold its superiority, as is seen by its relatively higher market prices [15]. Compared with Chinese maca, it is considered distinct in appearance and more pungent in aroma and taste [15] (Scheme 1).



Scheme 1. Peruvian (left) and Chinese (right) maca. The Peruvian maca as shown on the left was cultivated in Junín (Ancash), Peru (4200 m above sea level), and the Chinese maca on the right is from Shangri-La, China (3180 m above sea level). The shapes presented below the photos indicate the variety in shapes of hypocotyls. As described by Meissner et al. [16], the Peruvian hypocotyl shape resembled the "Kimsa kucho" and "Ruyru" forms, while the Chinese maca hypocotyls were primarily classified as "Achka chupa" and "Aqochinchay," resembling the appearance of ginseng, with a relatively small amount categorized as "Raku chupa". Various explanations for the Chinese maca shapes have been provided, including injury from transplantation from greenhouses to outdoor, commercial plantation sites, invasion by nematodes or microbial and/or fungal soil infections from the relatively lower altitude, and less UV radiation to disinfect soil. The photo was provided with permission by Henry O. Meissner, Ph.D., as published in [16]. Reprinted from Meissner, H.O.; Xu, L.;

Nutrients 2024, 16, 530 3 of 46

Wan, W.; Yi, F. Glucosinolates profiles in Maca phenotypes cultivated in Peru and China (*Lepidium peruvianum* syn. L. *meyenii*). *Phytochem. Lett.* **2019**, *31*, 208–216., with permission from Elsevier (1874-3900/@2019 Phytochemical Society of Europe. Published by Elsevier Ltd. All rights reserved.), The lower half of the photo (the figure) is reprinted originally from Meissner HO, Mscisz A, Kedzia B, Pisulewski P, Piatkowska E. Peruvian Maca: Two Scientific Names Lepidium Meyenii Walpers and Lepidium Peruvianum Chacon – Are They Phytochemical-ly-Synonymous? Int J Biomed Sci. 2015 Mar;11(1):1–15. PMCID: PMC4392557. This is an open-access article distributed under the terms of the Creative Commons Attribution License (http://creativecommons.org/licenses/by/2.5/), which permits unrestricted use, distribution, and reproduction in any medium, provided the original author and source are credited.

Depending on how the maca is processed and prepared, there can be significant alterations in parameters such as safety, stability, quality, bioactives, and clinical efficacy [8]. Exposure to environmental stressors, like altitude, ultraviolet radiation, sunlight, temperature extremes, intense wind, and varying moisture conditions, as well as soil, minerals, and microbiomes, all contribute to maca's complex, therapeutic phytochemical profile [3,17], a concept referred to as xenohormesis [18]. Thus, these factors must be considered when evaluating maca in research studies and may even be implicated in disparate findings.

Maca, first described in 1553, serves as a dietary staple of native Peruvians, particularly in its dried hypocotyl (tuber) format at >20 g daily [3]. As a therapeutic agent, it has been used in many preparations primarily for energy, fertility, libido, and as a vitality tonic for aging [3,19,20]. Over the years, the research citations listed for the search term "maca" through the National Library of Medicine PubMed® database started with just two references in 1961. As of November 7, 2023, using the search terms "maca," "maca" [in title], "maca" [in title/abstract], "Lepidium meyenii" [in title/abstract], and "Lepidium peruvianum" [in title/abstract], results in 843, 256, 528, 292, and 17 findings, respectively [21]. Beginning with the early 2000s until the present day (2023), preclinical and clinical research has provided data that would expand maca's use into other areas of health such as menstrual cycle regulation [22,23], menopausal symptoms [24–27], osteoporosis [28], sperm quality [29–35], memory [36–39], mood [36,40], prostate health [41–46], and fitness optimization (e.g., reducing inflammation and increasing strength) [47–49]. Even though maca has broader applications, there has been historical research emphasis on its ability to modify the endocrine system, pioneered by the work of Gonzales et al. on males [29,31,33,42,50,51] and Meissner et al. on pre- and post-menopausal women [24–27]. Meissner et al. continue to conduct ongoing research at five universities in Poland to investigate the use of different maca phenotypes to treat specific medical conditions associated with various menopausal symptoms, men's health, and even prevalent health areas of concern shared by both genders [52].

Over the past two decades, alongside its increasing presence in scientific publications, maca has become popular in the supplement industry as capsules, powders, gummies, tablets, liquids, and tinctures. The rise in consumer-friendly formats has risen in parallel with interest in a non-pharmaceutical, low-cost, non-toxic drug option for various conditions. Most notably, maca has been colloquially referred to as "Peruvian Viagra" as a substitute for medications typically used for erectile dysfunction, like sildenafil and tadalafil [8,53,54]. In addition to sexual health, the interest in maca as a viable alternative to medications has been more extensively explored for benign prostatic hyperplasia (BPH) and menopausal symptoms due to potential contraindications or side effects that can occur with drugs like finasteride [55–57] or even hormone replacement therapy (HRT) [58]. Some women have explored maca as another option or even in conjunction with in vitro fertilization (IVF). In a survey of 95 women seeking infertility treatment, maca was on the list of herbal supplements commonly used [59]. Of those participants taking maca, 71.4% took it for fertility, and 28.6% used it for general health and wellness [59].

In the modern day, maca has been increasingly visible as part of nutritional regimens in the format of a powdered "superfood" [60] available in grocery stores, without much distinction or delineation as to the specific type (color or phenotype) of maca the product

Nutrients 2024, 16, 530 4 of 46

contains. An online search using the term "maca" on Amazon.com under the subcategory of "vitamins, minerals, and supplements" provides a listing of over 3000 results [61]. Furthermore, maca dietary supplements do not typically list standardized compounds to ensure reliable results related to known actives [62]. Therefore, there can plausibly be mixed, inconsistent physiological responses to maca powder due to this point being largely unknown. A few companies in the food and herb sector have begun to feature different colors of raw and gelatinized maca powders or tinctures (yellow, red, and black) for designated health functions, although this effort has been minimal [63,64]. Due to the limited and sometimes conflicting research on health applications based on phenotype, the recommendations of which color to use are, in some cases, debatable and may be, in other cases, potentially incorrect.

To date, maca colors and sources have been grossly overlooked in the methodology of published research studies. However, with the resurgence of interest in maca, there is an emerging groundswell of exploration into the types of maca, which can be differentiated by color, corresponding phytochemicals, and biological effects [65]. The scientific literature provides more significant recognition of the importance of knowing maca's color, location, and format to determine its physiological functionality. The main objectives of this review are to compile research on the known colors of maca for which there are data, provide a summary of research on those colors, and evaluate the discrepancies, which have not been conducted until now.

2. Species of Maca

The species of maca are distinct in appearance and phytochemical profiles, with Lepidium meyenii Walpers being the wildcrafted form of Peruvian maca first described by German botanist Gerhard Walpers in 1843 [8] and Lepidium peruvianium Chacón de Popovici, the cultivated, domesticated version of maca, identified by Dr. Gloria Chacón de Popovici, in which the colors were characterized [1,66]. There has been some taxonomic debate over the years about these two species, although a more detailed analysis suggests differences in physical appearance, phytochemicals, and DNA [8,67,68]. Along these lines, many scientific publications and even commercial natural products list Lepidium meyenii, which can include wild maca from a variety of countries such as Bolivia, Colombia, Brazil, and Argentina; however, it may be that what is used is Lepidium peruvianium [1]. While these two species' names have been referred to as synonyms, distinctions exist [1]. Meissner et al. mentioned that much of the research has been conducted on the cultivated Peruvian maca (Lepidium peruvianum), though it is referred to as the wildcrafted maca (Lepidium meyenii) within the scientific literature [24]. There is an ongoing discussion about making a finalized decision on United States Pharmacopeia (USP) monographs for maca root, maca root powder, and maca root glucosinolates dry extract based on validated methods of analysis [69].

3. The Significant Role of Environmental Factors and Processing Methods

3.1. Environmental Factors

The location (altitude, soil, and climate) the maca is grown within can have a significant impact on the quality and active ingredient profile of maca, with Chinese maca (typically grown in the Yunnan and Pamirs regions of China) [9,70] being different from native Peruvian (Junín and Ancash regions) maca [71]. Even within Peru, there are phytochemical differences between maca sourced from different altitudes and the two primary locations where it is grown [71]. Notably, when maca is cultivated at altitudes under 3500 m, one of its phytochemical classes, macamides, is reduced [65]. Geng et al. used mass spectral fingerprinting, metabolomic analysis, and genetic sequencing to assess 71 maca samples from Peru and China, 39 commercial maca supplements from 11 different companies, 31 unprocessed maca tubers, and a maca non-tuber historical sample [68]. There were compositional differences between the maca samples originating from these two different countries of origin as well as the color [68]. Altitude is a significant variable

Nutrients 2024, 16, 530 5 of 46

resulting in different colors (purple and red) and correspondingly higher phytochemicals like glucosinolates not seen in other colors [72].

Further, researchers have explored how the cultivation site and growth conditions, including variables such as soil and climate, impact the secondary metabolites of maca. Zhao et al. collected samples of yellow, violet, lead (gray), and pink maca from two locations in Peru on land that had never been cultivated for maca and land that had been previously cultivated two to three years earlier [73]. Significant differences in the metabolites existed, leaving the authors to conclude that the planting site, and all of its accompanying aspects such as the soil, microclimate, and hydration conditions, is the "major determining factor" in the concentration of metabolites in maca, perhaps even more than the actual color. Similarly, another study utilizing quantitative analysis concluded that geographical origin, rather than color, had a more critical role in the macamide content of maca [74]. Along these lines, maca has a characteristic odor, which may be traced to the point of origin [75].

Maca is often planted in the same area in rotation with other crops, although expansion has been needed into other regions within Peru due to increasing demand [65,76]. As a result of repeat planting, there can be changes in the composition of the soil, the soil microbes, and even the maca phytomicrobiome, which could each conceivably alter the quality of maca and its sensory properties such as flavor [65,77]. Evaluation of maca from newly cultivated terrains suggests improved sensory quality [65]. Therefore, best practices are to allow for crop rotation over 4–10 years or more [65]. Traditional Andean farming practices recommend crop rotation for up to seven years to help reduce pests [78]. Commercial plantations are rotated on an average of three years due to the depletion of nutrients in the soil [52].

Another point to consider with the use of the maca tuber is its ability for the root of a plant to accumulate heavy metals from the soil where it is grown. It has been documented that maca can contain toxic metals due to soil contamination from the mining industry in Peru [79] or potentially from naturally high levels of heavy metals due to prehistoric lava flows and soil formation [80]. Specifically, it may be grown in soil with relatively higher concentrations of metals like nickel [81], arsenic, cadmium, and lead [79]. One study analyzed yellow and purple maca for toxic metals and essential minerals and concluded that cadmium and lead concentrations in both the soil and hypocotyls exceeded permissible limits [79]. Zinc levels were also elevated in these types of maca. These findings suggest that soil remediation may be needed to minimize toxic metal intake [79]. However, more experienced farmers and manufacturers of maca have long implemented a practice of assessing land intended for cultivation on a plot basis by pre-testing soil for heavy metals [52]. Hence, it is necessary to ensure proper quality-control measures, such as toxic metal analysis, on all maca cultivated on a lot basis and evaluate how each maca color may be subject to differences in their bioaccumulation [79].

3.2. Processing Methods

The part of maca used and its growing stage will determine the contents of the end product [82]. The edible portions are the hypocotyl (tuber) and tap root, while the leaves, flowers, stems, and seeds (contained in a silicle) are less utilized [83,84] (Figure 1). The size and weight of the hypocotyls can vary [67], and it is in this part of the plant where colorful pigments such as carotenoids and anthocyanins are contained in the skin and sometimes the flesh [65]. Generally, hypocotyls are the plant part of maca harvested and processed for food and supplements, rather than the leaves, which are sometimes used for animal feed [65]. The hypocotyls are higher in glucosinolates, macaenes, and macamides, and the leaves are noted to have greater beta-sitosterol and total phenols [65]. The yellow color is typically associated with carotenoids or anthocyanin intermediates, whereas the reddish-purple hue is often due to anthocyanins [6,65,85], yet the analyses for these phytochemicals in each color of maca are lacking. Some anthocyanin compounds would be inherently susceptible to degradation with exposure to heat or water due to their water-soluble nature [85]. In contrast, carotenoids tend to be fat-soluble and more resistant to the effects of heat [86].

Nutrients 2024, 16, 530 6 of 46

Often, maca hypocotyls are subject to gelatinization due to their relatively high starch content [7]. Gelatinization involves an extrusion process incorporating short-term high pressure, temperature, and moisture after drying and pulverization into a powder [87]. The result is a more digestible end product with bioavailable actives [24,88], which may be favorable for select populations such as those following a diet low in fermentable oligosaccharides, disaccharides, monosaccharides, and polyols (FODMAPs) [89] or those with digestive issues. In addition to digestibility, gelatinization may help to reduce the content of goitrogens, a class of compounds commonly found in a variety of plants, including legumes, cruciferous vegetables, and maca that are known to interfere with thyroid hormone activity [90,91]. Goitrogens can be inactivated through methods that involve moisture and heat [90,91]. While gelatinization has benefits, it can also result in a more hygroscopic product that is less stable [92].

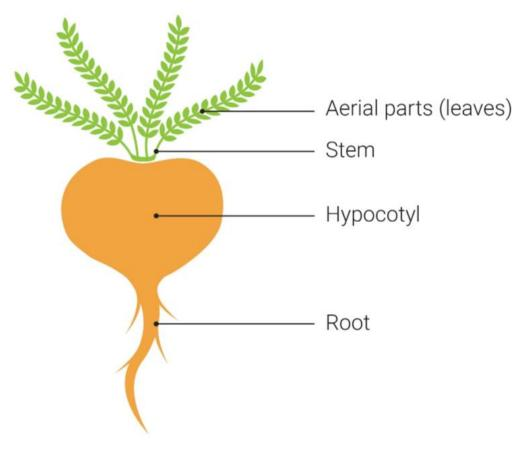


Figure 1. The parts of the maca plant. The maca plant has four distinct parts: the aerial parts, stem, hypocotyl, and root.

Moderate pressure within a specific temperature range would provide ideal conditions for myrosinase, the enzyme that can degrade glucosinolates into its many metabolites [93,94]. Raw maca may be about 20% higher in glucosinolates compared with the gelatinized format [95], and storage of maca tubers in the Andean highlands for up to seven years has not been known to result in significant losses of glucosinolates (only a 9–12% loss) [52]. Therefore, manufacturing the product closer to when it is required would be a better practice due to the balance of the raw versus gelatinization issues that can arise. Manufacturing practices for maca products need to be attentive to these details to ensure a more efficacious, reproducible product. Moreover, each color of maca may require specific handling based on the actives they are known to contain.

It is worthwhile to consider the effect of storage on the microbial contamination of maca hypocotyls. Meissner et al. [67] evaluated the microbial contamination of four colors of maca hypocotyls. Yellow hypocotyls had the highest Gram-positive aerobic *Bacillus*

Nutrients 2024, 16, 530 7 of 46

strains, whereas the black maca had no detectable or low microbial levels of Gram-positive cocci strain colonies [67]. Therefore, due to compositional differences, there may be storage requirements for each color of maca to maintain its microbial integrity over time.

Finally, the post-harvesting practices (e.g., mechanical breakdown, fermentation, drying) of maca also impact its active constituents [96]. The traditional drying methods have been documented to be superior to oven-drying in commercial operations [87]. The traditional open-field drying methods take about two to three months and include the climate changes that naturally occur in the Andes mountains, such as freeze—thaw cycles and intense ultraviolet (UV) radiation [94,96]. Compared to fresh maca hypocotyls, this process can alter the profiles in glucosinolates, free fatty acids, and amides [72,94,96]. While some of these practices have been detailed in the scientific literature, there is a lack of research identifying the best procedures to optimize actives in each color of maca.

To summarize, the cultivation location, the size and weight of tubers, and their antibacterial activity, including the soil compositional difference where the maca is grown, along with harvesting and drying methods, are all factors that may be responsible for differences in the therapeutic functionality of maca phenotypes used in maca-containing formulations.

4. The Nutrition of Maca

As a fresh root, maca contains more than 80% water [17]. Peruvians commonly drink it as a juice at home and when compared against non-consumers of maca, experience several health benefits, including higher levels of estradiol and testosterone, lower systolic blood pressure, and serum levels of interleukin-6 (IL-6), as well as an improvement in chronic mountain sickness and better performance on a lower-limb strength test [97]. Indeed, these benefits would seem to come from consistent consumption in the daily diet over years, if not decades, when considering that published clinical research over short periods (weeks or even months) from raw, gelatinized, or even extracts of maca have not demonstrated statistically significant efforts on hormones. There can be variability in maca's nutrient levels depending on several factors: the location grown [7,72], its size and weight [67], the part of maca tested [60], and postharvest conditions involving drying, storage, and maceration [83]. Maca's macronutrient composition as a dehydrated powder includes carbohydrates (55–73%, mostly starch), fiber (8.2–25.6%), protein (8.9–21%), and fat (0.6–2.2%) [7,10,17]. Amino acids identified in various parts of maca include aspartic acid, glutamic acid, serine, glycine, cysteine, alanine, arginine, tyrosine, hydroxyproline, proline, histidine, threonine, phenylalanine, D-phenylalanine, valine, methionine, isoleucine, leucine, lysine, and tryptophan [60].

The predominant starchy nature of the maca tuber resembles the high carbohydrate content (70–85%) in other root vegetables such as potato, sweet potato, and cassava, as well as grains like wheat and maize [7]. This starch content in maca is relatively easy to gelatinize, altering its solubility and making it less shelf-stable [7]. Zhang et al. [7] tested yellow, purple, and black maca (the methods section stated the "roots" were tested) and reported no significant difference in amylose contents between them, with the range being 21.0–21.3%. However, each color of maca tested did exhibit differential viscosity, with yellow maca showing high viscosity relative to the purple and black formats, denoting that they may have defined applications in the food industry [7]. Some of these polysaccharides are being tested in vitro for their immunomodulating ability in cancer cells [98,99].

Maca is micronutrient dense, containing vitamins and minerals, such as vitamin A, vitamin B2, vitamin B6, boron, calcium, chromium, copper, iron, magnesium, manganese, niacin, sodium, potassium, and zinc [10,19,60,67,79,81,100]. The origin of maca may impact the micronutrient density. For example, one study [81] found that select phenotypes grown in a particular area of China had a wide range of sodium content (less than 30 to 2600 mg/kg dry weight), whereas Peruvian maca had a lower sodium concentration range (110–190 mg/kg dry weight). Conversely, another study [10] showed negligible differences in sodium content in maca from different locations.

Nutrients 2024, 16, 530 8 of 46

Researchers at Jinzhou Medical University have suggested that essential oils, lipids, and polysaccharides are the biologically active constituents in *L. meyenii* and may contribute to its antioxidant activity, with the essential oils being the most potent contributor to free-radical scavenging action [9]. There may be more complexity to the constituents of maca. Carvalho and Ribeiro [19] reported on 101 bioactive phytochemicals in *L. meyenii* extracts. These structurally diverse secondary metabolite compounds encompass a wide range of secondary phytometabolites such as glucosinolates, isothiocyanates, flavonols, phytosterols, polysaccharides, fatty acid derivatives (2-oxononadecanoic acid, anandamide, oleamide), and alkaloids such as macaenes, macamides, and thiohydantoins [19,101]. Meissner et al. list seven categories of phytochemicals within *L. peruvianum* with known physiological relevance: amides, carbolines, catechins, cyanogenic compounds, fatty acids, glucosinolates, and imidazole alkaloids [72].

Nutritional Differences between Colors of Maca

Researchers quantified 79 different nutrients and metabolites in three colors of Chinese maca (yellow, black, and violet) [102]. In this study, yellow maca was found to be high in carbohydrates, black maca was rich in protein, and violet maca was highest in antioxidant capacity. While the overall macronutrient (protein, carbohydrate, fat, fiber) composition between the four main maca phenotypes (black, purple, red, and yellow) was within relatively similar ranges for the Peruvian maca analyzed, Meissner et al. identified one distinct difference in fatty acid composition [67]. Namely, the fatty acid, C18:1n-9 (elaidic acid), the trans isomer of oleic acid, is substantially higher in the yellow phenotype, although the implications of that higher concentration are unknown [67].

Another study indicated that red maca had higher protein and potassium content but less soluble reducing sugars, riboflavin, and iron than black maca [9]. Analytical attempts have been made to evaluate the phytochemical content of the different colorful varieties of *L. meyenii* [9,71] and *L. peruvianum* [39,67,72,103]. Seven compounds were reliably detected in yellow, black, white, and purple maca (*L. meyenii*) samples grown in China: *p*-hydroxybenzylglucosinolate, benzylglucosinolate, *N*-benzyl-9Z,12Z,15Z-octadecatrienamide, *N*-benzyl-9Z,12Z-octadecadienamide, *N*-(3-methoxybenzyl)-hexadecan amide, *N*-benzyl-hexadecanamide, and *N*-benzyl-9Z-octadecenamide [71]. Of these samples tested, yellow and black maca were highest in glucosinolates (1.55%), followed by white (0.93%) and purple (0.76%) maca [71]. Macamides were lowest in black maca (0.15%) compared with the other colors (0.23–0.29%) [71].

The quantity of certain phytochemicals may vary with the growing stage, as demonstrated in a study assessing the transcriptomics of black maca [82]. The secondary metabolites are presumed to be responsible for the purported health benefits of maca alone or in combination. As noted above, distinct differences have been observed between phenotypes, phytochemicals, and cultivation location [71], suggesting the genes' ability to express uniquely in those respective environments [102].

5. Select Maca Phytochemicals

A study in 2017 reported that among the 15 compounds found in maca, glucosinolates, alkaloids, and macaenes are the major phytochemical constituents, with glucosinolates reported as the highest compared to the others [104]. These phytochemical compounds will be explained below (Figure 2), as well as other relevant classes of plant compounds found in maca: phytosterols and thiohydantoins.

5.1. Glucosinolates

No single constituent has been identified for the health benefits of maca. However, significant research has been conducted on the glucosinolate fraction, most likely because of its occurrence throughout different phenotypes of maca, such as yellow, red, purple, and black varieties [19,72]. Although there is a noticeable color distinction by sight, multiple studies have suggested that the varying glucosinolates in maca hypocotyls, such as those

Nutrients 2024, 16, 530 9 of 46

seen with the distinct phenotypes and at specific altitudes, may be identifiers for the individual maca phenotypes [39,68,72,103].

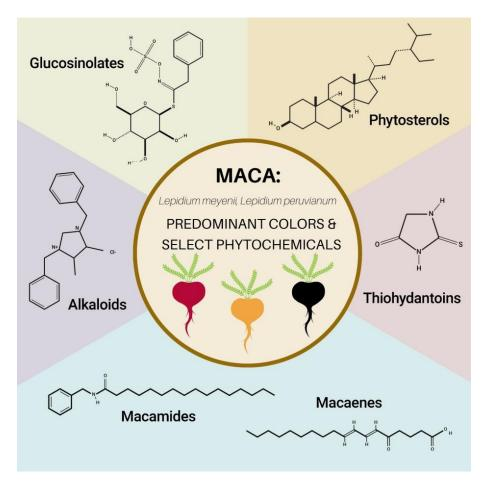


Figure 2. The predominant colors of maca and select phytochemicals. Representative images of glucosinolates (glucotropaeolin) sourced from [105], phytosterols (beta-sitosterol) sourced from [106], alkaloids (lepidiline A) from [107], thiohydantoin (2-thiohydantoin) from [108], macamide (macamide 1) from [109], and macaene from [110].

Glucosinolates, of which more than 150 types were identified [111], are proposed to be some of the most active compounds in maca phenotypes [112]. Their significance has been recognized as a marker of quality control processes in the dietary supplement industry and as the proposed precursors to other maca phytocompounds, such as macamides, macaenes, and thiohydantoins [62]. These pungent-tasting, nitrogen- and sulfur-containing compounds and their metabolites serve several functions, such as anti-fungal, antimicrobial, and chemoprotective actions [95,113]. It is well known that glucosinolates, such as those in the cruciferous vegetable family, play a role in the metabolic detoxification of hormones and environmental toxicants [114,115]. Therefore, they may be pivotal in reducing cancer risk [116]. Additionally, they have been identified as an area of research for neurological, musculoskeletal, and cardiovascular conditions [117].

Even though they are members of the same botanical family, maca and cruciferous vegetables vary in their glucosinolate content. One analysis reported that the absolute content of glucosinolates was about 100 times higher in fresh maca hypocotyls than in other cruciferous crops [118], making this plant a desirable option for researching glucosinolate benefits. Glucosinolate content can vary extensively depending on the plant part studied. In one study using *L. peruvianum* samples obtained from an open market in Peru (dry hypocotyls) and maca plants grown at the University of California at Davis, researchers analyzed nine glucosinolates [118]. They reported the highest amount found in the follow-

Nutrients 2024, 16, 530 10 of 46

ing order, from highest to lowest: seeds ($69.45~\mu mol/g$), fresh hypocotyls ($25.66~\mu mol/g$), sprouts ($18.5~\mu mol/g$), dry hypocotyl ($4.45~\mu mol/g$), and leaf ($3.77~\mu mol/g$) [118]. As discussed, one of the reasons for the variation is due to the liberation of the enzyme, myrosinase, from cells in the plant when damaged through drying or mechanical sheer stress, resulting in the breakdown of glucosinolates into isothiocyanate, nitrile, and thiocyanate [17,118]. It is worth mentioning that glucosinolate (glucobrassicin) metabolites like indole-3-carbinol (commonly referred to as I3C), diindolylmethane (known as DIM), and sulforaphane are mainly found in the cruciferous vegetables [119] but are not found in appreciable levels in maca tubers. Therefore, it may be clinically beneficial to consider the therapeutic administration of both cruciferous vegetables and maca root for the different detoxification compounds they contain.

It has been suggested that glucosinolate content is a marker of quality and may reflect drying methods [96]. Levels of glucosinolates in fresh and dry hypocotyls from different regions in Peru for black, purple, red, and yellow phenotypes of *L. peruvianum* were reported by Meissner et al. [103]. The fresh hypocotyls were generally higher in glucosinolates than in the dry format. The dry hypocotyls from Junín were higher in glucosinolates than those from Ancash. The red phenotype in fresh hypocotyl and dry hypocotyl (from Junín) forms was relatively greater than the other three of the four phenotypes tested. However, the purple phenotype from dry hypocotyls originating from Ancash was higher than the other three phenotypes. In one study [68], maca from China was reported to have higher glucosinolate concentrations than Peruvian samples, while another study found glucosinolate levels higher in Peruvian maca compared to Chinese maca [104]. These findings highlight the need for more detailed specifics around the source, size of hypocotyl, drying methods, and manufacturing practices, to name a few, to ensure that similar maca samples are being compared across studies.

Nine distinct glucosinolates have been identified in a 50% ethanolic extract of black maca (*L. peruvianum*) [19,39]. One of the predominant classes of glucosinolates in this maca extract is the aromatic glucosinolates, notably benzyl glucosinolate (glucotropaeolin), accounting for a majority (up to 80%) of all glucosinolates [19,120]. Newer cell research by Tarabasz et al. suggests that specific glucosinolates may be the chemical feature of *L. peruvianum* that provides acetylcholinesterase inhibition activity, implying that the phenotypes with these marker compounds may ultimately have a role in therapeutic approaches to memory loss [39].

5.2. Alkaloids

In the 1960s, Dr. Gloria Chacón identified four alkaloids responsible for the fertility-enhancing effects of *L. peruvianum* [87]. The bitter-tasting, nitrogen-containing, and potentially toxic alkaloids are part of the plant defense system. Several types of alkaloids have been identified in *L. meyenii* extracts, including, but not limited to, alkaloid amides (macamides), hydantoin derivatives (macahydantoins, meyeniihydantoins, and macathiohydantoins), hexahydroimidazothiazole derivatives (meyeniins), imidazole alkaloids known as lepidiline A, B, C, and D [121–123], and pyrrole alkaloids referred to as macapyrrolins [19,123]. Preliminary cytotoxicity activity has been determined in some of these compounds in specific cell lines [124] and potential anti-inflammatory, anti-allergic, and anti-thrombotic effects, depending on the extract used [123].

Geng et al. [68] and Zhou et al. [104] reported that Peruvian maca (*L. peruvianum*) had higher alkaloid concentrations than maca cultivated in China.

5.3. Macamides and Macaenes

Macamides and macaenes are benzylated alkamides, which are natural compounds often used to identify maca accurately [39,125]. However, macamides are considered unique to maca [47], whereas macaenes can be found in other plants such as tomatoes and eggplants [125]. A review of analytical research using liquid chromatography coupled to high-resolution mass spectrometry (LC-HRMS) for *L. meyenii* extracts reported three

Nutrients 2024, 16, 530 11 of 46

macaenes (*C*-18 fatty acid derivatives) and twenty-three macamides (fatty acid amides) [19]. A slightly older study using different analytical methods (UHPLC-ESI-Orbitrap MS and UHPLC-ESI-QqQ MS) on a methanolic extract of maca cited only eleven macaenes [104]. Macamides are a unique class of maca phytochemicals, with more than thirty compounds identified and explored for their anti-fatigue effects [9,47]. There is a suggestion in the scientific literature that macaene and macamide compounds could be (partly) responsible for the bioactive effects of maca on sexual performance in male animals [17,126]. Macamides are also important anti-inflammatory, antioxidant, and anti-cancer compounds [125], contributing to maca's anti-fatigue, neuroprotection, and fertility-enhancing effects [104]. In mice, macamide administration helped reduce pro-inflammatory factors and reactive oxygen species after a swim test, improving markers of grip strength and extending time spent in activity [127]. A recent study notes that the macamides in maca exhibit nuclear factor erythroid 2-related factor (Nrf2) activation [128]. Macaenes may play a role in lipid metabolism [125].

Newer research on the science of maca phytochemicals continues, with some recent publications looking at the immunomodulatory [98] and neuroprotective [129] aspects of polysaccharides from maca, along with testing isolated compounds like a natural fatty amide known as *N*-benzylhexadecanamide for its ability to enhance testosterone production [130]. Using proteomics and lipomics methods, the neuroprotective effects imparted by *N*-benzylhexadecanamide may be attributed to its effects on sphingolipid metabolism and mitochondrial function, suggesting that it could continue to be investigated for neurodegenerative diseases [131]. Comparatively, this fatty acid amide is found in higher amounts in Peruvian maca than Chinese maca [101], suggesting that elevation or other factors could be responsible for its synthesis. Macamides are thought to influence mood states by modulating the endocannabinoid system and reducing the degradation of anandamide, which acts on the cannabinoid 1 (CB1) receptor [132,133].

5.4. Phytosterols (Plant Sterols)

Maca also contains phytosterols such as stigmasterol, beta-sitosterol, avenasterol, campesterol, and brassicasterol, which are structurally and biochemically related to cholesterol and steroid hormones such as estrogen, testosterone, and progesterone [3,19]. Of three plant sterols measured in a gelatinized combination of maca color types known as Maca-GO®, beta-sitosterol was at the highest level, followed by campesterol and stigmasterol [24]. It has been suggested that these hormone-like compounds reduce plasma cholesterol levels [134] and support endogenous hormone production appropriate to the age and gender of the person [24,135]. However, the source, amount, ratio, format, and addition of other compounds may be relevant for the effects on hormone synthesis. No changes were observed in sex hormones in men or women taking plant sterols in a margarine spread [136,137].

5.5. Thiohydantins

A lesser-known and not as widely researched class of phytochemicals within maca is the sulfur- and nitrogen-containing thiohydantins, of which seventeen types have been identified [101]. This moiety has been claimed to have anticarcinogenic, antimutagenic, antithyroidal, and hypolipidemic properties [101].

6. Functions of Maca

In some manner, maca has a variety of functions, as substantiated by preclinical and clinical trials over the past decades, that include antioxidant activity, neuroprotection, antidepressant effects, immunomodulation, antimicrobial and antiviral action, hepatoprotection, glycemic reduction, UV-protection, anticancer properties, antiproliferative function, detoxification support, anti-osteoporotic activity, stress tolerance, and modulation of the hypothalamus–pituitary gland endocrine signaling [4,9,39,79,83,138–142]. Some of these functions have been observed with specific colors or combinations of maca colors, as de-

Nutrients 2024, 16, 530 12 of 46

tailed below. In contrast, other functions, like antimicrobial, antiviral, chemopreventative, and immunomodulatory activities, have not been effectively assigned to the color of maca due to a lack of mention in the published literature.

As a result of these properties, preclinical (animal) and clinical studies combined, maca has become known for its therapeutic effect in myriad conditions, including fertility and reproductive health in men and women [17,31,59], prostate health [44,45,51], sexual performance [17,143] and sexual desire [50], cognitive impairment and memory loss [39,144], menopause [145,146], low chronic mountain sickness scores [97], skin health [147], anemia [145], cancer [17,95,140,148], vitality [17], gastrointestinal motility [149], and osteoporosis [17,28] (Table 1). Although not confirmed, it has been suggested that the effects on mood and cognition may be due to the possibility of maca metabolites crossing the blood–brain barrier [39]. While an interesting hypothesis, much of whether maca compounds can cross this highly selective barrier may depend on specific fractions of maca used (e.g., more hydrophobic fractions rather than hydrophilic ones).

Table 1. A summary of functions and proposed health benefits of maca.

| Scientific Functions | Proposed Health Benefits | |
|-----------------------------|---|--|
| Antidepressant | • Anemia | |
| Antimicrobial | Cancer | |
| Anti-osteoporotic agent | Chronic mountain sickness | |
| Antioxidant | Cognition | |
| Antiviral | Fertility | |
| Chemoprevention | Memory | |
| Detoxification support | Menopausal symptoms | |
| Endocrine modulation | Osteoporosis | |
| Glycemic reduction | Prostate health | |
| Hepatoprotection | Reproductive health | |
| Immunomodulation | Sexual desire | |
| Neuroprotection | Sexual performance | |
| Stress tolerance | Skin health | |
| Ultraviolet (UV)-protection | Vitality | |

7. Clinical Application: Endocrine System Support

While there are numerous proclaimed traditional uses and preclinical studies on maca, this paper will highlight its role in the endocrine system. The rationale for this focus is that this area is where its central claims for use (e.g., energy, fertility, menopausal symptoms, prostate health, reproductive function) reside from a mechanistic point of view and where there exists most of the research, relative to its effects on other parts of the body.

7.1. Adrenal Health

In botanical medicine, maca is classified as an adaptogen [3,145]. Adaptogenic herbs are unique from other substances in their ability to modulate hormones and the immune system, assisting with maintaining optimal homeostasis. Adaptogens have a modulating effect on the body and can either tone down the activity of hyper-functioning systems or strengthen the activity of hypo-functioning systems [150]. While the primary proposed mechanism of action for adaptogens is the impact on the hypothalamic–pituitary–adrenal [151] axis, especially cortisol output, they can also display anti-inflammatory and antioxidant effects and influence gene regulation involved in modulating pathways of detoxification and stress regulation [150].

Indeed, maca's function would fit the definition of an adaptogen; however, as discussed herein, could maca be in a category by itself? It may be separate from being solely classified as an adaptogen due to the various phenotypes having different physiological effects and modulating other systems beyond the adrenal glands. The research utilizing standardized, quality-controlled maca formulations indicates that the entire endocrine axis,

Nutrients 2024, 16, 530 13 of 46

consisting of the hypothalamus, pituitary gland, thyroid gland, adrenal gland, and gonads (HPTAG axis), is impacted.

7.2. Ovarian Health

Scientific research suggests that when combining the purported benefits of select colors, maca's mechanisms surpass that of a classically defined adaptogen [27]. Importantly, research conducted more than fifty years ago by Dr. Gloria Chacón de Popovici [152] touted that alkaloids in maca were stimulating the testes and ovaries of rats, extending its beneficial effects past the hypothalamus–pituitary–adrenal [151] axis into the hypothalamus–pituitary–adrenal–gonad (HPAG) axis [27]. However, to date, only one select formulation of specific concentrated maca phenotypes (referred to in research as Maca-GO®, commercially as Femmenessence®) has exhibited modulation of the hypothalamic–pituitary–ovarian (HPO) axis in early postmenopausal women via clinical changes in estradiol (E2), progesterone (P), follicle-stimulating hormone (FSH), and luteinizing hormone (LH) [24–27].

Conversely, in another clinical trial, postmenopausal Chinese women from Hong Kong taking 3.3 g daily of an unspecified color of maca known commercially as Maca Power (Healthychoices, Murwillumbah, NSW, Australia) for six weeks did not experience any changes in E2, FSH, or LH, compared with six weeks on a placebo [153]. It was not stated in this study whether the maca used was raw or gelatinized. Similar to these latter findings, the researchers found no differences in these hormones in fourteen postmenopausal women taking 3.5 g of Maca Power (Incan Food, Murwillumbah, NSW, Australia) daily for six weeks with a six-week crossover on placebo. There were no significant differences in serum concentrations of these hormones (E2, FSH, LH), even though symptoms on the Greene Climacteric Scale, such as anxiety, depression, and sexual dysfunction, were improved using Maca Power [154]. A study in healthy, perimenopausal Japanese women given a maca extract standardized to at least 1.2% benzyl glucosinolate, known as Maca-BG1.2TM (CPX PERU S.A.C., not currently sold commercially), for eight weeks found a 2.2-fold increase in E2 levels, although this was not statistically significant [155]. These findings, in conjunction with the Maca-GO® results, highlight how important phenotype and concentration are in eliciting statistically significant effects on hormones in peri- and post-menopausal women.

Concerning menopausal symptoms, one of the studies using Maca Power mentioned above reported non-significant menopausal symptom reduction compared with a placebo (using Greene's Climacteric Scale, the total score after six weeks of maca supplementation was 17.6 ± 10.0 , p = 0.07, and the placebo group was 16.8 ± 9.1 , p < 0.05) [153]. Alternatively, the clinical trials using Maca-GO® reported highly significant reductions in menopausal symptoms in early postmenopausal women, notably hot flushes and night sweats, and overall symptoms, including nervousness, depression, sleep, and heart palpitations, using Kupperman's Menopausal Index and Greene's Menopausal Score (p < 0.001) [24–26]. These results further validate how important phenotype and concentration are for ensuring optimal clinical outcomes.

Eighty-five percent of peri- and postmenopausal women experience various menopausal symptoms, including hot flushes, night sweats, sleep disturbances, mood imbalances, loss of libido, weight gain, and vaginal dryness, that can last for decades [156,157]. Apart from debilitating symptoms impacting the quality of life, the significant loss of hormones experienced at these stages of life results in substantial increases in morbidity and life-threatening conditions, ranging from osteoporosis to cardiovascular disease [158]. These serious health implications have naturally given rise to the use of HRT and bioidentical hormone therapies (BHRT). While the introduction of exogenous hormones is a logical solution, the fluctuations of hormones experienced during perimenopause and the simultaneous increase or proportional increase, such as between E2 and testosterone (T), indicates that a potentially more optimal functional medicine approach would be to support the declining function of the endocrine (hypothalamus–pituitary–thyroid–adrenal–ovarian, HPTAO) axis, thereby creating hormonal "balance".

Nutrients 2024, 16, 530 14 of 46

With this novel mechanism of action of supporting the endocrine axis and regulating the endogenous production of hormones despite the absence of the introduction of exogenous hormones, it would seem that this would be an ideal first step as a treatment for many women. From that point forward, a clinician could assess if there is a need for additional exogenous hormone support and, if so, which hormones and to what degree, aligning with the current North American Menopausal Society (NAMS), Endocrine Society, and National Health Service (NHS) recommendations of personalizing the dose (often the lowest) and the duration of HRT (often the shortest) to the individual patient to maximize benefits and minimize risks [159–161]. Furthermore, this strategy offers an alternative for women who are over ten years beyond their menopausal transition, where there are heightened concerns about starting hormone therapy at an advanced age. It may also be a helpful, more natural approach for women who are looking for long-term hormone support throughout their life without side effects or risk or women for whom hormone therapy may not be an option or desired for various reasons (77% of women surveyed in one study were reluctant to do hormone therapy despite having symptoms) [162].

Apart from identifying phenotype (color), another point to consider is dose and concentration. Both Maca-GO® and Maca-BG1.2TM were noted as a concentration and an extract, respectively, versus Maca Power, which was undefined. Daily doses used in the abovementioned studies ranged between 300 mg and >3000 mg. Still, they did not define active ingredient parameters, except for Maca-GO®, which had glucosinolates as one of its standardized biomarkers and more information on sourcing described in the study methods (country, elevation, hypocotyl size, and manufacturing procedures). This additional information would enable greater accuracy in assessing and differentiating maca ingredients. Moreover, the genetic and/or cultural aspects of study participants could relate to the menopausal transition in a way that would result in maca products having differential effects.

In a published case report of a Caucasian female in her thirties taking a maca extract to improve energy and libido, there was evidence of increased plasma testosterone; however, no symptoms related to virilization [163]. Upon further investigation, the researchers noted that there was analytical inference in the immunoassay caused by maca supplementation [163]. Therefore, it is worth noting from a laboratory test point of view that there can be potential interference in the testosterone immunoassay in women taking a maca supplement. However, this is a single subject, and these results have not been reported elsewhere.

Of note, maca is also not a phytoestrogen with high concentrations of isoflavones like soybean and red clover [27,135,152], but it has been proposed to have progestin-like activity due to increases in uterine weight seen in a study with ovariectomized mice [164]. While it may not be a classical phytoestrogen, by nature of its potential ability to enhance endogenous E2 and P levels depending on the possible phenotypes used and the form it is in, its use would be contraindicated in those with a personal history of hormone-sensitive cancer. However, with several chemopreventative compounds present in some forms and phenotypes of maca, there will no doubt be additional investigation on this topic in future research [95].

7.3. Testicular and Prostate Health

Standardized formulations known as MacaPure M-01 and MacaPure M-02 derived from unspecified colors of maca (*L. meyenii*) root were shown to enhance sexual function in mice and rats, suggesting possible regulatory modulation of gonads through specific phytochemicals like macaenes, macamides, and certain unsaturated fatty acids and their amides [126]. It is of interest to note that increased libido in men due to taking maca may not be due to hormone changes. In a clinical study, men aged 21–56 years old were given two doses of gelatinized dehydrated maca root or placebo for twelve weeks. While sexual desire increased at eight and twelve weeks, the effect was not attributed to changes in serum T or E2 [50]. In another study in men of the same age range, there was no statistically significant

Nutrients 2024, 16, 530 15 of 46

difference in T, FSH, LH, prolactin, or E2 in men when given gelatinized maca root (no colors specified) or placebo in doses known to be used for aphrodisiac enhancement [165].

Men with mild asthenozoospermia and/or mild oligozoospermia given a non-specified color of maca (2 g/day) or placebo for 12 weeks presented statistically significant changes in sperm concentration [166]. However, the effects on sperm with this maca product are rather specific, considering the researchers found no significant differences in other parameters (sperm volume, mobility, and morphology) between the maca-supplemented and placebo groups [166]. Conversely, other studies using black maca in animal models have shown an improvement in parameters related to sperm, which may suggest that the color of maca may be relevant to men's health [29,32–34,167,168]. A dried maca extract (of unspecified color) supplement given to non-Peruvian men for twelve weeks resulted in greater improvements in erectile dysfunction and well-being compared with those given a placebo [169].

Another important mechanism related to the endocrine system is its anti-inflammatory effect in the prostate gland through red maca's impact on decreasing prostate weight (Figure 3) [51]. While the preponderance of data on prostate health advocates the use of red maca, there may be other colors of maca or combinations of maca that would also benefit specific physiological effects related to the function of this gland.

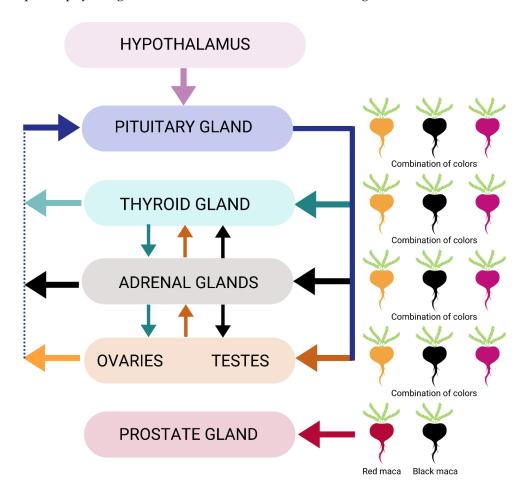


Figure 3. Endocrine system modulation by maca phenotypes.

7.4. Thyroid Health

Subsequent clinical studies on Maca-GO[®] also revealed some degree of positive impact on the thyroid hormone, triiodothyronine (T3), further suggesting that the hypothalamus–pituitary–thyroid–adrenal–gonad (HPTAG) axis may be affected through specific phenotypes and concentrations of maca, though this topic is less studied (Figure 3) [26,27].

Nutrients **2024**, 16, 530 16 of 46

8. Colors (Phenotypes)

Between thirteen to seventeen different colors (also known as "ecotypes" or phenotypes) of maca hypocotyls have been described [7,17,19,39,67,68,79,170] (Figure 4). In this paper, "colors" will be used interchangeably with "phenotypes". The spectrum of colors of the maca hypocotyl that has been identified ranges from white to gray (lead) to black, as well as more colorful varieties such as red, red-white, red-yellow, white-red, white-lilac, white-purple, yellow, yellow-red, yellow-purple, purple (violet), purple-white, purple-gray, light gray, and light-gray-yellow [72,170,171]. Since it would be challenging to visually categorize each of these shades and mixtures of colors as there could be subjective interpretation, the main colors can be consolidated into purple (violet), red, black, white ("creamy white"), gray (also referred to as lead), and yellow [65,71,79]. Most published research features yellow, black, and red/purple varieties [5,72] (Scheme 2). Pink has also been identified as one of the colors of maca [9,65,79], although no significant research corresponds with this phenotype. The color pigments are only found on the outer layer, with a white inner part; except for yellow, which is also yellow on the inside [65].

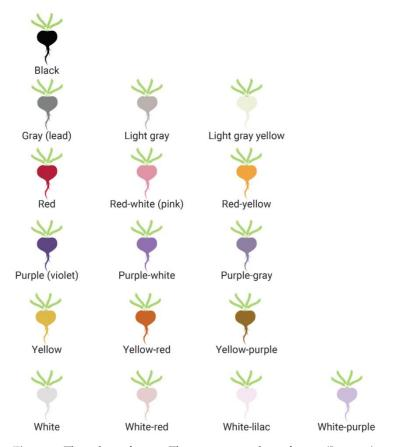


Figure 4. The colors of maca. The seventeen colors of maca (*L. peruvianum*) as compiled by Meissner in [171]. While there may be several phenotypes, the predominant colors are black, gray, red, purple, white, and yellow. Of these main phenotypes, black, red, and yellow have been most well studied for their clinical effects.

Meissner et al. have previously published research of the phytochemical characterization of the main phenotypes (yellow, black, red, and purple) [72]. Research has identified that select colors of maca have DNA variations (although still identifying as the same genus and species), display distribution patterns of active constituents, and, most importantly, can elicit different physiological responses in the body and even gender affinity [9,17,39,67,68,103]. For example, black maca has been shown to affect sperm production in animal studies; however, yellow has a moderate impact, and red maca has no effect [5]. Conversely, select published research indicates that red maca can reduce prostate size in

Nutrients 2024, 16, 530 17 of 46

animals, with induction by testosterone enanthate, but yellow maca has only mild effects, and black maca has none at all [5]. This color classification of function may result from the active constituents, sources, and the final preparation of maca, as documented by the research of Meissner et al., indicating that the same color of maca and size of hypocotyl can have a different analytical profile and concentration even when comparing maca from two different locations within Peru, namely Junín and Ancash [67,103]. Thus, it is reasonable to assume that there could be additional findings on prostate health using other types of maca or combinations of maca and why there sometimes appear to be conflicting results from the physiological effects of the same color of maca.



Scheme 2. Examples of colored maca hypocotyls (black, red, yellow, purple). Photo courtesy of Symphony Natural Health, taken by Patrice Christensen.

While there is variation in each color's function, there are also certain documented similarities, such as the black, red, purple, gray, and yellow colors of *L. peruvianum*, all demonstrating acetylcholinesterase and butyrylcholinesterase inhibition (albeit to varying degrees) in in vitro studies [39], thereby presenting potential in the application for a therapeutic natural product to address memory enhancement.

An important conclusion from the research on maca is that not all colors have the same function and must be personalized to the intended outcome. A survey of the published literature on maca shows that distinct health benefits are observed when a specific color of maca is administered, as will be summarized in the following sections. However, as previously stated and requiring emphasis, most maca supplements available to the average consumer do not delineate the contents into these colors, making it problematic to choose a dietary supplement that will be helpful for a specific condition. This issue is further compounded by a plethora of reports in the literature not specifying the color of maca studied. As outlined in Table 2, of thirty published clinical trials on maca, only half (50%) had identifiable colors reported either in the study methods or in a previous citation on the maca product used in their publication. In the sections below highlighting each color of maca, only those studies that reported the color of maca used were included.

Nutrients 2024, 16, 530 18 of 46

| Color | Number of Clinical Studies Reported |
|--|-------------------------------------|
| Black | 6 |
| Red | 1 * |
| Yellow | 2 |
| Purple | 0 |
| Gray | 0 |
| Combination of colors: Black, yellow, red/purple | 7 |
| Not stated or not known ** | 15 |

Table 2. Summary of the number of clinical studies on each color of maca.

9. Black Maca

In one study looking at the polysaccharide, lipid, and essential oil components of three colors of maca (*L. meyenii*) hypocotyls from Yunnan, China, black maca was shown to be slightly higher (62.95%) in antioxidant activity (as assessed by scavenging % of DPPH) than yellow (54.75%) or red phenotypes (59.54%) [9]. Using spray-dried extracts, Zevallos-Concha et al. found that black maca had greater polyphenol content and antioxidant potential than red maca [172]. Its high polyphenol level and antioxidant potential, while also shared by red maca, may be responsible, in part, for some of its functions listed below, including its ability to increase physical endurance [172,173].

The overview of research suggests that black maca supports men's fertility, spermatogenesis in animals [4,5,29,30,32–34,174,175], memory [4,37], and physical endurance in both men and women [4,49,173]. A systematic review by Lee et al. [35] investigated the evidence for maca supplementation in improving semen quality in both infertile and healthy men. It concluded that the evidence was unclear and too scant to support its use. While the authors noted the absence of studies, one of the issues in making a proper assessment was the absence of defining maca colors within the individual studies to examine whether there was a targeted effect of one type of maca over another, which might be anticipated with black maca based on animal data [35].

9.1. Preclinical Studies

9.1.1. Reproductive Health

Concentrated black maca extracts have consistently been shown to impact spermatogenesis, and even preferentially, in some cases, compared with other colors of maca [30]. When three different extracts (methanolic extract, butanol fraction, aqueous fraction) of black maca and yellow maca were compared to control their effects on sperm parameters in adult mice, both black and yellow maca were found to increase daily sperm count differentially, depending on the administered format [34]. The methanolic extract of black and yellow maca had a superior effect than the butanolic or aqueous fractions [34]. Aqueous extracts from black and yellow maca, but not red maca, improved epididymal sperm count [29].

In a study investigating different fractions of black maca on spermatogenesis in rats, the researchers identified that the ethyl acetate fraction from the hydroalcoholic extract of black maca was most impactful, suggesting that compounds in that fraction had a therapeutic effect [168]. Furthermore, in a study with male rats, Gonzales et al. determined that an aqueous black maca extract affects the spermatogenic cycle as early as one day after starting treatment [33].

9.1.2. Brain Health

It may be that antioxidant polyphenols assist in several of the benefits of black maca, such as improved learning and memory [37,38,164,176]. Compared with yellow and red maca, black maca led to the best response in a water-finding task in trained ovariectomized

^{*} This study included testing both red and black maca separately. ** Not known due to limited in-formation on the publication due to foreign language, abstract publication only, or inaccessibility of the full article entirely.

Nutrients 2024, 16, 530 19 of 46

mice. However, all three phenotypes improved finding latency and the results of the forced swimming test [164]. Oral intake of a hydroalcoholic extract of black maca demonstrated a dose–response effect in a mouse model of memory impairment due to ethanol intake (20%) [38]. The researchers suggested that the ability to lessen the adverse effects of ethanol-induced memory impairment was due, in part, to the polyphenolic content (such as quercetin and anthocyanins) of the black maca extract [38]. Similarly, female ovariectomized mice performed better in memory and spatial learning tests with an aqueous extract of black maca compared with the control group given distilled water [37], as did male mice with scopolamine-induced memory impairment given either aqueous or hydroalcoholic extracts of black maca [176]. The black maca extract's antioxidant content and acetylcholinesterase inhibitory activities were involved in this memory improvement [37,176]. Interestingly, an antidepressant effect of black, red, and yellow maca was documented [164]. The authors suggested that flavonoids such as quercetin and anthocyanins may contribute to the positive outcomes.

Finally, a recent study using a mouse model commonly used to study autistic spectrum disorder (ASD) identified that oral supplementation of an aqueous extract of black maca (Chinese source) helped with social interaction and memory impairment [177]. Based on these preliminary results, it may be possible to use maca in other studies to examine whether it could help reduce social deficits in individuals with ASD.

9.1.3. Metabolic Health

Preclinical research would suggest that black maca extract may have applications in dysmetabolism [32,178]. Streptozotocin-induced diabetic mice given black maca extract presented reduced glucose levels [32]. Golden hamsters fed a high-fat, high-fructose diet were administered different doses (300, 600, and 1200 mg/kg) of an aqueous maca powder extract over 20 weeks [178]. Body fat, liver metabolite profiling, and metabolomics relative to energy and lipid metabolism were assessed [178]. While the food intake did not change with the black maca extract administration, there were no significant increases in body weight, liver weight, and fat weight, indicating that metabolism was accelerated [178]. Serum lipids (cholesterol, triglycerides, and LDL-cholesterol) and insulin decreased, and insulin sensitivity was enhanced in the animals on the higher doses (600 and 1200 mg/kg) of the black maca extract [178]. Metabolomic profiling indicated favorable metabolic changes in pathways related to glycolysis, tricarboxylic acid cycle activity, peroxisome proliferator-activated receptor (PPAR)-alpha signaling activation, and enhanced beta-oxidation [178].

9.1.4. Bone Health

Another peripheral benefit of black maca (and red maca) is a protective action on bone structure, an effect not observed with yellow maca [179]. In one study using ovariectomized rats, standardized hydroalcoholic extracts of black and red maca were each effective in promoting bone integrity to the same level of animals given E2, but without increasing uterine weight, thereby demonstrating a lack of estrogenic activity [179]. Since the polyphenol amounts of the extracts used in this study differed between the red (higher content) and black maca (lesser content), there might be other mechanisms facilitating these bone-protective effects in the absence of being estrogenic. The authors proposed that maca may act through the hypothalamus–pituitary axis as one potential mechanism [179].

9.1.5. Human Studies (See Table 3)

In a clinical trial, 44 elite athletes of different types (shooting, racket sports, swimming) took 2500 mg of 100% concentrated black maca extract twice daily for eight weeks [173]. The findings revealed decreased inflammation, improved mitochondrial biogenesis, and improved physical fitness and performance in some athletic groups [173]. Similarly, greater tolerance to high altitude was seen in healthy adults taking either 3 g of either black maca or red maca extracts for 12 weeks compared with placebo; however, each form of maca had slightly different outcomes [132]. Black maca positively affected hemoglobin levels and

Nutrients 2024, 16, 530 20 of 46

reduced glycemia [132]. In sixteen university-level racket athletes, a black maca powder supplement (purchased from Essoco, Seoul, Republic of Korea) taken twice daily (5 g total intake per day for four weeks) resulted in a statistically significant decrease in ammonia levels and an increase in muscle strength and endurance [180].

Due to the risk of testosterone replacement therapy and the need for alternatives, Korean researchers recruited 80 men over 40 years of age with clinical symptoms of androgen deficiency and low testosterone, randomizing them to either a placebo or a total of five grams of gelatinized black maca with standardized levels of n-benzyl-hexadecanamide between 115 and 175 μ g/g, daily for twelve weeks [46]. Beneficial effects were seen in the maca-treated group, with significant improvement on questionnaires such as the Aging Males' Symptoms (AMS) scale, Androgen Deficiency in the Aging Males, International Index of Erectile Function (IIEF), and International Prostate Symptom Score (IPSS), with no severe side effects; however, no statistically significant changes in serum total testosterone or free testosterone were noted between the placebo and maca groups [46].

9.1.6. Clinical Observations

Over the last twenty-five years of researching maca and its use with thousands of women, the authors have observed consistent patterns of responses, indicating how using the appropriate phenotype for a specific health condition can not only be the difference between it being efficacious or not, but that in some cases, application of the incorrect phenotype with a particular condition can have adverse effects. Specifically, a worsening effect has been observed with maca products containing proportionally greater amounts of black maca in women with hormonally imbalanced conditions such as polycystic ovarian syndrome (PCOS) and relatively higher levels of estrogen [181].

Table 3. Summary of published clinical trials using black maca, modified from [182].

| Study Description | Details on Maca: Species, Product, Location Grown and Cultivation Methods, Form(s), Dose and Route | Overview of Study Results |
|--|---|---|
| 8-week intervention trial [173] in 40 elite athletes: shooting athletes (SA), racket sports athletes (RSA), fin swimming athletes (FSA) | Species: <i>Lepidium meyenii</i> Product: Not stated Location/Cultivation: Not stated Form: 100% concentrated black maca extract Dose and Route: 2300 mg twice daily in the AM and PM | Evaluation of parameters using a digital grip dynamometer and a battery of physical exercises revealed significant increases after black maca supplementation in muscle endurance ($p < 0.01$ for SA group, $p < 0.05$ for RSA group), agility ($p < 0.05$ for SA and RSA groups), muscle strength ($p < 0.01$ for FSA group), flexibility ($p < 0.01$ for FSH group), and power ($p < 0.05$ for RSA group; $p < 0.001$ for FSA group. After taking black maca for eight weeks, significant differences in lactic acid (mg/dL) ($p < 0.05$) and total cholesterol (TC, mg/dL) were noted in the SA group ($p < 0.01$); TC ($p < 0.01$) and CRP ($p < 0.01$) in the RSA group; and lactic acid ($p < 0.05$), TC ($p < 0.001$), and CRP ($p < 0.001$) in the FSA group. |
| 4-week study in 10 female athletes [183] Article is published in Korean; abstract only in English, so limited information is available | Species: Unknown Product: Unknown Location/Cultivation: Unknown Form: Unknown Dose and Route: 5 g of maca daily | After four weeks of training and taking black maca, there was a significant decrease in BMI, inflammatory markers, and muscle endurance. |
| 4-week controlled clinical trial [180] in 16 university racket athletes with two groups given black maca: control and resistance exercise (most of article is in Korean) | Species: Not stated Product: Black maca was purchased from Essoco, Seoul, Republic of Korea. Location/Cultivation: Not stated Form: PowderDose and Route: 2.5 g twice daily, taken with water | Statistically significant decrease in ammonia levels $(p < 0.05)$ and increase in muscle endurance and strength $(p < 0.05)$. |

Nutrients **2024**, 16, 530 21 of 46

Table 3. Cont.

| Study Description | Details on Maca: Species, Product, Location Grown and Cultivation Methods, Form(s), Dose and Route | Overview of Study Results |
|---|---|--|
| 12-week, double-blind, randomized, parallel-group, placebo-controlled clinical trial [46] at two hospitals in Korea with 80 men over 40 years old with Aging Males' Symptoms (AMS) score >/=27; three subjects stopped the trial. | Species: Lepidium meyenii Product: Not stated Location/Cultivation: Not stated Form: Gelatinized powder Dose and Route: 1000 mg, two tablets *, three times daily, total of ~5 g per day, taken before food; each 1000 mg capsule contained 833 mg of maca (* The authors describe the maca as being given in tablet and capsule form.) | AMS, International Index of Erectile Function (IIEF), and International Prostate Symptom Score (IPSS) were significantly improved ($p < 0.0001$). Androgen Deficiency in the Aging Males was significantly reduced ($p < 0.0001$), showing an improvement in androgen deficiency symptoms. No changes in T or PSA levels, lipids, body weight, or waist circumference. |
| 12-week randomized controlled trial with 45 men with mild erectile dysfunction (ED), 30–60 years old; [184] reported in [185] | Species: Unknown Product: Unknown Location/Cultivation: Peru Form: Two formats: (1) commercial product, gelatinized and dried, (2) fermented black maca Dose and Route: 5 g in capsules (used for both forms) | Both forms showed significant improvements compared to placebo ($p < 0.05$). |
| 12-week double-blind placebo-controlled trial [132] in 175 men and women living in low (150 m above sea level, LA) and high altitudes (4340 m above sea level, HA); 18 subjects withdrew | Species: <i>Lepidium meyenii</i> Product: Enterprise A-1 del Perú, Industrial Comercial SAC prepared the finished product. Location/Cultivation: Peru, cultivation methods not stated Form: Spray-dried extract, standardized Dose and Route: 3 g daily | About 50% of participants reported an increase in sexual desire. Effects on mood, energy, and Chronic Mountain Symptom (CMS) scores were better using red maca compared to black maca and placebo. Effects on mood, energy, and CMS scores were better using red maca compared to black maca and placebo. In the red maca group at weeks 8 and 12, 80% of all participants reported increased mood and 90% reported increased energy. Higher quality of life was reported in both red and black maca groups ($p < 0.05$). Black maca reduced hemoglobin levels in HA participants. In HA, black maca reduced glucose levels in weeks 8 and 12 ($p < 0.05$), red maca reduced glucose in week 8 ($p < 0.01$). Systolic blood pressure was reduced in weeks 8 and 12 in the HA group using black maca ($p < 0.01$). Red maca reduced CMS scores in weeks 4 ($p < 0.05$), 8 ($p < 0.01$) and 12 ($p < 0.01$). Black maca reduced CMS scores in weeks 8 and 12 ($p < 0.05$). |

10. Red Maca

There is limited research on red maca, including, most robustly, the research of Gonzales et al. and his colleagues on prostate health, followed by bone, skin, and detoxification support. Similar to the research on black maca, there are scant human clinical data.

10.1. Preclinical Studies

10.1.1. Prostate Health

In animals, the traditional use of red maca, more than yellow or black maca, is helpful for prostate health by inhibiting benign prostatic hyperplasia (BPH) [4,5,41–44], a common issue worldwide effecting 50–90% of older-aged men [186]. While the exact mechanisms remain unknown, it is widely accepted that the levels of androgenic hormones and hormone receptors may play critical roles [186]. One of the standard treatments for BPH is finasteride, a pharmaceutical agent with 5-alpha-reductase inhibition activity; however, it is not without unwanted side effects [57]. As a result, there has been an investigation into other natural therapies such as maca, specifically red maca [187]. Even though red maca is therapeutic for prostate health, its effects on men's reproduction, such as sperm count and sperm motility, are less substantial compared with yellow and black maca varieties [29].

One study in rats found that administering red maca and finasteride reduced inflammatory cell count in the prostate in distinct and different manners [51]. Finasteride treatment resulted in increased interleukin-4 (IL-4), whereas red maca led to increased interferongamma (IFN-gamma) [51]. Thus, there are two different pathways, but the same outcome of reducing inflammation by inhibiting tumor necrosis factor-alpha (TNF-alpha) [51]. This

Nutrients 2024, 16, 530 22 of 46

increase in IFN-gamma was also observed in a separate study on ovariectomized rats [188]. A clinical trial with BPH-induced mice given either red maca or finasteride for 21 days resulted in reduced prostate weight (1.59 times) in the red maca group [43].

Different red maca extracts have mixed results in their ability to impact prostate size and hormone activity. For example, one study found no difference in red maca's effect on its ability to reduce prostate size in rats treated with testosterone enanthate (TE) when given as a hydroalcoholic or aqueous extract of red maca [45]. Benzyl glucosinolate was the marker compound related to dose-dependent efficacy [45], as previously indicated in another study [44]. Different doses of freeze-dried aqueous extract of red maca given to BPH-induced rats led to reduced prostate weight in a dose-dependent fashion, which was better than the effect of finasteride [41].

Conversely, another study tested the ability of several types of non-toxic red maca extracts to reduce the effects of TE-induced BPH in rats. The researchers identified that the n-butanol but not the aqueous fraction reduced prostate weights, similar to finasteride, with the mechanism related to upregulating the specific expression of estrogen receptor (ER)-beta while not changing the ER-alpha or androgen receptor (AR) [186]. Similarly, another study found AR stimulation with aqueous extracts of red maca in a prostate cancer cell line [189]. This specificity is relevant, considering that ER-alpha and ARs tend to be pro-inflammatory and enhance cellular growth and proliferation. In contrast, ER-beta has the opposite effect by balancing the activities of the other two receptors [186]. Therefore, from this study, it is conceivable that there are specific lipophilic compounds, perhaps beta-sitosterol or alkaloids, within red maca that target hormones and their receptor activity [186].

It is also worth mentioning that because there was such a significant amount of published data on red maca and prostate health in the scientific literature between 2005 and 2010, further investigations into other colors of maca for prostate health may have been deterred. Additionally, the location of maca cultivation could play a significant role in potential activities, with all the original research based on red maca from Junín in Peru. Therefore, knowing where the maca originates from and its color could be critical. It has been observed that, in some cases, primarily in prostate indications such as prostatitis and other prostate-related symptoms such as decreased urination, yellow maca may be counterproductive for prostate health [181]. While research over the past fifteen years has focused predominantly on red maca being the most effective, unpublished research from Meissner et al. indicates that a synergistic combination of black and red maca may be more effective. When combined with a proprietary supercritical extract of saw palmetto berries, these three actives had significant antioxidant, anti-inflammatory, and cytotoxic activities in laboratory assays [52]. It has been shown that the maximum desired synergistic effect of the three components in the plant mixture depends on the accurate individual selection of the three components and their precise proportions, as determined in laboratory bioassays [52]. This combination may be one of the potential treatments used in preventing prostate diseases and provide a novel, supportive therapy for prostate hyperplasia [52].

10.1.2. Bone Health

Red maca has been shown to reverse the detrimental effects of bone loss in ovariectomized rats with increased trabecular bone and second lumbar vertebrae [179]. As hormone levels were not impacted, the authors suggest that maca acts as a selective estrogen receptor modulator (SERM) from the polyphenol content, enhancing osteoblast activity and reducing osteoclast resorption.

10.1.3. Skin Health

The anti-inflammatory effects of red maca may have applicability for other conditions, such as skin healing. A study in mice found that the delay in wound healing seen at high altitudes, associated with heightened inflammation relative to sea level, was reduced by topical administration of red maca extract compared with the control treatment [147]. Both red and black maca extracts improved recovery from oxidative stress in ovariectomized

Nutrients 2024, 16, 530 23 of 46

rats subject to hyperbaric hypoxia [190]. Skin healing from exposure to ultraviolet B radiation was examined in three groups of mice with topical application of hydroalcoholic extracts containing either red, yellow, or black maca leaves [191]. All three extracts were photoprotective, preventing sunburn, and had antioxidant activity; however, each had distinct biological effects. Those administered the red maca leaf extract had reduced lipid peroxidation, as assessed by thiobarbituric acid-reactive substance (TBARS) production in the liver, consistent with the higher antioxidant activity observed with this extract relative to the other two [191]. Note that this research is on the leaf fraction rather than on the commonly used hypocotyl of the maca plant.

10.1.4. Detoxification

Research on utilizing maca for reducing the effects of toxic exposures has been published, particularly in animal models of toxicity. One study in rats showed that a specific extract of red maca administered at different doses for four weeks led to significant, dose-dependent reductions in acrylamide-induced oxidative stress through decreases in malondialdehyde in erythrocytes, brain and liver and hepatic alanine aminotransferase (ALT) and aspartate aminotransferase (AST), and standard liver function tests [192].

10.1.5. Brain Health

Details on Maca

Limited evidence supports the use of red maca for depression and learning. One study using an aqueous extract of red maca led to anti-depressive effects in male rats and increased learning and memory in ovariectomized rats [36].

10.1.6. Human Studies (See Table 4)

Few human clinical trials exist to support the benefits of red maca. In one study consisting of 175 subjects, the effect of placebo, black, or red maca spray-dried extracts at 3 g daily were tested for 12 weeks to examine any differences in their impacts on quality of life, chronic mountain sickness (CMS), or on blood glucose, blood pressure, and hemoglobin levels at low or high altitudes [132]. Both red and black maca extracts, which contained macamides and the glucosinolate glucotropaeolin, improved mood, sexual desire, energy, health, and lowered the CMS score. Although modest, these variables were more pronounced in the participants taking red maca [132]. Taking the black maca extract resulted in better hemoglobin levels for those at high altitudes. The researchers noted that gamma-aminobutyric acid (GABA), an anti-anxiety neurotransmitter, was higher in red maca than black maca, but macamides and fatty acids were higher in black maca.

Table 4. Summary of published clinical trials using red maca, modified from [182].

| Study Description | Species, Product, Location Grown and Cultivation Methods, Form(s), Dose and Route | Overview of Study Results |
|---|---|--|
| 12-week double-blind placebo-controlled trial [132] in 175 men and women living in low (150 m above sea level, LA) and high altitudes (4340 m above sea level, HA); 18 subjects withdrew | Product: Enterprise A-1 del Perú, Industrial Comercial S.A.C. prepared the finished product. Location/Cultivation: Peru, cultivation methods not stated Form: Spray-dried extract, standardized Dose and Route: 3 g daily | About 50% of participants reported an increase in sexual desire. Effects on mood, energy, and Chronic Mountain Symptom (CMS) scores were better using red maca compared to black maca and placebo. Effects on mood, energy, and CMS scores were better using red maca compared to black maca and placebo. In the red maca group at weeks 8 and 12, 80% of all participants reported increased mood and 90% reported increased energy. Higher quality of life was reported in both red and black maca groups ($p < 0.05$). Black maca reduced hemoglobin levels in HA participants. In HA, black maca reduced glucose levels in weeks 8 and 12 ($p < 0.05$), red maca reduced glucose in week 8 ($p < 0.01$). Systolic blood pressure was reduced in weeks 8 and 12 in the HA group using black maca ($p < 0.01$). Red maca reduced CMS scores in weeks 4 ($p < 0.05$). Black maca reduced CMS scores in weeks 8 and 12 ($p < 0.05$). |

Nutrients 2024, 16, 530 24 of 46

11. Yellow Maca

Research exclusively on yellow maca is sparser than that of black and red maca. In one study by Meissner et al., it was reported that over 47% of the percentage distribution of Peruvian maca hypocotyls were identified as yellow maca [67] and, with copious availability, yellow maca is the least costly [193]. Even though it may have been a more common phenotype at one point in time, other environmental variables could result in a shift in the percentage distribution year over year. As noted above, there are indications from research findings that suggest it is unique in function and composition (genetic, nutritional, and phytochemical) from the other two phenotypes [103].

Nutritional differences include higher protein (equivalent to the red maca phenotype) and significantly higher quantities of a specific fatty acid, the trans fatty acid configuration for oleic acid, elaidic acid [67]. Regarding phytochemical content, Meissner et al. identified that yellow maca (*L. peruvianum*) had consistently lower levels of glucosinolates (comprised exclusively of a single glucosinolate, m-methoxy-glucotropaeolin) [103] relative to the black, purple, and red phenotypes [67]. With similar compounds as the aforementioned black and red maca, namely the glucosinolates and macamides, yellow maca also has some degree of antioxidant capacity, and, therefore, has shown a positive impact on reducing oxidative stress in one animal (stallion) study [194].

Additionally, as a dry powder, the yellow maca phenotype (*L. peruvianum*) was consistently higher in microbial contamination than these three phenotypes, with predominance for Gram-positive aerobic *Bacillus* strains [67]. Thus, future studies might be of interest to analyze the microbiome properties of each phenotype to detail any differences relative to their functional outcomes, considering the close contact of the hypocotyl with the soil environment throughout its growing trajectory and implications for storage conditions.

11.1. Preclinical Studies

11.1.1. Musculoskeletal Health

With maca's ability to confer better physical endurance, investigations have been made into its mechanisms in skeletal muscle. Applying different concentrations of yellow maca to skeletal muscle cells resulted in beneficial changes to muscle hypertrophy, differentiation, and maturation, with increases in phosphorylation of Akt and mTOR relative to the control group, indicating that yellow maca may be addressing some of the mechanisms related to sarcopenia [195]. The researchers touted that triterpenoid saponins found in maca may be responsible to some extent for these changes [195].

11.1.2. Reproductive Health

With the association of maca and fertility, yellow maca has been tested with varying success for its ability to enhance reproductive measures in female and male animal studies. It has benefits for sperm production [29], but not to the same extent as black maca [30], and moderate to negligible effects on prostate health, where red maca is indicated [5,30,44]. One study tested yellow maca by administering an aqueous extract to adult female mice and found greater litter size than the control group, which received distilled water [196]. A yellow maca methanolic extract with LC-MS detection of 88 compounds was given to stallions based on body weight for 60 days, resulting in improved semen samples and better antioxidant measures in blood, as assessed through various assays [194].

Sanchez-Salazar and Gonzales studied a boiled aqueous extract of yellow maca using hypocotyls of different sizes and under varying pH conditions, administered orally or intraperitoneally to male mice [197]. The results indicated that each of these variables were relevant for the effects of the extract on sperm count, with the best outcomes obtained using larger-sized hypocotyls, lower pH, and oral administration [197]. Similarly, different outcomes on sperm count in adult mice were seen when using methanolic extracts of yellow maca compared with its butanolic and aqueous fractions, with the methanolic extract outperforming the two fractions [34]. Thus, this study illustrates the complexity of variables (e.g., concentration, dose, form, heat and water treatment, phenotype of maca,

Nutrients 2024, 16, 530 25 of 46

part of plant used, pH conditions, route of administration) implicated in the eventual efficacy of a maca product.

11.1.3. Human Studies (See Table 5)

A randomized, double-blind, placebo-controlled trial in 50 infertile male adults, with half given yellow maca extract (a total of 2.8 g/day) or placebo (consisting of milled apple fiber and sucrose in a 3:2 ratio), for 16 weeks reported that sperm concentration was improved by 40% (compared with placebo at 76%), although the results were not statistically significant [193]. Of the hormones tested (LH, FSH, prolactin, E2, T, free T), the only substantial change was a 27% decrease in free T with the yellow maca extract after 16 weeks of use [193]. The authors of this study suggested that favorable changes in sperm quality could happen through a non-steroid hormone mechanism. Additionally, more extensive clinical trials are required to examine the effect of yellow maca further, including dose, administration, and other variables that may be consequential for reproductive health in men.

Conversely, yellow maca administration in a double-blind, randomized, placebo-controlled pilot study of 20 healthy men demonstrated improvements in sperm concentration and motility compared to the placebo [198]. It is a possibility that the inconsistent effects of yellow maca on fertility may be due to its preparation, size of the hypocotyl, type of extract (e.g., aqueous or methanolic extract), fractions from the extract (e.g., butanolic or aqueous), pH of the extract, and mode of administration [34,197].

Table 5. Summary of published clinical trials using yellow maca, modified from [182].

| Study Description | Details on Maca: Species, Product, Location Grown and Cultivation Methods, Form(s), Dose and Route | Overview of Study Results |
|---|---|---|
| 16-week single-center, randomized, double-blind, placebo-controlled trial [193] in 50 infertile men 28–52 years old; 11 dropped out of the study for various reasons including goal achieved (pregnancy of partner), new medical diagnosis, adverse event, and unknown reasons. | Species: Lepidium meyenii Product: Provided by Andean Roots Ltd. Location/Cultivation: Peru, cultivation methods not stated Form: Gelatinized and powdered dried bulb, less than 7% humidity, prepared according to a previous study. Dose and Route: 2.8 g per day (7 capsules of 400 mg each) | In the yellow maca group, sperm count rose 15% (placebo 102%), sperm concentration by 40% (placebo 76%), and there was a significant decrease in free T (27%). Neither group showed a significant improvement in the sperm parameters measured. |
| 12-week, double-blind, randomized, placebo-controlled pilot study [198] in 20 healthy adult men, 20–40 years old, 2 were excluded for oligo-zoospermia | Species: Lepidium meyenii Product: Andean Roots SRL Location/Cultivation: Cerro de Pasco region of Peru 4200–4500 m above sea level, no cultivation methods stated Form: Gelatinized and powdered Dose and Route: 1.75 g per day, 5 capsules containing 350 mg each | Increase in semen parameters after 12 weeks of maca use; increase in sperm count by 20%, sperm concentration by 14%, sperm motility by 14%, semen volume by 9%; morphology of sperm by 21%. No impact on hormone levels. |

12. Purple (Violet) Maca

Of maca hypocotyls from Junín, Peru, purple maca has been reported to vary in percentage distribution, ranging between 6 and 29% [67]. Meissner et al. described five diverse maca phenotypes representing the color purple: purple-white, white-purple, purple-gray, yellow-purple, and purple [67]. It is conceivable that the purple and red phenotypes may be construed as the same color since they may present similarly, subject to the viewer's interpretation; however, as Meissner et al.'s research demonstrates, red and purple phenotypes have distinctly different analytical profiles [67]. In a study comparing the nutritional composition of four Peruvian maca phenotypes (*L. peruvianum*), the purple variety was sig-

Nutrients 2024, 16, 530 26 of 46

nificantly higher in fat than the yellow, red, and black phenotypes [67]. The phytochemical content has not been extensively explored beyond glucosinolates and macamides [71]. Relative to other phenotypes, purple maca has been reported as either having modest amounts of glucosinolates (Chinese origin) [71] or the highest amounts (Peruvian origin) [72]. This difference is most likely dependent upon location and growing differences. Meissner et al. suggested that the higher glucosinolates in purple maca could result from a response to the concentrated UV exposure at higher altitudes [72]. In an analysis of Chinese maca, the purple maca phenotype had macamides similar to those of yellow and white maca [71].

Overall, purple maca has not been well studied for its efficacy. However, purplish pigments in plant foods such as fruits, flowers, and vegetables are the phytochemical class of water-soluble, biologically active flavonoids known as anthocyanins [199]. Anthocyanins have been reported to be potent antioxidants for heart, liver, brain, and kidney health [199,200]. Blue-purple foods (and beverages) such as blueberries, blackcurrant, purple sweet potato, and grapes (grapeseed, raisins, and grape juice) have been demonstrated to have cognitive and neuroprotective benefits [201–210]. Therefore, it would be of interest to research whether there are cognitive, nerve, and/or brain health benefits of the purple maca phenotype due to the potential anthocyanin content.

Preclinical Studies

One animal study of diabetic rats [211] indicated several significant enhancements of antioxidant activity in red blood cells and the liver, specifically superoxide dismutase and catalase. Further, glutathione contents in plasma were also increased and glucose levels were decreased.

13. Gray Maca

The gray maca phenotype is a lesser-known form of the plant, at 2–5.4% of the distribution in Junín [67]. However, it has been analyzed for its chemical composition [39]. The findings revealed that the black, gray, and red phenotypes of *L. peruvianum* appear to have a similar composition of glucosinolates compared with the yellow and purple varieties [39]. A unique result for gray *L. peruvianum* was the higher amounts of indolyl glucosinolates, or glucosinolates derived from tryptophan [212], in contrast to the other colors tested [39]; however, the translation to health benefits remains speculative.

Pre-clinical and human studies have not been conducted on this color.

14. Combination of Colors

14.1. *Maca-GO*®

A formulation containing a combination of maca colors, black, yellow, purple, and red, known as Maca-GO® has been extensively studied for its impact on hormone health and related body systems, such as bone markers, with two published animal studies [87,213] and four human clinical trials [24–27]. This maca formulation is described as a standardized, concentrated, bioavailable, organic, gelatinized (98.5–99.8% on the gelatinization index using a proprietary process) formulation, using a specific ratio of maca (*L. peruvianum*) phenotypes cultivated in Junín and processed using traditional drying methods [87,213]. It has known amounts of glucosinolates (73.36 mmol/kg dry weight) and phytosterols, as reported in [87].

14.1.1. Preclinical Studies

Two published animal studies featured the use of Maca-GO[®]. In one study [87], male and female rats were given either 0.75 g/kg or 7.5 g/kg body weight of Maca-GO[®] or control for 28 and 90 days. Based on biochemical parameters and histology, it was determined that Maca-GO[®] was safe for short-term and extended use. There were differential effects in male and female rats and at varying durations. Notably, in the female rats on the higher dose in the longer trial, P was increased, while E2 maintained consistent levels; however, no changes were seen in FSH, LH, or TSH. There were also decreases in

Nutrients 2024, 16, 530 27 of 46

blood cortisol levels in the short- and long-term trials, along with reduced body weight, lowered plasma triglycerides, and even an increase in mineral (calcium and phosphorus) deposition in bone and muscle tissues.

A second animal study [213] using mice and ovariectomized rats determined the acute safety of higher doses of Maca-GO[®] with an $LD_{50} > 15$ mg/kg body weight and its effects on hormone levels, lipids, iron, cognition, and mood status. As reported by Meissner et al., Maca-GO[®] would be non-toxic and safe for use in humans at the equivalent of approximately 1 kg per 66 kg body weight per person [25]. Antidepressant and sedative effects were observed in ovariectomized rats only. Overall, hormone-balancing effects were seen in animals given Maca-GO[®].

The results from these animal studies suggested that Maca-GO® was safe and could be administered to humans.

14.1.2. Human Studies (See Table 6)

Maca- GO^{\circledast} has been clinically tested in perimenopausal and early postmenopausal women for its effects on hormones, cardiovascular parameters, bone density, and menopausal symptoms. Four placebo-controlled clinical trials have been published on this concentrated phenotype combination [24–27]. With deeper exploration into maca phenotypes and potential key active constituents, Maca- GO^{\circledast} has been designed and tested clinically in specific populations, demonstrating statistically significant effects on hormones in perimenopausal (N = 18) and early postmenopausal (N = 177) women without the introduction of exogenous hormones.

In a four-month crossover, double-blind, placebo-controlled trial, perimenopausal women taking 2 g of Maca- GO^{\otimes} for two months had statistically significant increases in E2 and P [27]. Similarly, in early postmenopausal women, oral intake of Maca- GO^{\otimes} compared with placebo resulted in increases in E2 and P, along with decreases in FSH and LH, suggesting modulation of the hypothalamic–pituitary axis [25]. Further support of this mechanism was indicated in one of the clinical trials with early postmenopausal women in which those taking Maca- GO^{\otimes} experienced statistically significant changes in other pituitary-regulated hormones, including cortisol, adrenocorticotropic hormone (ACTH), and triiodothyronine (T3), compared to placebo [26].

Modest changes in blood lipids (increased HDL-cholesterol, decreased LDL-cholesterol, and triglycerides) were seen with Maca- $GO^{\mathbb{B}}$ versus placebo. Forearm bone density scores were statistically increased after four months of use of Maca- $GO^{\mathbb{B}}$, while during this same duration, those on the placebo had measurable losses in bone density. These favorable changes in bone density were accompanied by increases in E2 (135%) and a decrease in FSH (55%) [26].

Significant reductions in menopausal symptoms, notably hot flushes and night sweats [24–27], were observed using Kupperman's Menopausal Index and Greene's Menopausal Score (p < 0.001). The stimulating effects on hormones and reduction in menopausal symptoms were further enhanced by extending the use of Maca-GO[®] in early postmenopausal women to eight months [24]. A published case report [146] in a 32-year-old Caucasian female with vasomotor symptoms and mood issues following a hysterectomy and oophorectomy indicated that a personalized nutrition and lifestyle program incorporating Maca-GO[®] resulted in significant improvements and resolution of symptoms associated with menopause.

While most data collected on Maca-GO® have been in older-aged women related to hormone decreases and related symptomatology, there are two published case reports touting its use in combined nutraceutical protocols for young, premenstrual women [22,23]. In a 30-year-old Caucasian woman diagnosed with premenstrual syndrome and premenstrual dysphoric disorder, improvements were seen in premenstrual headaches, menstrual cramping, and flow and psychiatric symptoms within three months. It is essential to highlight that this research was conducted using 1000 mg per day of a formulation consisting of 75% Maca-GO® and 25% of one specific concentrated, gelatinized maca phenotype [214]

Nutrients 2024, 16, 530 28 of 46

(reported in the publication as the commercial name, FemmenessencePRO[®] Harmony), in addition to bio-identical progesterone and a magnesium supplement [22]. Phytochemicals within Maca-GO[®], such as glucosinolates, may continue to support a woman on HRT related to the healthy metabolism of hormones, although this has not yet been verified through clinical research.

After four months of taking the same commercial maca product, *Medicago sativa*, and magnesium, a 39-year-old Caucasian woman experienced resolution of multiple premenstrual symptoms, reporting balanced moods, improved satiety, reduced cystic acne, and regulated bowel movements, in addition to complete cessation of menstrual pain, cramping, and lighter menstrual cycles [23].

14.2. *MACAXS*TM Preclinical Study

Despite multiple studies suggesting that maca did not have an impact on testosterone levels, a combination of black, red, and yellow maca (MACAXSTM) in one animal study [215] was shown to increase testosterone levels after 42 days. The authors note that the increased duration of use may be a contributing factor to the favorable outcome in hormone concentration.

Table 6. Summary of published clinical trials using a combination of maca colors, modified from [182].

| Study Description | Details on Maca: Species, Product, Location Grown and Cultivation Methods, Form(s), Dose and Route | Overview of Study Results |
|--|--|--|
| Case report [23] of a 39-year-old Caucasian female with premenstrual syndrome (PMS), dysmenorrhea, and menorrhagia | Species: Lepidium peruvianum Product: FemmenessencePRO® HARMONY (contains Maca-GO®) from Symphony Natural Health, Inc. Location/Cultivation: Not stated, however, previous research indicates Maca-GO® is cultivated, harvested, dried on the plantation site in Junín, Peru [24]. Form: Not stated; however, previous research states Maca-GO® is gelatinized and standardized [27]. Dose and Route: 500 mg twice daily as capsules, taken orally upon waking and mid-afternoon | In four months, the patient experienced a resolution of multiple PMS symptoms, reporting balanced moods, improved satiety, reduced cystic acne, and regulated bowel movements, as well as complete resolution of menstrual pain, cramping, and lighter menstrual cycles. |
| Case report [146] of a 32-year-old post-menopausal woman who had a hysterectomy and oophorectomy | Species: Lepidium peruvianum Product: FemmenessencePRO® (contains Maca-GO®) from Symphony Natural Health, Inc. Location/Cultivation: Not stated, however, previous research indicates Maca-GO® is cultivated, harvested, and dried on the plantation site in Junín, Peru [24]. Form: Not stated; however, previous research states Maca-GO® is gelatinized and standardized [27]. Dose and Route: 1000 mg twice daily, capsules, taken orally upon waking and mid-afternoon | Resolution of hot flushes and anxiety in two months, improved mood and sleep, as measured by the Kupperman's Menopausal Index (KMI). |

Nutrients **2024**, 16, 530 29 of 46

Table 6. Cont.

| Table 6. Cont. | | |
|--|--|---|
| Study Description | Details on Maca: Species, Product, Location Grown and Cultivation Methods, Form(s), Dose and Route | Overview of Study Results |
| Case report [22] of a 30-year-old Caucasian female diagnosed with premenstrual syndrome (PMS) and premenstrual dysphoric disorder (PMDD) | Species: <i>Lepidium peruvianum</i> Product: FemmenessencePRO® HARMONY (contains Maca-GO®) from Symphony Natural Health, Inc. Location/Cultivation: Not stated; however, previous research indicates Maca-GO® is cultivated, harvested, dried on the plantation site in Junín, Peru [24]. Form: Not stated; however, previous research states Maca-GO® is gelatinized and standardized [27]. Dose and Route: 500 milligrams once daily to (or and) 1000 mg twice daily. Doses varied throughout care, and were taken orally upon waking and mid-afternoon. | Improvements in premenstrual headaches, fatigue, menstrual cramping and flow, and intense psychiatric symptoms were reported within three months of taking the maca supplement, bio-identical progesterone therapy, and magnesium. Additionally, LH reduced to normal levels, resulting in a normal FSH/LH ratio. |
| Double-blind, placebo-corrected clinical pilot study [24] in 20 Caucasian, healthy, early post-menopausal women, 45–62 years old; 8 subjects did not complete the trial. There were two trials with one lasting three months and the other nine months. Note: The 3-month study included 1 month of placebo, followed by 2 months of Maca-GO®. The 9-month study included 1 month of placebo, followed by 8 months of Maca-GO®. | Species: Lepidium peruvianum Product: Maca-GO® Location/Cultivation: Junín, Peru (4200 and 4500 m above sea level); cultivated, harvested, and dried on the plantation siteof Junín, organic status Form: Gelatinized, standardized, no chemicals used, maca root powder in capsules Dose & Route: 1000 mg twice daily as capsules, oral intake 30 min before morning and evening meals | In 2 and 8 months, there were significant decreases in FSH ($p < 0.05$) and increases in LH ($p < 0.05$); At month 8, there were significant increases in E2 and P ($p < 0.05$); significant reduction in menopausal symptoms was noted in 2 and 8 months ($p < 0.05$). |
| 4-month, double blind, crossover, randomized pilot trial [27]: 2 months of placebo and 2 months of Maca-GO [®] in 20 Caucasian, healthy, menstruating women, 41–50 years old; 2 did not complete the study | Species: <i>Lepidium peruvianum</i> Product: Maca-GO® Location/Cultivation: Junín, Peru (4200 and 4500 m above sea level); cultivated, harvested, and dried on the plantation site of Junín, organic status Form: Gelatinized, standardized, no chemicals used, maca root powder in capsules Dose & Route: 1000 mg twice daily as capsules, oral intake 30 min before morning and evening meals | At two months, 95% of women had improvements in menopausal symptoms as assessed by the Kupperman's Menopausal index. After two months of taking Maca-GO®, significant reduction in body weight, systolic and diastolic blood pressure ($p < 0.05$), and increased HDL ($p < 0.01$) and iron ($p < 0.05$) levels were noted. Significant reductions in menopausal symptoms were reported: hot flushes, excessive sweating, interrupted sleep (all at $p < 0.01$), nervousness, depression, heart palpitation (all at $p < 0.05$); significant increases seen in E2, FSH, and P (all at $p < 0.01$); significant reduction in ACTH ($p < 0.05$). |
| Two trials [25] conducted at four clinics in 168 Caucasian, healthy, early menopausal women, 49–58 years old Trial 1: 3-month double-blind, randomized, coordinated multi-center, outpatient clinical study in 102 women (88 completed) Trial 2: 4-month double-blind, randomized, coordinated multi-center, outpatient clinical study in 66 women (40 completed) | Species: <i>Lepidium peruvianum</i> Product: Maca-GO® Location/Cultivation: Junín, Peru (4200 and 4500 m above sea level); cultivated, harvested, and dried on the plantation site of Junín, organic status Form: Gelatinized, standardized, no chemicals used, maca root powder in capsules Dose & Route: 1000 mg twice daily as capsules, oral intake 30 min before morning and evening meals | Trial 1: Significant increase in E2 ($p < 0.001$), decrease in FSH ($p < 0.05$), significant increase in HDL levels ($p < 0.05$); significant decrease in menopausal symptoms in one month ($p < 0.001$) of treatment and further reduction in the second months of treatments, followed by an increase in symptoms when returning to placebo ($p < 0.001$). Trial 2: Significant decrease in FSH and LH ($p < 0.05$), significant increase in E2 ($p < 0.05$), significant reduction in menopausal symptoms ($p < 0.001$). |

Nutrients 2024, 16, 530 30 of 46

Table 6. Cont.

49-58 years old

Details on Maca: Species, Product, Location Grown and **Study Description** Overview of Study Results Cultivation Methods, Form(s), Dose and Trial 1: 4-month double-blind. Trial 1: Significant decrease in BMI and LH randomized, outpatient, four Species: Lepidium peruvianum levels (p < 0.05), significant increase in E2 (pmonths crossover design clinical Product: Maca-GO® < 0.05); significant reductions in T3, cortisol, trial (2 month of treatment and Location/Cultivation: Junín, Peru (4200 and ACTH (p < 0.05); significant increase in 2 months of placebo) [26] in 4500 m above sea level); cultivated, serum iron and plasma calcium levels (p < 22 Caucasian early harvested, and dried on the plantation site of 0.05); significant decrease in menopausal post-menopausal women, Junín, organic status symptoms (p < 0.001) Form: Gelatinized, standardized, no 49–58 years old Trial 2: The group on Maca-GO® had an chemicals used, maca root powder in increase in forearm bone density in four **Trial 2:** Inclusion of Trial 1 plus a capsules months, whereas the placebo group had a pilot bone density observation in Dose and Route: 1000 mg twice daily as reduction in bone density during the same 12 Caucasian early capsules; oral intake 30 min before morning time. Maca-GO® group had an increase in post-menopausal women, and evening meals

15. Unspecified Colors of Maca

MacaPure M-01 and M-02 Preclinical Study

The formulation known as MacaPure, formulated from unspecified ratios of maca phenotypes standardized to specific macaene and macamide lipidic fractions (M-01 and M-02) through an extraction process, was orally administered to male mice and rats to determine its effect on sexual behavior in the animals [126]. The findings indicated an immediate effect of increased mounting behavior in the male mice and an improvement in erectile function of the testes-removed rats, suggesting that these fractions of maca have an aphrodisiac effect [126]. Thus, this study indicates scientific support for the folk medicine uses of maca for sexual function enhancement.

E2 and a decrease in FSH.

Despite the compelling evidence that the colors of maca vary in their composition and impact on various health conditions, much of the published literature does not disclose the color(s) studied, creating a challenge in understanding the potential health benefits and highlighting the need for color-specific studies to be completed. A 2022 systematic review and meta-analysis revealed that almost half of the articles did not state the color(s) used [216]. A summary of published clinical trials which do not specify the colors of maca used are found in Table 7.

Table 7. Summary of published clinical trials using unspecified colors of maca, modified from [182].

| Study Description | Details on Maca: Species, Product, Location Grown and Cultivation Methods, Form(s), Dose and Route | Overview of Study Results |
|---|---|---|
| 12-week double-blind, randomized, parallel-group, dose-finding pilot study [54] in 20 subjects with major depressive disorder on anti-depressant medication(s) for a minimum of 8 weeks | Species: <i>Lepidium peruvianum</i> Product: Maca was purchased from A Healthy Alternative (ahealthya.com) in Long Island, New York. Location/Cultivation: Not stated Form: Not stated Dose and Route: 1.5 g per day (low dose), 3.0 g per day (high dose); both as capsules for oral intake. | Both groups had significant improvement in sexual dysfunction assessments (ASEX: Arizona Sexual Experience Scale; MGH-SFQ: Massachusetts General Hospital Sexual Function Questionnaire). For the group taking the higher dose (3 g/day), an increased improvement in sexual function was observed compared to the low-dose group, as measured by ASEX ($p=0.028$) and MGH-SFQ ($p=0.017$), in addition to a significant improvement in libido ($p<0.05$), with increased sexual attempts ($p=0.048$) and enjoyment ($p=0.019$). A small but significant decrease in depressive symptoms ($p=0.047$) was also observed. |

Nutrients **2024**, 16, 530 31 of 46

Table 7. Cont.

| Study Description | Details on Maca: Species, Product, Location Grown and Cultivation Methods, Form(s), Dose and Route | Overview of Study Results |
|--|---|---|
| 4-month intervention trial [31] in 9 men, 24–44 years old | Species: Lepidium meyenii Product: Maca Gelatinizada La Molina tablets provided by the Laboratorios Hersil (Lima, Peru), which could also be purchased in the pharmacy. Location/Cultivation: Peru; cultivation methods unknown [abstract only] Form: Unknown [abstract only] Dose and Route: Six men received 1.5 g/day and three men received 3 g/day; each tablet provided 500 mg. | Maca treatment resulted in improvements in sperm markers (seminal volume ($p < 0.05$), total sperm count per ejaculum ($p < 0.05$), motile sperm count ($p < 0.05$), sperm motility ($p < 0.05$)); serum hormone levels (LH, FSH, prolactin, T, E2) were not affected. |
| Population-based, cross-sectional study [97], comparing individuals who consumed maca as a food source to those who did not. Subjects included 50 men and women, 35–69 years old, living in Junín, Peru (4100 m above sea level), with 27 of them as regular maca consumers. | Species: Lepidium meyenii Product: Not applicable, since it was examining maca as a dietary source. Location/Cultivation: Peru, cultivation methods not stated. Form: 96% consumed maca as a juice, prepared at home Dose and Route: Average time consuming maca was 25.8 ± 3.2 years. | Compared to non-consumer, the regular consumers of maca had statistically significant changes: higher serum E2 ($p < 0.01$) and health scores ($p < 0.01$), lower systolic blood pressure ($p < 0.05$), serum T levels ($p < 0.05$), T/E2 ratio ($p < 0.05$), serum IL-6 ($p < 0.05$), and CMS scores ($p < 0.01$), in addition to performing better on the lower limb strength test ($p < 0.01$). The lowest IL-6 levels were observed when maca was consumed in greater quantities (15.9 ± 3.08 g daily) and for the longer durations (17.8 ± 4.48 years for 1.9 ± 4.48 days per year). |
| 12-week, prospective, randomized, double-blind, placebo-controlled parallel trial [166] in 69 males (20–40 yrs old) diagnosed with mild astheno-zoospermia and/or mild oligozoospermia; 2 were lost to follow-up. | Species: <i>Lepidium meyenii</i> Product: Not stated Location/Cultivation: Not stated Form: Gelatinized maca, powder Dose and Route: 2 g per day (1 g capsule twice daily) | Significant increase ($p < 0.011$) in sperm concentration (31.69%); non-statistically significant increases in sperm motility (10.48%) and morphology of spermatozoa (6.33%). |
| 12-week randomized, single-center, double-blind, placebo-controlled, cross-over study [153] (6 weeks maca and 6 weeks placebo) with 34 post-menopausal Chinese women (from Hong Kong); 46–59 years old; N = 29 completed the trial | Species: Lepidium meyenii Product: Maca Power, Healthy-choices, Murwillumbah, NSW, Australia Location/Cultivation: Peru, cultivation methods not stated Form: Not stated Dose and Route: 3.3 g daily, 7 capsules total intake per day, with 4 capsules following breakfast, 3 capsules following dinner | After 6 weeks of treatment, the maca group showed statistically significant changes in systolic ($p = 0.05$) and diastolic ($p = 0.01$) blood pressure reductions, increased (10.8%) general well-being ($p < 0.05$), increased (13.5%) mental health ($p < 0.05$), increased (16.4%) social functioning ($p < 0.05$), increased (13%) mental component score ($p < 0.05$); significant reduction (30%) of menopausal symptoms ($p = 0.04$) including reduction in anxiety ($p = 0.02$), depression ($p < 0.01$), and somatic scores ($p < 0.03$); no differences in E2, FSH, LH, SHBG, glucose, lipid profile, serum cytokines, or vasomotor symptoms. |
| 12-week, double-blind, randomized clinical trial [169] in 50 Caucasian men (36 years old \pm 5 years) with mild erectile dysfunction (ED) | Species: <i>Lepidium meyenii</i> Product: Provided by Ibersan Srl, Forli, Italy Location/Cultivation: Peru, cultivation methods not stated Form: Pulverized, dehydrated tablets Dose and Route: 2.4 g per day (1.2 g twice daily) as tablets | While both the placebo group and maca group reported significant improvements, the maca group experienced more significant effects after 12 weeks of treatment per the International Index of Erectile Function (IIEF-5) score ($p < 0.05$) and in psychological performance-related Satisfaction Profile (SAT-P) score ($p < 0.05$). Only maca-treated patients experienced a statistically significant improvement in physical and social performance-related SAT-P score compared with the baseline ($p < 0.05$). |

Nutrients **2024**, 16, 530 32 of 46

Table 7. Cont.

| Study Description | Details on Maca: Species, Product, Location Grown and Cultivation Methods, Form(s), Dose and Route | Overview of Study Results |
|---|--|---|
| 12-week, randomized, double-blind, placebo-controlled, crossover trial [154] (6 weeks of maca and 6 weeks of placebo) with 16 post-menopausal women, 50–60 years old; 2 did not complete the trial. | Species: Lepidium meyenii Product: Maca Power, Incan Food, Murwillumbah, NSW, Australia Location/Cultivation: Peru, cultivation methods not stated Form: Dried maca powder Dose and Route: 3.5 g one time per day, powder taken in breakfast cereal, soup, or a milk shake | Statistically significant reduction (30%, p < 0.05) in symptoms, including decreased anxiety and depression and improved sexual function (p < 0.05); no differences were seen in serum concentrations of E2, FSH, LH, and SHBG. Post hoc analyses revealed a significant increase in E2 would only be detected at a 30% increase. |
| 12-week double-blind, placebo-controlled, randomized, parallel trial [165] in 56 men, 21–56 years old | Species: Lepidium meyenii Product: Maca Gelatinizada from Laboratorios Hersil Location/Cultivation: La Molina-Lima, Peru; cultivation methods not stated. Form: Dehydrated, gelatinized root Dose and Route: Three groups: (1) 500 mg three times daily, every eight hours. (2) 1000 mg three times daily, every eight hours. (3) 1500 mg every day in the morning | Results of the three groups did not differ. Sexual desire increased in all three groups at weeks 8 and 12. At week 2, a significant increase in 17-alpha hydroxyprogesterone was observed in the group treated with 3000 mg, but after assessing as a percentage, there was no significant difference. No other hormones (testosterone, prolactin, FSH, LH, or E2) were significantly increased or decreased. |
| 12-week double blind placebo-controlled, randomized, parallel trial [50] in 57 healthy men, 21–56 years old | Species: Lepidium meyenii Product: Maca Gelatinizada from Laboratorios Hersil Location/Cultivation: La Molina-Lima, Peru; cultivation methods not stated. Form: Dehydrated, gelatinized root Dose and Route: 1500 mg (three 500 milligram capsules per day) or 3000 mg (six capsules of 500 mg per day) | At weeks 8 and 12, the group treated with maca had statistically significant increases (40% , $p < 0.008$ and 42.2% , $p < 0.006$, respectively) in sexual desire; no differences in the effect were noted between the dosing groups. No changes in hormone levels (T or E2) or mood (depression or anxiety) were observed. |
| 14-day, randomized, double-blind, cross-over study [49] with a 1-week washout period in 8 experienced endurance- trained male cyclists, aged 30 ± 7 years | Species: Lepidium meyenii Product: Not stated Location/Cultivation: Cerro de Pasco region of Peru, cultivation methods not stated Form: Gelatinized extract Dose and Route: 2000 mg daily (5 capsules containing 400 mg each) | Maca extract significantly improved 40 km cycling time performance compared to the baseline test ($p = 0.01$) but not compared to the placebo trial after supplementation ($p > 0.05$). Maca extract significantly improved the self-rated sexual desire score compared to the baseline test ($p = 0.01$) and compared to the placebo trial after supplementation ($p = 0.03$). |
| 12-week study [217] in 10 infertile males, 25–50 years old Article is published in Spanish; abstract in English. | Species: <i>Lepidium meyenii</i> Product: Not stated Location/Cultivation: Not stated Form: Not stated Dose and Route: 3000 mg per day | Improvements in sperm motility ($p < 0.001$), vitality ($p < 0.01$), and morphology ($p < 0.01$), immature germ cell ($p < 0.01$); no changes in hormone levels. |
| Case report [163] of a Caucasian female in her thirties | Species: Lepidium meyenii Product: Not stated Location/Cultivation: Not stated Form: Extract Dose and Route: 1 teaspoon of maca powder added to milk one time daily | Maca consumption increased plasma T levels without features of virilization. Testosterone immunoassays use direct immunoassays which are prone to interference from androgenic compounds resulting in falsely elevated T levels. Maca may cause T immunoassay interference in females. |
| 90-day, prospective, randomized, double-blind, placebo-controlled study [218] in 60 infertile, healthy men | Species: Lepidium meyenii Product: Supplement provided by Nature Way Products, Inc. Location/Cultivation: Not stated [abstract only] Form: Not stated [abstract only] Dose and Route: 1 g twice daily | Maca improved sperm motility ($p < 0.05$). |

Nutrients 2024, 16, 530 33 of 46

Table 7. Cont.

| Study Description | Details on Maca: Species, Product, Location Grown and Cultivation Methods, Form(s), Dose and Route | Overview of Study Results |
|---|---|---|
| 4-week randomized, double-blind, placebo-controlled, parallel-group comparison study [219] in 60 healthy Japanese women 20–65 years old, with daily fatigue; 3 subjects withdrew from the study, 2 were excluded. | Species: Lepidium meyenii Product: Provided by Kinos Inc. Tokyo, Japan Location/Cultivation: Not stated Form: Concentrated extract containing 9.6 mg/day of benzyl glucosinolate Dose and Route: 200 milligram capsule, twice daily; undesignated time taken | Significant decrease in fatigue (p < 0.001) in women 20–45 years old, as measured by visual analogue scale (VAS). |
| 8-week, double-blind, placebo-controlled, parallel clinical study [155] in 42 healthy peri-menopausal Japanese women, aged 40–59 years old; 1 subject did not complete the study | Species: Lepidium meyenii Product: Maca-BG1.2 TM purchased from CPX PERU S.A.C. Location/Cultivation: Peru, cultivation methods not stated Form: An extract made through washing, slicing, and oven-drying, hydrous ethanol, and evaporation to prepare powdered named Maca-BG1.2 TM containing at least 1.2% benzyl glucosinolate. Dose and Route: 300 mg per day, (two 150 milligram capsules daily) after morning meal | E2 level showed a 2.2-fold increase though not of significance; further analysis revealed serum E2 level in the peri-menopausal subjects with regular menstruation cycle displayed a mostly significant change. Marginal decrease in insomnia and hot flushes. Women with mild symptoms achieved the greatest improvements in reducing menopausal symptoms. |

16. Overview of Clinical Findings on the Colors of Maca

16.1. Plant Terminology and Cultivation

A review of the clinical trials indicates no unified lexicon for maca plant parts, leading to issues in outcome replication. As noted, the maca parts used for the study are often not discussed in the research methods. If stated, there is sometimes confusion or even overlap in the use of words. For example, researchers noting they utilized the root or bulb may reference the tuber (hypocotyl). Therefore, better botanical distinction is required in future studies.

The cultivation site, deemed to be of great importance, is often not provided in the study methods. However, when the growing location is mentioned in clinical trials, Peru is the predominant country that supplies maca products. Other relevant aspects that need to be mentioned are the plant's size and stage of growth.

16.2. Phytochemical Content

The studies presented herein would suggest that research is diverse in the phytochemicals that are analyzed, with some focusing on glucosinolates, others on macamides, macaenes, or phytosterols. Sometimes, there is just one compound in the class of compounds that is analyzed. Therefore, the research lacks a more well-rounded, complete profile of maca phytochemicals, particularly in the clinical trials. Furthermore, a variety of analytical methods are employed, which may not consistently deliver the same results for phytochemicals.

Of the maca color types that have been researched, a common finding among them is the presence of novel phytochemicals in combination, such as the distinct glucosinolates they contain, the unique fatty acid amides, and even the presence of plant sterols. This combination of plant actives may be responsible for their antioxidant, anti-inflammatory, and even endocrine-modulating properties. As discussed herein, the identification of the cultivation site, in addition to color, may be an essential variable to consider in the quality and quantity of phytochemicals due to the role of environmental factors. Also, an extract standardized to an active, such as benzyl glucosinolate (as seen with Maca-BG1.2TM supplied by CPX PERU S.A.C. or the maca supplement provided by Kinos Inc. in Tokyo, Japan), may result in specific effects related to that marker compound.

Nutrients **2024**, 16, 530 34 of 46

16.3. Clinical Efficacy Related to Preparation and Administration

Most studies do not document details on the methods related to the preparation of the maca product, whether it has been dried, gelatinized, or extracted. Raw, dried maca can have significant variability in the temperatures and methods used, resulting in destroyed active compounds or the formation of compounds that do not naturally occur when dried in industrial drying machines. Gelatinization consists of three primary variables (water, temperature, pressure), and each manufacturer could use different combinations of each, either enhancing or destroying the active ingredients, ultimately impacting the bioavailability and/or absorption into the body. As stated in many studies where extracts were used, different forms of extracts were the difference between individual phenotypes being clinically efficacious or not.

The other feature of clinical efficacy is establishing a set dose for an indication. The subjects took maca products in various ways: once or twice daily, with or without food, with the total amount ranging between 300 mg and 5000 mg daily. In some cases, a maca supplement was given together with other nutritional interventions, thereby limiting the ability to separate the effect of the maca product compared with the other actives administered to the patient.

16.4. Clinical Efficacy Related to Color

Currently, there is insignificant clinical data to support using one color of maca for one specific clinical indication (Table 7). Based on the literature review, while there appear to be some themes, it is difficult to strategically delineate one select color of maca for one desired effect. There may be an overlap between the functions of the various colors. Additionally, not all colors have been compared in most studies, so while the research may reflect a color of maca predominating for a particular condition, it has not consistently been compared against another color to suggest its ability to outperform other colors. Thus, a desired clinical outcome would best be obtained through a known maca formulation clinically tested for the indication used. In other words, not all maca products are similar in their effects.

16.5. Safety of Maca for Human Consumption or Therapeutic Use

Maca has a history of safe use as a food source for thousands of years in Peru. A Peruvian may consume up to 100 g daily [8]. The clinical trials have reported little to no adverse events or safety issues by taking maca products for up to eight months. A few studies documented starch intolerance or gastrointestinal effects, but these were usually not limiting enough to discontinue participation in the study. Therefore, the preparation of maca involving drying and gelatinization may be essential for maca's digestibility and even bioavailability of its phytochemicals.

Finally, the only other safety consideration would be one involving conditions that would be influenced negatively by altering hormonal status since maca products have been able to modulate the endocrine system. However, this is difficult to assess as there is evidence of maca products regulating hormone production, which could also be protective or supportive for those conditions.

16.6. Endocrine System Optimization

Based on the preclinical and clinical data, there is the suggestion that maca, of sufficient qualities and doses, can help with adaptive responses and may assist with the interregulation of endocrine gland signaling by modulating stress response, hormone levels, sexual function, and even the functionality of the glands themselves, such as with the prostate gland. Therefore, there are specific types or colors of maca, either alone or in combination, which may assist with supporting or even optimizing the hormonal axis signaling for improved markers for both women's and men's health or amplifying endogenous hormone levels. As a result, a well-defined maca product that has demonstrated these effects in

Nutrients 2024, 16, 530 35 of 46

clinical studies could be contraindicated for select populations of individuals, depending on personal history or family history of conditions like hormone-sensitive cancers.

17. Emerging Ideas for Future Research

17.1. Newer Clinical Research Studies

Preclinical studies on maca are relatively dated. The clinical trials reflect a limited number of newer (past five years) studies and case reports on maca supplements, whether for fitness optimization or women's health. Overall, more research on maca is required for the different clinical indications, and it would be worthwhile to have a comparative analysis of the various colors of maca to examine whether one outperforms another for a particular condition or whether they are synergistic in combination. There are minimal quality clinical data to support the use of maca phenotypes, except for peri- and post-menopausal symptom reduction.

17.2. Phytochemicals of Interest

Maca contains unique phytochemicals like glucosinolates, macaenes, macamides, and even certain fatty acids and their amides, which may be of research interest in various clinical applications, such as cognition and cancer. Because of their botanical proximity within the *Brassicaeae* family, testing ratios of maca and cruciferous vegetables in vitro and in vivo through dietary means would help assess whether they are additive or synergistic in their activities. Cruciferous vegetables have gained significant notoriety over the years for human health due to their glucosinolate and sulforaphane content, with dietary supplements formulated to maximize those features. It is plausible that these two vegetable classes would be an optimum combination for hormone health, immune-inflammatory response modulation, and upregulation of cellular defenses against environmental toxicants, to name a few.

As discussed above, with the ability that some maca products have to modulate endogenous production of hormones through the HPATO axis, together with their potential to properly detoxify and eliminate hormones through metabolic biotransformation pathways (yet to be studied more explicitly), maca may be an optimal therapeutic option in a clinical protocol for hormone balance for more than one mechanism.

17.3. Effects on Neurotransmitters

Since maca has reported mood effects, it may be of interest to explore further the levels of neurotransmitter-active compounds identified in maca, such as tryptophan and GABA, to determine whether these agents could be impacting stress response through not just the endocrine system and effects on cortisol but also the neurotransmitters, particularly in post-partum depression and other indications.

17.4. Gut Microbiome Modulation

The overarching effects of maca, and even some of the colors of maca, could conceivably be at the level of the gastrointestinal tract via the regulation of neurotransmitters, immune-inflammatory response, and even the microbiome. As discussed, the different microbial contents of various colors of maca may impart changes to the gut microbiome. The maca microbiome may be influenced by soil quality, environmental exposures, and even the inherent phytochemicals they contain. Further, with application to human health, it would be interesting to investigate how the high carbohydrate content of maca and its other nutrients could shape the microbial populations within the gut and even result in secondary metabolites of interest.

17.5. Gaps in the Literature on Maca

Even though maca has been used in traditional medicine for hundreds of years, there remain several outstanding issues to reconcile for its implementation in the present day for health conditions. For example, most clinical studies do not report various characteristics of

Nutrients 2024, 16, 530 36 of 46

maca that would be needed to make assessments regarding its use in therapeutic settings, such as color, standardizing its parts, noting size and weight, identifying the geographic location where it was cultivated, detailing the system of post-harvest handling, and any processing procedures, along with potentially exploring the maca microbiome and soil microbiome in which the maca grows.

Scientific research has generally advanced the understanding of maca phenotypes or distinct variations in color, phytochemicals, and even DNA. However, more current clinical studies are needed for further insight as many publications are more than a decade old. Up to seventeen colors have been identified; however, only three colors (black, red, yellow) have been researched extensively in animal studies, with black maca predominating in clinical trials (six publications) as a single phenotype and black, yellow, and red/purple as a combined formula (seven publications). Unfortunately, most studies do not state the exact colors of maca used (Table 7).

Each of these colors of maca has known phytochemicals for specific physiological functions (Table 8). Black maca is effective in modulating adrenal response and stamina, red maca affects hormone receptors, with favorable outcomes for prostate health, and yellow maca has demonstrated improvements in musculoskeletal markers and fertility. Still, most of these studies have been with animals and have not been conducted extensively with humans. Purple and gray maca have scant evidence, limited to their nutritional and phytochemical content.

Table 8. Summary of predominant maca phenotypes and functions, as described herein.

| Phenotype | Health Benefits |
|-----------|--|
| Black | Antidepressant Antioxidant Anti-inflammatory Blood glucose reduction Bone health Cognition Energy Libido enhancer Metabolic health Mitochondrial biogenesis Muscle health Photoprotection Physical fitness and endurance Prostate health Social deficits in Autistic Spectrum Disorders (ASD) Sperm production and motility Tolerance to high altitudes and environmental stress |
| Red | Antidepressant Anti-inflammatory Antioxidant Bone health Cognition Energy Libido enhancer Liver health Photoprotection Prostate health Skin healing Tolerance to high altitudes and environmental stress |
| Yellow | Antidepressant Antioxidant Cognition Fertility (in females) Muscle health Photoprotection Sperm production and motility |

Nutrients **2024**, 16, 530 37 of 46

Table 8. Cont.

| Phenotype | Health Benefits |
|--|--|
| Purple | AntioxidantBlood glucose reduction |
| Gray | None reported |
| Combination of colors: Maca-GO® | Bone health Endocrine modulation through the hypothalamic-pituitary axis Hormone (estrogen, progesterone) production in women Mineral status improvement Perimenopause and early postmenopausal symptom relief Menstrual symptom improvements |
| Combination of colors: MACAXS TM | Testosterone increase |

18. Summary

Maca has a long history and use as food and medicine in Peru, yet consumer interest has outpaced the extent of clinical research available. Overall, select maca phenotypes have preclinical data suggesting they would have merit in clinical conditions concerning reproductive health, hormone balance, menopausal symptoms, stress, endurance, bone health, brain health, metabolic health, prostate health, and even mood. More research is needed. Future studies should consider the complexity of maca: its color, the location of where it is grown, and the exact content of phytochemicals it contains, in addition to the form used, concentration, and dose, to help further deepen the scientific understanding of this food, herb, and medicine for applications in human health.

Author Contributions: Conceptualization, D.M.M. and K.R.; writing—original draft preparation, D.M.M.; graphics, D.M.M.; writing—review and editing, D.M.M., K.R., J.F., M.F., W.W. and H.O.M. All authors have read and agreed to the published version of the manuscript.

Funding: This review was financially supported by the Symphony Natural Health Institute and Symphony Natural Health, Inc., manufacturer of the maca dietary supplement product line for women's hormone health referred to as Femmenessence[®] and the product line for men's hormone health, Revolution Macalibrium[®].

Institutional Review Board Statement: Not applicable.

Informed Consent Statement: Not applicable. **Data Availability Statement:** Not applicable.

Acknowledgments: We appreciate the feedback on the manuscript provided by Tori Hudson, ND.

Conflicts of Interest: All authors are independent contractors of, or have a commercial interest in, Symphony Natural Health, a commercial entity that sells a maca dietary supplement for hormone health in the retail and health professional channels.

References

- 1. Meissner, H.O.; Mscisz, A.; Kedzia, B.; Pisulewski, P.; Piatkowska, E. Peruvian Maca: Two Scientific Names *Lepidium meyenii* Walpers and *Lepidium Peruvianum* Chacon—Are They Phytochemically-Synonymous? *Int. J. Biomed. Sci.* **2015**, *11*, 1–15. [CrossRef]
- 2. WFO. Genus *Lepidium* L. Available online: https://wfoplantlist.org/plant-list/taxon/wfo-4000021089-2023-06?page=1 (accessed on 24 November 2023).
- 3. Gonzales, G.F. Ethnobiology and Ethnopharmacology of *Lepidium meyenii* (Maca), a Plant from the Peruvian Highlands. *Evid. Based Complement. Altern. Med.* **2012**, 2012, 193496. [CrossRef] [PubMed]
- 4. Gonzales, G.F.; Villaorduña, L.; Gasco, M.; Rubio, J.; Gonzales, C. [Maca (*Lepidium meyenii* Walp.), a review of its biological properties]. *Rev. Peru. Med. Exp. Salud Publica* **2014**, *31*, 100–110. [CrossRef] [PubMed]
- 5. Gonzales, G.F.; Gonzales, C.; Gonzales-Castañeda, C. *Lepidium meyenii* (Maca): A plant from the highlands of Peru—From tradition to science. *Forsch. Komplementmed* **2009**, *16*, 373–380. [CrossRef] [PubMed]
- 6. Huarancca Reyes, T.; Esparza, E.; Crestani, G.; Limonchi, F.; Cruz, R.; Salinas, N.; Scartazza, A.; Guglielminetti, L.; Cosio, E. Physiological responses of maca (*Lepidium meyenii* Walp.) plants to U.V. radiation in its high-altitude mountain ecosystem. *Sci. Rep.* 2020, *10*, 2654. [CrossRef]

Nutrients 2024, 16, 530 38 of 46

7. Zhang, L.; Li, G.; Wang, S.; Yao, W.; Zhu, F. Physicochemical properties of maca starch. Food Chem. 2017, 218, 56–63. [CrossRef]

- 8. Beharry, S.; Heinrich, M. Is the hype around the reproductive health claims of maca (*Lepidium meyenii* Walp.) justified? *J. Ethnopharmacol.* **2018**, 211, 126–170. [CrossRef]
- 9. Sun, Y.; Dai, C.; Shi, S.; Zheng, Y.; Wei, W.; Cai, D. Composition analysis and antioxidant activity of essential oils, lipids and polysaccharides in different phenotypes of *Lepidium meyenii*. *J. Chromatogr. B Anal. Technol. Biomed. Life Sci.* **2018**, 1099, 25–33. [CrossRef]
- 10. Chen, L.; Li, J.; Fan, L. The Nutritional Composition of Maca in Hypocotyls (*Lepidium meyenii* Walp.) Cultivated in Different Regions of China. *J. Food Qual.* **2017**, 2017, 3749627. [CrossRef]
- 11. He, Y.; Sun, Q.; Zhang, X.; Bao, X.; Wang, Y.; Rasheed, M.; Guo, B. Authentication of the geographical origin of Maca (*Lepidium meyenii* Walp.) at different regional scales using the stable isotope ratio and mineral elemental fingerprints. *Food Chem.* **2020**, 311, 126058. [CrossRef]
- 12. Zhu, H.; Wang, R.; Hua, H.; Qian, H.; Du, P. Deciphering the potential role of Maca compounds prescription influencing gut microbiota in the management of exercise-induced fatigue by integrative genomic analysis. *Front. Nutr.* **2022**, *9*, 1004174. [CrossRef]
- 13. Smith, T. Maca Madness: Chinese Herb Smugglers Create Chaos in the Peruvian Andes Consequences for the market, consumers, and local farming communities. *HerbalGram* **2015**, *105*, 46–55.
- 14. ABC-AHP-NCNPR Botanical Adulterants Prevention Program Publishes Maca Root and Root Extract Bulletin. 2018. Available online: http://cms.herbalgram.org/press/2018/ABC_AHP_NCNPR_BAPP_Maca.html (accessed on 14 November 2023).
- 15. Brand, E. The Rise and Fall of Maca in China. *HerbalGram* **2016**, 111, 28–30.
- 16. Meissner, H.O.; Xu, L.; Wan, W.; Yi, F. Glucosinolates profiles in Maca phenotypes cultivated in Peru and China (*Lepidium peruvianum* syn. L. meyenii). *Phytochem. Lett.* **2019**, *31*, 208–216. [CrossRef]
- 17. Wang, Y.H.; Wang, Y.; McNeil, B.; Harvey, L.M. Maca: An Andean crop with multi-pharmacological functions. *Food Res. Int.* **2007**, 40, 783–792. [CrossRef]
- 18. Hooper, P.L.; Hooper, P.L.; Tytell, M.; Vígh, L. Xenohormesis: Health benefits from an eon of plant stress response evolution. *Cell Stress. Chaperones* **2010**, *15*, 761–770. [CrossRef]
- 19. Carvalho, F.V.; Ribeiro, P.R. Structural diversity, biosynthetic aspects, and LC-HRMS data compilation for the identification of bioactive compounds of *Lepidium meyenii*. Food Res. Int. **2019**, 125, 108615. [CrossRef]
- 20. Nieman, K.M.; Zhu, Y.; Tucker, M.; Koecher, K. The Role of Dietary Ingredients in Mental Energy—A Scoping Review of Randomized Controlled Trials. *J. Am. Nutr. Assoc.* **2024**, *43*, 167–182. [CrossRef]
- 21. National Library of Medicine. "Maca". PubMed. 2023. Available online: https://pubmed.ncbi.nlm.nih.gov/?term=maca&sort=date (accessed on 14 November 2023).
- 22. Fahoum, M.; Ross, K. An Integrative Approach for Improving and Managing Premenstrual Syndrome (PMS) and Premenstrual Dysphoric Disorder (PMDD): A Case Report. *Curr. Res. Cmpl Alt. Med.* **2023**, *7*, 211.
- 23. Ross, K. Improvements in Premenstrual Syndrome, Primary Dysmenorrhea, and Menorrhagia with Natural Therapies: A Case Report. *Curr. Res. Cmpl Alt. Med.* **2023**, *7*, 207.
- 24. Meissner, H.O.; Kapczynski, W.; Mscisz, A.; Lutomski, J. Use of gelatinized maca (*Lepidium peruvianum*) in early postmenopausal women. *Int. J. Biomed. Sci.* **2005**, *1*, 33–45. [CrossRef] [PubMed]
- Meissner, H.O.; Mscisz, A.; Reich-Bilinska, H.; Kapczynski, W.; Mrozikiewicz, P.; Bobkiewicz-Kozlowska, T.; Kedzia, B.; Lowicka, A.; Barchia, I. Hormone-Balancing Effect of Pre-Gelatinized Organic Maca (*Lepidium peruvianum* Chacon): (II) Physiological and Symptomatic Responses of Early-Postmenopausal Women to Standardized doses of Maca in Double Blind, Randomized, Placebo-Controlled, Multi-Centre Clinical Study. *Int. J. Biomed. Sci.* 2006, 2, 360–374. [PubMed]
- 26. Meissner, H.O.; Mscisz, A.; Reich-Bilinska, H.; Mrozikiewicz, P.; Bobkiewicz-Kozlowska, T.; Kedzia, B.; Lowicka, A.; Barchia, I. Hormone-Balancing Effect of Pre-Gelatinized Organic Maca (*Lepidium peruvianum* Chacon): (III) Clinical responses of early-postmenopausal women to Maca in double blind, randomized, Placebo-controlled, crossover configuration, outpatient study. *Int. J. Biomed. Sci.* 2006, 2, 375–394. [CrossRef]
- 27. Meissner, H.O.; Reich-Bilinska, H.; Mscisz, A.; Kedzia, B. Therapeutic Effects of Pre-Gelatinized Maca (*Lepidium peruvianum* Chacon) used as a Non-Hormonal Alternative to HRT in Perimenopausal Women—Clinical Pilot Study. *Int. J. Biomed. Sci.* **2006**, 2, 143–159. [CrossRef] [PubMed]
- 28. Zhang, Y.; Yu, L.; Ao, M.; Jin, W. Effect of ethanol extract of *Lepidium meyenii* Walp. on osteoporosis in ovariectomized rat. *J. Ethnopharmacol.* **2006**, 105, 274–279. [CrossRef] [PubMed]
- 29. Gasco, M.; Aguilar, J.; Gonzales, G.F. Effect of chronic treatment with three varieties of *Lepidium meyenii* (Maca) on reproductive parameters and DNA quantification in adult male rats. *Andrologia* **2007**, *39*, 151–158. [CrossRef]
- 30. Gonzales, C.; Rubio, J.; Gasco, M.; Nieto, J.; Yucra, S.; Gonzales, G.F. Effect of short-term and long-term treatments with three ecotypes of *Lepidium meyenii* (MACA) on spermatogenesis in rats. *J. Ethnopharmacol.* **2006**, 103, 448–454. [CrossRef]
- 31. Gonzales, G.F.; Cordova, A.; Gonzales, C.; Chung, A.; Vega, K.; Villena, A. *Lepidium meyenii* (Maca) improved semen parameters in adult men. *Asian J. Androl.* **2001**, *3*, 301–303.
- 32. Gonzales, G.F.; Gonzales-Castañeda, C.; Gasco, M. A mixture of extracts from Peruvian plants (black maca and yacon) improves sperm count and reduced glycemia in mice with streptozotocin-induced diabetes. *Toxicol. Mech. Methods* **2013**, 23, 509–518. [CrossRef]

Nutrients 2024, 16, 530 39 of 46

33. Gonzales, G.F.; Nieto, J.; Rubio, J.; Gasco, M. Effect of Black maca (*Lepidium meyenii*) on one spermatogenic cycle in rats. *Andrologia* **2006**, *38*, 166–172. [CrossRef]

- 34. Inoue, N.; Farfan, C.; Gonzales, G.F. Effect of butanolic fraction of yellow and black maca (*Lepidium meyenii*) on the sperm count of adult mice. *Andrologia* **2016**, *48*, 915–921. [CrossRef]
- 35. Lee, H.W.; Lee, M.S.; Qu, F.; Lee, J.W.; Kim, E. Maca (*Lepidium meyenii* Walp.) on semen quality parameters: A systematic review and meta-analysis. *Front. Pharmacol.* **2022**, *13*, 934740. [CrossRef]
- 36. Roberto, O.Y.-J.; Ivan, M.Q.-D.; Daniel, A.-A.; Kelly, S.-M.; Albert, V.-G.; Jazminy, M.-G.; Ronald, Y.-M.; Edmundo, A.V.-C.; Rafael, J.-A.; Pedro Buc, C.; et al. Antidepressant-Like Behavioral and Spatial Memory Effects in Peruvian Red Maca (*Lepidium meyenii*)-Treated Rats. *Pharmacogn. J.* **2021**, *13*, 81–88.
- 37. Rubio, J.; Qiong, W.; Liu, X.; Jiang, Z.; Dang, H.; Chen, S.L.; Gonzales, G.F. Aqueous Extract of Black Maca (*Lepidium meyenii*) on Memory Impairment Induced by Ovariectomy in Mice. *Evid. Based Complement. Altern. Med.* **2011**, 2011, 253958. [CrossRef] [PubMed]
- 38. Rubio, J.; Yucra, S.; Gasco, M.; Gonzales, G.F. Dose-response effect of black maca (*Lepidium meyenii*) in mice with memory impairment induced by ethanol. *Toxicol. Meth. Methods* **2011**, *21*, 628–634. [CrossRef]
- 39. Tarabasz, D.; Szczeblewski, P.; Laskowski, T.; Płaziński, W.; Baranowska-Wójcik, E.; Szwajgier, D.; Kukula-Koch, W.; Meissner, H.O. The Distribution of Glucosinolates in Different Phenotypes of *Lepidium peruvianum* and Their Role as Acetyl- and Butyrylcholinesterase Inhibitors—In Silico and In Vitro Studies. *Int. J. Mol. Sci.* 2022, 23, 4858. [CrossRef] [PubMed]
- Dording, C.M.; Schettler, P.J.; Dalton, E.D.; Parkin, S.R.; Walker, R.S.W.; Fehling, K.B.; Fava, M.; Mischoulon, D. A Double-Blind Placebo-Controlled Trial of Maca Root as Treatment for Antidepressant-Induced Sexual Dysfunction in Women. *Evid. Based Complement. Altern. Med.* 2015, 2015, 949036. [CrossRef] [PubMed]
- 41. Gasco, M.; Villegas, L.; Yucra, S.; Rubio, J.; Gonzales, G.F. Dose-response effect of Red Maca (*Lepidium meyenii*) on benign prostatic hyperplasia induced by testosterone enanthate. *Phytomedicine* **2007**, *14*, 460–464. [CrossRef] [PubMed]
- 42. Gonzales, C.; Leiva-Revilla, J.; Rubio, J.; Gasco, M.; Gonzales, G.F. Effect of red maca (*Lepidium meyenii*) on prostate zinc levels in rats with testosterone-induced prostatic hyperplasia. *Andrologia* **2012**, *44* (Suppl. S1), 362–369. [CrossRef] [PubMed]
- 43. Gonzales, G.F.; Gasco, M.; Malheiros-Pereira, A.; Gonzales-Castañeda, C. Antagonistic effect of Lepidium meyenii (*red maca*) on prostatic hyperplasia in adult mice. *Andrologia* **2008**, *40*, 179–185. [CrossRef] [PubMed]
- 44. Gonzales, G.F.; Miranda, S.; Nieto, J.; Fernández, G.; Yucra, S.; Rubio, J.; Yi, P.; Gasco, M. Red maca (*Lepidium meyenii*) reduced prostate size in rats. *Reprod. Biol. Endocrinol.* **2005**, *3*, 5. [CrossRef]
- 45. Gonzales, G.F.; Vasquez, V.; Rodriguez, D.; Maldonado, C.; Mormontoy, J.; Portella, J.; Pajuelo, M.; Villegas, L.; Gasco, M. Effect of two different extracts of red maca in male rats with testosterone-induced prostatic hyperplasia. *Asian J. Androl.* **2007**, *9*, 245–251. [CrossRef]
- 46. Shin, D.; Jeon, S.H.; Piao, J.; Park, H.J.; Tian, W.J.; Moon, D.G.; Ahn, S.T.; Jeon, K.H.; Zhu, G.Q.; Park, I.; et al. Efficacy and Safety of Maca (*Lepidium meyenii*) in Patients with Symptoms of Late-Onset Hypogonadism: A Randomized, Double-Blind, Placebo-Controlled Clinical Trial. *World J. Mens. Health* 2023, 41, 692–700. [CrossRef] [PubMed]
- 47. Liu, T.; Peng, Z.; Lai, W.; Shao, Y.; Gao, Q.; He, M.; Zhou, W.; Guo, L.; Kang, J.; Jin, X.; et al. The Efficient Synthesis and Anti-Fatigue Activity Evaluation of Macamides: The Unique Bioactive Compounds in Maca. *Molecules* 2023, 28, 3943. [CrossRef] [PubMed]
- 48. Orhan, C.; Gencoglu, H.; Tuzcu, M.; Sahin, N.; Ojalvo, S.P.; Sylla, S.; Komorowski, J.R.; Sahin, K. Maca could improve endurance capacity possibly by increasing mitochondrial biogenesis pathways and antioxidant response in exercised rats. *J. Food Biochem.* **2022**, 46, e14159. [CrossRef] [PubMed]
- 49. Stone, M.; Ibarra, A.; Roller, M.; Zangara, A.; Stevenson, E. A pilot investigation into the effect of maca supplementation on physical activity and sexual desire in sportsmen. *J. Ethnopharmacol.* **2009**, *126*, 574–576. [CrossRef] [PubMed]
- 50. Gonzales, G.F.; Córdova, A.; Vega, K.; Chung, A.; Villena, A.; Góñez, C.; Castillo, S. Effect of *Lepidium meyenii* (MACA) on sexual desire and its absent relationship with serum testosterone levels in adult healthy men. *Andrologia* **2002**, *34*, 367–372. [CrossRef] [PubMed]
- 51. Vásquez-Velásquez, C.; Gasco, M.; Fano-Sizgorich, D.; Gonzales, G.F. Inflammatory pathway employed by Red Maca to treat induced benign prostatic hyperplasia in rats. *Andrologia* **2020**, *52*, e13516. [CrossRef] [PubMed]
- 52. Meissner, H.; (National Institute of Complementary Medicine, Health Research Institute, Western Sydney University, Westmead-Sydney, NSW 2145, Australia). Personal communication, 2023.
- 53. Concerto, C.; Rodolico, A.; Meo, V.; Chiappetta, D.; Bonelli, M.; Mineo, L.; Saitta, G.; Stuto, S.; Signorelli, M.S.; Petralia, A.; et al. A Systematic Review on the Effect of Nutraceuticals on Antidepressant-Induced Sexual Dysfunctions: From Basic Principles to Clinical Applications. *Curr. Issues Mol. Biol.* **2022**, *44*, 3335–3350. [CrossRef] [PubMed]
- 54. Dording, C.M.; Fisher, L.; Papakostas, G.; Farabaugh, A.; Sonawalla, S.; Fava, M.; Mischoulon, D. A double-blind, randomized, pilot dose-finding study of maca root (*L. meyenii*) for the management of SSRI-induced sexual dysfunction. *CNS Neurosci. Ther.* **2008**, *14*, 182–191. [CrossRef]
- 55. Al Saffar, H.; Xu, J.; O'Brien, J.S.; Kelly, B.D.; Murphy, D.G.; Lawrentschuk, N. US Food and Drug Administration Warning Regarding Finasteride and Suicidal Ideation: What Should Urologists Know? *Eur. Urol. Open Sci.* 2023, 52, 4–6. [CrossRef]
- 56. Gupta, M.A.; Vujcic, B.; Gupta, A.K. Finasteride Use Is Associated with Higher Odds of Obstructive Sleep Apnea: Results from the US Food and Drug Administration Adverse Events Reporting System. *Skinmed* **2020**, *18*, 146–150.

Nutrients **2024**, 16, 530 40 of 46

- 57. Zito, P.M.; Bistas, K.G.; Syed, K. Finasteride. In StatPearls; StatPearls Publishing: Treasure Island, FL, USA, 2023.
- 58. Stute, P.; Marsden, J.; Salih, N.; Cagnacci, A. Reappraising 21 years of the W.H.I study: Putting the findings in context for clinical practice. *Maturitas* **2023**, 174, 8–13. [CrossRef] [PubMed]
- 59. Friedman, J.; Sheeder, J.; Lazorwitz, A.; Polotsky, A.J. Herbal supplement use among reproductive-aged women in an academic infertility practice. *F S Rep.* **2023**, *4*, 104–111. [CrossRef]
- 60. Todorova, V.; Ivanov, K.; Ivanova, S. Comparison between the Biological Active Compounds in Plants with Adaptogenic Properties (*Rhaponticum carthamoides*, *Lepidium meyenii*, *Eleutherococcus senticosus* and *Panax ginseng*). *Plants* **2021**, 11, 64. [CrossRef]
- 61. Amazon. "Maca". Available online: https://www.amazon.com/s?k=maca&i=hpc&rh=n%3A3760901%2Cn%3A2367562 1011&dc&ds=v1%3A7%2BQFEEDfNtXrSoD6O3X1lQjzbxdkGIR086ThGbSvmww&crid=CTXWJJT287C2&qid=1698777909 &sprefix=maca%2Caps%2C152&ref=sr_ex_n_1 (accessed on 14 November 2023).
- 62. Xu, Q.; Monagas, M.J.; Kassymbek, Z.K.; Belsky, J.L. Controlling the quality of maca (*Lepidium meyenii*) dietary supplements: Development of compendial procedures for the determination of intact glucosinolates in maca root powder products. *J. Pharm. Biomed. Anal.* 2021, 199, 114063. [CrossRef] [PubMed]
- 63. The Maca Team. Available online: https://www.themacateam.com/ (accessed on 24 November 2023).
- 64. Anthony's Goods. Available online: https://anthonysgoods.com/ (accessed on 24 November 2023).
- 65. Clément, C.; Diaz Grados, D.A.; Avula, B.; Khan, I.A.; Mayer, A.C.; Ponce Aguirre, D.D.; Manrique, I.; Kreuzer, M. Influence of colour type and previous cultivation on secondary metabolites in hypocotyls and leaves of maca (*Lepidium meyenii* Walp.). *J. Sci. Food Agric.* 2010, 90, 861–869. [CrossRef]
- 66. Chain, F.E.; Grau, A.; Martins, J.C.; Catalan, C.A. Macamides from wild 'Maca', *Lepidium meyenii* Walp. (*Brassicaceae*). *Phytochem. Lett.* **2014**, *8*, 145–148. [CrossRef]
- 67. Meissner, H.O.; Mscisz, A.; Piatkowska, E.; Baraniak, M.; Mielcarek, S.; Kedzia, B.; Holderna-Kedzia, E.; Pisulewski, P. Peruvian Maca (*Lepidium peruvianum*): (II) Phytochemical Profiles of Four Prime Maca Phenotypes Grown in Two Geographically-Distant Locations. *Int. J. Biomed. Sci.* **2016**, 12, 9–24. [CrossRef]
- 68. Geng, P.; Sun, J.; Chen, P.; Brand, E.; Frame, J.; Meissner, H.; Stewart, J.; Gafner, S.; Clark, S.; Miller, J.; et al. Characterization of Maca (*Lepidium meyenii/Lepidium peruvianum*) Using a Mass Spectral Fingerprinting, Metabolomic Analysis, and Genetic Sequencing Approach. *Planta Med.* 2020, 86, 674–685. [CrossRef]
- 69. Maca Root. USP-NF/PF Abstract 2023. Available online: https://doi.usp.org/USPNF/USPNF_M4469_10101_01.html (accessed on 6 November 2023).
- 70. Li, J.; Chen, L.; Li, J.; Duan, Z.; Zhu, S.; Fan, L. The Composition Analysis of Maca (*Lepidium meyenii* Walp.) from Xinjiang and Its Antifatigue Activity. *J. Food Qual.* **2017**, 2017, 2904951. [CrossRef]
- 71. Long-Bo, Z.; Qing-Xiu, H.; Li, Z.; Jian, Y.; Min, C.; Li-Ping, K.; Lu-Qi, H. [Quality evaluation method of *Lepidium meyenii* using UPLC-UV-Q-TOF-MS]. *Zhongguo Zhong Yao Za Zhi* **2020**, 45, 4957–4963.
- 72. Meissner, H.O.; Mscisz, A.; Baraniak, M.; Piatkowska, E.; Pisulewski, P.; Mrozikiewicz, M.; Bobkiewicz-Kozlowska, T. Peruvian Maca (*Lepidium peruvianum*)—III: The Effects of Cultivation Altitude on Phytochemical and Genetic Differences in the Four Prime Maca Phenotypes. *Int. J. Biomed. Sci.* **2017**, *13*, 58–73. [CrossRef]
- 73. Zhao, J.; Avula, B.; Chan, M.; Clément, C.; Kreuzer, M.; Khan, I.A. Metabolomic differentiation of maca (*Lepidium meyenii*) accessions cultivated under different conditions using N.M.R and chemometric analysis. *Planta Med.* **2012**, *78*, 90–101. [CrossRef]
- 74. Chen, S.-X.; Li, K.-K.; Pubu, D.; Jiang, S.-P.; Chen, B.; Chen, L.-R.; Yang, Z.; Ma, C.; Gong, X.-J. Optimization of Ultrasound-Assisted Extraction, HPLC and UHPLC-ESI-Q-TOF-MS/MS Analysis of Main Macamides and Macaenes from Maca (Cultivars of Lepidium meyenii Walp.). Molecules 2017, 22, 2196. [CrossRef]
- 75. Li, A.; Duan, S.; Dang, Y.; Zhang, X.; Xia, K.; Liu, S.; Han, X.; Wen, J.; Li, Z.; Wang, X.; et al. Origin identification of Chinese Maca using electronic nose coupled with GC-MS. *Sci. Rep.* **2019**, *9*, 12216. [CrossRef]
- 76. Hermann, M.; Heller, J. (Eds.) Andean Roots and Tubers: Ahipa, Arracacha, Maca and Yacon. Promoting the Conservation and Use of Underutilized and Neglected Crops. 21; Institute of Plant Genetics and Crop Plant Research, Gatersleben/International Plant Genetic Resources Institute: Rome, Italy, 1997.
- 77. Chen, W.; Modi, D.; Picot, A. Soil and Phytomicrobiome for Plant Disease Suppression and Management under Climate Change: A Review. *Plants* **2023**, *12*, 2736. [CrossRef]
- 78. Ortiz, O. Evolution of agricultural extension and information dissemination in Peru: An historical perspective focusing on potato-related pest control. *Agric. Hum. Values* **2006**, 23, 477–489. [CrossRef]
- 79. Orellana Mendoza, E.; Cuadrado, W.; Yallico, L.; Zárate, R.; Quispe-Melgar, H.R.; Limaymanta, C.H.; Sarapura, V.; Bao-Cóndor, D. Heavy metals in soils and edible tissues of *Lepidium meyenii* (maca) and health risk assessment in areas influenced by mining activity in the Central region of Peru. *Toxicol. Rep.* **2021**, *8*, 1461–1470. [CrossRef] [PubMed]
- 80. Bodenlos, A.J.; Straczek, J.A. *Base-Metal Deposits of the Cordillera Negra Departamento de Ancash, Peru*; US Government Printing Office: Washington, DC, USA, 1957; pp. 1–175.
- 81. Zhang, J.; Wang, H.M.; Zhao, Y.L.; Zuo, Z.T.; Wang, Y.Z.; Jin, H. Comparison of Mineral Element Content in a Functional Food Maca (*Lepidium meyenii* Walp.) from Asia and South America. *J. Anal. Methods Chem.* **2015**, 2015, 530541. [CrossRef] [PubMed]
- 82. Shang, R.G.; Yang, P.; Wang, B.Y.; Zhao, Z.L. Transcriptome analysis of maca (*Lepidium meyenii*) root at different developmental stages. *Appl. Plant Sci.* **2018**, *6*, e012062018. [CrossRef]

Nutrients 2024, 16, 530 41 of 46

83. Wang, S.; Zhu, F. Chemical composition and health effects of maca (*Lepidium meyenii*). Food Chem. **2019**, 288, 422–443. [CrossRef] [PubMed]

- 84. Petruzzello, M. Maca. Available online: https://www.britannica.com/plant/maca (accessed on 14 November 2023).
- 85. Zhao, X.; Zhang, Y.; Long, T.; Wang, S.; Yang, J. Regulation Mechanism of Plant Pigments Biosynthesis: Anthocyanins, Carotenoids, and Betalains. *Metabolites* **2022**, *12*, 871. [CrossRef] [PubMed]
- 86. van Het Hof, K.H.; West, C.E.; Weststrate, J.A.; Hautvast, J.G. Dietary factors that affect the bioavailability of carotenoids. *J. Nutr.* **2000**, *130*, 503–506. [CrossRef] [PubMed]
- 87. Meissner, H.O.; Kedzia, B.; Mrozikiewicz, P.M.; Mscisz, A. Short and long-term physiological responses of male and female rats to two dietary levels of pre-gelatinized maca (*lepidium peruvianum chacon*). *Int. J. Biomed. Sci.* **2006**, *2*, 13–28. [PubMed]
- 88. Korompokis, K.; Verbeke, K.; Delcour, J.A. Structural factors governing starch digestion and glycemic responses and how they can be modified by enzymatic approaches: A review and a guide. *Compr. Rev. Food Sci. Food Saf.* **2021**, *20*, 5965–5991. [CrossRef] [PubMed]
- 89. Peng, Z.; Yi, J.; Liu, X. A Low-FODMAP Diet Provides Benefits for Functional Gastrointestinal Symptoms but Not for Improving Stool Consistency and Mucosal Inflammation in IBD: A Systematic Review and Meta-Analysis. *Nutrients* **2022**, *14*, 2072. [CrossRef] [PubMed]
- 90. Bajaj, J.K.; Salwan, P.; Salwan, S. Various Possible Toxicants Involved in Thyroid Dysfunction: A Review. *J. Clin. Diagn. Res.* **2016**, 10, Fe01–Fe03. [CrossRef] [PubMed]
- 91. Petroski, W.; Minich, D.M. Is There Such a Thing as "Anti-Nutrients"? A Narrative Review of Perceived Problematic Plant Compounds. *Nutrients* **2020**, 12, 2929. [CrossRef]
- 92. Chang, Q.; Zheng, B.; Zhang, Y.; Zeng, H. A comprehensive review of the factors influencing the formation of retrograded starch. *Int. J. Biol. Macromol.* **2021**, *186*, 163–173. [CrossRef]
- 93. Okunade, O.A.; Ghawi, S.K.; Methven, L.; Niranjan, K. Thermal and pressure stability of myrosinase enzymes from black mustard (*Brassica nigra* L. *W.D.J. Koch.* var. *nigra*), brown mustard (*Brassica juncea* L. *Czern.* var. *juncea*) and yellow mustard (*Sinapsis alba* L. subsp. *maire*) seeds. *Food Chem.* **2015**, *187*, 485–490. [CrossRef] [PubMed]
- 94. Esparza, E.; Yi, W.; Limonchi, F.; Cosio, E.G. Glucosinolate catabolism during postharvest drying determines the ratio of bioactive macamides to deaminated benzenoids in *Lepidium meyenii* (maca) root flour. *Phytochemistry* **2020**, *179*, 112502. [CrossRef] [PubMed]
- 95. Yan, S.; Wei, J.; Chen, R. Evaluation of the Biological Activity of Glucosinolates and Their Enzymolysis Products Obtained from *Lepidium meyenii* Walp. (Maca). *Int. J. Mol. Sci.* **2022**, 23, 14756. [CrossRef] [PubMed]
- 96. Esparza, E.; Hadzich, A.; Kofer, W.; Mithöfer, A.; Cosio, E.G. Bioactive maca (*Lepidium meyenii*) alkamides are a result of traditional Andean postharvest drying practices. *Phytochemistry* **2015**, *116*, 138–148. [CrossRef] [PubMed]
- 97. Gonzales, G.F.; Gasco, M.; Lozada-Requena, I. Role of maca (*Lepidium meyenii*) consumption on serum interleukin-6 levels and health status in populations living in the Peruvian Central Andes over 4000 m of altitude. *Plant Foods Hum. Nutr.* **2013**, *68*, 347–351. [CrossRef] [PubMed]
- 98. Cao, F.; Zhang, H.; Yan, Y.; Chang, Y.; Ma, J. Extraction of polysaccharides from Maca enhances the treatment effect of 5-FU by regulating CD4(+)T cells. *Heliyon* **2023**, *9*, e16495. [CrossRef] [PubMed]
- 99. Fei, W.T.; Yue, N.; Li, A.M.; Yu, S.H.; Zhao, D.P.; Zhu, Y.L.; Wang, C.; Zhang, J.J.; Wang, L.Y. Immunomodulatory Effects of *Lepidium meyenii* Walp. Polysaccharides on an Immunosuppression Model Induced by Cyclophosphamide. *J. Immunol. Res.* 2022, 2022, 1210890. [CrossRef]
- 100. da Silva Leitão Peres, N.; Cabrera Parra Bortoluzzi, L.; Medeiros Marques, L.L.; Formigoni, M.; Fuchs, R.H.B.; Droval, A.A.; Reitz Cardoso, F.A. Medicinal effects of Peruvian maca (*Lepidium meyenii*): A review. *Food Funct.* **2020**, *11*, 83–92. [CrossRef]
- 101. Huang, Y.J.; Peng, X.R.; Qiu, M.H. Progress on the Chemical Constituents Derived from Glucosinolates in Maca (*Lepidium meyenii*). *Nat. Prod. Bioprospect* **2018**, *8*, 405–412. [CrossRef]
- Chen, Q.; Li, M.; Wang, C.; Li, Z.; Xu, J.; Zheng, Q.; Liu, P.; Zhou, H. Combining Targeted Metabolites Analysis and Transcriptomics to Reveal Chemical Composition Difference and Underlying Transcriptional Regulation in Maca (*Lepidium Meyenii* Walp.) Ecotypes. *Genes* 2018, 9, 335. [CrossRef]
- 103. Meissner, H.O.; Mscisz, A.; Mrozikiewicz, M.; Baraniak, M.; Mielcarek, S.; Kedzia, B.; Piatkowska, E.; Jólkowska, J.; Pisulewski, P. Peruvian Maca (*Lepidium peruvianum*): (I) Phytochemical and Genetic Differences in Three Maca Phenotypes. *Int. J. Biomed. Sci.* **2015**, *11*, 131–145. [CrossRef] [PubMed]
- 104. Zhou, Y.; Li, P.; Brantner, A.; Wang, H.; Shu, X.; Yang, J.; Si, N.; Han, L.; Zhao, H.; Bian, B. Chemical profiling analysis of Maca using UHPLC-ESI-Orbitrap MS coupled with UHPLC-ESI-QqQ MS and the neuroprotective study on its active ingredients. *Sci. Rep.* 2017, 7, 44660. [CrossRef] [PubMed]
- 105. National Center for Biotechnology Information. PubChem Compound Summary for CID 656498, [(2S,3R,4S,5S,6R)-3,4,5-trihydroxy-6-(hydroxymethyl)oxan-2-yl] 2-phenyl-N-sulfooxyethanimidothioate. Available online: https://pubchem.ncbi.nlm.nih.gov/compound/Glucotropaeolin. (accessed on 24 November 2023).
- 106. National Center for Biotechnology Information. PubChem Compound Summary for CID 222284, Beta-Sitosterol. Available online: https://pubchem.ncbi.nlm.nih.gov/compound/Beta-Sitosterol. (accessed on 24 November 2023).
- 107. National Center for Biotechnology Information. PubChem Compound Summary for CID 404702, Lepidiline A. Available online: https://pubchem.ncbi.nlm.nih.gov/compound/Lepidiline-A (accessed on 24 November 2023).

Nutrients 2024, 16, 530 42 of 46

108. National Center for Biotechnology Information. PubChem Compound Summary for CID 1274030, 2-Thiohydantoin. Available online: https://pubchem.ncbi.nlm.nih.gov/compound/2-Thiohydantoin (accessed on 24 November 2023).

- 109. National Center for Biotechnology Information. PubChem Compound Summary for CID 11198769, Macamide 1. Available online: https://pubchem.ncbi.nlm.nih.gov/compound/Macamide-1. (accessed on 24 November 2023).
- 110. National Center for Biotechnology Information. PubChem Compound Summary for CID 90478988, Macaene. Available online: https://pubchem.ncbi.nlm.nih.gov/compound/Macaene (accessed on 24 November 2023).
- 111. Bhat, R. Chapter 12—Glucosinolates. In *Nutraceuticals and Health Care*; Kour, J., Nayik, G.A., Eds.; Academic Press: Cambridge, MA, USA, 2022; pp. 233–243.
- 112. Perez, C.J.; Conceição, R.S.; Ifa, D.R. Chemical profiling and separation of bioactive secondary metabolites in Maca (*Lepidium peruvianum*) by normal and reverse phase thin layer chromatography coupled to desorption electrospray ionization-mass spectrometry. *J. Mass. Spectrom.* **2021**, *56*, e4690. [CrossRef]
- 113. Fahey, J.W.; Zalcmann, A.T.; Talalay, P. The chemical diversity and distribution of glucosinolates and isothiocyanates among plants. *Phytochemistry* **2001**, *56*, 5–51. [CrossRef] [PubMed]
- 114. Minich, D.M.; Bland, J.S. A review of the clinical efficacy and safety of cruciferous vegetable phytochemicals. *Nutr. Rev.* **2007**, *65 Pt* 1, 259–267. [CrossRef]
- 115. Higdon, J.V.; Delage, B.; Williams, D.E.; Dashwood, R.H. Cruciferous vegetables and human cancer risk: Epidemiologic evidence and mechanistic basis. *Pharmacol. Res.* **2007**, *55*, 224–236. [CrossRef]
- 116. Na, G.; He, C.; Zhang, S.; Tian, S.; Bao, Y.; Shan, Y. Dietary Isothiocyanates: Novel Insights into the Potential for Cancer Prevention and Therapy. *Int. J. Mol. Sci.* **2023**, 24, 1962. [CrossRef]
- 117. Connolly, E.L.; Sim, M.; Travica, N.; Marx, W.; Beasy, G.; Lynch, G.S.; Bondonno, C.P.; Lewis, J.R.; Hodgson, J.M.; Blekkenhorst, L.C. Glucosinolates From Cruciferous Vegetables and Their Potential Role in Chronic Disease: Investigating the Preclinical and Clinical Evidence. *Front. Pharmacol.* 2021, 12, 767975. [CrossRef]
- 118. Li, G.A.U.; Quiros, C.F. Glucosinolate contents in maca (*Lepidium peruvianum* Chacon) seeds, sprouts, mature plants and several derived commercial products. *Econ. Bot.* **2001**, *55*, 255–262. [CrossRef]
- 119. Williams, D.E. Indoles Derived From Glucobrassicin: Cancer Chemoprevention by Indole-3-Carbinol and 3,3'-Diindolylmethane. *Front. Nutr.* **2021**, *8*, 734334. [CrossRef]
- 120. Piacente, S.; Carbone, V.; Plaza, A.; Zampelli, A.; Pizza, C. Investigation of the tuber constituents of maca (*Lepidium meyenii* Walp.). *J. Agric. Food Chem.* **2002**, *50*, 5621–5625. [CrossRef] [PubMed]
- 121. Cui, B.; Zheng, B.L.; He, K.; Zheng, Q.Y. Imidazole alkaloids from *Lepidium meyenii*. J. Nat. Prod. 2003, 66, 1101–1103. [CrossRef] [PubMed]
- 122. Mlostoń, G.; Kowalczyk, M.; Celeda, M.; Gach-Janczak, K.; Janecka, A.; Jasiński, M. Synthesis and Cytotoxic Activity of Lepidilines A-D: Comparison with Some 4,5-Diphenyl Analogues and Related Imidazole-2-thiones. *J. Nat. Prod.* **2021**, *84*, 3071–3079. [CrossRef] [PubMed]
- 123. Purnomo, K.A.; Korinek, M.; Tsai, Y.H.; Hu, H.C.; Wang, Y.H.; Backlund, A.; Hwang, T.L.; Chen, B.H.; Wang, S.W.; Wu, C.C.; et al. Decoding Multiple Biofunctions of Maca on Its Anti-allergic, Anti-inflammatory, Anti-thrombotic, and Pro-angiogenic Activities. *J. Agric. Food Chem.* 2021, 69, 11856–11866. [CrossRef] [PubMed]
- 124. Mlostoń, G.; Kowalczyk, M.; Celeda, M.; Jasiński, M.; Denel-Bobrowska, M.; Olejniczak, A.B. Fluorinated Analogues of Lepidilines A and C: Synthesis and Screening of Their Anticancer and Antiviral Activity. *Molecules* 2022, 27, 3524. [CrossRef]
- 125. Xia, C.; Deng, J.; Chen, J.; Zhu, Y.; Song, Y.; Zhang, Y.; Li, H.; Lin, C. Simultaneous determination of macaenes and macamides in maca using an HPLC method and analysis using a chemometric method (HCA) to distinguish maca origin. *Rev. Bras. Farmacogn.* **2019**, *29*, 702–709. [CrossRef]
- 126. Zheng, B.L.; He, K.; Kim, C.H.; Rogers, L.; Shao, Y.; Huang, Z.Y.; Lu, Y.; Yan, S.J.; Qien, L.C.; Zheng, Q.Y. Effect of a lipidic extract from *Lepidium meyenii* on sexual behavior in mice and rats. *Urology* **2000**, *55*, 598–602. [CrossRef]
- 127. Zhu, H.; Wang, R.; Hua, H.; Cheng, Y.; Guo, Y.; Qian, H.; Du, P. The macamide relieves fatigue by acting as inhibitor of inflammatory response in exercising mice: From central to peripheral. *Eur. J. Pharmacol.* 2022, 917, 174758. [CrossRef]
- 128. Hahn, D.; Lee, T.; Lee, S.; Bae, J.-S.; Na, M.; Kim, M. Discovery and Quantitative Analysis of Nuclear Factor Erythroid 2-Related Factor (Nrf2) Activators in Maca (*Lepidium meyenii*) Using the Synthetic Macamides. *Curr. Dev. Nutr.* **2020**, *4*, nzaa045_034. [CrossRef]
- 129. Zhou, Y.; Zhu, L.; Li, H.; Xie, W.; Liu, J.; Zhang, Y.; Li, Y.; Wang, C. In vivo and in vitro neuroprotective effects of maca polysaccharide. *Front. Biosci.* **2022**, 27, 8. [CrossRef]
- 130. Zhang, K.Y.; Li, C.N.; Zhang, N.X.; Gao, X.C.; Shen, J.M.; Cheng, D.D.; Wang, Y.L.; Zhang, H.; Lv, J.W.; Sun, J.M. UPLC-QE-Orbitrap-Based Cell Metabolomics and Network Pharmacology to Reveal the Mechanism of N-Benzylhexadecanamide Isolated from Maca (*Lepidium meyenii* Walp.) against Testicular Dysfunction. *Molecules* 2023, 28, 4064. [CrossRef]
- 131. Zhou, Y.; Wang, H.; Guo, F.; Si, N.; Brantner, A.; Yang, J.; Han, L.; Wei, X.; Zhao, H.; Bian, B. Integrated Proteomics and Lipidomics Investigation of the Mechanism Underlying the Neuroprotective Effect of N-benzylhexadecanamide. *Molecules* 2018, 23, 2929. [CrossRef] [PubMed]
- 132. Gonzales-Arimborgo, C.; Yupanqui, I.; Montero, E.; Alarcón-Yaquetto, D.E.; Zevallos-Concha, A.; Caballero, L.; Gasco, M.; Zhao, J.; Khan, I.A.; Gonzales, G.F. Acceptability, Safety, and Efficacy of Oral Administration of Extracts of Black or Red Maca

Nutrients 2024, 16, 530 43 of 46

- (Lepidium meyenii) in Adult Human Subjects: A Randomized, Double-Blind, Placebo-Controlled Study. Pharmaceuticals 2016, 9, 49. [CrossRef] [PubMed]
- 133. Hajdu, Z.; Nicolussi, S.; Rau, M.; Lorántfy, L.; Forgo, P.; Hohmann, J.; Csupor, D.; Gertsch, J. Identification of endocannabinoid system-modulating N-alkylamides from *Heliopsis helianthoides* var. *scabra* and *Lepidium meyenii*. *J. Nat. Prod.* **2014**, 77, 1663–1669. [CrossRef] [PubMed]
- 134. Trautwein, E.A.; Vermeer, M.A.; Hiemstra, H.; Ras, R.T. LDL-Cholesterol Lowering of Plant Sterols and Stanols-Which Factors Influence Their Efficacy? *Nutrients* **2018**, *10*, 1262. [CrossRef] [PubMed]
- 135. Chacon, G. "Maca" Millenarian Peruvian Food Plant with Highly Nutritional and Medicinal Properties, 1st ed.; Universidad Nacional Mayor de San Marcos: Lima, Peru, 2001.
- 136. Hendriks, H.F.; Brink, E.J.; Meijer, G.W.; Princen, H.M.; Ntanios, F.Y. Safety of long-term consumption of plant sterol esters-enriched spread. *Eur. J. Clin. Nutr.* **2003**, 57, 681–692. [CrossRef] [PubMed]
- 137. Ayesh, R.; Weststrate, J.A.; Drewitt, P.N.; Hepburn, P.A. Safety evaluation of phytosterol esters. Part 5. Faecal short-chain fatty acid and microflora content, faecal bacterial enzyme activity and serum female sex hormones in healthy normolipidaemic volunteers consuming a controlled diet either with or without a phytosterol ester-enriched margarine. *Food Chem. Toxicol.* 1999, 37, 1127–1138. [PubMed]
- 138. Del Valle Mendoza, J.; Pumarola, T.; Gonzales, L.A.; Del Valle, L.J. Antiviral activity of maca (*Lepidium meyenii*) against human influenza virus. *Asian Pac. J. Trop. Med.* **2014**, 7s1, S415–S420. [CrossRef] [PubMed]
- 139. Gonzales-Castañeda, C.; Gonzales, G.F. Hypocotyls of *Lepidium meyenii* (maca), a plant of the Peruvian highlands, prevent ultraviolet A-, B-, and C-induced skin damage in rats. *Photodermatol. Photoimmunol. Photomed.* **2008**, 24, 24–31. [CrossRef]
- 140. Gonzales, G.F.; Valerio, L.G., Jr. Medicinal plants from Peru: A review of plants as potential agents against cancer. *Anticancer. Agents Med. Chem.* **2006**, *6*, 429–444. [CrossRef]
- 141. Rubio, J.; Riqueros, M.I.; Gasco, M.; Yucra, S.; Miranda, S.; Gonzales, G.F. *Lepidium meyenii* (Maca) reversed the lead acetate induced—Damage on reproductive function in male rats. *Food Chem. Toxicol.* **2006**, *44*, 1114–1122. [CrossRef]
- 142. Yu, Z.; Li, D.; Zhai, S.; Xu, H.; Liu, H.; Ao, M.; Zhao, C.; Jin, W.; Yu, L. Neuroprotective effects of macamide from maca (*Lepidium meyenii* Walp.) on corticosterone-induced hippocampal impairments through its anti-inflammatory, neurotrophic, and synaptic protection properties. *Food Funct.* 2021, 12, 9211–9228. [CrossRef]
- 143. Shin, B.C.; Lee, M.S.; Yang, E.J.; Lim, H.S.; Ernst, E. Maca (*L. meyenii*) for improving sexual function: A systematic review. *BMC Complement*. *Altern*. *Med*. **2010**, 10, 44. [CrossRef]
- 144. Guo, S.S.; Gao, X.F.; Gu, Y.R.; Wan, Z.X.; Lu, A.M.; Qin, Z.H.; Luo, L. Preservation of Cognitive Function by *Lepidium meyenii* (Maca) Is Associated with Improvement of Mitochondrial Activity and Upregulation of Autophagy-Related Proteins in Middle-Aged Mouse Cortex. *Evid. Based Complement. Altern. Med.* 2016, 2016, 4394261. [CrossRef]
- 145. Lee, M.S.; Shin, B.C.; Yang, E.J.; Lim, H.J.; Ernst, E. Maca (*Lepidium meyenii*) for treatment of menopausal symptoms: A systematic review. *Maturitas* **2011**, 70, 227–233. [CrossRef]
- 146. Ross, K. Nutritional management of surgically induced menopause: A case report. *Womens Health* **2021**, *17*, 17455065211031492. [CrossRef] [PubMed]
- 147. Nuñez, D.; Olavegoya, P.; Gonzales, G.F.; Gonzales-Castañeda, C. Red Maca (*Lepidium meyenii*), a Plant from the Peruvian Highlands, Promotes Skin Wound Healing at Sea Level and at High Altitude in Adult Male Mice. *High. Alt. Med. Biol.* **2017**, *18*, 372–383. [CrossRef]
- 148. Fu, L.; Wei, J.; Gao, Y.; Chen, R. Antioxidant and antitumoral activities of isolated macamide and macaene fractions from *Lepidium meyenii* (Maca). *Talanta* 2021, 221, 121635. [CrossRef]
- 149. Jin, W.; Chen, X.; Huo, Q.; Cui, Y.; Yu, Z.; Yu, L. Aerial parts of maca (*Lepidium meyenii* Walp.) as functional vegetables with gastrointestinal prokinetic efficacy in vivo. *Food Funct.* **2018**, *9*, 3456–3465. [CrossRef] [PubMed]
- 150. Panossian, A.G.; Efferth, T.; Shikov, A.N.; Pozharitskaya, O.N.; Kuchta, K.; Mukherjee, P.K.; Banerjee, S.; Heinrich, M.; Wu, W.; Guo, D.A.; et al. Evolution of the adaptogenic concept from traditional use to medical systems: Pharmacology of stress- and aging-related diseases. *Med. Res. Rev.* 2021, *41*, 630–703. [CrossRef] [PubMed]
- 151. Patwardhan, B.; Warude, D.; Pushpangadan, P.; Bhatt, N. Ayurveda and traditional Chinese medicine: A comparative overview. *Evid. Based Complement. Altern. Med.* **2005**, *2*, 465–473. [CrossRef]
- 152. Chacon, R.G. Phytochemical Study on *Lepidium meyenii*. Ph.D. Thesis, Universidad Nacional Mayo de San Marcos, Lima, Peru, 1961.
- 153. Stojanovska, L.; Law, C.; Lai, B.; Chung, T.; Nelson, K.; Day, S.; Apostolopoulos, V.; Haines, C. Maca reduces blood pressure and depression, in a pilot study in postmenopausal women. *Climacteric* **2015**, *18*, 69–78. [CrossRef]
- 154. Brooks, N.A.; Wilcox, G.; Walker, K.Z.; Ashton, J.F.; Cox, M.B.; Stojanovska, L. Beneficial effects of *Lepidium meyenii* (Maca) on psychological symptoms and measures of sexual dysfunction in postmenopausal women are not related to estrogen or androgen content. *Menopause* 2008, 15, 1157–1162. [CrossRef]
- 155. Takewaka, T.; Hara, K. Clinical Effect of Oral Administration of Maca (*Lepidium meyenii*) Extract on Japanese Peri-Menopausal Women Subjects: A Randomized, Double-Blind, Placebo-Controlled Study. *Int. J. Biomed. Sci.* **2019**, *15*, 11–18. [CrossRef]
- 156. Grant, M.D.; Marbella, A.; Wang, A.T.; Pines, E.; Hoag, J.; Bonnell, C.; Ziegler, K.M.; Aronson, N. AHRQ Comparative Effectiveness Reviews. In *Menopausal Symptoms: Comparative Effectiveness of Therapies*; Agency for Healthcare Research and Quality (US): Rockville, MD, USA, 2015.

Nutrients **2024**, 16, 530 44 of 46

157. David, P.S.; Sobel, T.; Sahni, S.; Mehta, J.; Kling, J.M. Menopausal Hormone Therapy in Older Women: Examining the Current Balance of Evidence. *Drugs Aging* **2023**, *40*, 675–683. [CrossRef]

- 158. Gilbert, Z.A.; Muller, A.; Leibowitz, J.A.; Kesselman, M.M. Osteoporosis Prevention and Treatment: The Risk of Comorbid Cardiovascular Events in Postmenopausal Women. *Cureus* 2022, *14*, e24117. [CrossRef]
- 159. The 2022 Hormone Therapy Position Statement of The North American Menopause Society" Advisory Panel. The 2022 hormone therapy position statement of The North American Menopause Society. *Menopause* 2022, 29, 767–794. [CrossRef]
- 160. Stuenkel, C.A.; Davis, S.R.; Gompel, A.; Lumsden, M.A.; Murad, M.H.; Pinkerton, J.V.; Santen, R.J. Treatment of Symptoms of the Menopause: An Endocrine Society Clinical Practice Guideline. *J. Clin. Endocrinol. Metab.* 2015, 100, 3975–4011. [CrossRef] [PubMed]
- 161. National Health Service When to Take Hormone Replacement Therapy. Available online: https://www.nhs.uk/medicines/hormone-replacement-therapy-hrt/when-to-take-hormone-replacement-therapy-hrt/ (accessed on 4 January 2023).
- 162. Lu, J.; Li, K.; Zheng, X.; Liu, R.; Chen, M.; Xian, J.; Tu, S.; Xie, L. Prevalence of menopausal symptoms and attitudes towards menopausal hormone therapy in women aged 40–60 years: A cross-sectional study. *BMC Womens Health* **2023**, 23, 472. [CrossRef] [PubMed]
- 163. Srikugan, L.; Sankaralingam, A.; McGowan, B. First case report of testosterone assay-interference in a female taking maca (*Lepidium meyenii*). *BMJ Case Rep.* **2011**, 2011, bcr0120113781. [CrossRef] [PubMed]
- 164. Rubio, J.; Caldas, M.; Dávila, S.; Gasco, M.; Gonzales, G.F. Effect of three different cultivars of *Lepidium meyenii* (Maca) on learning and depression in ovariectomized mice. *BMC Complement. Altern. Med.* 2006, 6, 23. [CrossRef] [PubMed]
- 165. Gonzales, G.F.; Córdova, A.; Vega, K.; Chung, A.; Villena, A.; Góñez, C. Effect of *Lepidium meyenii* (Maca), a root with aphrodisiac and fertility-enhancing properties, on serum reproductive hormone levels in adult healthy men. *J. Endocrinol.* **2003**, *176*, 163–168. [CrossRef]
- 166. Alcalde, A.M.; Rabasa, J. Does *Lepidium meyenii* (Maca) improve seminal quality? *Andrologia* **2020**, *52*, e13755. [CrossRef] [PubMed]
- 167. Levano, G.; Quispe, J.; Vargas, D.; García, M.; López, A.; Aguila, L.; Valdivia, M. Effect of Atomized Black Maca (*Lepidium meyenii*) Supplementation in the Cryopreservation of Alpaca (*Vicugna pacos*) Epididymal Spermatozoa. *Animals* 2023, 13, 2054. [CrossRef]
- 168. Yucra, S.; Gasco, M.; Rubio, J.; Nieto, J.; Gonzales, G.F. Effect of different fractions from hydroalcoholic extract of Black Maca (*Lepidium meyenii*) on testicular function in adult male rats. *Fertil. Steril.* 2008, 89 (Suppl. S5), 1461–1467. [CrossRef] [PubMed]
- 169. Zenico, T.; Cicero, A.F.; Valmorri, L.; Mercuriali, M.; Bercovich, E. Subjective effects of *Lepidium meyenii* (Maca) extract on well-being and sexual performances in patients with mild erectile dysfunction: A randomised, double-blind clinical trial. *Andrologia* **2009**, *41*, 95–99. [CrossRef] [PubMed]
- 170. Obregon, L. "Maca" Planta Medicinal y Nutritiva Del Peru., 1st ed.; Instituto de Fitoterapia: Lima, Peru, 2001.
- 171. Meissner, H.O. *The Unique Powers of the Maca Tuber: Scientific Facts behind Traditional Wisdom*, 1st ed.; Michaels Verlag & Vertrieb GmbH: Munich, Germany, 2014; pp. 1–432. (In German)
- 172. Zevallos-Concha, A.; Nuñez, D.; Gasco, M.; Vasquez, C.; Quispe, M.; Gonzales, G.F. Effect of gamma irradiation on phenol content, antioxidant activity and biological activity of black maca and red maca extracts (*Lepidium meyenii* walp.). *Toxicol. Mech. Methods* 2016, 26, 67–73. [CrossRef]
- 173. Lee, E.; Park, M.; Kim, B.; Kang, S. Effect of Black Maca Supplementation on Inflammatory Markers and Physical Fitness in Male Elite Athletes. *Nutrients* **2023**, *15*, 1618. [CrossRef]
- 174. Gonzales, G.F.; Vasquez, V.B.; Gasco, M. The transillumination technique as a method for the assessment of spermatogenesis using medicinal plants: The effect of extracts of black maca (*Lepidium meyenii*) and camu camu (*Myrciaria dubia*) on stages of the spermatogenic cycle in male rats. *Toxicol. Mech. Methods* **2013**, 23, 559–565. [CrossRef]
- 175. Lembè, D.M.; Gasco, M.; Gonzales, G.F. Synergistic effect of the hydroalcoholic extract from *Lepidium meyenii* (*Brassicaceae*) and *Fagara tessmannii* (*Rutaceae*) on male sexual organs and hormone level in rats. *Pharmacogn. Res.* **2014**, *6*, 80–86. [CrossRef]
- 176. Rubio, J.; Dang, H.; Gong, M.; Liu, X.; Chen, S.L.; Gonzales, G.F. Aqueous and hydroalcoholic extracts of Black Maca (*Lepidium meyenii*) improve scopolamine-induced memory impairment in mice. *Food Chem. Toxicol.* **2007**, *45*, 1882–1890. [CrossRef]
- 177. Fu, P.; Luo, S.; Liu, Z.; Furuhara, K.; Tsuji, T.; Higashida, H.; Yokoyama, S.; Zhong, J.; Tsuji, C. Oral Supplementation with Maca Improves Social Recognition Deficits in the Valproic Acid Animal Model of Autism Spectrum Disorder. *Brain Sci.* 2023, 13, 316. [CrossRef]
- 178. Wan, W.; Li, H.; Xiang, J.; Yi, F.; Xu, L.; Jiang, B.; Xiao, P. Aqueous Extract of Black Maca Prevents Metabolism Disorder via Regulating the Glycolysis/Gluconeogenesis-TCA Cycle and PPARα Signaling Activation in Golden Hamsters Fed a High-Fat, High-Fructose Diet. *Front. Pharmacol.* **2018**, *9*, 333. [CrossRef]
- 179. Gonzales, C.; Cárdenas-Valencia, I.; Leiva-Revilla, J.; Anza-Ramirez, C.; Rubio, J.; Gonzales, G.F. Effects of different varieties of Maca (*Lepidium meyenii*) on bone structure in ovariectomized rats. *Forsch. Komplementmed* **2010**, 17, 137–143. [CrossRef]
- 180. Park, M.-H.; Lim, S.-T.; Lee, J.; Kim, B.-J.; Oh, S.-B.; Kang, S. Effects of Resistance Exercise, Black Maca and Combined Treatment on Blood Muscle Fatigue Factors and Muscle Function in Racket Athletes. *Exerc. Sci.* **2022**, *31*, 459–468. [CrossRef]
- 181. Frame, J.; (Symphony Natural Health Holdings Inc., Craigmuir Chambers, Road Town, Tortola VG1110, British Virgin Islands). Personal communication, 2023.
- 182. Symphony Natural Health Institute. Lepidium Peruvianum. 2023. Available online: http://www.lepidiumperuvianum.org (accessed on 14 November 2023).

Nutrients 2024, 16, 530 45 of 46

183. Choi, J.W. Effect of Intake Black Maca on Inflammatory Factors in Female Athletics. J. Sport. Dan. Sci. 2021, 1, 39–47. [CrossRef]

- 184. Kim, S. Effects of maca (*Lepidium meyenii* Walp.) for sperm mobility and erectile function in adult men: A randomized placebo controlled clinical trial. *Chung-Ang Univ. Hosp. Seoul* **2011**. [CrossRef]
- 185. Lee, M.S.; Lee, H.W.; You, S.; Ha, K.T. The use of maca (*Lepidium meyenii*) to improve semen quality: A systematic review. *Maturitas* **2016**, 92, 64–69. [CrossRef] [PubMed]
- 186. Fano, D.; Vásquez-Velásquez, C.; Gonzales-Castañeda, C.; Guajardo-Correa, E.; Orihuela, P.A.; Gonzales, G.F. N-Butanol and Aqueous Fractions of Red Maca Methanolic Extract Exerts Opposite Effects on Androgen and Oestrogens Receptors (Alpha and Beta) in Rats with Testosterone-Induced Benign Prostatic Hyperplasia. *Evid. Based Complement. Altern. Med.* 2017, 2017, 9124240. [CrossRef] [PubMed]
- 187. Shrivastava, A.; Gupta, V.B. Various treatment options for benign prostatic hyperplasia: A current update. *J. Midlife Health* **2012**, *3*, 10–19.
- 188. Leiva-Revilla, J.; Guerra-Castañon, F.; Olcese-Mori, P.; Lozada, I.; Rubio, J.; Gonzales, C.; Gonzales, G.F. [Effect of red maca (*Lepidium meyenii*) on INF-gamma levels in ovariectomized rats]. *Rev. Peru. Med. Exp. Salud Publica* **2014**, *31*, 683–688.
- 189. Díaz, P.; Cardenas, H.; Orihuela, P.A. Red Maca (*Lepidium meyenii*) did not affect cell viability despite increased androgen receptor and prostate-specific antigen gene expression in the human prostate cancer cell line LNCaP. *Andrologia* **2016**, *48*, 922–926. [CrossRef]
- 190. Ybañez-Julca, R.O.; Asunción-Alvarez, D.; Palacios, J.; Nwokocha, C.R. Maca extracts and estrogen replacement therapy in ovariectomized rats exposed at high altitude. *Reprod. Med. Biol.* **2021**, *20*, 88–95. [CrossRef]
- 191. Gonzales-Castañeda, C.; Rivera, V.; Chirinos, A.L.; Evelson, P.; Gonzales, G.F. Photoprotection against the UVB-induced oxidative stress and epidermal damage in mice using leaves of three different varieties of *Lepidium meyenii* (maca). *Int. J. Dermatol.* **2011**, *50*, 928–938. [CrossRef]
- 192. Ybañez-Julca, R.O.; Palacios, J.; Asunción-Alvarez, D.; Quispe-Díaz, I.; Nwokocha, C.R.; de Albuquerque, R. *Lepidium meyenii* Walp. (red maca) Supplementation Prevents Acrylamide-Induced Oxidative Stress and Liver Toxicity in Rats: Phytochemical Composition by UHPLC-ESI-MS/MS. *Plant Foods Hum. Nutr.* 2022, 77, 460–466. [CrossRef] [PubMed]
- 193. Melnikovova, I.; Russo, D.; Fait, T.; Kolarova, M.; Tauchen, J.; Kushniruk, N.; Falabella, R.; Milella, L.; Fernández Cusimamani, E. Evaluation of the effect of *Lepidium meyenii Walpers* in infertile patients: A randomized, double-blind, placebo-controlled trial. *Phytother. Res.* 2021, 35, 6359–6368. [CrossRef] [PubMed]
- 194. Tafuri, S.; Cocchia, N.; Carotenuto, D.; Vassetti, A.; Staropoli, A.; Mastellone, V.; Peretti, V.; Ciotola, F.; Albarella, S.; Del Prete, C.; et al. Chemical Analysis of *Lepidium meyenii* (Maca) and Its Effects on Redox Status and on Reproductive Biology in Stallions. *Molecules* 2019, 24, 1981. [CrossRef] [PubMed]
- 195. Yi, D.; Yoshikawa, M.; Sugimoto, T.; Tomoo, K.; Okada, Y.; Hashimoto, T. Effects of Maca on Muscle Hypertrophy in C2C12 Skeletal Muscle Cells. *Int. J. Mol. Sci.* **2022**, 23, 6825. [CrossRef] [PubMed]
- 196. Ruiz-Luna, A.C.; Salazar, S.; Aspajo, N.J.; Rubio, J.; Gasco, M.; Gonzales, G.F. *Lepidium meyenii* (Maca) increases litter size in normal adult female mice. *Reprod. Biol. Endocrinol.* **2005**, *3*, 16. [CrossRef] [PubMed]
- 197. Sanchez-Salazar, L.; Gonzales, G.F. Aqueous extract of yellow maca (*Lepidium meyenii*) improves sperm count in experimental animals but response depends on hypocotyl size, pH and routes of administration. *Andrologia* **2018**, *50*, e12929. [CrossRef] [PubMed]
- 198. Melnikovova, I.; Fait, T.; Kolarova, M.; Fernandez, E.C.; Milella, L. Effect of *Lepidium meyenii Walp*. on Semen Parameters and Serum Hormone Levels in Healthy Adult Men: A Double-Blind, Randomized, Placebo-Controlled Pilot Study. *Evid. Based Complement. Altern. Med.* 2015, 2015, 324369. [CrossRef] [PubMed]
- 199. Bendokas, V.; Stanys, V.; Mažeikienė, I.; Trumbeckaite, S.; Baniene, R.; Liobikas, J. Anthocyanins: From the Field to the Antioxidants in the Body. *Antioxidants* 2020, *9*, 819. [CrossRef] [PubMed]
- 200. Zhong, H.; Xu, J.; Yang, M.; Hussain, M.; Liu, X.; Feng, F.; Guan, R. Protective Effect of Anthocyanins against Neurodegenerative Diseases through the Microbial-Intestinal-Brain Axis: A Critical Review. *Nutrients* **2023**, *15*, 496. [CrossRef] [PubMed]
- 201. Strathearn, K.E.; Yousef, G.G.; Grace, M.H.; Roy, S.L.; Tambe, M.A.; Ferruzzi, M.G.; Wu, Q.L.; Simon, J.E.; Lila, M.A.; Rochet, J.C. Neuroprotective effects of anthocyanin- and proanthocyanidin-rich extracts in cellular models of Parkinson's disease. *Brain Res.* **2014**, *1555*, 60–77. [CrossRef] [PubMed]
- 202. Haskell-Ramsay, C.F.; Stuart, R.C.; Okello, E.J.; Watson, A.W. Cognitive and mood improvements following acute supplementation with purple grape juice in healthy young adults. *Eur. J. Nutr.* **2017**, *56*, 2621–2631. [CrossRef] [PubMed]
- 203. Rashid, K.; Wachira, F.N.; Nyabuga, J.N.; Wanyonyi, B.; Murilla, G.; Isaac, A.O. Kenyan purple tea anthocyanins ability to cross the blood brain barrier and reinforce brain antioxidant capacity in mice. *Nutr. Neurosci.* 2014, 17, 178–185. [CrossRef] [PubMed]
- 204. Shan, Q.; Lu, J.; Zheng, Y.; Li, J.; Zhou, Z.; Hu, B.; Zhang, Z.; Fan, S.; Mao, Z.; Wang, Y.J.; et al. Purple sweet potato color ameliorates cognition deficits and attenuates oxidative damage and inflammation in aging mouse brain induced by d-galactose. *J. Biomed. Biotechnol.* 2009, 2009, 564737. [CrossRef] [PubMed]
- 205. Dani, C.; Pasquali, M.A.; Oliveira, M.R.; Umezu, F.M.; Salvador, M.; Henriques, J.A.; Moreira, J.C. Protective effects of purple grape juice on carbon tetrachloride-induced oxidative stress in brains of adult Wistar rats. J. Med. Food 2008, 11, 55–61. [CrossRef]
- 206. Adnyana, I.M.O.; Sudewi, R.; Samatra, P.; Suprapta, S. Balinese Cultivar of Purple Sweet Potato Improved Neurological Score and BDNF and Reduced Caspase-Independent Apoptosis among Wistar Rats with Ischemic Stroke. *Open Access Maced. J. Med. Sci.* 2019, 7, 38–44. [CrossRef]

Nutrients 2024, 16, 530 46 of 46

207. Wood, E.; Hein, S.; Mesnage, R.; Fernandes, F.; Abhayaratne, N.; Xu, Y.; Zhang, Z.; Bell, L.; Williams, C.; Rodriguez-Mateos, A. Wild blueberry (poly)phenols can improve vascular function and cognitive performance in healthy older individuals: A double-blind randomized controlled trial. *Am. J. Clin. Nutr.* 2023, 117, 1306–1319. [CrossRef]

- 208. Rodrigo-Gonzalo, M.J.; González-Manzano, S.; Pablos-Hernández, M.C.; Méndez-Sánchez, R.; Ayuda Duran, B.; González-Sánchez, J.; Barbero-Iglesias, F.; González-Paramás, A.M.; Recio-Rodríguez, J.I. Effects of a Raisin Supplement on Cognitive Performance, Quality of Life, and Functional Activities in Healthy Older Adults-Randomized Clinical Trial. *Nutrients* 2023, 15, 2811. [CrossRef]
- 209. Lopresti, A.L.; Smith, S.J.; Pouchieu, C.; Pourtau, L.; Gaudout, D.; Pallet, V.; Drummond, P.D. Effects of a polyphenol-rich grape and blueberry extract (Memophenol™) on cognitive function in older adults with mild cognitive impairment: A randomized, double-blind, placebo-controlled study. *Front. Psychol.* 2023, 14, 1144231. [CrossRef]
- 210. Minich, D.M. A Review of the Science of Colorful, Plant-Based Food and Practical Strategies for "Eating the Rainbow". *J. Nutr. Metab.* **2019**, 2019, 2125070. [CrossRef]
- 211. Qiu, C.; Zhu, T.; Lan, L.; Zeng, Q.; Du, Z. Analysis of Maceaene and Macamide Contents of Petroleum Ether Extract of Black, Yellow, and Purple *Lepidium Meyenii* (Maca) and Their Antioxidant Effect on Diabetes Mellitus Rat Model. *Braz. Arch. Biol. Technol.* 2016, 59. [CrossRef]
- 212. Ishida, M.; Hara, M.; Fukino, N.; Kakizaki, T.; Morimitsu, Y. Glucosinolate metabolism, functionality and breeding for the improvement of *Brassicaceae* vegetables. *Breed. Sci.* 2014, 64, 48–59. [CrossRef]
- 213. Meissner, H.O.; Mrozikiewicz, P.; Bobkiewicz-Kozlowska, T.; Mscisz, A.; Kedzia, B.; Lowicka, A.; Reich-Bilinska, H.; Kapczynski, W.; Barchia, I. Hormone-Balancing Effect of Pre-Gelatinized Organic Maca (*Lepidium peruvianum* Chacon): (I) Biochemical and Pharmacodynamic Study on Maca using Clinical Laboratory Model on Ovariectomized Rats. *Int. J. Biomed. Sci.* 2006, 2, 260–272. [CrossRef]
- 214. Ross, K.; Minich, D.M. *Maca-GO®*: *The Science, Publications, and Clinical Applications for Hormone Health*, 2nd ed.; Symphony Natural Health, Inc.: West Valley City, UT, USA, 2023; Available online: https://symphonynaturalhealthpro.com/pages/clinical-research (accessed on 15 May 2023).
- 215. Ohta, Y.; Yoshida, K.; Kamiya, S.; Kawate, N.; Takahashi, M.; Inaba, T.; Hatoya, S.; Morii, H.; Takahashi, K.; Ito, M.; et al. Feeding hydroalcoholic extract powder of *Lepidium meyenii* (maca) increases serum testosterone concentration and enhances steroidogenic ability of Leydig cells in male rats. *Andrologia* **2016**, *48*, 347–354. [CrossRef]
- 216. Bower-Cargill, C.; Yarandi, N.; Petróczi, A. A systematic review of the versatile effects of the Peruvian Maca Root (*Lepidium meyenii*) on sexual dysfunction, menopausal symptoms and related conditions. *Phytomedicine Plus* **2022**, *2*, 100326. [CrossRef]
- 217. Quelca Tancara, B.; Solares Espinoza, M.; Cortez, J.; Velez, G.; Salcedo, Y.; Salinas, A.M.; Carvajal, R. Effect of the *Lepidium meyenii* (Maca) on the spermatogenesis and the spermatic quality of subjects with diagnosis of infertility: Study of cases. *Biofarbo* **2010**, *18*, 61–70.
- 218. Poveda, C.; Rodriguez, R.; Chu, E.E.; Aparicio, L.E.; Gonzales, I.G.; Moreno, C.J. A placebo-controlled double-blind randomized trial of the effect of oral supplementation with spermotrend, maca extract (*Lepidium meyenii*) or l-carnitine in semen parameters of infertile men in *IFFS-ASRM*. In Proceedings of the International Federation of Fertility Societies 21st World Congress on Fertility and Sterility and the 69th Annual Meeting of the American Society for Reproductive Medicine, Boston, MA, USA, 12–17 October 2013; p. S440.
- 219. Honma, A.; Fujiwara, Y.; Takei, S.; Kino, T. The improvements of daily fatigue in women following the intake of maca (*Lepidium meyenii*) extract containing benzyl glucosinolate. *Funct. Foods Health Dis.* **2022**, *12*, 175–187. [CrossRef]

Disclaimer/Publisher's Note: The statements, opinions and data contained in all publications are solely those of the individual author(s) and contributor(s) and not of MDPI and/or the editor(s). MDPI and/or the editor(s) disclaim responsibility for any injury to people or property resulting from any ideas, methods, instructions or products referred to in the content.