

MDPI

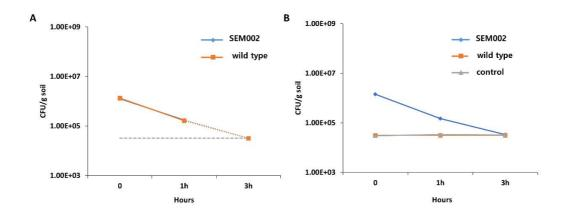
Supplementary Materials

2 Environmental Risk Assessment of Living Modified

3 Microorganisms (LMM) on the Indigenous

4 Microbial Community

- 5 Hyosun Lee ¹, Dong-Uk Kim ², Jigwan Son ¹, Seong-Bo Kim ³ and Jong-Ok Ka ^{1,*}
 - ¹ Department of Agricultural Biotechnology and Research Institute of Agriculture and Life Sciences, Seoul National University, 08826 Seoul, Korea; watermelon@snu.ac.kr (H.L.); sonjigwan@snu.ac.kr (J.S.)
 - ² Department of Biological Science, College of Science and Engineering, Sangji University, 26339 Wonju-si, Korea; dukim@sangji.ac.kr
 - ³ Bio-Living Engineering Major, Global Leaders College, Yonsei University, 03722 Seoul, Korea; seongbo.kim@yonsei.ac.kr
 - * Correspondence: joka@snu.ac.kr



13 14

15

16

17

18

19

20

1

6

7

8

9

10

11

Figure S1. Changes in the bacterial counts of LMM and wild-type strains in LB medium and LPK medium after the release of LMM and wild-type strains into forest soil microcosm. A, LB medium; B, LPK medium. SEM002, number of SEM002 cells in the SEM002-inoculated soil; wild type, number of wild-type cells in the wild type-inoculated soil; control, antibiotic-resistant bacterial counts in the control group Dotted lines indicate that the inoculated strains were undetectable after 3 h of the experiment. Dotted lines parallel to the x-axis indicate the background level of indigenous microorganisms.

2122

23

24

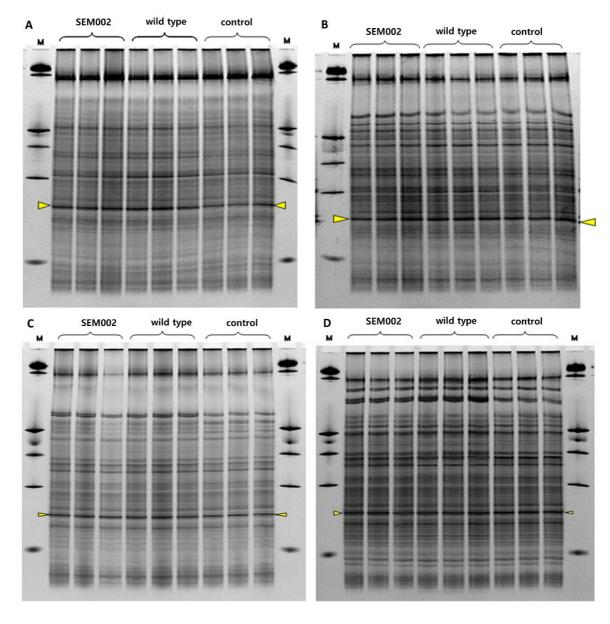


Figure S2. Analysis of structural changes of the bacterial community in the factory soil microcosm experiment using real-time PCR-DGGE. A, Day 15; B, Day 35; C, Day 55; D, Day 75. SEM002, LMM-inoculated soil; Wild type, ATCC 13032 strain-inoculated soil; Control, uninoculated soil. The arrows indicate DGGE bands of LMM and wild-type strains.

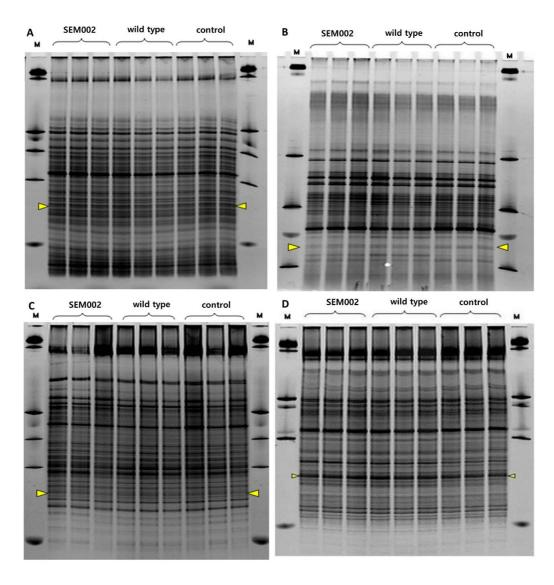


Figure S3. Analysis of structural changes of the bacterial community in the factory soil microcosm experiment using real-time PCR-DGGE. A, Day 13; B, Day 33; C, Day 54; D, Day 75. SEM002, LMM-inoculated soil; Wild type, ATCC 13032 strain-inoculated soil; Control, uninoculated soil. The arrows indicate DGGE bands of LMM and wild-type strains.

3132

33

34

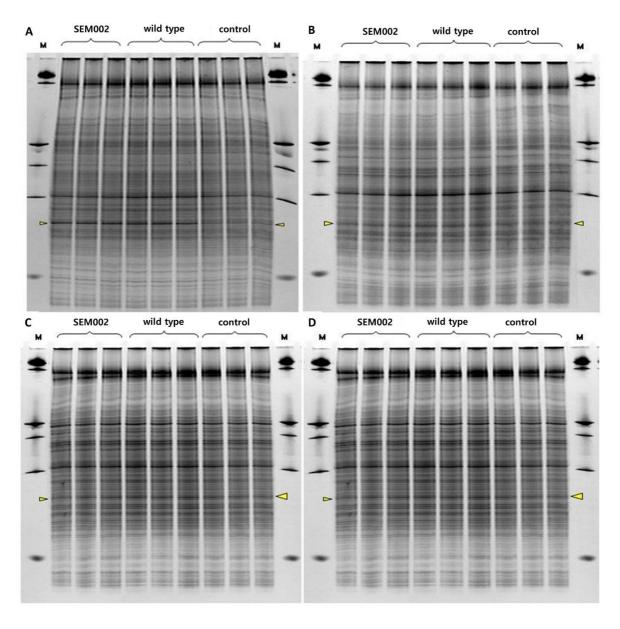


Figure S4. Analysis of structural changes of the bacterial community in the factory soil microcosm experiment using real-time PCR-DGGE. A, Day 15; B, Day 35; C, Day 55; D, Day 75. SEM002, LMM-inoculated soil; Wild type, ATCC 13032 strain-inoculated soil; Control, uninoculated soil. The arrows indicate DGGE bands of LMM and wild-type strains.