OPEN ACCESS materials ISSN 1996-1944 www.mdpi.com/journal/materials

Article

Obtaining and Utilizing Cellulose Fibers with *in-Situ* Loading as an Additive for Printing Paper

Maria Emiliana Fortuna¹, Maria Harja²,*, Daniel Bucur³ and Sorin Mihai Cimpeanu⁴

- ¹ "Petru Poni" Institute of Macromolecular Chemistry, Al. Gr. Ghica Voda 41A, Iasi 700487, Romania; E-Mail: fortuna.maria@icmpp.ro
- ² Faculty of Chemical Engineering and Environmental Protection, "Gheorghe Asachi" Technical University of Iasi, 73, D. Mangeron Blvd., Iasi 700050, Romania
- ³ Faculty of Agriculture, "Ion Ionescu de la Brad" University of Agricultural Sciences and Veterinary Medicine of Iasi, 3, Mihail Sadoveanu Alley, Iasi 700490, Romania; E-Mail: dbucur@uaiasi.ro
- ⁴ Faculty of Land Reclamation and Environmental Engineering, University of Agronomic Sciences and Veterinary Medicine, 59 Mărăşti Blvd., Bucharest 011464, Romania; E-Mail: mscimpeanu@yahoo.fr
- * Author to whom correspondence should be addressed; E-Mail: maria_harja06@yahoo.com; Tel.: +40-747-909-645; Fax: +40-232-271-311.

Received: 31 July 2013; in revised form: 18 September 2013 / Accepted: 25 September 2013 / Published: 15 October 2013

Abstract: The goal of this study was to analyze the effects of cellulose fibers loading by precipitation *in-situ* of calcium carbonate over the properties of printing paper obtained from mixtures of the softwood and hardwood fibers. The effects of fibers with *in-situ* loading were analyzed comparatively with conventional paper loading respectively, by adding precipitated calcium carbonate into fiber stock. The effectiveness of the methods was evaluated by various analyses and investigations: calcium carbonate content, Scanning electron microscope (SEM) images, X-ray diffraction, optical and mechanical properties of the paper sheets. The evaluation of the effects on paper properties led to the conclusion that, at the same filler content, the *in-situ* loading method gives higher opacity and brightness than conventional methods. The utilization of cellulose fibers with *in-situ* loading and fibers without loading, regardless of whether they are softwood or hardwood fibers, allowed us to optimize printing paper properties, especially regarding the relationship between optical and strength properties.

Keywords: paper; conventional loading; calcium carbonate; mechanical properties; optical properties

1. Introduction

Methods for incorporating fillers within pulp fibers have been the subject of extensive research [1,2]. The fillers are selected to serve different papermaking objectives, mainly to enhance the optical and printing properties of paper and, sometimes, to reduce the production costs by partial substitution of fibrous materials [3,4]. Due to the shifting trend from a conventional acid to a neutral/alkaline papermaking medium, the use of calcium carbonate as a filler is a reality in the production of writing and printing papers, representing over 90% of filler consumption for these paper grades. The fillers with a high brightness degree allow papermakers to use fiber pulps with lower brightness, which leads to economical bonuses due to the lower price, as well as to a lower ecological impact, by reducing the consumption of chemicals during pulp bleaching [5,6]. It has been found that paper with higher filler concentrations can be dried more quickly and the solid content of the paper leaving the pressing section is increased. Additionally, mineral fillers tend to be less expensive than wood pulp fibers by weight, so an increase in filler content reduces the cost of the raw materials [7].

Conventional filler loading of paper consists in the dosing and uniform distribution of filler particles into fiber suspension, which further are incorporated in paper structure by retention during wet-web formation. One of the main problems of this method is low filler retention into the paper sheet since a large part of the filler particles are passing through the forming wire into the process water. Poor retention means inefficient use of fillers and high loading of wastewater [8–10].

Generally, at increased paper loading levels, the limits are set primarily by an accompanying reduction of paper stiffness and insufficient strength properties (tensile strength, tear resistance, internal bond and surface strength). That is why the filler content is limited in the case of paper grades with low basis weight or with high mechanical pulp content, due to an unacceptable decrease of the mechanical resistance indices [11,12].

Thus, paper structure should be altered in such a way that desirable paper properties are maintained. Both pigments and cellulose materials need to be used effectively in order to achieve the desired properties at increased levels of filler. New developments such as precipitated fillers and pigments are known to offer new opportunities to improve paper properties [13–15].

Literature data [16–21] evidence various benefits of the *in-situ* loading method, such as: improvements in the optical and strength properties of the paper; decreasing the environmental impact in papermaking by lowering the process of water loading as a result of high filler retention, and by reducing the energy consumption for the pulp stock preparation and waste water treatment. Previous research concerning the solutions for *in-situ* loading of the printing paper [22–24] lead to developing a method consisting of the direct precipitation of the calcium carbonate into the wall and lumen of pulp fibers.

The present study aims at analyzing the effectiveness of method for *in-situ* precipitation of calcium carbonate as an additive for printing paper.

2. Experimental

2.1. Materials

The materials used in this study were:

- slush pulp made from bleached kraft pulp of resinous and hardwood, refined refined in Valley Hollander at 30 °SR (Schopper-Riegler degree);
- calcium chloride (for analysis);
- sodium hydroxide (for analysis);
- carbon dioxide (compressed CO₂ cylinder) as chemicals for generation *in situ* loading by calcium carbonate precipitation.

Chemical reactives were used in order to obtain the following materials:

- precipitated calcium carbonate (CCP) [25,26] for conventional loading (by direct addition of calcium carbonate to cellulose fiber suspension);
- cellulose of resinous with *in-situ* loading by calcium carbonate precipitation;
- cellulose of hardwood with *in-situ* loading by calcium carbonate precipitation.

2.2. Methods and Procedures

Refining of the pulp fibers was made under standard conditions for the Valley Hollander. The process was controlled by measuring the refining degree of the Schopper-Riegler instrumentation. The final refining degree was established at 30 °SR for all series of the experiment. (30 °SR)

Direct generation of calcium hydroxide in the pulp suspension and carbonation with carbon dioxide under pressure was based on the following reactions:

$$CaCl_2 + NaOH \rightarrow Ca(OH)_2$$
 (1)

$$Ca(OH)_2 + CO_2 \rightarrow CaCO_3 \tag{2}$$

The pulp fibers, refining to 30 °SR, were dried to 30% consistency and treated under agitation with calcium chloride with concentration and volume known (notated V1c1). Pulp treated with a solution of calcium chloride was dried in order to reach to the consistency of 30%, and filtrate (V2) was analyzed by titration of the calcium ion content. Based on this analysis, we calculated the quantity of calcium retained in the pulp fiber (V1c2). Depending on the quantity of calcium ions retained, the calculated sodium hydroxide was necessary for the formation of calcium hydroxide to be added to the pulp fiber under stirring. For Ca²⁺ ions, the reaction underlying its determination by titration with complexone III is:

$$Ca^{2+} + H_2 Y^{2-} \rightarrow Ca Y^{2-} + 2H^+$$
 (3)

Calcium complex formed is stable in strongly basic medium (pH > 11), and for detecting the end of the titration, using murexide as the indicator. Ca^{2+} content of the sample for analysis, expressed in gCa^{2+}/L is calculated with [27]:

$${}^{\text{gCa}^{2+}}/_{L} = n \times \frac{T_{\text{H}_{2}y^{2-}}}{v} \frac{A_{\text{Ca}}}{M_{\text{H}_{2}y^{2-}}} \times 1000$$
 (4)

where: *n* is the volume of complexone III, used in the titration (mL); $T_{H_2y^2}$ —titer complexone III solution (g/mL); *v*—volume of the solution analyzed (mL).

After treating pulp with sodium hydroxide solution, it was dehydrated and centrifuged to a consistency of 15%. Then it was carbonated with carbon dioxide at a pressure of 9 atm in a reactor with stirring for 2 h. Finally, the fiber pulp with *in-situ* filling is washed in order to remove the extra chemicals unreacted and the calcium carbonate not fixed in the pulp fibers wall and/or lumen.

The calcium carbonate content of the handsheets obtained from both unwashed and washed pulps does not significantly differ from that of filter pads. Practically, the formation of handsheets by water drainage from a diluted suspension (0.3 g/L) on forming wire has a similar effect as the washing process.

Conventional loaded fibers stock was prepared by the dosing and uniform distribution of precipitated calcium carbonate into refined pulp suspension under stirring; the dosage of calcium carbonate was established at 40% after several retention tests to obtaining paper handsheets with the same content of calcium carbonate as those of *in-situ* loaded fiber pulp (around 9.5%).

The pulp stock was characterized by:

- water retention value (WRV-g/g) determined by centrifugation of stock samples (consistency of 10%) under a force of 3000 g, time of 10 min [28] and reporting the water content to dry material of the sample;
- hydrodynamic specific surface area (m^2/g) measured on Brecht apparatus [10].

Making paper sheets in laboratory and their characteristics: paper sheets were made on the former Rapid-K öthen, at constant grammage of 70 g/m² and after conditioning (24 h at 23 °C and 50% UR) they were analyzed regarding:

- calcium carbonate content, according with Tappi Standard-T41320 [29].
- opacity and brightness measured with spectrophotometer L&W Elrepho 2000 [10].
- strength properties-breaking length of paper (Lr [Km]), measured with the Instron instrumentation; burst factor (kPa m²/g) measure with the Schopper-Dale instrumentation [30].
- air permeability, measured by the DL-WEB apparatus at a 1 Kpa pressure [30].

X-ray diffraction patterns of calcium carbonate particulates were obtained on a D8 ADVANCE, Bruker-AXS apparatus, equipped with a transmission type goniometer, using nickel-filtered, CuK α radiation ($\lambda = 1.5418$ Å) at 36 kV; the goniometer was scanned stepwise every 0.10 ° from 10 ° to 60 ° in the 20 range; X-ray diffraction was performed only for paper sheets obtained from washed pulps.

The lumen loaded and *in-situ* synthesized pulp samples were analyzed by Scanning electron microscope (SEM) (VEGA/TESCAN instrument).

2.3. Experimental Program

Experimental program (Figure 1) consists of three series of experiments: A—different pulp compositions: resinous fibers with *in-situ* loading/hardwood fibers without filling (RIS/H); B—different pulp compositions: hardwood fibers with *in-situ* loading/resinous fibers without filling (HIS/R); C—different pulp compositions: (resinous fibers with constant addition of 40% calcium carbonate precipitated/hardwood fibers) (Reference-RCCP/H).

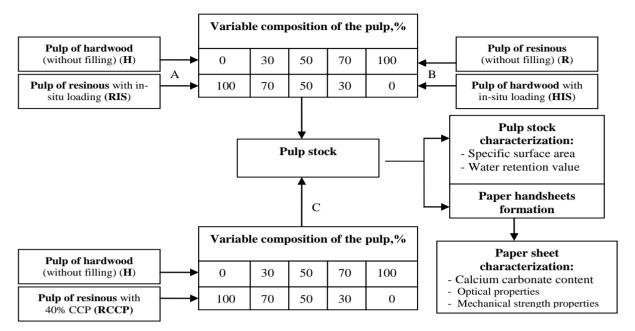


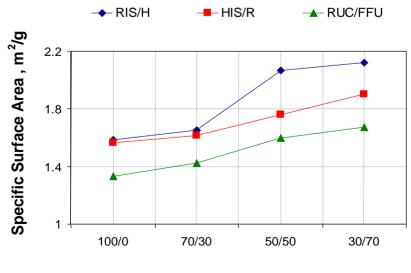
Figure 1. Experimental program for the three series of pulp with different composition.

3. Results and Discussion

3.1. Characterization of Paper Paste

Figures 2 and 3 show specific surface area (SSA) evolutions and water retention value (WRV) depending on pulp composition for the three series of experiments. The specific surface area of *in-situ* loaded fibers' stock and that of those with loaded fibers increases with the addition of fibers without filling. The biggest increase is made by increasing the addition of hardwood fibers without filling in relation to *in-situ* loaded fibers of resinous. The results can be explained by the fact that the hardwood pulp without filling has the biggest specific surface area, also increasing the retention of calcium carbonate precipitated over the resinous pulp surface (see Figure 4).

Figure 2. Specific surface area in relation with pulp composition.



Pulp composition, %

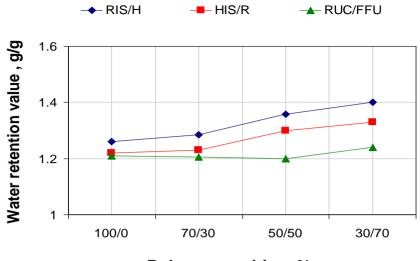
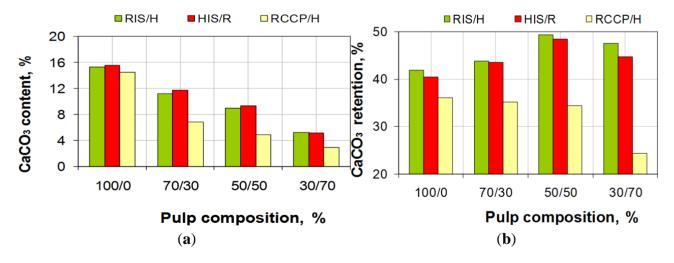
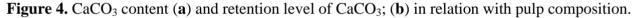


Figure 3. Water retention value (WRV) in relation with pulp composition.



Water retention value is always lower for the paper paste with a higher content of *in-situ* loading fibers, because calcium carbonate shown in a cell's wall and at fiber surface has a lower affinity for water molecules. As fiber quantity without filling increases, water retention number increases due to reduction in calcium carbonate content.





3.2. Characteristics of Paper Sheets Obtained in Laboratory

Fiber pulp was used for obtaining paper sheets in standard laboratory conditions, which after conditioning were tested for a series of physical-mechanical characteristics. Because physical-mechanical characteristics are influenced by the filling material content and retention mechanism, those will also be discussed depending on those parameters.


3.2.1. Retention of Calcium Carbonate and Structural Properties

Figure 4 shows that, with the no filling addition of pulp, the calcium carbonate content lowers, which is expected because effective addition is reduced at each series of experiments. Starting with the same calcium carbonate content for the first recipe (100/0) we notice that lowering the calcium carbonate content is twice as big for the conventional loading compared with *in-situ* loading.

This is explained by lowering the retention level, as is shown in Figure 3, at the same time as reducing calcium carbonate addition and increasing the content of fine material (pulp of hardwood). Increasing the addition of pulp without filling, compared with the addition of pulp with *in-situ* loading, leads in the first place to increase of retention level, and, at higher addition of over 70%, the addition level decreases.

The examination of the SEM images (Figure 5a–c) evidenced the presence of calcium carbonate crystals within both lumen and fiber wall pores. The results also indicated that the crystallization of CaCO₃ occurs with the formation of calcite microcrystals of specific shape.

Figure 5. Scanning electron microscope (SEM) images of paper samples, obtained by conventional and respectively, *in-situ* loading with precipitated calcium carbonate of resinous and hardwood paper. (**a**) *In-situ* loading—resinous; (**b**) *in-situ* loading—hardwood; (**c**) conventional loading—resinous.



SEM images show that between the two types of pulp with *in-situ* loading (RIS and HIS) there are no significant differences regarding the calcium carbonate contents, but values of air permeability (Figure 6) show significant structural differences.

Resinous pulp with *in-situ* loading leads to open structures, with higher air permeability than pulp of hardwood, which in turn has higher permeability than pulp of resinous with conventional loading. Evolution of air permeability clearly indicates that *in-situ* loading fibers could be effectively be used as additive control of porosity of printing paper.

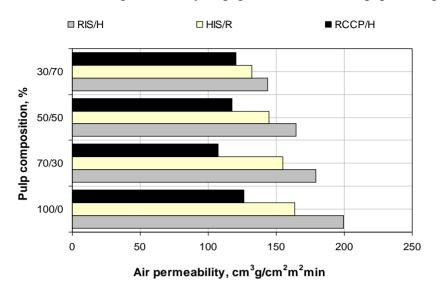


Figure 6. Evolution of air permeability of paper in relation with paper composition.

3.2.2. X-ray Analysis

Precipitated calcium carbonate has been reported to occur usually in three basic polymorphic forms: calcite, vaterite and aragonite, the calcite being the most thermodynamically stable and vaterite the least, under ambient conditions. X-ray diffraction of the CaCO₃ crystals precipitated in the wall and/or lumen of the fibers revealed a typical calcite diffraction pattern. As reported in the literature [30], calcite (I) is trigonalrhombohedral in shape, R3c, with trigonal axes a = 4.99 Å and c = 17.06 Å. The structure has Ca atoms at the origin and in layers, every c/6 along c. The planar CO₃ groups are oriented perpendicularly to c.

Figure 7 shows the X-ray diffraction pattern of the paper sample filled by *in-situ* precipitation of calcium carbonate and clearly demonstrates a strong reflection of calcite at $2\theta = 29.3^{\circ}$, corresponding to the (104) plane, and at $2\theta = 39.4^{\circ}$, corresponding to the (113) plane. In addition to the characteristic peaks of calcite, the X-ray diffractograms present no other characteristic peaks, typical of vaterite or aragonite.

X-ray diffraction analysis was used and to prove the presence of calcium carbonate in the lumen of fibers.

In this respect, the *in-situ* loaded fibers were washed with an acid solution to remove the particles from the surface pores, the absence of which was evidenced by X-ray diffraction by a characteristic reflection peak of calcite at 29.3 $^{\circ}(104)$, which demonstrates the presence of calcium carbonate into the fiber lumen.

Starting from the above experiment, aimed at localizing the calcium carbonate particles into the fiber lumen, a nondestructive method for evaluating calcium carbonate content of *in-situ* loading pulp or paper was developed. In this respect, the relationship between the calcium carbonate content and the ratio of the peak heights at 29.3 ° (104), specific to calcite, and of the peak heights at 22.5 ° (002), specific to cellulose, was established. Experimental data were obtained by repetitive acid washings of an *in-situ* loading pulp sample (washed for removing free CaCO₃ particles).

Following this, two acid washing steps led to complete dissolution of calcium carbonate from the fiber structure. Figure 8 (ash content *versus* X-ray diffraction intensity ratio) shows a very good

correlation ($R^2 = 0.9971$), that could be used to estimate the calcium carbonate content, based on a standard curve and diffraction intensity ratio measurements.

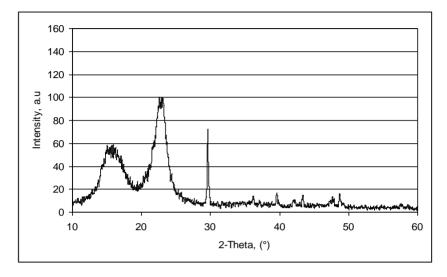
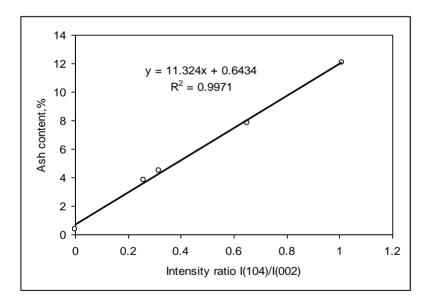


Figure 7. X-ray diffraction patterns of paper samples obtained by *in-situ* loading method.

Figure 8. Correlation between ratio of I104/I002 diffraction intensity and ash content of paper samples filled *in-situ* and washed with an acid solution.



3.2.3. Physical-Mechanical Properties of Paper Samples

Evolution of brightness and opacity obtained in the three series of experiments is shown in Figure 9. For about the same content of calcium carbonate in paper (see Figure 4), paper obtained from 100% resinous pulp with *in-situ* loading (RIS) has the brightness of about two percentual units higher than the reference obtained from the resinous with conventional loading. This difference is due to size and distribution of calcium carbonate particles: *in-situ* precipitation of determining retention agglomerated calcium carbonate particles and their retention in-between spaces. This also explains different values of opacity. The difference of brightness between pulp and *in-situ* loading (RIS, HIS) is due

exclusively to the brightness of powder pulp, which is lower for resinous. At the same time, this explanation is also sustained by the fact that differences disappear by increasing the percent of pulp without filling. After addition of pulp of resinous or pulp of hardwood without filling, the brightness and opacity decrease in all three cases, this is due mainly to reduction of calcium carbonate content.

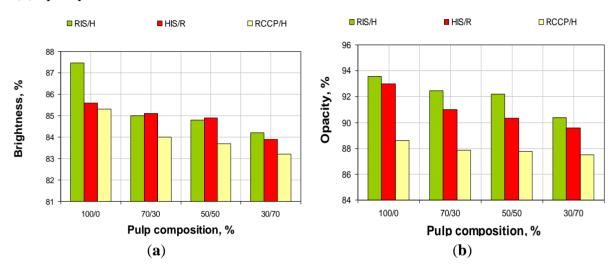
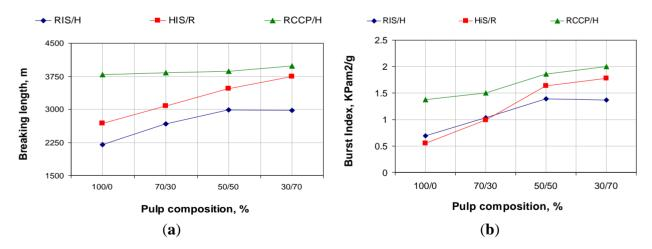


Figure 9. Evolution of properties in relation with pulp composition (**a**) brightness and (**b**) opacity.

3.2.4. Mechanical Strength Properties

Evolution of strength properties, shown by the breaking length and the burst index, are shown in Figure 10.

Figure 10. Evolution of mechanical properties in relation with pulp composition (a) breaking length; (b) burst index.



We notice that, at about the same calcium carbonate content in the initial paste, the paper obtained with filling of 100% fibers of resinous with *in-situ* loading show resistance indices lower then the reference (100% fibers of resinous with conventional loading by direct addition of calcium carbonate to cellulose fiber suspension). For the *in-situ* loading, most of the calcium carbonate is precipitate in the cell wall and lumen of pulp fibers, resulting in rigid fibers with surface binding (see Figure 2,

specific surface area). Differences between hardwood pulp with *in-situ* loading and resinous pulp with *in-situ* loading appear due to initial resistance characteristics of pulp without filling.

The breaking length and the burst index increase by adding pulp without filling. This is mainly due to the decrease of calcium carbonate content. It is also due to the active fiber, which contributes to the increase of specific surface are and the WRV number (see Figures 2 and 3).

4. Conclusions

In this study, we investigated the use of hardwood and softwood cellulose fibers treated in the *in-situ* precipitation of calcium carbonate as an additive in the manufacture of printing papers to replace conventional filling.

Experiments planned for this purpose targeted paper pulp characteristics and paper sheets obtained with various fibers compositions, in which we varied the ratio between resinous and hardwood fibers additions with *in-situ* loading and adding resinous or hardwood fibers without filling.

Results were analyzed by comparing them with a references series, in which we varied the report between resinous fibers with 40% addition of precipitated calcium carbonate (conventional loading) and hardwood fibers without filling, observing that:

Retention level of calcium carbonate content in paper is greater for *in-situ* loading, compared with conventional loading, and addition of untreated fibers leads to improvement of retention for *in-situ* loading and makes it worse for conventional filling.

Compared with conventional loading, at same content of calcium carbonate, fiber addition with *in-situ* loading (resinous or hardwood) leads to an increase in brightness and especially in paper opacity.

Fibers of *in-situ* loading lead to higher porosity structures, and adding untreated fibers allows the control of this characteristic because air permeability of paper decreases linearly with the increase of fibers without filling, regardless of whether they are resinous or hardwood.

Compared with conventional loading, at same content of calcium carbonate, mechanical strength properties for *in-situ* loading are lower because calcium carbonate precipitation in cell wall pores and in fiber's lumen leads to fibers with lower specific surface area and water retention value. However, strength properties are improved by addition of fibers without filling, so those can be optimized over the other paper characteristics.

The analysis of the X-ray diffraction patterns and SEM images show that the calcium carbonate particulates present a typical calcite diffraction pattern, with precipitation occurring in both the lumen and the wall pores of the cellulose fibers.

The main conclusion is that *in-situ* loading fibers, no matter if they are resinous or hardwood, can be used as an additive for optimizing printing paper properties, especially the relation between resistance and optical properties.

Acknowledgments

The research leading to these results has received funding from the European Union's Seventh Framework Program (FP7/2007-2013) under grant agreement n °264115-STREAM.

Conflicts of Interest

The authors declare no conflict of interest.

References

- 1. Allen, G.G.; Ritzenthales, P. The microporosity of pulp: The properties of paper made from pulp fiber internally filled with calcium carbonate. *Tappi J.* **1992**, *75*, 239–244.
- Scallan, A.M.; Middleton, S.R. The Preparation of Lumen-Loaded Pulp. In *Papermaking Raw Materials, Their Interaction with the Production Process and Their Effect on Paper Properties*; Punton, V., Ed.; Mechanical Engineering Publications Limited: London, UK, 1985; Volume 2, pp. 613–630.
- 3. Laufmann, M. Pigments as Fillers. In *Handbook of Paper and Board*; Holik, H., Ed.; Wiley-Vch Verlag GmbH & Co. KGaA: Weinheim, Germany, 2006, pp. 89–103.
- 4. Ciobanu, M.; Bobu, E. Improving the recycleability of priting paper by *in-situ* filler loading. *Environ. Eng. Manag. J.* **2009**, *8*, 307–313.
- 5. Kumar, P.; Negi, Y.S.; Pal Singh, S. Filler loading in the lumen or/and cell wall of fibers—A literature review. *BioResources* 2011, *6*, 3526–3546.
- 6. Subramanian, R.; Henrik, F.; Paulapuro, H. Precipitated calcium carbonate (PCC)—Cellulose composite filler; Effect of PCC particle structure on the production and properties of uncoated fine paper. *BioResources* **2007**, *2*, 91–105.
- 7. Bobu, E.; Ciocântă, R.; Ciobanu, M. Rendering functional the white mineral pigments in order to increase the efficiency of the process of filling paper. *Bull. Polytech. Inst. Iasi* **2007**, *53*, 93–100.
- 8. Kumar, P.; Negi, Y.S.; Singh, S.P. Offset printing behavior of bagasse and hardwood paper sheets loaded by *in-situ*. *BioResources* **2011**, *6*, 207–218.
- 9. Gill, R.A. *Filler for Papermaking in Applications of Wet End Paper Chemistry*; Blackie Academic and Professional: London, UK, 1995; pp. 54–66.
- 10. Bobu, E.; Popa, V.I. *Chemical Colloidal Processes for Papermaking*; CERMI Publishing House: Iasi, Romanian, 1998.
- 11. Sinke, A.P.H.; Westenbroek, A. How to Deal with the Effects of Recycling? In Proceedings of the 8th Pira Paper Recycling Technology Conference, Prague, Czech Republic, 17–18 February 2004.
- Li, L.; Collis, A.; Pelton, R. A new analysis of filler effects on paper strength. J. Pulp Pap. Sci. 2002, 28, 267–273.
- Sivén, S.; Silenius, P.; Lindström, M. Precipitation of Calcium Carbonate within Pulp Fiber Walls by Means of Carbon Dioxide Process at Low Pulp Consistency. Lappeenranta University of Technology: Lappeenranta, Finland, 1996.
- Silenius, P. Improving the Combinations of Critical Properties and Process Parameters of Printing and Writing Papers and Paperboards by New Paper-Filling Methods; Reports, Series A 14; Helsinki University of Technology, Laboratory of Paper Technology: Espoo, Finland, 2002.
- Doelle, K.; Heise, O.; Klungness, J.H.; AbuBakr, S.M. Lightweight, High-Opacity Bible Paper by Fiber Loading. In Proceedings of the Specialty & Technical Papers Europe 2000 Conference, Berlin, Germany, 21–23 June 2000.

- 16. Subramanian, R.; Fordsmand, H.; Paltakari, J.; Paulapuro, H. A new composite fine paper with high filler loading and functional cellulosic microfines. *J. Pulp Pap. Sci.* **2008**, *34*, 146–152.
- 17. Bobu, E.; Ciobanu, M. Paper loading by *in-situ* precipitation of calcium carbonate. *Cell. Pap.* **2007**, *56*, 12–22.
- 18. Fatehi, P.; Shen, J.; Hamdan, F.; Ni, Y. Improving the adsorption of lignocelluloses of prehydrolysis liquor on precipitated calcium carbonate. *Carbohydr. Polym.* **2013**, *92*, 2103–2110.
- 19. Kim, H.; Kim, C.H.; Seo, J.M.; Lee, J.Y.; Kim, S.H.; Park, H.J.; Kim, G.C. Use of modified lignocellulosic fillers to improve paper properties. *Appita J.* **2011**, *64*, 338–343.
- 20. Louren ço, A.F.; Gamelas, J.A.F.; Zscherneck, C.; Ferreira P.J. Evaluation of silica-coated PCC as new modified filler for papermaking. *Ind. Eng. Chem. Res.* **2013**, *52*, 5095–5099.
- 21. Paukszta, D.; Borysiak, S. The influence of processing and the polymorphism of lignocellulosic fillers on the structure and properties of composite materials—A review. *Materials* **2013**, *6*, 2747–2767.
- 22. Missoum, K.; Belgacem, M.N.; Bras, J. Nanofibrillated cellulose surface modification: A review. *Materials* **2013**, *6*, 1745–1766.
- 23. Ciobanu, M.; Bobu, E.; Ciolacu, F. *In-situ* cellulose fibers loading with calcium carbonate precipitated by different methods. *Cellul. Chem. Technol.* **2010**, *44*, 379–387.
- 24. Chauhan, S.V.; Singh, P.S.; Pramod, K.B. Fiber loading of hardwood pulp by *in-situ* precipitation of aluminosilicate. *BioResources* **2007**, *2*, 560–571.
- Harja, M.; Ciocîntă, R.C.; Creţescu, I.; Apostolescu, M.; Bărbuţă, M. Crystal growth of calcium carbonate with various morphologies from residual calcium chloride solution. *Rev. Chim.* 2009, 60, 1025–1031.
- Harja, M.; Ciocîntă, R.C.; Barbuta, M.; Rusu, L.; Simion, A.I.; Bistricianu, I.L. CaCO₃ controllable synthesis by double exchange method using CaCl₂ residual solutions. *Environ. Eng. Manag. J.* 2010, *9*, 1571–1577.
- 27. Harja, M.; Cimpeanu, C.; Bucur, R.D. The influence of hydrodynamic conditions on the synthesis of ultra-thin calcium carbonate. *J. Food Agric. Environ.* **2012**, *10*, 1191–1195.
- 28. Harja, M.; Creţescu, I.; Rusu, L.; Ciocîntă, R.C. The influence of experimental factors of calcium carbonate morphology prepared by carbonation. *Rev. Chim.* **2009**, *60*, 1258–1263.
- 29. Japan Tappi Standard; Japan Tappi: Tokyo, Japan, 1979; Volume 3, pp. 65–67.
- Obrocea, P.; Bobu, E.; Gavrilescu, D. *Paper Technology. Practical Applications* (in Romanian). Publishing House Rotaprint I. P.: Iasi, Romanian, 1987; pp. 67–130.

© 2013 by the authors; licensee MDPI, Basel, Switzerland. This article is an open access article distributed under the terms and conditions of the Creative Commons Attribution license (http://creativecommons.org/licenses/by/3.0/).