



# Article Eco-Friendly Fired Brick Produced from Industrial Ash and Natural Clay: A Study of Waste Reuse

Neslihan Doğan-Sağlamtimur <sup>1</sup>,\*<sup>1</sup>, Ahmet Bilgil <sup>2</sup>, Magdalena Szechyńska-Hebda <sup>3,4</sup>, Sławomir Parzych <sup>5</sup> and Marek Hebda <sup>5</sup>

- <sup>1</sup> Department of Environmental Engineering, Niğde Ömer Halisdemir University, 51240 Niğde, Turkey
- <sup>2</sup> Department of Civil Engineering, Niğde Ömer Halisdemir University, 51240 Niğde, Turkey; abilgil@ohu.edu.tr
- <sup>3</sup> The Franciszek Górski Institute of Plant Physiology Polish Academy of Sciences, Niezapominajek 21, 30-239 Cracow, Poland; szechynska@wp.pl
- <sup>4</sup> The Plant Breeding and Acclimatization Institute—National Research Institute, Radzików, 05-870 Błonie, Poland
- <sup>5</sup> Institute of Materials Engineering, Faculty of Material Engineering and Physics, Cracow University of Technology, Warszawska 24, 31-155 Cracow, Poland; slawomir.parzych@pk.edu.pl (S.P.); mhebda@pk.edu.pl (M.H.)
- \* Correspondence: neslihandogansaglamtimur@gmail.com or nds@ohu.edu.tr

**Abstract**: Bottom ash (BA) is an industrial solid waste formed by the burning of coal. The environmental problems and storage costs caused by this waste increase with every passing day. In this study, the use of BA as an additive (clay substitute) in fired brick production was investigated. The study consisted of two stages. In the first stage, cylinder blocks were produced from clay used in brick production. The second stage was the examination of the experimental substitution of clay with 10, 20, 30 and 40% BA. Samples were fired at 900, 1000, 1100 and 1150 °C to produce fired brick samples. The unit weight, compressive strength (before and after freeze–thawing) and water absorption were analyzed for the samples. The unit weight values decreased in the samples containing BA. The mechanical properties met the conditions prescribed in the relevant standards; i.e., all of the samples fired at 1100 and 1150 °C had a sufficient compressive strength over 20 MPa. The high potential of fired bricks for the construction industry was proved. BA can be used as a clay substitute, while the developed protocol can be used to effectively produce fired bricks.

Keywords: bottom ash; clay; environment; fired brick; reuse; waste

### 1. Introduction

Today, many countries are in the process of rapid industrial development. In spite of the benefits of industrial development, some negative effects are a fact that certainly cannot be ignored. Millions of tons of residual waste, and that produced each year, contributes substantially to environmental disasters. Among other factors, rapid growth in construction activities increases construction waste problems around the world. To reduce these negative impacts, a comprehensive understanding of construction waste generation and management is needed. On the other hand, the construction industry can consume waste in very high volumes. The evaluation of these wastes as construction materials, preventing an increase in waste stocks, is the subject of many scientific studies [1–5].

As in many countries, coal is preferred as a source of energy for the industrial development of Turkey. One of the negative consequences of coal usage for humanity and for the environment is the waste ash problem. Generally, Turkey has low-calorie coal deposits and excessive bottom ash (BA) resulting from its use. Very little of this huge amount of BA is used in the production of cement and concrete [6]. This waste cannot be managed appropriately. Reusing this waste ash through beneficial recovery mechanisms can be of



Citation: Doğan-Sağlamtimur, N.; Bilgil, A.; Szechyńska-Hebda, M.; Parzych, S.; Hebda, M. Eco-Friendly Fired Brick Produced from Industrial Ash and Natural Clay: A Study of Waste Reuse. *Materials* **2021**, *14*, 877 . https://doi.org/10.3390/ma14040877

Academic Editor: Neven Ukrainczyk Received: 30 December 2020 Accepted: 8 February 2021 Published: 12 February 2021

**Publisher's Note:** MDPI stays neutral with regard to jurisdictional claims in published maps and institutional affiliations.



**Copyright:** © 2021 by the authors. Licensee MDPI, Basel, Switzerland. This article is an open access article distributed under the terms and conditions of the Creative Commons Attribution (CC BY) license (https:// creativecommons.org/licenses/by/ 4.0/). importance in terms of both environmental protection and economic gains. As the coal ash has an organic structure, it can be used in the production of clay bricks.

In many studies focused on fired clay bricks, it has been reported that there is a strong relationship between density, porosity and thermal conductivity. Clay brick, when substituted with an organic substance of very low heat conductivity, has a higher porosity and reduced density. These properties vary widely depending on the production conditions, including the drying and firing temperatures, firing time or type of oven used for firing. The particle size also has a considerable effect on the thermal conductivity. During firing, the added matter is consumed, leaving voids that increase the porosity [7].

Suitable physical and mechanical properties as well as good insulation behavior are required for bricks. Fired clay bricks are mostly used to form enclosures; therefore, their properties should ensure good insulation. Buildings' thermal energy, required for the heating and air conditioning of buildings, accounts for approximately 40% of the overall energy consumed in the world. This represents 36% of the global CO<sub>2</sub> emissions [8,9], and previous studies estimate that 50% of this energy is lost through walls [9,10].

Çiçek and Tanrıverdi [11] investigated the possibilities of BA for its use in low- and high-thermal-insulation bricks. The researchers tested brick samples produced using the curing method for mixtures of fly ash (FA), sand and hydrated lime with steam at high pressures, and obtained positive results. Kızgıt et al. [12] investigated the possible usage of FA in the Çatalağzı Thermal Plant (Turkey) for fired brick production and showed that bricks of appropriate quality can be produced by mixing 30 to 40% FA with brick material. Similarly, Bai et al. [13] found that concretes with the natural sand replaced with 30% BA had compressive strengths ranging from 40 to 60 N/mm<sup>2</sup> without the drying shrinkage properties of the concrete being detrimentally affected. They also reported that the processability, carbonation and water absorption percentage were increased, whereas the chloride permeability was decreased. Yüksel et al. [14] investigated the possible usage of BA as an aggregate in low-density briquette production. The positive results of the tests enabled directly applying the briquettes in the construction industry. Bentli et al. [15] added 2.5%, 5%, 10% and 15% FA to brick paste and found that this additive increased the unit weight, and caused no significant changes in the drying, firing and total shrinkage, while decreasing the water absorption and compressive strength of fired bricks. By contrast, Linling et al. [16] found that FA added to brick paste as an alternative to clay increased the compressive strength value, decreased the water absorption, eliminated the cracking, and increased the freeze-thaw resistance for the bricks fired at 1050 °C. Topçu and Işıkdağ [17] added perlite to bricks produced from clay in different ratios. The bricks containing 24% perlite showed the best unit weight and heat permeability, bricks containing 30% perlite showed the best compressive strength, and bricks containing 31% perlite exhibited the best shrinkage. Demir [18] added inflammable organic materials including sawmill powder, tobacco pulp and grass to clay in 0%, 2.5%, 5% and 10% ratios by weight. It was found that organic material has significant effects on the mechanical properties and porosity formation in the clay structure.

Scientists have used different methods [19] to increase the porosity in modern brick production. A wide variety of waste materials have also been tested as sources of additives, including paper production residue [20]; cigarette butts [21]; rice husk ash [22,23]; kraft pulp production residue [24]; waste tea [25]; sawdust [26]; vine shoots [27]; vegetable matter [28]; pineapple leaf fibers [29]; organic matter [7]; sugarcane bagasse ash waste [30]; incorporated biomasses [31]; corn cobs [32]; organic and inorganic wastes [33]; ice husks, sawdust, coir pith and fly ash [16,34–38]; granite sawing wastes [39]; municipal solid waste incinerator slag [40]; kaolin fine quarry residue, granulated blast-furnace slag and granite–basalt fine quarry residue [41]; Waelz slag and waste foundry sand [42]; industrial nanocrystalline aluminum sludge [43]; waste glass [44]; construction and demolition waste [45]; and crumb rubber, cement kiln dust, mine tailings, slags, wood sawdust, cotton waste, limestone powder and petroleum effluent treatment plant sludge [19,46–48].

The methods used to make bricks from clay include molding, dry pressing and extrusion. Once the bricks take their form, they are dried and fired in a kiln. Properly fired clay bricks have many desirable qualities, including high compressive strength, a porosity that allows them to absorb and release moisture, fire resistance, insulative properties regarding both heat and sound, and durability under a wide range of temperatures and weather conditions. The desirable characteristics of bricks include uniformity in color, size and shape, and they should be free from cracks and flaws. In addition, the compressive strength of bricks should be suitable for their intended use [49].

Although many studies have been conducted, the commercial production of bricks from waste materials is still very limited [50]. This study concerns eco-friendly fired brick production by applying BA from the international Göknur Foodstuff Co. Niğde Factory (Niğde, Turkey) (BA<sub>GFCNF</sub>) and clay from the Kolsuz Region at Niğde Province (C<sub>NKR</sub>). BA<sub>GFCNF</sub>, unused or discarded, can cause environmental pollution; however, we proved that it can be applied as an additive to produce lightweight bricks used in construction technology. Using waste ash resolves the environmental problems, allows manufacturers to replace raw material inputs from natural resources with reused materials, and reduces resource depletion, thus contributing to circular economy, zero waste, green engineering and sustainable development approaches.

## 2. Materials and Methods

#### 2.1. Materials

The raw materials used for the study were BAGFCNF and CNKR. Approximately 50 tons/day (17,000–19,000 tons/year) of  $BA_{GFCNF}$  is generated as a result of burning coal for energy purposes and sent to the Landfill of Niğde Municipality (Turkey) from the factory. The field area with clay is located in the northwest of NKR on the Niğde-Adana highway running for 40 km across Niğde Province. For the study, BAGECNF was supplied by the factory, while  $C_{NKR}$  was collected from different points of the field in pellet form with various sizes of particles. The BAGFCNF and CNKR were brought to the Waste Technologies Laboratory of Niğde Ömer Halisdemir University, and samples were prepared. Then, chemical and physical analyses were carried out in the materials laboratory of the CIMSA Cement Factory Inc. in Nigde, Turkey. The results of the chemical analysis determined by Panalytical/Zetium XRF (Malvern Panalytical, Malvern, UK) performed for the raw materials (in oxides wt%; experimental error,  $\pm 0.05$  wt%) are given in Table 1. The amounts of CaO, SO<sub>3</sub>, Al<sub>2</sub>O<sub>3</sub> and Fe<sub>2</sub>O<sub>3</sub> were significantly higher (>400, 80, 9 and 5%, respectively) in  $BA_{GFCNF}$  than in  $C_{NKR}$ , and the other components were much lower (<9%), respectively. The other components, SiO<sub>2</sub>, MgO, and K<sub>2</sub>O, were significantly lower (<55, 20 and 20%, respectively).

Compounds	Amount (%)		
componinte	BA <sub>GFCNF</sub>	C <sub>NKR</sub>	
SiO <sub>2</sub>	27.36	50.97	
$Al_2O_3$	12.68	11.58	
$Fe_2O_3$	8.23	7.77	
CaO	39.31	9.40	
MgO	0.74	3.90	
Na <sub>2</sub> O	1.88	1.83	
K <sub>2</sub> O	0.43	2.31	
$SO_3$	5.94	3.13	
Others	3.43	9.11	

Table 1. Chemical compositions of the raw materials used in this study.

The compact unit weight of the BA<sub>GFCNF</sub> was  $\gamma = 0.89$  g cm<sup>-3</sup>. The amount of flammable material in this ash was 43% after heat treatment at 800 °C for two hours. C<sub>NKR</sub> pellets were sieved through a 500 µm square-mesh sieve to remove sand and pebbles from

the ground samples. The compact unit weight (UW) value of the  $C_{NKR}$  was found to be  $\gamma = 1.67$  g cm<sup>-3</sup>; the percentage of flammable material was 0.5%.

The fired bricks produced in this study were  $190 \times 90 \times 50 \text{ mm}^3$  in size. The weight of an individual brick having the maximum UW (FB<sub>0-900</sub>) was 1.62 kg. Therefore, the weight of all the samples in this study was under 3 kg.

A sieve analysis (UTEST UGT0411, Ankara, Turkey) was used to determine the particle size distributions of the BA<sub>GFCNF</sub> and C<sub>NKR</sub> (Figure 1). The median diameter (d<sub>50</sub>), which is the value of the particle diameter at 50% in the cumulative distribution, was approximately 225 and 155  $\mu$ m for BA<sub>GFCNF</sub> and C<sub>NKR</sub>, respectively. The range of the apparent particle density on an oven-dried basis of BA<sub>GFCNF</sub> was 1.9–2.1 g cm<sup>-3</sup>, and that of C<sub>NKR</sub> was 1.8–2.5 g cm<sup>-3</sup>.

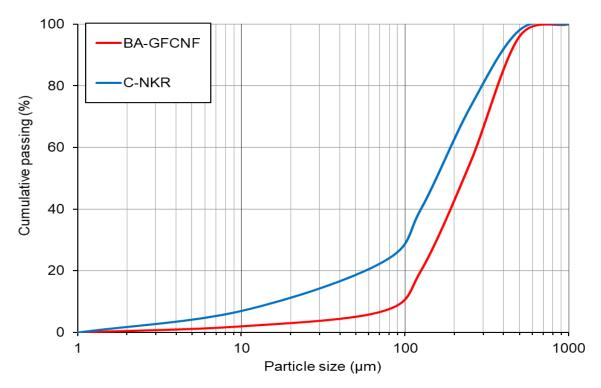


Figure 1. Particle size distributions of the BA<sub>GFCNF</sub> and C<sub>NKR</sub>.

#### 2.2. Methods

The study was conducted in two stages. In the first stage,  $C_{NKR}$  (0% BA<sub>GFCNF</sub>) was used to produce the fired brick control samples. These samples were used for the comparative analysis during the second stage of the study, which comprised the production of  $C_{NKR}$  and  $BA_{GFCNF}$  mixtures in the ratios 1:10, 2:8, 3:7 and 4:6.

The protocol for fired brick production included the following steps: (1) BA<sub>GFCNF</sub> and C<sub>NKR</sub> were oven dried, and a visual examination was applied to determine the consistencies of all the mixtures; (2) the UW values were determined for the mixtures; (3) the stirring of the mixtures for 3 min at low revolutions was carried out using a table type mixer (UTEST UTG-0130, Ankara, Turkey); (4) tap water was added, and the mixtures were stirred to a moist consistency for the next 3 min; (5) the one-step filling of a cylindrically shaped mold ( $\varphi = 7$  cm and h = 12 cm) with the mixtures was performed with care in order to prevent layer and crack formation; (6) a pressure of about 2 kg cm<sup>-2</sup> was applied with a laboratory press (UTEST UTC-5700, Ankara, Turkey); (7) the samples were dried in the oven at 105 ± 5 °C for 24 h; (8) the samples were fired at 900, 1000, 1100 and 1150 °C for 2 h (with a 2.5 °C/min heating/cooling rate) in a laboratory oven (Kaleo RS150, Kütahya, Turkey). The temperature profiles used for the brick firing are shown in Figure 2.

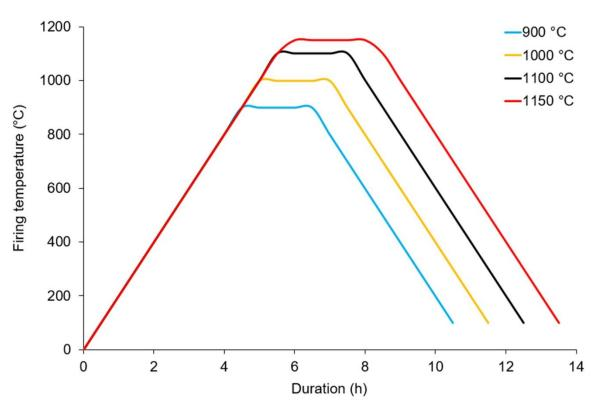


Figure 2. Temperature profiles used for brick firing.

Forty-five samples were produced for each type of firing (a total of 180 samples). In each group, 3 samples were used for freeze–thaw resistance tests, and 3 samples were used for the determination of physical and mechanical properties. One set of samples served as a control.

The properties of the fired bricks were tested using Turkish standards and European norms (TS EN): the unit weight (UW) with TS EN 772-13; water absorption (WA) with TS EN 772-11; compressive strength (CS) with TS EN 772-1 + A1; freeze–thaw resistance with TS EN 772-18 [51–55]. The porosity or void fraction was a measure of the "empty" spaces in a material and is expressed as a fraction of the volume of voids over the total volume. The WA of the samples by volume were calculated, which also represent the apparent porosity [56].

For the calculation of the firing shrinkage (FS), the following equation was used:

$$S_{f} = W_{f} - W_{od} / W_{od} \times 100 \,(\%) \tag{1}$$

where W<sub>f</sub> is the sample weight after firing, and W<sub>d</sub> is the sample weight after oven drying. For the calculation of the UW, the following equation was used:

$$\gamma = \frac{m_{ad}}{V_g} \left( g/cm^3 \right) \tag{2}$$

where  $m_{ad}$  is the air-dried mass, and  $V_g$  is the gross volume of the samples.

Using the data obtained, the WA values of the samples by volume (A<sub>w</sub>) were calculated:

$$Aw = \frac{m_{sa} - m_d}{m_{sa} - m_s} 100 \,(\%)$$
(3)

where m<sub>sa</sub> is the saturated mass, m<sub>d</sub> is the dried mass, and m<sub>s</sub> is the sample mass (according to Archimedes' principle, water scale).

For the calculation of the CS, the following equation was used:

$$\sigma = \frac{F}{A}(MPa) \tag{4}$$

where F is the load applied, and A is the area.

For the calculation of the compressive strength after freezing (CS-AF), the following equation was used:

$$\Delta f = \frac{f_s - f_{af}}{f_s} 100 \,(\% \,\text{MPa}) \tag{5}$$

where  $f_s$  is the CS of the samples, and  $f_{af}$  is the samples' CS-AF.

#### 3. Results and Discussion

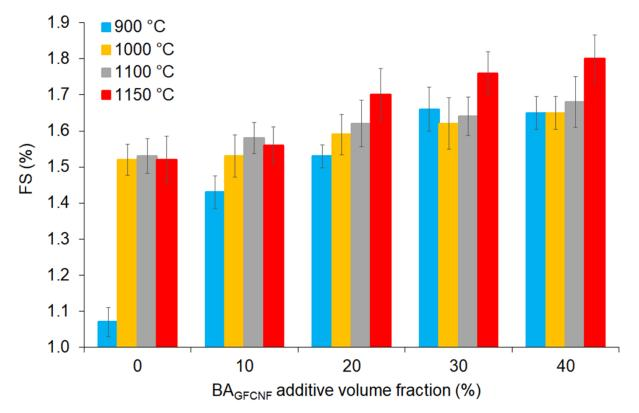
Major components of clay minerals are aluminum, silicon and oxygen. As their ratio changes in different types of clays, the firing time and temperature should be optimized each time. Similarly, high-alumina-containing ash is a good candidate from waste materials for synthesizing mullite ceramics; thus, it can be used to fabricate insulation refractories and ceramic tiles. Silicon carbide is an encouraging non-oxide ceramic, and silica-rich wastes are favorably used in order to obtain glass or glass ceramic [57,58]. In our studies, we compared brick samples prepared with different compositions of clay (50.97% SiO<sub>2</sub>; 11.58% Al<sub>2</sub>O<sub>3</sub>) vs. BA (12.68% SiO<sub>2</sub>; 27.36% Al<sub>2</sub>O<sub>3</sub>) and fired at various temperatures. The feasibility of using a high amount of BA, even up to 60 wt%, as an alternative raw material in clay-based ceramic compositions and their higher strength and density values with increasing temperature were shown [59]. For our study, we chose contents of BA addition in the range 0 to 40%, and the temperature ranged from 900 to 1150 °C.

Under visual examination, deformation, cracks or color changes were not observed in the samples fired at 900, 1000 and 1100 °C. However, color changes developed in the samples fired at 1150 °C. Usually, brick achieves its color through the minerals in the fired clay. This provides a durable color that never fades or diminishes. The color change suggests that the firing temperature of 1150 °C was too high. It caused phase changes during the firing process, and thus, the temperature was not suitable for this type of raw material. Probably, metallic oxides, which act as fluxes promoting the fusion of the particles at lower temperatures (particularly those of iron, magnesium and calcium), can influence the color of bricks fired at temperatures exceeding the optimum. One can consider the cooling time as a factor that can influence changes in color development. After the firing temperature had peaked and was maintained for a prescribed time, the cooling process began, an important stage in brick manufacturing. The rate of cooling has a direct effect on color. However, the cooling time and its kinetics were the same during our experiment, supporting our statement and suggesting that the temperature optimum should be carefully chosen to help control color during manufacturing a certain brick body.

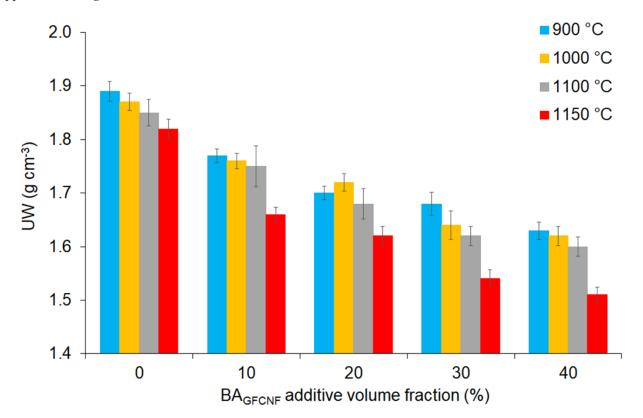
The collective results of the tests applied on the fired bricks during the production process in this study are given in Table 2 and subsequent Figures 3–6. Table 2 also presents the statistics of the standard error and the significance determined by Student's t-test. In most cases, for the UW, CS and CS-AF but not for the FS, WA and *p*, low *p* values (denoted by one, two or three asterisks) were obtained. This confirmed significant differences from FB0 within each set of samples produced from  $C_{NKR}$  and  $BA_{GFCNF}$  mixtures at the different ratios and fired at the same temperature as well as from FB900 within each set of samples produced from a  $C_{NKR}$  and  $BA_{GFCNF}$  mixture at the same ratio and fired at different temperatures. Therefore, different methods of fired brick production that include different composition or temperature factors (particularly the highest ones) provide divergent analytical results and final product properties.

**Table 2.** Physical and mechanical properties of the fired brick samples produced from  $BA_{GFCNF}$  and  $C_{NKR}$  mixture. Subscripts in the sample descriptions indicate  $BA_{GFCNF}$  volume fraction (0–40%) and firing temperature (900–1150 °C), respectively. FS, firing shrinkage; UW, unit weight; WA, water absorption; *p*, porosity; CS, compressive strength; CS-AF, compressive strength after freezing. The results are the means of three measurements; data are presented as mean  $\pm$  standard error; blue asterisks represent significant differences from FB0 within each set of samples produced from  $C_{NKR}$  and  $BA_{GFCNF}$  mixtures at the different ratios and fired at the same temperature; red asterisks represent significant differences from FB900 within each set of samples produced from  $C_{NKR}$  and  $BA_{GFCNF}$  mixture at the same ratio and fired at different temperatures; the significance was determined by Student's *t* test (\*, *p* < 0.05; \*\*, *p* < 0.01; \*\*\*, *p* < 0.005); ns, not significant).

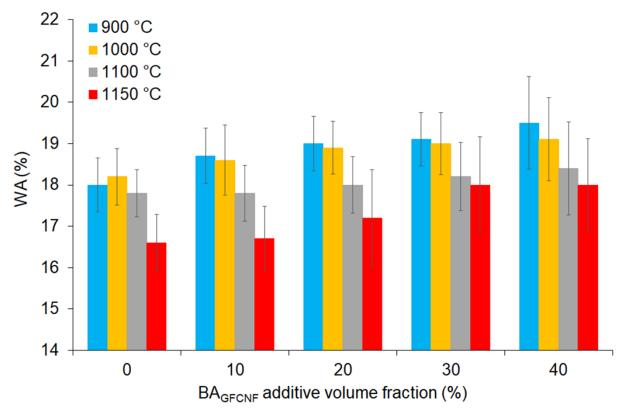
	,				
Samples	FS	UUW	WWA/p	CS	CS-AF
Samples	(%)	(γ, g/cm <sup>3</sup> )	(%)	(σ, MPa)	(σ <sub>F</sub> , MPa)
FB <sub>0-900</sub>	$1.07\pm0.04$	$1.89\pm0.02$	$18.00\pm0.65$	$15.30\pm0.78$	$10.80\pm0.70$
FB <sub>10-900</sub>	$1.43\pm0.05$	$1.77\pm0.01$	$18.70\pm0.67$	$12.70\pm1.17$	$9.00\pm0.56$
1 <sup>-</sup> D <sub>10</sub> -900	***	***	ns	***	ns
FB <sub>20-900</sub>	$1.53 \pm 0.03$	$1.70 \pm 0.01$	19.00 ± 0.66 *	$11.90 \pm 0.72$	$8.20 \pm 0.46$
FB <sub>30-900</sub>	$1.66 \pm 0.06$	$1.68 \pm 0.02$	$19.10 \pm 0.65$	10.20 ± 0.39	$7.10 \pm 0.53$
	$1.65\pm0.05$	$1.63 \pm 0.02$	$19.50\pm1.12$	$8.20\pm0.32$	$6.20\pm0.36$
FB <sub>40-900</sub>	***	***	ns	***	***
ED	$1.52\pm0.04$	$1.87\pm0.02$	$18.20\pm0.68$	$18.00 \pm 1.08$	$14.83\pm0.70$
FB <sub>0-1000</sub>	***	ns	ns	*	*
FB <sub>10-1000</sub>	$1.53\pm0.06$	$1.76\pm0.01$	$18.60\pm0.85$	$14.20\pm1.47$	$9.30\pm0.46$
1 D10-1000	ns/ns	***/ns	ns/ns	* / ***	**/ns
FB <sub>20-1000</sub>	$1.59\pm0.06$	$1.72 \pm 0.02$	$18.90 \pm 0.64$	$13.80 \pm 0.57$	$10.10 \pm 0.90$
20-1000	ns/ns	***/***	*/ns	***/*	**/ns
FB <sub>30-1000</sub>	$1.62 \pm 0.07$	$1.64 \pm 0.03$	$19.00 \pm 0.75$	$13.10 \pm 0.41$	$9.90 \pm 0.87$
	$^{*}/ns$ 1.65 $\pm$ 0.05	$^{***}/ns$ 1.62 $\pm$ 0.02	ns/ns 19.10 ± 1.00	***/ <mark>ns</mark> 11.63 ± 0.51	*/* 7.80 ± 0.36
FB <sub>40-1000</sub>	$1.05 \pm 0.05$ */ns	$1.02 \pm 0.02$	$\frac{19.10 \pm 1.00}{\text{ns/ns}}$	11.05 ± 0.51 *** /***	7.00 ± 0.00 *** /*
	/ 115	/115	115/115	/	/
	$1.53\pm0.05$	$1.85\pm0.02$	$17.83\pm0.57$	$20.40 \pm 1.12$	$13.90\pm0.72$
FB <sub>0-1100</sub>	***	ns	ns	***	***
ED	$1.58\pm0.04$	$1.75\pm0.04$	$17.83\pm0.67$	$21.90 \pm 1.15$	$17.80\pm0.61$
FB <sub>10-1100</sub>	ns/*	***/ns	ns/ns	ns/***	*/***
FB <sub>20-1100</sub>	$1.62\pm0.06$	$1.68\pm0.03$	$18.00\pm0.68$	$22.80\pm0.68$	$19.13\pm0.60$
<b>1 D</b> <sub>20</sub> -1100	ns/*	***/ns	ns/ns	* / ***	*** / ***
FB <sub>30-1100</sub>	$1.64\pm0.05$	$1.62\pm0.02$	$18.20\pm0.83$	$26.20 \pm 0.43$	$19.80\pm0.78$
1230-1100	*/ns	***/*	ns/ns	***/***	***/***
FB <sub>40-1100</sub>	$1.68 \pm 0.07$	$1.60 \pm 0.02$	$18.40 \pm 1.13$	$28.80 \pm 0.41$	$24.43 \pm 0.47$
10 1100	*/ns	***/ns	ns/ns	*** / ***	** / ***
	$1.52\pm0.07$	$1.82\pm0.02$	$16.60\pm0.68$	$23.40 \pm 1.33$	$16.50 \pm 0.70$
FB <sub>0-1150</sub>	1.52 ± 0.07 ***	1.02 ± 0.02 **	10.00 ± 0.00 ns	20.40 ⊥ 1.00 ***	10.30 ± 0.70 **
	$1.56\pm0.05$	$1.66\pm0.01$	$16.70 \pm 0.78$	$26.60\pm0.59$	$19.70\pm0.62$
FB <sub>10-1150</sub>	$\frac{1.00 \pm 0.00}{\text{ns}/*}$	*** /***	$\frac{10.70 \pm 0.70}{\text{ns}/*}$	** / ***	*** / ***
ED	$1.70\pm0.07$	$1.62\pm0.02$	$17.20 \pm 1.16$	$28.20\pm0.68$	$23.00\pm0.44$
FB <sub>20-1150</sub>	** / ***	*** / ***	ns/ns	*** / ***	*** / ***
EB	$1.76\pm0.06$	$1.54\pm0.02$	$18.00\pm1.16$	$31.50\pm0.74$	$25.03 \pm 1.30$
FB <sub>30-1150</sub>	** / *	*** / ***	ns/*	*** / ***	*** / ***
FB <sub>40-1150</sub>	$1.80\pm0.07$	$1.51\pm0.01$	$117.98\pm1.12$	$34.40\pm0.50$	$29.30\pm0.98$
40-1150	*** /*	*** / ***	*/*	*** / ***	** / ***



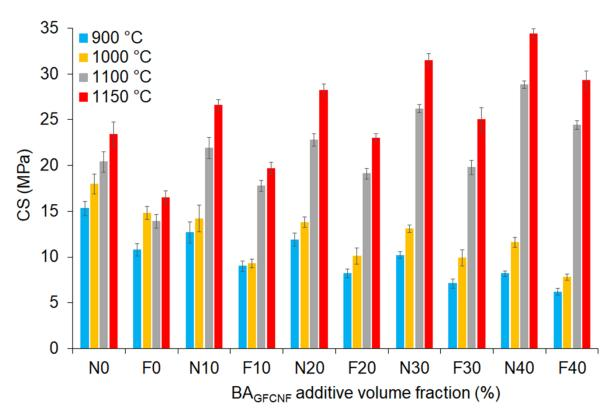
**Figure 3.** The values of FS depending on the BA<sub>GFCNF</sub> content, which ranged from 0 to 40%, and firing temperatures applied in the range of 900 to 1150  $^{\circ}$ C.



**Figure 4.** The values of UW depending on the BA<sub>GFCNF</sub> content, which ranged from 0 to 40%, and firing temperatures applied in the range of 900 to 1150  $^{\circ}$ C.



**Figure 5.** The values of WA depending on the BA<sub>GFCNF</sub> content, which ranged from 0 to 40%, and firing temperatures applied in the range of 900 to 1150 °C.



**Figure 6.** The values of CS (N) and CS-AF (F) of bricks after different temperature treatments (900–1150  $^{\circ}$ C). For N and F, numbers indicate BA<sub>GFCNF</sub> content.

The quality of the brick could be measured by examining the shrinkage of the samples. The shrinkage in the ceramic process is a significant parameter, since structural change and solidification, implying densification, may create tensions and failures in fired bricks [59]. All the FS values obtained for the fired bricks (Table 2 and Figure 3) were lower than 2%. The progressive addition of  $BA_{GFCNF}$  to the  $C_{NKR}$  causes an increase in the recorded shrinkage value, and the highest BAGFCNF volume fraction (30–40%) had the most significant influence on the parameter changes. This effect was similar at each of the applied firing temperatures; however, the higher the temperature, the higher the FS that was observed. The effect was mainly dependent on the combustion of carbon in the ash fraction and organic material in the clay fraction at elevated temperatures. Starting from 1100 °C, liquid phase sintering also becomes a very important mechanism [60]. It was emphasized that liquid phase sintering was existent if there was a liquid phase that coexists with particulate solids during the sintering process. The liquid phase can fill some internal pores by a diffusion mechanism, particularly if organic combustion changes the internal structure and forces. In the case of a solid state, the sintering process develops a new atomic bonding between particles, followed by grain growth, which creates a strong structure with significant shrinkage.

Figure 4 shows the UW values of the fired bricks as a function of the BAGFCNF content in the range of 0–40% and firing temperatures in the range of 900 to 1150  $^{\circ}$ C. The UW of the samples decreased significantly as the ratio of BAGFCNF to CNKR increased. It was found that the firing temperatures ranging from 900 to 1100  $^\circ$ C affected the UW slightly (in most cases, the differences were insignificant) in the sample groups having the same component ratio. However, the UW values significantly decreased in the samples fired at 1150 °C for all the mixture types (Table 2). This difference in the sintering behavior was related to the presence of a 43% residual carbon phase, as was shown after heat treatment at 800 °C for two hours. Further heat treatment led to the burning of this residual phase and was directly associated with an increase in porosity. An increased volume of voids formed during the combustion of carbon in the ash fraction and organic material in the clay fraction at elevated temperatures was also reported earlier [59]. The increased volume of voids can also result in improved thermal isolation properties. Good bricks should have low thermal conductivity so that houses keep cool in summer and warm in winter. Indeed, the thermal conductivity of the fired brick in our study was low (0.19 W m<sup>-1</sup> K<sup>-1</sup>). Therefore, the produced fired bricks could create a zone of thermal comfort within buildings.

Indeed, the WA provides more information for improved open porosity. It is believed that low values imply good resistance to the natural environment and the acceptable permeability of bricks [59]. The relationships between the WA, BAGFCNF content and firing temperatures are given in Figure 5. Although changes in the BAGECNF content and elevated temperatures affected the WA slightly, the WA decreased as the firing temperatures increased for each type of BA<sub>GFCNF</sub> and C<sub>NKR</sub> mixture. The most remarkable changes (statistically significant) were found at temperatures above 1100 °C. Considering the increase in shrinkage along with a temperature increase, the WA decrease confirmed that the liquid phase filled pores, but only in part, and the relatively light weight and structure of the bricks were maintained. It was related to the phase changes in the material. Generally, a clay-based material mixed with water (to make it soft and flexible) and other materials, squashed into shape and then fired at high temperature in a kiln (above 900 °C) turns into a compound called mullite. SiO<sub>2</sub> released according to the equation  $3(Al_2O_3.2SiO_2) \rightarrow 3Al_2O_3.2SiO_2 + SiO_2$  forms a glass phase with closed internal pores. This structure, related to ceramic [61], is waterproof. The voids surrounded with a ceramic structure prevented water penetration into the internal structure, and thus, water adsorption/desorption was inhibited in our samples. Indeed, the open porosity values were complementary to the WA results (Table 2). Similarly, the fired bricks with a high-volume ratio of FA presented a high CS and a low WA capacity, and with an increase in the firing temperature, the CS increased, and the WA decreased [34]. Therefore, the increase in the porosity can be controlled by the addition of BAGFCNF and temperature of firing.

Depending on the country, there are different standards specifying brick grades according to the CS values. For instance, withdrawn European standards specified a minimum strength of 5 MPa for burnt clay bricks (BS 3921, 1985; TS 705, 1985). Figure 6 shows that the CS values of the brick samples prepared with different contents of  $BA_{GFCNF}$  additive ranged from 10 up to 40%. It has been observed that along with an increase in  $BA_{GFCNF}$  content in the samples, the CS values decreased for the samples fired at 900 and 1000 °C. On the other hand, the samples with increase in CS values in comparison to the control sample, provided that the firing temperature was 1100 or 1150 °C. The differences were statistically significant, in both cases, for the  $BA_{GFCNF}$  content and firing temperature (Table 2). This effect was associated with the formation of a ceramic structure, the reactions between  $BA_{GFCNF}$  and  $C_{NKR}$ , and the formation of silicon carbide at temperatures above 1000 °C.

Figure 6 also presents the results of the freeze-thaw test, which was applied to determine the resistance of the samples to external factors. It was shown that the freeze-thaw test did not correlate the strength of the bricks with their frost resistance or the forms of damage [62]. By contrast, we found that similar to CS, the average CS-FA values were reduced after the freeze-thaw tests to 27, 26, 25 and 22% for the samples with 10, 20, 30 and 40% BAGECNE, respectively. Moreover, the samples fired at higher temperatures were less affected by the freeze-thaw test. This effect could be related to reduced porosity. Indeed, it has been shown that bricks become damaged after freeze-thaw tests in a specific way depending on their structure of porosity and the spatial arrangement of the texture components [62]. The freeze-thawing induces the effects of ice crystallization inside the porous system. Three forms of frost damage influence the final brick properties, namely, powdering, flaking and cracking. Bricks with relatively high shares of pores with diameters of  $1-10 \,\mu\text{m}$  in the total population of pores undergo these types of frost damage; i.e., they are characterized by a lack of frost resistance [62]. A continuous reduction in porosity and a significant increase in the pore fraction with a radius >1 mm occurred as the firing temperature rose and smaller pores coalesced. On the other hand, as the BAGFCNF content and firing temperatures increased, the samples tended to form silicon carbide and a ceramic structure, which caused a higher resistance to the freezing temperatures. Considering the CS values, it was proved that the fired bricks comply with the standards, and they can be used as wall elements. In fact, according to ASTM C67 (1992) [63], the minimum required CS for a paving brick subjected to light traffic is 17.2–20.7 MPa. ASTM C62 (2005) [64] for building and facing bricks, respectively, correlate the CS with the weathering resistance, specifying a minimum value of 20.7 MPa, for the bricks to not be susceptible to degradation. In these terms, all the samples, regardless of the compositions, fired at 1100 and 1150  $^{\circ}$ C should be durable against severe weathering. Moreover, the FB<sub>40-1100</sub>, FB<sub>20-1150</sub>, FB<sub>30-1150</sub> and  $FB_{40-1150}$ , samples also met these requirements after the freezing measurements.

The optimized protocol for producing fired bricks with the addition of BA and their improved properties enable using them in construction technology. In Turkey, bricks are covered (plastered) and do not come into direct contact with water; thus, no efflorescence test was performed. Therefore, the TS EN 772-5 standard (Methods of test for masonry units—Part 5: Determination of the active soluble salts content of clay masonry units) was withdrawn as a standard. However, the improved properties of the fired bricks produced during our studies include lower wettability (water impermeability), indicating possibilities of the extended or alternative application of lightweight structural elements. Additionally, for the further reduction of the WA of the fired bricks, applying resin or polymer material on their surfaces can be considered. It is worth mentioning that fired brick production was also tried at 800 °C; however, in the freeze—thaw test, the samples crumbled. Therefore, production without firing from our waste BA and clay is not suitable. Higher temperatures did not improve the properties of the fired brick. Therefore, the applied temperature range was selected correctly. Further experiments can be considered to allow optimizing the protocol steps in detail.

## 4. Conclusions

Turkey has low-calorie coal deposits and excessive BA resulting from its use. We address the reusing of this waste through beneficial recovery mechanisms. The manuscript reports successful fired brick production from C<sub>NKR</sub> substituted with BA<sub>GFCNF</sub> (0, 10, 20, 30 and 40%) by using thermal processes (900, 1000, 1100 and 1150 °C). The protocol for fired brick production should include the following steps: the oven drying of BAGECNF and  $C_{NKR}$ ; the stirring of the mixtures with tap water; the one-step filling of a mold; pressing; oven drying for 24 h; firing for 2 h. The UW of the fired brick samples decreased (1.89 g to  $1.51 \text{ g cm}^{-3}$ ), while the porosity and WA (16.6 to 19.5%) increased, along with a linear increase in the BA<sub>GFCNF</sub> volume fraction. This was a result of the complete burning of coal in the BA<sub>GFCNF</sub> at higher temperatures, as well as reaching the sintering point and developing a glassy structure in the clay fraction. Firing at temperatures of 1000 °C or above has a positive influence on the microstructure of the brick, promoting a dense structure with low permeability. At these temperatures, the chemical reactions for  $BA_{GECNF}$  led to carbon and silica transformation into silicon carbide. The findings indicate that the physical and mechanical properties of bricks can be controlled to a significant extent by varying the firing temperature and composition of the raw materials. As a result, the present study revealed the potential of producing fired brick from BAGFCNF and C<sub>NKR</sub> for structural applications. An innovation is the use of a combination of a high content of BA<sub>GFCNF</sub> and high firing temperature. In the case of BAGFCNF, a content of 40% can be recommended and used as a filler and additive material for the clay in fired brick production, and this mixture has a good potential for reusing the waste. For these types of mixture, a temperature of 1150 °C is recommended as the optimal firing procedure. However, some limitations in the use of the procedure may result from the costs, which are an important factor for large-scale production. Due to economic reasons, the firing temperature can be reduced to between 1000 and 1100 °C. The fired bricks can still achieve significantly higher (acceptable) strength. Other benefits of industrial waste ash addition in bricks and other materials that are most often mentioned in the literature [65,66] are (i) the conservation of natural resources, e.g., by replacing natural clay with waste, and (ii) solving disposal problems and protecting the environment. Therefore, fired brick production with BAGFCNF incorporation could be a substantial step towards a decrease in pollution and environmental impact and a good example for industrial symbiosis. This approach will also contribute to green engineering, zero waste, sustainable development and circular economy principles.

**Author Contributions:** Conceptualization, N.D.-S.; formal analysis, N.D.-S. and A.B.; funding acquisition, M.S.-H., S.P. and M.H.; investigation, N.D.-S. and A.B.; methodology, N.D.-S. and A.B.; project administration, N.D.-S.; writing—original draft, N.D.-S.; writing—review & editing, N.D.-S., M.S.-H., S.P. and M.H. All authors have read and agreed to the published version of the manuscript.

Funding: This research received no external funding.

Institutional Review Board Statement: Not applicable.

Informed Consent Statement: Not applicable.

**Data Availability Statement:** No new data were created or analyzed in this study. Data sharing is not applicable to this article.

Acknowledgments: We would like to thank the Waste Technologies Laboratory of Niğde Ömer Halisdemir University (Niğde, Turkey), which offered suitable conditions for the experiments of this study. ÇİMSA, one of the leading companies of the Turkish cement industry, supported this study.

Conflicts of Interest: The authors declare no conflict of interest.

# References

- 1. Yazıcı, H. Termik Santral Atığı Yapay Alçı-Uçucu Kül-Taban Külü Esaslı Yapı Malzemesi Geliştirilmesi. Ph.D. Thesis, Graduate School of Natural and Applied Sciences, Dokuz Eylül University, İzmir, Turkey, 2004. (in Turkish).
- 2. Hamada, H.M.; Jokhio, G.A.; Al-Attar, A.A.; Yahaya, F.M.; Muthusamy, K.; Humada, A.M.; Gul, Y. The use of palm oil clinker as a sustainable construction material: A review. *Cem. Concr. Compos.* **2020**, *106*, 103447. [CrossRef]
- 3. Chore, H.S.; Joshi, M.P. Strength characterization of concrete using industrial waste as cement replacing materials for rigid pavement. *Innov. Infrastruct. Solut.* **2020**, *5*, 78. [CrossRef]
- 4. Palankar, N.; Shankar, A.U.R.; Mithun, B.M. Studies on eco-friendly concrete incorporating industrial waste as aggregates. *Int. J. Sustain. Built Environ.* **2015**, *4*, 378–390. [CrossRef]
- 5. Raut, S.P.; Ralegaonkar, R.V.; Mandavgane, S.A. Development of sustainable construction material using industrial and agricultural solid waste: A review of waste-create bricks. *Constr. Build. Mater.* **2011**, *25*, 4037–4042. [CrossRef]
- Devlet Planlama Teşkilatı (DPT) Sekizinci Beş Yıllık Kalkınma Planı Madencilik Özel Ihtisas Komisyonu Raporu. In Endüstriyel Hammaddeler alt Komisyonu Toprak Sanayi Hammaddeleri (Çimento Hammaddeleri) Çalışma Grubu Raporu; State Planning Organisation (DPT): Ankara, Turkey, 2001. (in Turkish)
- 7. Aouba, L.; Coutand, M.; Perrin, B. Predicting thermal performance of fired clay bricks lightened by adding organic matter: Improvement of brick geometry. *J. Build. Phys.* **2015**, *38*, 531–547. [CrossRef]
- 8. Metz, B. Intergovernmental Panel on Climate Change. Climate Change 2001: Mitigation; Cambridge University Press: Cambridge, UK, 2001.
- Munoz, P.; Morales, M.P.; Mendivil, M.A.; Juarez, M.C.; Munoz, L. Using of waste pumice from winery industry to improve thermal insulation of fired clay bricks. Eco-friendly way of building construction. *Constr. Build. Mater.* 2014, 71, 181–187. [CrossRef]
- 10. Wouter, P. Energy Performance of Building: Assessment of Innovative Technologies; Final Report; ENPER-TEBUC: Watford, UK, 2004.
- 11. Çiçek, T.; Tanrıverdi, M. Kömüre Dayalı Termik Santral Uçucu Küllerinden Otoklav Yöntemi ile Hafif Tuğla Üretimi. In Proceedings of the 5th Industrial Raw Materials Symposium, İzmir, Turkey, 13–14 May 2004; pp. 76–82. (in Turkish).
- Kızgut, S.; Çuhadaroğlu, D.; Çolak, K. Çatalağzı Termik Santralı Uçucu Küllerinden Tuğla Üretim Olanaklarının Araştırılması. In Proceedings of the Türkiye 17th Mining Congress and Exhibition/TUMAKS, Ankara, Turkey, 19–22 June 2001; pp. 395–416. (in Turkish).
- 13. Bai, Y.; Darcy, F.; Basheer, P.A.M. Strength and drying shrinkage properties of concrete containing furnace bottom ash as fine aggregate. *Constr. Build. Mater.* **2005**, *19*, 691–697. [CrossRef]
- 14. Yüksel, İ.; Özkan, Ö.; Bilir, T. Kazan altı külü ile briket üretimi. Gazi Ünv. Müh. Mim. Fak. Dergisi 2006, 21, 527–532. (in Turkish).
- Bentli, İ.; Uyanık, A.O.; Demir, U.; Şahbaz, O. Seyitömer Termik Santrali Uçucu Küllerinin Tuğla Katkı Hammaddesi Olarak Kullanımı. In Proceedings of the Türkiye 19th Mining Congress and Exhibition/IMCET, İzmir, Turkey, 9–12 June 2005; pp. 385–389. (in Turkish).
- 16. Lingling, X.; Wei, G.; Tao, W.; Nanru, Y. Study on firebricks with replacing clay by fly ash in high volume ratio. *Constr. Build. Mater.* **2005**, *19*, 243–247. [CrossRef]
- 17. Topçu, İ.B.; Işıkdağ, B. Manufacture of high heat conductivity resistant clay bricks containing perlite. *Build. Environ.* **2007**, *42*, 3540–3546. [CrossRef]
- Demir, İ. Effect of organic residues addition on the technological properties of clay bricks. Waste Manag. 2008, 28, 622–627. [CrossRef]
- 19. Zhang, L. Production of bricks from waste materials-A review. Constr. Build. Mater. 2013, 47, 643–655. [CrossRef]
- 20. Sutcu, M.; Akkurt, S. The use of recycled paper processing residue in making porous brick with reduced thermal conductivity. *Ceram. Int.* **2009**, *35*, 2625–2631. [CrossRef]
- 21. Kadir, A.A.; Mohajerani, A.; Roddick, F.; Buckeridge, J. Density, strength, thermal conductivity and leachate characteristics of light-weight fired clay bricks incorporating cigarette butts. *World Acad. Sci. Eng. Technol.* **2009**, *53*, 1035–1040.
- 22. Rahman, M.A. Properties of clay-sand-rice husk ash mixed bricks. *Int. J. Cem. Compos. Lightweight Concr.* **1987**, *9*, 105–118. [CrossRef]
- 23. Gürhan, G.; Simsek, O. Porous clay bricks manufactured with rice husks. Constr. Build. Mater. 2013, 40, 390–396. [CrossRef]
- 24. Demir, İ.; Baspinar, M.S.; Orhan, M. Utilization of Kraft pulp production residues in clay brick production. *Build. Environ.* **2005**, 40, 1533–1547. [CrossRef]
- 25. Demir, İ. An investigation on the production of construction brick with processed waste tea. *Build. Environ.* **2006**, *41*, 1274–1288. [CrossRef]
- 26. Bachir, C.; Halima, C. Effect of adding sawdust on mechanical-physical properties of ceramic bricks to obtain lightweight building material. *World Acad. Sci. Eng. Technol.* **2012**, *71*, 1608–1612.
- 27. Velasco, P.M.; Ortiz, M.P.M.; Giró, M.A.M.; Melia, D.M.; Rehbein, J.H. Development of sustainable fired clay bricks by adding kindling from vine shoot: Study of thermal and mechanical properties. *Appl. Clay Sci.* 2015, 107, 156–164. [CrossRef]
- Saiah, R.; Perrin, B.; Rigal, L. Improvement of thermal properties of fired clays by introduction of vegetable matter. J. Build. Phys. 2010, 34, 124–142. [CrossRef]
- 29. Chan, C.M. Effects of natural fibres inclusion in clay bricks: Physicomechanical properties. Int. J. Civ. Environ. Eng. 2011, 3, 51–57.

- 30. Faria, K.C.P.; Gurgel, R.F.; Holanda, J.N.F. Recycling of sugarcane bagasse ash waste in the production of clay bricks. *J. Environ. Manag.* **2012**, *101*, 7–12. [CrossRef]
- Aouba, L.; Bories, C.; Coutand, M.; Perrin, B.; Lemercier, H. Properties of fired clay bricks with incorporated biomasses: Cases of olive stone flour and wheat straw residues. *Constr. Build. Mater.* 2016, 102, 7–13. [CrossRef]
- 32. Nkayem, D.E.N.; Mbey, J.A.; Kenne Diffo, B.B.; Njopwouo, D. Preliminary study on the use of corn cob as pore forming agent in lightweight clay bricks: Physical and mechanical features. *J. Build. Eng.* **2016**, *5*, 254–259. [CrossRef]
- 33. Mohammed, M.S.; Ahmed, S.I.; Osman, R.M.; Khattab, I. Combinations of organic and inorganic wastes for brick production. *Polym. Compos.* **2014**, *35*, 174–179. [CrossRef]
- 34. Leiva, C.; Arenas, C.; Alonso-Fariñas, B.; Vilches, L.F.; Peceño, B.; Rodriguez-Galán, M.; Baena, F. Characteristics of fired bricks with co-combustion fly ashes. *J. Build. Eng.* **2016**, *5*, 114–118. [CrossRef]
- 35. Basha, S.H.; Kaushik, H.B. Suitability of fly ash brick masonry as infill in reinforced concrete frames. *Mater. Struct.* **2016**, *49*, 3831–3845. [CrossRef]
- 36. Arumugam, C.; Shaik, S. Transforming waste disposals into building materials to investigate energy savings and carbon emission mitigation potential. *Environ. Sci. Pollut. Res.* 2020. [CrossRef]
- Łach, M.; Mierzwiński, D.; Korniejenko, K.; Mikuła, J.; Hebda, M. Geopolymers as a material suitable for immobilization of fly ash from municipal waste incineration plants. J. Air. Waste Manag. Assoc. 2018, 68, 1190–1197. [CrossRef]
- 38. Lin, W.-T.; Lin, K.-L.; Chen, K.; Korniejenko, K.; Hebda, M.; Lach, M. Circulation fluidized bed combustion fly ash as partial replacement of fine aggregates in roller compacted concrete. *Materials* **2019**, *12*, 4204. [CrossRef]
- Menezes, R.R.; Ferreira, H.S.; Neves, G.A.; Lira, H.L.; Ferreira, H.C. Use of granite sawing wastes in the production of ceramic bricks and tiles. J. Eur. Ceram. Soc. 2005, 27, 1149–1158. [CrossRef]
- 40. Lin, K.L. Feasibility study of using brick made from municipal solid waste incinerator fly ash slag. *J. Hazard. Mater.* **2006**, 137, 1810–1816. [CrossRef]
- El-Mahllawy, M.S. Characteristics of acid resisting bricks made from quarry residues and waste steel slag. *Constr. Build. Mater.* 2008, 22, 1887–1896. [CrossRef]
- 42. Quijorna, N.; Coz, A.; Andres, A.; Cheeseman, C. Recycling of Waelz slag and waste foundry sand in red clay bricks. *Resour. Conserv. Recycl.* **2012**, *65*, 1–10. [CrossRef]
- Santos, P.; Martins, C.; Júlio, E. Enhancement of the thermal performance of perforated clay brick walls through the addition of industrial nano-crystalline aluminium sludge. *Constr. Build. Mater.* 2015, 101, 227–238. [CrossRef]
- 44. Phonphuak, N.; Kanyakam, S.; Chindaprasirt, P. Utilization of waste glass to enhance physical and mechanical properties of fired clay brick. *J. Clean. Product.* 2016, 112, 3057–3062. [CrossRef]
- 45. Gado, R.A.; Hebda, M.; Lach, M.; Mikula, J. Alkali activation of waste clay bricks: Influence of the silica modulus, SiO<sub>2</sub>/Na<sub>2</sub>O, H<sub>2</sub>O/Na<sub>2</sub>O molar ratio, and liquid/solid ratio. *Materials* **2020**, *13*, 383. [CrossRef] [PubMed]
- Łach, M.; Hebdowska-Krupa, M.; Stefańska, A.; Stefanek, J.; Stanek, A.; Mikuła, J.; Hebda, M. Characterisation of post-production raw material from the Raciszyn II deposit as a material suitable for the production of alkaline-activated materials. *J. Therm. Anal. Calorim.* 2019, 138, 4551–4559. [CrossRef]
- 47. Szechyńska-Hebda, M.; Marczyk, J.; Ziejewska, C.; Hordyńska, N.; Mikuła, J.; Hebda, M. Neutral geopolymer foams reinforced with cellulose studied with the FT-Raman spectroscopy. *IOP Conf. Series Mater. Sci. Eng.* **2019**, 706, 012017. [CrossRef]
- Szechyńska-Hebda, M.; Marczyk, J.; Ziejewska, C.; Hordyńska, N.; Mikuła, J.; Hebda, M. Optimal design of pH-neutral geopolymer foams for their use in ecological plant cultivation systems. *Materials* 2019, 12, 2999. [CrossRef] [PubMed]
- Beal, B.; Selby, A.; Atwater, C.; James, C.; Viens, C.; Almquist, C. A Comparison of thermal and mechanical properties of clay bricks prepared with three different pore-forming additives: Vermiculite, wood ash and sawdust. *Environ. Prog. Sustain. Energy* 2019, *38*, 1–10. [CrossRef]
- 50. Cobirzan, N.; Thalmaier, G.; Balog, A.A.; Constantinescu, H.; Timiş, I.; Streza, M. Thermophysical properties of fired clay bricks with waste ceramics and paper pulp as pore-forming agent. *J. Therm. Anal. Calorim.* **2018**, *134*, 843–851. [CrossRef]
- 51. TS EN 771-1+A1 Specification for Masonry Units-Part 1: Clay Masonry Units; Türk Standardları Enstitüsü (Turkish Standards Institution): Ankara, Turkey, 2020.
- 52. TS EN 772-13 Methods of Test for Masonry Units-Part 13: Determination of Net and Gross Dry Density of Masonry Units (Except for Natural Stone); Türk Standardları Enstitüsü (Turkish Standards Institution): Ankara, Turkey, 2020.
- 53. TS EN 772-11 Methods of Test for Masonry Units-Part 11: Determination of Water Absorption of Aggregate Concrete, Autoclaved Aerated Concrete, Manufactured Stone and Natural Stone Masonry Units Due to Capillary Action and the Initial Rate of Water Absorption of Clay Masonry Units; Türk Standardları Enstitüsü (Turkish Standards Institution): Ankara, Turkey, 2020.
- 54. TS EN 772-1+A1 Methods of Test for Masonry Units-Part 1: Determination of Compressive Strength; Türk Standardları Enstitüsü (Turkish Standards Institution): Ankara, Turkey, 2020.
- 55. TS EN 772-18 Methods of Test for Masonry Units-Part 18: Determination of Freeze-Thaw Resistance of Calcium Silicate Masonry Units; Türk Standardları Enstitüsü (Turkish Standards Institution): Ankara, Turkey, 2020.
- 56. TS EN 772-3 Methods of Test for Masonry Units-Part 3: Determination of Net Volume and Percentage of Voids of Clay Masonry Units by Hydrostatic Weighing; Türk Standardları Enstitüsü (Turkish Standards Institution): Ankara, Turkey, 2020.
- 57. Rawlings, R.D.; Wu, J.P.; Boccaccini, A.R. Glass-ceramics: Their production from wastes—A Review. J. Mater. Sci. 2006, 41, 733–761. [CrossRef]

- 58. Hossain, S.S.; Roy, P.K. Sustainable ceramics derived from solid wastes: A review. J. Asian Ceram. Soc. 2020, 8, 984–1009. [CrossRef]
- Taurino, R.; Karamanova, E.; Barbieri, L.; Atanasova-Vladimirova, S.; Andreola, F.; Karamanov, A. New fired bricks based on municipal solid waste incinerator bottom ash. *Waste Manag. Res.* 2017, 35, 1055–1063. [CrossRef]
- 60. Johari, I.; Said, S.; Hisham, B.; Bakar, A.; Ahmad, Z.A. Effect of the Change of Firing Temperature on Microstruture and Physical Properties of Clay Bricks from Beruas (Malaysia). *Sci. Sinter.* **2010**, *42*, 245–254. [CrossRef]
- 61. Şimşek, O. Yapı malzemesi-II (Building material-II); Seçkin Yayıncılık: Ankara, Turkey, 2013; 269p. (in Turkish)
- 62. Stryszewska, T.; Kanka, S. Forms of Damage of Bricks Subjected to Cyclic Freezing and Thawing in Actual Conditions. *Materials* **2019**, *12*, 1165. [CrossRef]
- 63. ASTM C67. Standard Test Methods for Sampling and Testing Brick and Structural Clay Tile; ASTM International: West Conshohocken, PA, USA, 2007.
- 64. ASTM C62. Standard Specification for Building Brick (Solid Masonry Units Made from Clay or Shale); ASTM International: West Conshohocken, PA, USA, 2017.
- 65. Belmonte, L.J.; Ottosen, L.M.; Kirkelund, G.M.; Jensen, P.E.; Vestbø, A.P. Screening of heavy metal containing waste types for use as raw material in Arctic clay-based bricks. *Environ. Sci. Pollut. Res.* **2018**, *25*, 32831–32843. [CrossRef]
- 66. Łach, M.; Gado, R.; Marczyk, J.; Ziejewska, C.; Doğan-Sağlamtimur, N.; Szechyńska-Hebda, M.; Hebda, M. Process design for a production of sustainable materials from post-production clay. *Materials* **2021**, *14*, 953.