Supplementary Materials for

Ion Transport Properties and Ionicity of

1,3-Dimethyl-1,2,3-Triazolium Salts with Fluorinated

Anions

Martin Pulst, Yury Golitsyn, Detlef Reichert and Jörg Kressler^{*}

Faculty of Natural Sciences II, Martin Luther University Halle-Wittenberg, D-06099 Halle (Saale), Germany

Syntheses & Characterization

1-Methyl-1,2,3-triazole was synthesized according to established literature procedures¹⁻³ and the 1,3-dimethyl-1,2,3-triazolium salts were prepared according to the modified synthesis procedures of similar ionic liquids.⁴⁻⁸

Syntheses of 1-Methyl-1,2,3-triazole (MeTR)

• Route A: Direct Synthesis of MeTR from 1,2,3-Triazole

1,2,3-Triazole (50 g; 0.72 mol) was dissolved in a suspension of THF (750 mL) and potassium carbonate (200 g; 1.45 mol). Methyl iodide (155 g; 1.09 mol) was added and the reaction mixture was stirred vigorously at room temperature for 4 hr. The yellowish solution was filtrated and the solvent removed under vacuum. 1-Methyl-1,2,3-triazole was purified as a yellow oil with 60 % yield.

• Route B: Synthesis of MeTR from Lithium 1,2,3-Triazolate

Lithium 1,2,3-triazolate (0.75 g; 1.0 mmol; synthesized from 1,2,3-triazole as reported in our previous publication⁹) was dissolved in methanol (5 mL). Methyl iodide (1.41 g; 1.0 mmol) was added and the reaction mixture was stirred at 60 °C for 24 h. The solvent was removed under vacuum and the product was extracted with methylene chloride (3×10 ml) after addition of water (10 mL). 1-Methyl-1,2,3-triazole was purified as a yellow oil with 30 % yield.

¹H NMR (43 MHz, CDCl₃, 28°C): δ (ppm) = 7.67 (s, 1H); 7.54 (s, 1H); 4.10 (s, 3H).

Synthesis of 1,3-Dimethyl-1,2,3-triazolium iodide ([DMTR][I])

A mixture of 1-methyl-1,2,3-triazole (5.00 g; 60.3 mmol) and methyl iodide (12.84 g; 90.4 mmol) was heated to T = 60 °C and stirred for 24 h. After removal of the excess of methyl iodide and drying in vacuum ($\approx 400 \mu$ bar), yellow crystals of 1,3-dimethyl-1,2,3-triazolium iodide were purified with a quantitative yield.

¹H NMR (43 MHz, CD₃OD, 28°C): δ (ppm) = 8.81 (s, 2H); 4.47 (s, 6H, ¹J_{C-H} = 145.8 Hz)

Synthesis of 1,3-Dimethyl-1,2,3-triazolium fluoride ([DMTR][F])

1,3-Dimethyl-1,2,3-triazolium iodide (3.21 g; 14.3 mmol) dissolved in water (10 mL) was added dropwise to a solution of silver fluoride (1.81 g; 14.3 mmol) and water (10 mL). The mixture was stirred for 1 hr with exclusion of light. After filtration, the solvent was removed in vacuum and the crude residue was added into dimethyl sulfoxide (5 mL). The precipitation was filtered and dried in vacuum ($\approx 400 \mu$ bar) to obtain the colorless crystals of 1,3-dimethyl-1,2,3-triazolium fluoride in 90 % yield.

¹H NMR (43 MHz, CD₃OD, 28°C): δ (ppm) = 8.71 (s, 2H); 4.37 (s, 6H, ¹J_{C-H} = 146.6 Hz)

¹³C NMR (100 MHz, CD₃OD, 28°C): δ (ppm) = 132.4; 40.4

¹⁹F NMR (41 MHz, CD₃OD, 28°C): δ (ppm) = -150.1

Synthesis of 1,3-Dimethyl-1,2,3-triazolium triflate ([DMTR][OTf])

A mixture of 1-methyl-1,2,3-triazole (2.00 g; 24.1 mmol) and methyl trifluoromethanesulfonate (3.96 g; 24.1 mmol) was heated to T = 60 °C and stirred for 24 h. After drying in vacuum ($\approx 400 \mu$ bar), ivory crystals of 1,3-dimethyl-1,2,3-triazolium triflate were purified with a quantitative yield.

¹H NMR (43 MHz, CD₃OD, 28°C): δ (ppm) = 8.67 (s, 2H); 4.38 (s, 6H, ¹ J_{C-H} = 145.9 Hz) ¹³C NMR (125 MHz, CD₃OD, 28°C): 132.4; 122.8 (q, ¹ J_{C-F} = 318.6 Hz); 40.4 ¹⁹F NMR (41 MHz, CD₃OD, 28°C): δ (ppm) = -78.8

Synthesis of 1,3-Dimethyl-1,2,3-triazolium bis((trifluoromethyl)sulfonyl)imide ([DMTR][NTf₂])

A mixture of 1-methyl-1,2,3-triazole (1.00 g; 12.1 mmol) and *N*-methyl bis((trifluoromethyl) sulfonyl)imide (3.56 g; 12.1 mmol) was heated to T = 60 °C and stirred for 24 h. After drying in vacuum ($\approx 400 \mu$ bar), colorless crystals of 1,3-dimethyl-1,2,3-triazolium bis((trifluoromethyl) sulfonyl)imide were received in quantitative yield.

¹H NMR (43 MHz, CD₃OD, 28°C): δ (ppm) = 8.66 (s, 2H); 4.38 (s, 6H, ¹*J*_{*C-H*} = 146.3 Hz) ¹³C NMR (125 MHz, CD₃OD, 28°C): 132.4; 122.8 (q, ¹*J*_{*C-F*} = 320.4 Hz); 40.4 ¹⁹F NMR (41 MHz, CD₃OD, 28°C): δ (ppm) = -79.4

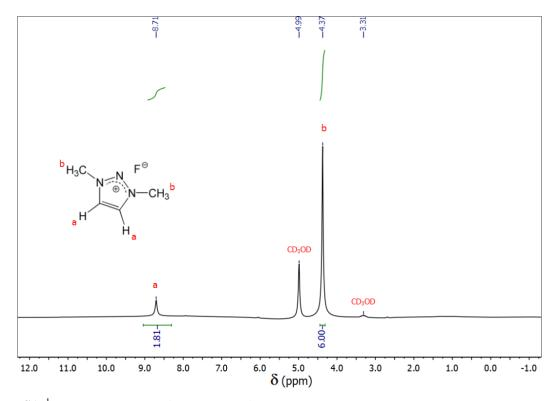


Figure S1. ¹H NMR spectrum of [DMTR][F] in CD₃OD (43 MHz, 28 °C).

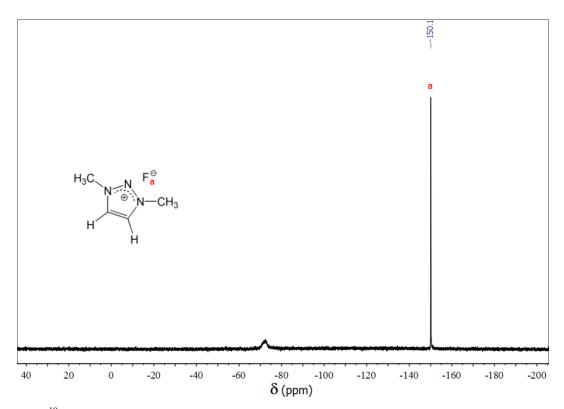


Figure S2. ¹⁹F NMR spectrum of [DMTR][F] in CD₃OD (41 MHz, 28 °C).

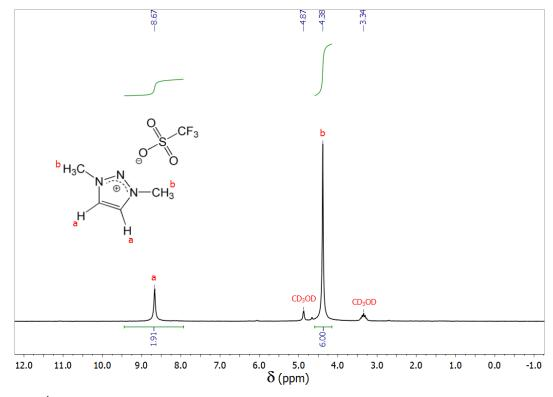


Figure S3. ¹H NMR spectrum of [DMTR][OTf] in CD₃OD (43 MHz, 28 °C).

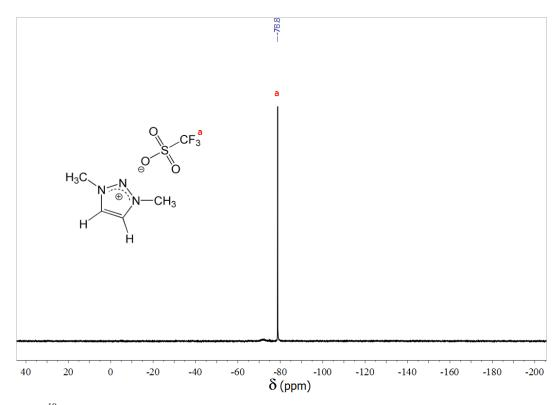


Figure S4. ^{19}F NMR spectrum of [DMTR][OTf] in CD₃OD (41 MHz, 28 °C).

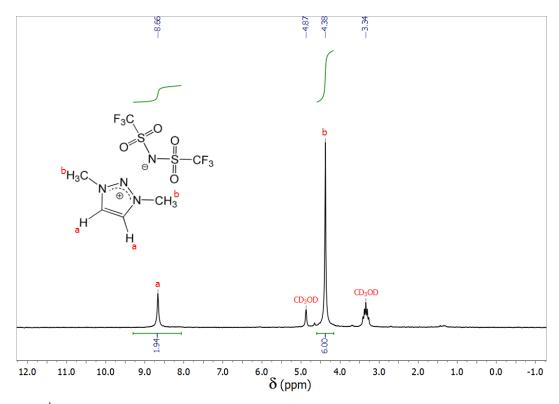


Figure S5. ¹H NMR spectrum of [DMTR][NTf₂] in CD₃OD (43 MHz, 28 °C).

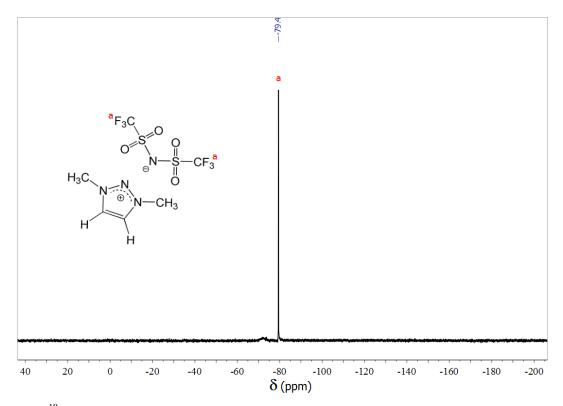


Figure S6. ¹⁹F NMR spectrum of [DMTR][NTf₂] in CD₃OD (41 MHz, 28 °C).

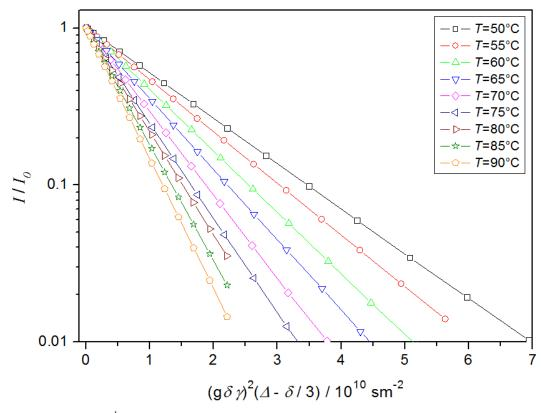


Figure S7. Normalized ¹H echo intensities vs diffusion function of [DMTR][OTf] in the temperature range 50 °C $\leq T \leq 90$ °C. The slopes of the lines define the diffusion coefficients.

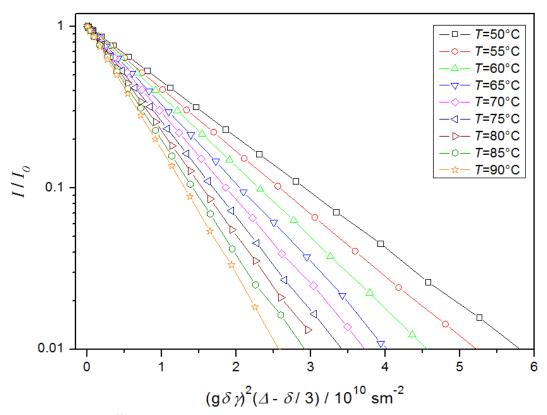


Figure S8. Normalized ¹⁹F echo intensities vs diffusion function of [DMTR][OTf] in the temperature range 50 °C $\leq T \leq 90$ °C. The slopes of the lines define the diffusion coefficients.

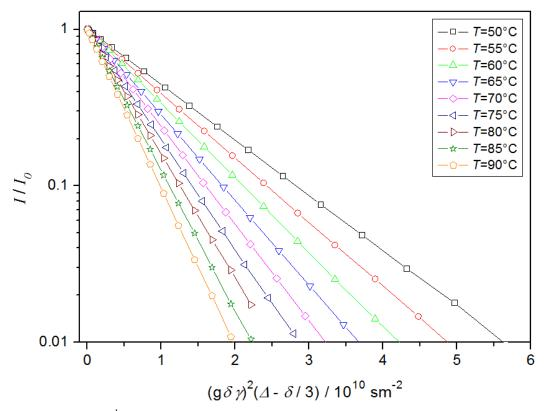


Figure S9. Normalized ¹H echo intensities vs diffusion function of [DMTR][NTf₂] in the temperature range 50 °C $\leq T \leq 90$ °C. The slopes of the lines define the diffusion coefficients.

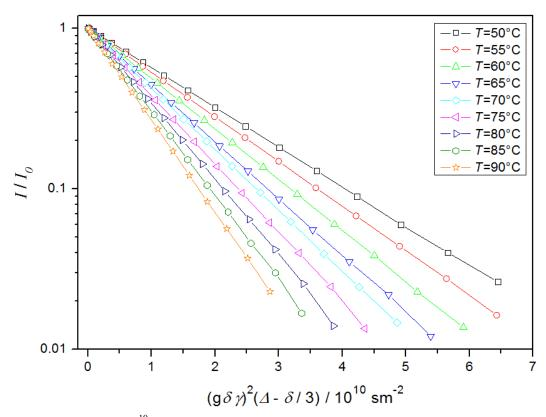


Figure S10. Normalized ¹⁹F echo intensities vs diffusion function of [DMTR][NTf₂] in the temperature range 50 °C $\leq T \leq$ 90 °C. The slopes of the lines define the diffusion coefficients.

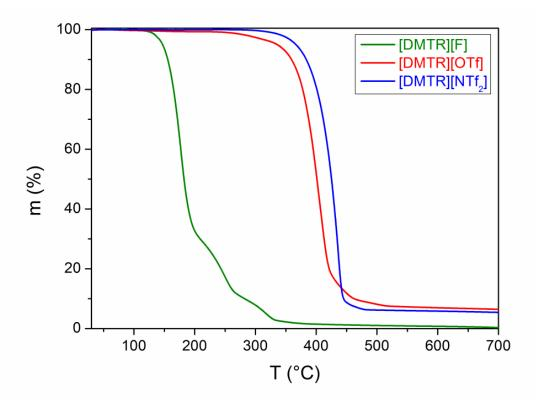


Figure S11. TGA curves of the three 1,3-dimethyl-1,2,3-triazolium salts under investigation recorded with a heating rate of 5 K min⁻¹.

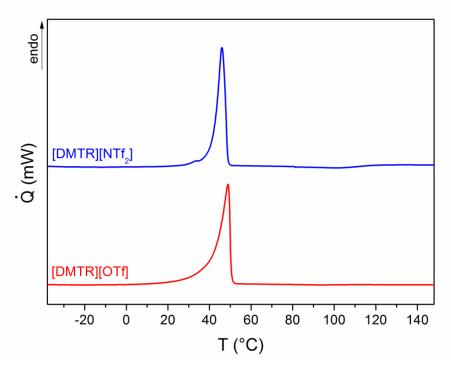


Figure S12. DSC heating traces of [DMTR][OTf] and $[DMTR][NTf_2]$ recorded with a heating rate of 5 K min⁻¹. [DMTR][F] does not melt before complete decomposition.

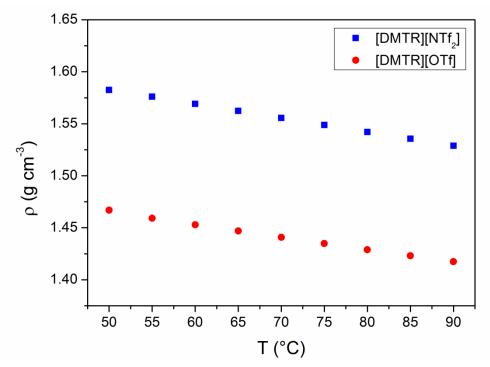


Figure S13. Densities of [DMTR][OTf] and [DMTR][NTf₂] at different temperatures. The error bars are comparable to the size of the symbols.

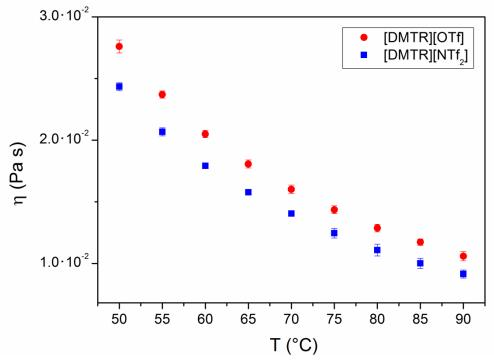


Figure S14. Viscosities of [DMTR][OTf] and [DMTR][NTf₂] at different temperatures.

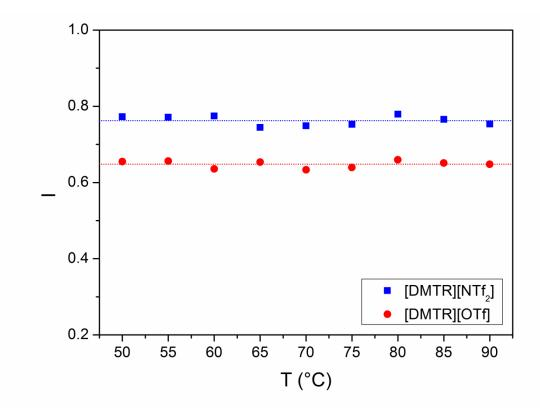


Figure S15. Ionicities of [DMTR][OTf] and [DMTR][NTf₂] at different temperatures. The horizontal lines are used as a guide.

References

- (1) Seefeld, M. A.; Rouse, M. B.; Heerding, D. A.; Peace, S.; Yamashita, D. S.; Mcnulty, K. C. Inhibitors of Akt Activity. WO2008/098104 A1, 2008.
- (2) Stappert, K.; Ünal, D.; Spielberg, E. T.; Mudring, A.-V. Influence of the Counteranion on the Ability of 1-Dodecyl-3- methyltriazolium Ionic Liquids to Form Mesophases. *Cryst. Growth Des.* **2015**, *15*, 752–758.
- (3) Bagal, S. K.; Bungay, P. J.; Denton, S. M.; Gibson, K. R.; Glossop, M. S.; Hay, T. L.; Kemp, M. I.; Lane, C. A. L.; Lewis, M. L.; Maw, G. N.; et al. Discovery and Optimization of Selective Nav1.8 Modulator Series That Demonstrate Efficacy in Preclinical Models of Pain. ACS Med. Chem. Lett. 2015, 6, 650–654.
- (4) Sanghi, S.; Willett, E.; Versek, C.; Tuominen, M.; Coughlin, E. B. Physicochemical Properties of 1,2,3-Triazolium Ionic Liquids. *RSC Adv.* **2012**, *2*, 848–853.
- (5) Begtrup, M.; Kristensen, P. A. Reactions between Azolium Salts and Nucleophilic Reagents I. Bromo-1,2,3-Triazolium Salts as Brominating Reagents. *Acta Chem. Scand.* 1969, 23, 2733– 2740.
- (6) Begtrup, M. Reactions between Azolium Salts and Nucleophilic Reagents II. Bromo-1,2,3-Triazolium Salts and Sodium Hydroxide. *Acta Chem. Scand.* **1971**, *25*, 249–259.
- (7) Zhu, Z.-Q.; Jiang, M.-Y.; Zheng, C.-G.; Xiao, J.-C. Efficient Synthesis of 1-Alkyl-3methylimidazolium Fluorides and Possibility of the Existence of Hydrogen Bonding between Fluoride Anion and C(sp³)–H. J. Fluor. Chem. **2012**, 133, 160–162.
- (8) Sarmiento, G. P.; Zelcer, A.; Espinosa, M. S.; Babay, P. A.; Mirenda, M. Photochemistry of Imidazolium Cations. Water Addition to Methylimidazolium Ring Induced by UV Radiation in Aqueous Solution. J. Photochem. Photobiol. A Chem. 2016, 314, 155–163.
- (9) Pulst, M.; Elgabarty, H.; Sebastiani, D.; Kressler, J. The Annular Tautomerism of Lithium 1,2,3-Triazolate. *New J. Chem.* **2017**, *41*, 1430–1435.