Materials **2017**, 10, *x*; doi: S1 of S3

Supplementary Materials: Brittleness and Chemical Stability of Optimized Geopolymer Composites

Michaela Steinerova, Lenka Matulova, Pavel Vermach and Jindrich Kotas

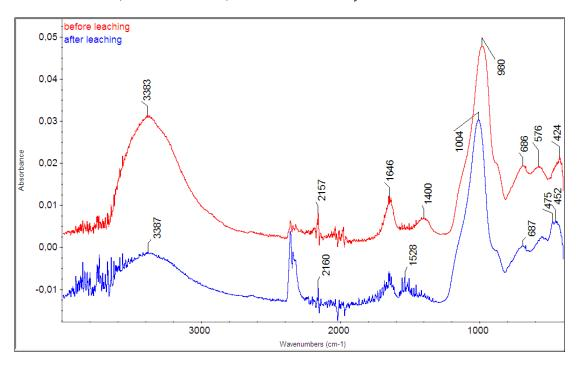
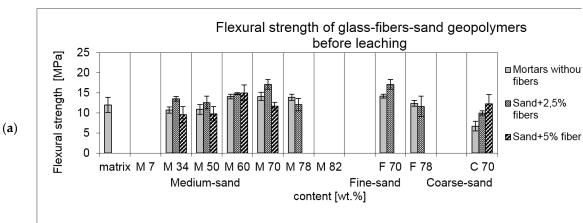


Figure S1. Fourier transform infrartd (FTIR) spectra of geopolymer composite M60-5 with 5 wt % of glass fibers and 60 wt % of sand collected on the surface of the samples before and after leaching in acid water.



Materials 2017, 10, x; doi: S2 of S3

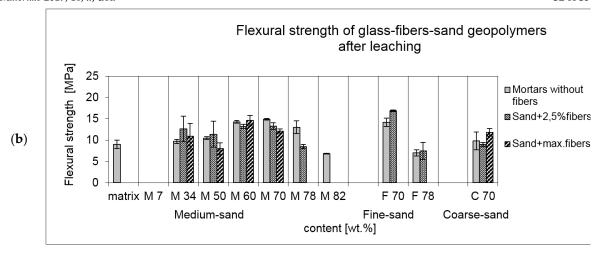
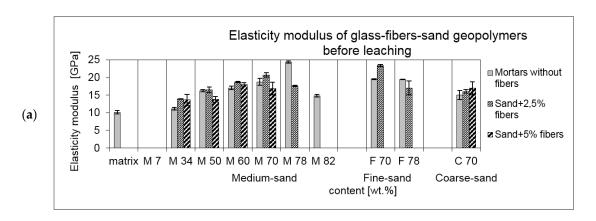


Figure S2. Flexural strength of glass-fibers-sand geopolymers before (a) and after (b) leaching.



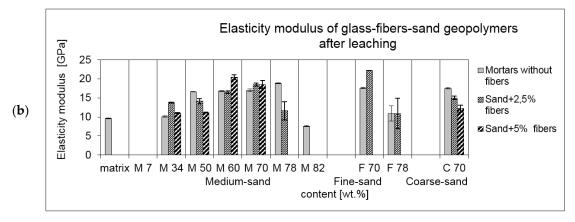
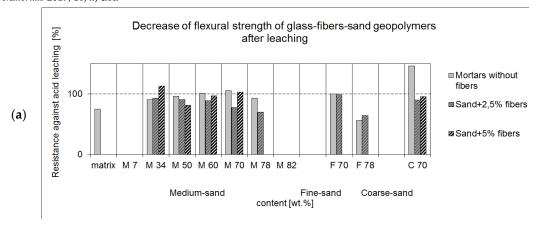


Figure S3. Elasticity modulus of glass-fibers-sand geopolymers before (a) and after (b) leaching.

Materials **2017**, 10, *x*; doi:



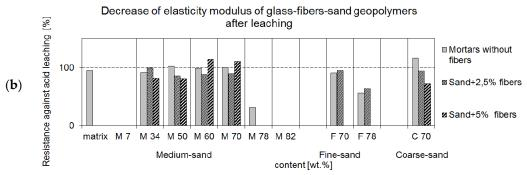


Figure S4. (a) Decrease of flexural strength of glass-fibers-sand geopolymers after leaching; (b) Decrease of elasticity modulus of glass-fibers-sand geopolymers after leaching.