



Article

Research on Financing Strategy of Green Energy-Efficient Supply Chain Based on Blockchain Technology

Di Wang 1,*, Daozhi Zhao 2,* and Fang Chen 2

- School of Accountancy, Beijing Wuzi University, Beijing 101149, China
- ² College of Management and Economics, Tianjin University, Tianjin 300072, China
- * Correspondence: wangdi666@tju.edu.cn (D.W.); dzzhao@tju.edu.cn (D.Z.)

Abstract: With the development of ecological economics, energy-saving green energy chain management has been a wide concern of academia and industries. However, the relatively high cost of green investment makes manufacturers face the problem of financial constraints. On this basis, because the green level information of products is proprietary to manufacturers, manufacturers will lie about the green level of products in order to improve their profits out of the principle of profit maximization. As a result, banks cannot obtain the true green level of products, reducing the benefits of the green energy-efficient supply chain system and making the market of green products volatile. In view of this, blockchain technology is introduced in this paper to improve customer's product green level sensitivity and obtain lower green credit interest rates from banks. In this paper, a green supply chain financing model based on blockchain technology was constructed under the condition of green information misreporting, and it is compared with the benchmark without blockchain technology. Research shows that the adoption of blockchain can achieve Pareto improvement of green supply chain members. In addition, manufacturers have an incentive to adopt blockchain if the cost of blockchain investment falls below a certain threshold, and consumer green sensitivity increases below that threshold. We compared the profits of green manufacturers with those of retailers and the total emissions of manufacturers. The results show that: (1) When the financing intensity exceeds a certain value, there is an optimal coverage of green financing to ensure that the profit target of manufacturers, the profit target of retailers and the emission reduction target are achieved simultaneously. (2) The adoption of blockchain can achieve Pareto improvement of green energy supply chain members. The actual data of green transformation of Jinyuan New Technology Company were cited. Through calculation, it was found that green transformation can reduce the emissions of enterprises. When the financing intensity is in a certain range, the profits of manufacturers and retailers can be maximized, and the emission reduction degree is the highest. Thus, the practicability and reliability of this model were proved. (3) Manufacturers have an incentive to adopt blockchain if the cost of blockchain investment falls below a certain threshold, and consumer green sensitivity increases below that threshold. The research results of this paper provide solutions for enterprises with limited funds for green transformation and provide a theoretical basis for the government to formulate emission reduction incentive mechanism.

Keywords: green energy-efficient supply chain; blockchain; green information misreporting; green credit financing for manufacturers; energy saving; pareto optimization



Citation: Wang, D.; Zhao, D.; Chen, F. Research on Financing Strategy of Green Energy-Efficient Supply Chain Based on Blockchain Technology. *Energies* **2023**, *16*, 2985. https:// doi.org/10.3390/en16072985

Received: 10 February 2023 Revised: 16 March 2023 Accepted: 21 March 2023 Published: 24 March 2023



Copyright: © 2023 by the authors. Licensee MDPI, Basel, Switzerland. This article is an open access article distributed under the terms and conditions of the Creative Commons Attribution (CC BY) license (https://creativecommons.org/licenses/by/4.0/).

1. Introduction

In recent years, environmental problems have become increasingly prominent. Under the influence of policy and social awareness of environmental protection, energy saving and emission reduction have become important goals of enterprise development. China has put forward a 2030 Peak Carbon action plan to curb corporate carbon emissions. With increasingly strict policies and regulations and increasing public awareness of environmental protection, manufacturers have to increase green production technology to improve

Energies **2023**, 16, 2985 2 of 23

the green level of their products. Green production technology is an important way to help enterprises reduce pollution and provides the possibility for the secondary creation of low-carbon technology. However, green technologies lead to higher initial investment costs. Therefore, it is necessary for the state to provide corresponding green financing support to make up for the high cost of green innovation.

China has been implementing green credit policies since 2007 by issuing low-interest loans to encourage enterprises to engage in energy-efficient production. Macro-policies can determine regional output and cost of emission reduction through active emission reduction incentives so as to achieve lower emissions [1]. At present, the positive incentive implemented by the government is mainly green financing, which makes up for the high cost of green innovation through low interest rate of green financing [2–4]. One of the purposes of this paper is to analyze the advantages and disadvantages of green financing in promoting emission reduction and to try to find its scope of use.

The green energy supply chain financing has the following problems.

First of all, it is difficult for banks to grasp the real information about the green level of products, which makes the approval of green loans difficult to become one of the problems affecting the development of the green energy saving supply chain. The successful implementation of green credit policies has two preconditions: First, banks should collect environmental information about enterprises. Second, enterprises should participate in environmental protection [5]. Chao (2021) [6] discusses the relationship between external environmental disclosure factors and green credit. Based on panel data analysis of 1086 listed manufacturing companies in China, the study showed that companies with higher quality environmental information disclosure did not get more loans. The root cause of this phenomenon is corporate "greenwashing", which prevents enterprises from obtaining loans. The interference of enterprise "greenwashing" on commercial banks' green credit should be avoided, and a framework linking enterprise behavior, green finance, and global environmental development should be established. The researchers argued that local governments need to set up databases to collect data on the environment, emissions and environmental protection of local enterprises. In fact, the key to the successful practice of green credit policy is the disclosure of environmental protection data by enterprises [7]. Although commercial banks have the basic ability to collect information [8], the disclosure of environmental protection information by companies contains symbolic information, which is confusing [9]. Other scholars call for reducing the asymmetry of information disclosure by enterprises [10,11]. A green credit business needs strategic coordination between the upstream and downstream, and information asymmetry and member relationship inequality have become hindrance-plaguing green credit problems.

Secondly, this is based on the consumer perspective. Although consumers have environmental awareness, it is difficult to distinguish the green level of products. The "greenwashing" behavior of enterprises will increase consumers' suspicion of green products and negatively affect their purchase intention. Based on this perspective, Zamagni A. (2022) [12] studied the mediating role of green letters in the suspicion of green advertising and the willingness to buy green products. Hyoshin K. (2022) [13] considered the product price problem that "high value means environmental protection" and tested the impact of subsidy policies on the consumption of environmental protection products with an intuitive standard. The research showed that selective subsidy programs could distinguish environmentally friendly products from non-environmentally friendly products.

From the perspective of enterprises manufacturing green products, although consumers have a high intention of environmental protection, enterprises often find it difficult to find effective strategies to guide consumers to buy green products. Tong Z (2021) [14] conducted research from the perspective of psychological distance scenario, and the research showed that product information framework would have an impact on consumers' willingness to buy green products. Some scholars analyze the motivation of consumers to buy green products from the perspective of policy subsidies. I-Hsuan (2021) [15] derived green product purchase decisions under the two scenarios of corporate subsidies and

Energies **2023**, 16, 2985 3 of 23

consumer subsidies by referring to the dependency preference theory. Research shows that corporate subsidies are more likely to induce consumers to buy green products.

Most importantly, green level information is private manufacturer information. For their own benefit, manufacturers may misrepresent information about green levels, commonly known as "greenwashing". Manufacturers exaggerate green levels to raise wholesale prices and secure cheap borrowing rates from banks, destabilizing the market for green products. Scholars believe that "greenwashing" is a strategic and premeditated corporate lie designed to mislead consumers and exaggerate the environmental benefits of products [16]. Lucia G. (2021) [17], based on the cases of "greenwashing" in recent years, discussed the influence of cheating behavior on investment intention and proposed a typology of "greenwashing" cheating. Green information misreporting will affect the response of stakeholders [18], but the existing literature has not studied why consumers and other stakeholders are affected by "greenwashing".

To sum up, there are three problems in China's green energy supply chain financing: the disclosure of enterprise environmental protection information is misleading and interferes with the implementation of green credit policy. Although consumers have environmental awareness, it is difficult to distinguish the green level of products, which reduces consumers' purchase intention. The "green washing" behavior of green product manufacturers will mislead consumers and lead to turbulence in the green product market. Based on the above adverse phenomena and influences, there is an urgent need for a reliable way to verify the greenness of products, break through the "green fortress" of traditional industrial transformation, and help the financing of green supply chain.

One potential solution to the greenness concealment is to use blockchain technology [19]. Unlike traditional mechanisms to build trust among supply chain members, blockchain technology achieves information transparency among participants by sharing distributed digital ledgers and is able to ensure the security and traceability of information [20]. This means that no party in the green supply chain can unilaterally change the system [21]. Therefore, blockchain-based systems are better at preventing malicious activities such as fraud than systems that rely on human monitoring and control to ensure transparency of green information [22]. Blockchain technology is a digital technology of distributed data structure, which realizes information transparency among participants by sharing distributed digital ledger. Blockchain technology can ensure the security and traceability of information. With blockchain as the under support, new technologies that integrate various exchange mechanisms are gradually affecting the social and economic structure. Blockchain technology covers a wide range of fields, including the financial industry, supply chain management, equipment network security, and so on. Renee (2023) discussed the organizational trust in the strategic alliance based on blockchain technology through the case study of two eastern banks [23]. The research showed that blockchain technology can help reduce ambiguous behavior and improve trust between organizations. Henry (2018) [24] examined the privacy challenges of blockchain access, such as the tradeoffs between personal data protection, privacy, and crime prevention. Aste (2017) [25] studied the foreseeable impact of blockchain technology on society and industry, pointing out that blockchain is a new technology for future social and government. Kiyomoto (2017) [26] et al. proposed a blockchain-based data distribution scheme for anonymous data management. Blockchain technology is very attractive for promoting the traceability of green energy-efficient supply chain information and transparent management, and provides innovative solutions for the development and monitoring of the green supply chain.

The application of blockchain can solve the problem of unbalanced profit distribution among supply chain members caused by information asymmetry. References to blockchain technology can give supply chain members an idea of the extent to which everyone is profiting from it. Blockchain can reduce the strength difference between game subordinate members and core supply chain members and protect the fairness and equality between supply chain members. With the support of blockchain technology, Starbucks has real-

Energies **2023**, 16, 2985 4 of 23

ized the traceability of information among production endpoints, retailer endpoints, and consumer endpoints so as to fairly compensate producers [27].

However, we found that research on blockchains took a primarily technological determinist perspective and focused on examining the technical design of blockchains while ignoring the commercial implications [28,29]. In fact, there is still a lack of relevant research on how a blockchain impacts green energy-efficient supply chain financing, specifically whether supply chain members are motivated to adopt blockchain technology. Will the use of blockchains improve the financing efficiency of green supply chain and help manufacturers obtain lower bank loan interest rates? In addition, how does the greenness level of products, consumers' sensitivity to green information about products, and consumers' sensitivity to price-affect the adoption of blockchain technology?

Based on the above research objectives, we propose a green financing problem for a green energy-efficient supply chain consisting of manufacturers with limited capital, green credit banks, and consumers with green preferences. Considering green manufacturers' misrepresentation of the green level of their products, it proposes the introduction of blockchain technology with "smart contracts" to monitor the actual amount of carbon emissions of enterprises. At the same time, the application of this technology can improve banks' ability to identify green products and help improve the efficiency of green credit execution. Consumers can also enhance their green sensitivity and eliminate the negative impact of "green washing" enterprises on their purchase intention. We believe that the adoption of blockchain technology can improve the green sensitivity of customers to products and help obtain green credit support from banks. The paper sets up and compares two scenarios with or without blockchain technology. In this paper, two cases of cooperation game and Stackelberg game were set up to analyze the role of blockchain technology in green supply chain financing. Most importantly, we introduced a carbon emission measurement formula to measure the efficiency of enterprises in reducing emissions. On this basis, the optimal financing range of green credit was sought to achieve the optimal profit of green manufacturers and retailers, as well as the optimal emission reduction. Finally, we introduced a practical case of green transformation of Jinyuan New Technology Company enterprise to prove the correctness and applicability of the model.

The main contributions of this paper can be summarized in the following four aspects. First of all, this paper fills the literature gap between blockchain technology and green supply chain financing. Green financing can effectively solve the financial constraints of manufacturers. The research shows that when the coverage of green financing is greater than a certain threshold, the emission reduction efficiency brought by green financing is better than that of traditional production. When the cost of financing exceeds a certain value, the economic reporting generated by the introduction of blockchain technology is superior to the scenario without blockchain technology. The blockchain's function of information transparency and disclosure improves the fairness of profit distribution among supply chain members.

Second, consider the financing decision when the manufacturer misrepresents the green level. In the production activities of green energy-saving products, manufacturers may lie about the greenness level. This paper proposes a green supply chain financing scheme based on blockchain technology to prevent manufacturers from lying and compares it with the traditional green supply chain financing scheme.

Third, the introduction of blockchain technology into green energy-efficient supply chain financing schemes has improved banks' judgment on green industries. In addition, we have innovatively analyzed consumers' sensitivity to green levels and provided useful management guidelines.

Finally, in the model we found a key condition for using blockchain technology to help enterprises in green transformation—when the intensity of green financing exceeds a certain value, there is an optimal green financing coverage to ensure the realization of corporate profits and emission reduction targets at the same time. This condition can avoid Energies **2023**, 16, 2985 5 of 23

the failure of enterprises' green transformation due to the reason of green information concealment and can affect the development of emission reduction.

The structure of this paper is as follows. The relevant literature is reviewed in Section 2. In Section 3, the model and hypothesis are described, the financing mode of green energy-efficient supply chain is constructed, and the sequence of events is analyzed. Section 4 discusses the cooperative game and Stackelberg game scenarios without blockchain technology. Section 5 discusses the cooperative game and Stackelberg game scenarios using blockchain technology. Section 6 compares the optimal decision of Sections 4 and 5 analyzes the effect of emission reduction, and the role of blockchain technology in green supply chain financing. Section 7 summarizes the thesis.

2. Literature Review

2.1. Green Energy-Efficient Supply Chain Management

With increasingly serious environmental problems such as global warming, energy conservation and emission reduction have become the key to human sustainable survival and development. Green supply chain management is widely concerned by the industry and academia. Some developing countries have implemented green emission reduction projects by optimizing industrial and energy structure based on financial input and technical support. However, there are many risk factors associated with green emission reduction projects, leading to high transaction costs. Based on China's current national conditions, China has not fully established an independent carbon trading market to purchase emission reduction credits. Therefore, projects to reduce greenhouse gas emissions need financial support from the state. Based on this, this paper takes enterprises in green transformation as the research objective and makes a simulation analysis on the capital investment and technical support in the green supply chain.

In order to improve environmental performance, manufacturers are accelerating the green transformation of their industries to produce more environmentally friendly products. In February 2023, China's Chongqing Economic Development Zone cooperated with Green Energy Development Co., Ltd. (Tianmen, China) and other enterprises to jointly build new energy vehicles and carbon neutral industrial clusters. Some scholars have studied the performance changes brought by green energy-efficient supply chain management for enterprises from different angles. Some scholars have studied the performance changes brought by green energy-efficient supply chain management for enterprises from different angles [30].

Some scholars focus on the motivation of adopting green supply chain [31]. First of all, macro-policies and institutions are the main motivation for enterprises to promote green transformation. Secondly, social environmental factors and consumers' green preference are another motivation for enterprises' green transformation. Guo (2019) [32] studied that consumers are willing to buy green products and pay higher prices. Consumers' green preference and social factors will promote manufacturers to carry out green production.

However, the obstacles to the development of enterprise green energy-efficient supply chain are multifaceted. Low willingness to pay, high development cost, and high business uncertainty are important obstacles to the development of a green supply chain. The lack of cooperation between enterprises and the government and environmental agencies, and the lack of rules and regulations on green practices, are obstacles to the green transformation of enterprises [33]. Small- and medium-sized manufacturers may not be able to obtain green credit support from banks due to a lack of collateral and low credit ratings. In fact, manufacturers are often unable to make the green transition because of financial constraints.

Many scholars have focused on the impact of green energy-efficient supply chain management decisions on environmental issues. Lee's (2008) [34] research shows that consumers' environmental requirements play an important role in enterprises' willingness to participate in green supply chain. Zhu and He (2017) [35] studied the optimal decision of product greenness level and pricing under horizontal and vertical supply chain competition based on game theory. Madani (2017) [36] studied the impact of tariffs on green

Energies **2023**, 16, 2985 6 of 23

strategy and product pricing in green and non-green supply chains. Wu et al. (2018) [37] studied a green supply chain based on wholesale price contracts, in which manufacturers have enough money to invest in green, and cash-constrained retailers place orders from manufacturers. Hong and Guo (2019) [38] studied a green energy-efficient supply chain collaboration and found that cooperative contracts are more valuable for improving environmental performance.

From the perspective of governance mechanism, the most common governance method was administrative means, that is, the government directly participates in environmental governance decisions as a game party [39]. For example, under the dynamic Cournot game, Benchekroun (1998) [40] analyzed the production strategy of oligarchic enterprises facing the implementation of carbon tax by the government. Kennedy (1994) [41] studied the impact of carbon tax strategy and carbon emission trading system on enterprises' emission reduction. This paper finds that if green products can improve corporate earnings and the production of green products can obtain a lower loan interest rate, enterprises are more likely to carry out green transformation. Although the above studies discussed the problems of enterprise green transformation from different angles, there are still some shortcomings.

First of all, when it comes to corporate green financing, the above literature ignores the reality that enterprises need financing. However, this assumption is too ideal and inconsistent with the reality. When dealing with the green level of products, the above literatures assume that the green level information of products is transparent and known, and the bank can judge whether the enterprise is the one producing green products. However, this assumption is too ideal. The greenness of the product has concealment and lag. It is difficult for banks and consumers to directly understand the environmental protection of products. Therefore, by embedding blockchain technology into green supply chain, this paper discusses the financing mode of green supply chain under different game conditions and makes an in-depth comparison of supply chain profits and production emission reduction effects under blockchain technology. Therefore, this paper can be regarded as an extension of the above work to some extent.

Secondly, the efficiency analysis and comparison of enterprise green transformation. Whether green financing positively affects the emission reduction of enterprises, the definition of financing scope, and whether enterprises are willing to carry out green transformation are questions we sought to answer. How do these benefit the analysis and comparison of blockchain technology to the green supply chain? How do we define the application scope of blockchain technology? None of these questions have been well answered. Therefore, we considered a financially constrained manufacturer borrowing from a bank, and the manufacturer determined the quantity and greenness of the product to be produced. In addition, this paper considers that green products will prove to have a positive impact on consumer demand.

2.2. Application of Blockchain in Green Energy-Efficient Supply Chain Management

The rapid development of digital technologies and the government's macro-guidance on energy efficiency provide significant opportunities for the transition to low carbon energy systems. Blockchain technology is a digital technology that distributes data structures and prevents information tampering through anti-counterfeiting traceability technology. With the development and maturity of blockchain technology application, the technology has begun to disrupt various industries and business models, and the field of green energy is no exception. Energy companies around the world have begun to explore the use of blockchain technology in green energy project financing, supply chain asset management, and other applications [42]. Energy service companies are using blockchain technology to reduce the complexity of energy performance contracts. Pun et al. (2021) [43] studied consumer acceptance of blockchain technology. Research shows that consumers pay attention to a product's digital footprint. Blockchain can meet the needs of users and improve social

Energies **2023**, 16, 2985 7 of 23

welfare. Shen et al. (2022) [44] adopted blockchain to help customers identify the quality of products in order to reduce the price squeeze of counterfeit products on genuine ones.

Blockchain technology can also increase the transparency of information and thus increase consumers' willingness to pay. Fan et al. (2022) [45] found that blockchain technology can improve consumers' purchase utility and realize Pareto improvement of all staff in the supply chain. Another scholar introduced blockchain technology to improve consumers' understanding of online products based on the competition between offline and online platforms. Shen et al. (2021) [46] considered the interaction between consumers' willingness to pay and privacy concerns based on the application of blockchain technology.

To sum up, China's energy sector is undergoing a green transformation and faces the challenge of embedding green energy production models into primitive industry systems. Blockchain is a technological solution to issues such as data transparency, and it improves process efficiency by providing a decentralized concept of authority [47]. Blockchain is gradually becoming a technology enabler for the green transformation of enterprises, thus creating a win-win situation for all stakeholders. This is different from the study of blockchain technology in supply chain management discussed above. However, the green energy saving transformation of enterprises involves multiple stakeholders who have different energy baseline data, costs, expenses, and requirements of energy-saving levels achieved, resulting in disputes among stakeholders. This paper considers how blockchain technology can improve the problem of product green information asymmetry and introduces the variables of consumers' experience of product digital information.

2.3. The Relationship between Blockchain and Green Energy System

The energy industry is a very large and complex industry, and almost all industries are built on the basis of energy industry. However, the scale and complexity of the energy industry brings problems, such as opaque data. In a traditional energy system, all coordination and management decisions are centralized on a single server or aggregator, with a central authority or entity required to process information, accounts, and payments. The centralized method has a single point of failure which seriously threatens the availability and reliability of the system. The application of blockchain technology solves part of the problem for the energy industry.

Blockchain technology provides transparent data between participants to help them understand the movement of the energy market. In April 2018, Chile's National Energy Board announced the launch of an energy-focused blockchain project. Governments will use the Ethereum blockchain to record, store and track energy data. We can use smart contracts to sell excess renewable energy to other network participants, enabling peer-to-peer trading of energy. Currently, the world's more well-known projects are Power Ledger, Greenium, and Rowan Energy. In 2020, Power Ledger announced a sustainable project to build an apartment and a blockchain platform with 39 apartments. The platform will be equipped with solar rooftop photovoltaics and local battery storage, allowing apartment owners to use it to sell excess solar energy they generate back into the grid.

2.4. The Relationship between Blockchain Technology and Bank Green Credit

In recent years, China has been increasing its financial support for green transformation. According to data released by the People's Bank of China, by the end of 2022, the balance of green loans was 22.03 trillion yuan, up 38.5% year on year. The stock of green bonds reached 1.5 trillion yuan, up 32.7% year on year. Green credit is a typical green finance policy. Banks will consider the business environment as an important consideration when making loans rather than simply focusing on financial solvency [48]. It is understood that in order to solve the green transformation loan problem of Jinyuan new materials company, the Bank of Communications won the policy support of equipment renewal and re-loan and gave the preferential interest rate of 3.2%. China's carbon emission dual control index requirements, high energy consumption, and high carbon emission projects will make it difficult to obtain preferential policies and financial support from banks. The Industrial

Energies **2023**, 16, 2985 8 of 23

and Commercial Bank of China has built a comprehensive green credit framework, offering a portfolio of special loans to environmentally friendly enterprises.

However, the low level of green data sharing and application is one of the problems limiting financial institutions to carry out green transformation credit and green finance. According to the ESG Information Database of Yong 'an Enterprises, the proportion of A-share listed enterprises issuing ESG reports is 32.81%, among which 323 enterprises carry out carbon emission measurement and disclose specific data, accounting for only 7.19% of the A-share market. Carbon emission measurement is still not widely adopted as the first step in energy conservation and emission reduction. At present, finding out their own carbon emissions, and establishing carbon emission tracking and management framework, are the basic work of enterprises' green development road.

At present, the rapid transaction through blockchain technology has gradually become the main driving force of the traditional banking revolution [49]. The World Economic Forum estimates (2015) [50] that by 2025, 10% of global GDP will be stored on blockchain-related technologies. Hossein (2018) [51] discusses the impact of blockchain technology on bank data analysis from the perspective of banks, and shows the importance of signal extraction for the banking industry. Studies have shown that blockchain technology can provide banks with the right to verify data consistency and access data in real time [52]. Based on this, bank green credit embedded with blockchain technology will realize green data sharing, real-time monitoring of corporate carbon emissions, and break through the financing difficulties of green transformation enterprises.

3. Problem Description and Model Hypothesis

This paper will study the financing strategy of green energy saving supply chain based on blockchain technology and analyze the optimal strategy that green emission reduction enterprises can achieve under the support of green credit provided by the government. Manufacturing green products has higher costs and lower carbon emissions than manufacturing traditional products. In reality, manufacturers have green falsification of products in order to gain more revenue. Based on this, there are two game situations between manufacturers and retailers: one is the cooperation game, sharing product green information. The second is the Stackelberg game, lying about the green information of the product.

3.1. Financing of Green Energy-Efficient Supply Chain

This paper constructs a green product supply chain system composed of four participants: green product manufacturers with limited capital, retailers with risk preference, banks, and consumers with a green product preference. Manufacturers are getting loans from banks and starting green production to promote environmental sustainability. Consider that the manufacturer lies about the green level of the product. We constructed a green supply chain financing model, derived equilibrium strategies without blockchain and with blockchain, and analyzed the interaction between the decisions of supply chain members.

Table 1 lists the specific definitions of the parameters. To simplify the calculation, we can normalize b. e indicates greenness or greenness index. A higher e indicates higher greenness or lower environmental impact.

Production costs consist of two components: fixed costs related to materials and labor use and research and development costs related to green investments. References Xu et al. and [53] Heydari et al., [54] assume that the cost of green investment is $C(e) = ve_b^2/2$. Where e(0,1) is the greenness of the product, and ν represents the green investment cost coefficient. In this paper, green products are design-intensive products, and the cost of investment depends entirely on the level of green. It increases as the green level increases, i.e., C'(e) > 0, C''(e) > 0. In addition, as enterprises engaged in green production have low emission efficiency, the emission reduction cost generated by maintaining carbon emissions should also be included in the cost, which is represented by dQ, where d is the cost factor of emission reduction.

Energies **2023**, 16, 2985 9 of 23

Table 1. Symbols.

Parameter	Definition		
p_i	Retail price, $i = N, B$		
c	Unit cost of production without green investment		
ν	Greenness investment cost coefficient		
ĉ	Unit investment cost of blockchain technology		
d	Emission reduction cost factor		
D	Green energy-efficient product market demand		
D_i	N means it does not contain blockchain, and B means it does		
а	The market size of green energy-efficient products		
b	Price-sensitive parameter		
β	Consumer green sensitivity level		
z_i	The linear portion of the requirement		
ε	Random factor of demand		
τ	Consumer environmental awareness		
T	Green credit funds provided by banks		
Π_i^m	Manufacturer's profit		
Π_i^r	Random factor of demand		
w_i	Wholesale price		
Q_i	Production quantity		
e_i	Green level		

Consumers are environmentally conscious, that is, the utility of the purchase will increase with the increase of the greenness level of the product. The coefficient β represents the evaluation factor of consumer's green degree, namely consumer's green sensitivity level. Manufacturers developing green products can apply for green loan rates from banks. According to the existing study of green energy-efficient supply chain, we assume that the cost of green investment is ke^2 [55,56]. To avoid trivial situations, let us assume that the coefficient k is not low enough.

3.2. Event Sequence

We considered a two-stage sequence of events. As shown in Figure 1, in the first stage, the manufacturer determines the green investment level e and the wholesale price w of the product, and the retailer determines the selling price p. Consumers have environmental awareness, and market demand function representation is as follows:

$$D_N = a - bp + \beta_N e \tag{1}$$

where a is the market size of green products and b is the price sensitive parameter. The β coefficient represents the evaluation factor of consumer's green investment level, that is, customer's green sensitivity level. We used N as the lower corner to indicate the case without blockchain. m stands for manufacturer, and r stands for retailer. This paper assumes that $k > \frac{(a+\beta_N)^2}{8b}$. The income of enterprises consists of the income from selling commodities, the cost of producing commodities, the cost of green investment and the cost of reducing emissions. This article uses Π to represent the benefits of members of the supply chain and Π_N^m to represent the profits of manufacturers and Π_N^r retailers. Π_g refers to green emission reduction performance, respectively.

Enterprises produce carbon emissions in the production process, and the emissions will accumulate over time. Let the emission amount be d and the cumulative amount be x, and the pollution evolution equation can be expressed as:

$$\frac{dx(t)}{dt} = d - \delta x$$

where, $\delta \in [0,1]$ represents the carbon dioxide absorption rate of nature. For non-green enterprises, d = Q; For green production enterprises, $d = \gamma Q$, and $\gamma = (0,1)$.

Energies **2023**, 16, 2985 10 of 23

The output of enterprises is affected by the interest rate of green credit and the cost factor of emission reduction. The lower the interest rate of bank green credit, the higher the output. The higher the cost of reducing emissions, the lower the output.

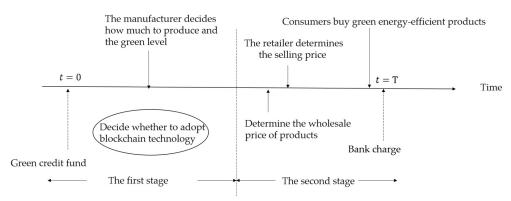


Figure 1. Sequence of events.

3.3. False Report of Product Green Information

Manufacturers obtain financial support from banks through green channels to ease financial constraints. However, if the bank provides green finance funds to the manufacturer, the bank will require the manufacturer to meet minimum "green standards". Manufacturers and retailers seek to maximize profits. Manufacturers provide false green level of products to increase the wholesale price of products, retailers will increase the retail price due to false information, and banks will also provide the financing interest of green products to manufacturers due to false information.

The information of product greenness level is private, and manufacturers may misrepresent the information for their own interests. Especially in Stackelberg games, followers are more likely to make wrong decisions and behaviors due to false information. Reducing the benefits of the supply chain system results in green product market turbulence and supply chain structure instability. Similarly, in this article, we assumed that the manufacturer of the product green information was a false phenomenon. To facilitate the expression, we used "" for green false information. When the green energy-efficient supply chain system adopts blockchain technology, the green product information is transparent, that is, manufacturers and retailers conform to the cooperative game. On the contrary, the manufacturer conceals the information, and there was a Stackelberg game between the manufacturer and the retailer.

4. There Is No Underlying Model of Blockchain

4.1. Situation of Cooperative Game

Manufacturers borrow from banks to invest in green production. In the first stage, the retailer determines the optimal wholesale price by knowing the greenness level of the product and placing an order with the manufacturer based on actual market demand. This section examines how cash-strapped manufacturers complete green production through financing. In order to complete the production of green products, the manufacturer needs to apply for a loan from the bank, and the loan amount is $L = \frac{ke^2}{2}$. Manufacturers in a green energy-efficient supply chain facing financial constraints first determine their level of green effort before production and apply for loans. If the loan application is approved, the supplier decides on the production quantity Q and the retailer decides on its own order quantity D. After that, the manufacturer will complete production and deliver the product. In this section, we mainly study supply chain equilibrium solution and revenue, retailer profit, and manufacturer profit under the cooperation game between manufacturers,

Energies 2023, 16, 2985 11 of 23

retailers, and the Stackelberg game. In the green energy-efficient supply chain, the profit function of the manufacturer and the retailer is:

$$\Pi_N^m = u \left[(w - c)q - (1 + I)\frac{ke^2}{2} \right] + (1 + u)(w - c)q - dq$$
 (2)

$$\Pi_N^r = u(p - w)q + (1 - u)(p - w)q \tag{3}$$

The manufacturer's optimization goal is

$$max\Pi_N^m\{pq+(T-c-d)q\}$$

Proposition 1. Under the manufacturer financing model, the optimal solution exists, and the optimal solution is.

In the green credit financing scenario, cash-strapped manufacturers borrow from banks to invest in green production. According to the total cost of green production, the manufacturer must obtain a loan from the bank. Manufacturers receive payments from retailers during the last part of the selling season. If the manufacturer's income cannot pay the loan and interest, the manufacturer will go bankrupt and lose all income. Thanks to green investments, manufacturers can benefit from multiple rounds of trade. However, in the one-off green investment, the decision-making of supply chain members remained stable because no new members were involved. Therefore, we assumed a single cycle in this study, which is widely used in the literature of green energy-efficient supply chain management. Manufacturer's expected profit:

$$\Pi_{N}^{m}(e_{N}, Q_{N}) = E\{ [w_{N}min(D_{N}, Q_{N}) - L_{N}(1 + r_{N})]^{+} - B\}$$
(4)

Lemma 1. Proposes a method to determine the manufacturer bankruptcy threshold.

On this basis, Proposition 1 was put forward to demonstrate the manufacturer's optimal joint decision on production quantity and greenness level.

Proposition 2. Given the interest rate and wholesale price, (1) the manufacturer's optimal production quantity decision is $Q_N^* = \overline{F}^{-1} \Big[\frac{T-c-d}{w_N} (1+r_N) \overline{F}(A_N-z_N) \Big] + z_N$, green degree of decision making for $e_N^* = \frac{\tau[w_N - (T-d)c(1+r_N)]}{v(1+r_N)}$. (2) e_N^* increases with the increase of w_N decreases with v, and is not affected by v. (3) v0 decreases with v1 increase.

It can be seen that the output of manufacturers was affected by the subsidy rate and the emission reduction cost factor. The higher the subsidy rate, the higher the output, while the higher the cost of emission reduction, the lower the output.

We assume that the environmental damage caused by cumulative carbon emissions is a linear function of x, denoted as alpha αx . Carbon emissions will accumulate over time, then T(t) is a continuous function over time. Therefore, the green emission reduction performance function can be expressed as

$$\Pi_g = Q_0^* - TQ_0^* - \alpha x$$

where Q_0^* is the total output of the manufacturer and TQ_0^* is the total amount of green credit subsidies. Following that, the optimization objectives of emission reduction performance are:

$$max_T \int_0^t (Q_0^* - TQ_0^* - \alpha x) dt$$

s.t.

$$\dot{x} = \gamma Q - \delta x$$

Energies **2023**, 16, 2985 12 of 23

Consider the green credit subsidy of banks as a linear function of cumulative emissions, i.e.,

$$T = v_T x + b_T$$

$$\begin{cases} v_T = \frac{2a(r+2\delta+\beta)}{\gamma} \\ b_T = \frac{-(r+3\delta)\mu - (r+\delta-\alpha\gamma)D_N}{2\delta} \end{cases}$$

where μ represents the cumulative impact of each additional unit of carbon emissions on total performance.

 $\mu = \frac{2d}{\gamma} \left(\frac{p - c - d + 2T}{2dQ} - \frac{1}{2d} \right)$

The green technique is called the feedback Nash equilibrium solution. The equilibrium solution varies with time and is related to emission accumulation. The enterprise green investment cost v_T is negatively correlated with the enterprise carbon emission factor. That is, the higher the emission reduction efficiency, the greater the demand for green technology. In addition, the investment cost of enterprises is also related to the green price sensitivity of consumers. The more sensitive users are to price, the greater the demand of enterprises for green emission reduction technologies. In addition, emission reduction cost coefficient d and pollution cost coefficient α also affect the optimal green input.

Under green credit financing, part (1) of Proposition 1 shows that the manufacturer's optimal output depends on unit production costs, retailers' wholesale prices, bank interest rates, and bankruptcy risk. Parts (2) and (3) of Proposition 1 show that retailers can induce financially constrained manufacturers to raise their greenness level and produce more products by raising wholesale prices. In addition, when consumers become more sensitive to green, manufacturers will have an incentive to increase production and greenness levels due to increased market demand. However, when the green cost factor of ν increases, manufacturers will reduce the output and greenness level due to the increase of greening cost. In addition, when the initial capital of the manufacturer increases, the manufacturer reduces production due to the limited liability of the cash-strapped manufacturer to the bank and the repayment of loans and interest. If the manufacturer's income fails to cover the interest and loans, the manufacturer will declare bankruptcy and lose all initial funding. In other words, the more initial capital a manufacturer has, the more it loses. Therefore, as initial funding increases, manufacturers may make more conservative decisions on production volumes to avoid losing all of their initial funding.

For manufacturers seeking to maximize profits, higher interest rates increase the risk of bankruptcy. However, the manufacturer's radical decision may lead to a number of legal and ethical issues that could be explored in future research. Retailers set wholesale prices based on the manufacturer's response to production volume and greenness, aiming to achieve the maximum desired profit. Retailers' expected profits are as follows:

$$\Pi_N^r(w_N) = (p_N - w_N) Emin(D_N, Q_N^*)$$

Proposition 3. *Under the condition of green credit financing, the optimal wholesale price determined by the retailer satisfies the following equation.*

$$w_{N} = p_{N} - \frac{Q_{N}^{*} - \int_{0}^{Q_{N}^{*} - z_{N}} F(x) dx}{\overline{F}(Q_{N}^{*} - z_{N}) \frac{dQ_{N}^{*}}{dw_{N}} + \frac{\tau^{2}}{v(1 + r_{N})} F(Q_{N}^{*} - z_{N})}$$
(5)

$$\frac{dQ_N^*}{dw_N} = \frac{\tau^2}{v(1+r_N)} + \frac{1 - A_N h(A_N - z_N)}{w_N h(Q_N^* - z_N) - c(1+r_N)h(A_N - z_N)}$$
(6)

The optimal wholesale price of the retailer under green credit financing is more complex than that under the benchmark. Retailers take into account manufacturers' practices, greening decisions, and bankruptcy thresholds when determining wholesale prices. Recalling part (3) of Proposition 1, with a given wholesale price, manufacturers make more

Energies **2023**, 16, 2985 13 of 23

conservative decisions about how much to produce as initial funding increases. Therefore, retailers can spur cash-strapped manufacturers to greener production by raising wholesale prices.

Manufacturer's carbon emission E^* is

$$E^* = \gamma Q^* = \frac{P_0 + T - C - d^T}{2D_N d} \gamma$$
$$\lambda = \frac{2d}{\gamma} \left(\frac{\mu + 2T}{2D_N d} - \frac{1}{2d} \right)$$

 λ is the shadow price of emissions when enterprises manufacture goods, and is the loss caused by cumulative increase of unit carbon emissions. Each additional unit of carbon emissions reduces the benefits of reducing emissions. Therefore, $T < \frac{D_N - \mu}{2}$.

As can be seen from the above equation, there is not a simple linear relationship between green credit funds of banks and emission reduction.

When $0 < T < \frac{D_N - \mu}{2}$, the green transformation of production by manufacturers can rapidly reduce the carbon emission of enterprises. When $T > \frac{D_N - \mu}{2}$, which means that relying only on manufacturers to make the green transition will not reduce emissions. With the addition of the bank's green credit fund T, manufacturers will gain new impetus for green emission reduction.

The cumulative carbon emission of the enterprise is

$$\dot{x} = D_N \gamma Q^* - \delta x$$

4.2. Stackelberg Game Situation

Cash-strapped manufacturers borrow from banks to invest in green production. Manufacturers, retailers, and banks make their own decisions. Before the start of the sales season, the bank first considers the manufacturer's bankruptcy costs to determine the interest rate, for manufacturers engaged in green manufacturing enterprises to offer low preferential rates. By knowing the greenness level of the product, the retailer determines the optimal wholesale price and orders the manufacturer according to the actual market demand. Therefore, in the Stackelberg scenario, the product greenness information has vendor privacy. In order to obtain more favorable low interest rate and higher wholesale price from the bank, the manufacturer may lie about the greenness. At the end of the season, if the manufacturer has earned enough revenue, it pays back the loan to the bank, pays interest, and makes a profit. Otherwise, the manufacturer must pay the proceeds to the bank and declare bankruptcy. In this section, we focus on the manufacturers' misrepresentation behavior, the impact of applying blockchain information on supply chain equilibrium and revenue, and the equilibrium strategy of the three players. For comparative analysis, the basic model under the green level information symmetry scenario without the application of blockchain technology is first presented.

When the product's greenness information is asymmetric, the supplier may lie about the product's greenness for its own benefit, that is, the announced greenness of the product is θe , where $\theta \geq 1$, while the actual green level of the product is e. The market demand function is modified to $D_N = a - bp_i + \tau(\theta e_i) + \varepsilon$ on the basis of the original. In the case of information asymmetry, the game model of supply chain members is:

The retailer's revenue function is:

$$max\Pi_{N}^{r}(Q_{S}) = pmin(Q_{S}, D_{N}) + s(Q_{S} - D_{N})^{+} - w_{N}Q_{S}$$
(7)

The optimal response function of retailers is:

$$Q_S^* = \frac{\alpha(\tau e_i + \varepsilon)(p - w)}{p - s} \tag{8}$$

Energies **2023**, 16, 2985 14 of 23

Substituted into the decision function of the manufacturer, the optimal wholesale price can be obtained, and can be substituted into the optimal reflection function of the retailer. Then:

$$w_s^* = \frac{p+c}{2}, Q_S^* = \frac{\alpha(\tau e_i + \varepsilon)(p-c)}{2(p-s)}$$
 (9)

Retailers ordered more because suppliers lied about the greenness of their products. Due to the influence of greenness, the actual demand of the market will be less than the ordered quantity of the retailer, so the actual income of the retailer in this case is

$$\Pi_r^M(Q_S) = pmin(Q_S, D_M) + s(Q_S - D_M)^+ - wQ_S$$
 (10)

The retailer's and supplier's earnings can be written as:

$$\Pi_N^{r*} = \frac{a[2(\tau e_i + \varepsilon) - \alpha e_i](p - c)^2}{8(p - s)}$$
(11)

$$\Pi_N^{S*} = \frac{\alpha(\tau e_i + \varepsilon) + (p - c)^2}{4(p - s)} \tag{12}$$

Therefore, it can be seen that manufacturers' misreporting behavior can increase their own earnings and reduce retailers' earnings.

In the Stackelberg game scenario, carbon emission performance is as follows:

$$E^* = \gamma Q^* = \frac{P_0 + T - C - d^T}{2[a - bP + \tau(\theta e) + \varepsilon]d} \gamma$$

$$\lambda = \frac{2d}{\gamma} \left(\frac{\mu + 2T}{2[a - bP + \tau(\theta e) + \varepsilon]d} - \frac{1}{2d} \right)$$

However, $\theta \ge 1$, $\lambda > 0$, which means that with the addition of green credit funds, the proportion of capital in net profit increases. Manufacturers will blindly overproduce green products so that they squeeze, and retailers suffer.

5. Contains the Underlying Model of Blockchain

In this section, we will consider the adoption of blockchain technology for a green energy-efficient supply chain. Similar to Section 4, we will analyze two cases of product green information withholding and non-withholding, namely cooperation game and Stackelberg game, to explore how blockchain technology affects green energy-efficient supply chain performance. This article uses the lower corner label "B" to indicate the case with blockchain.

Blockchain technology enhances transparency among members of the green supply chain by facilitating information sharing. Through blockchain technology, consumers can better understand the information of green products, prevent products from being "fake green", and thus improve consumers' purchase effectiveness. In order to characterize the impact of blockchain technology on demand, this section changes consumer demand to

$$D_B = a - bp + \beta_B e \tag{13}$$

Based on the 2030 Peak Carbon Action Plan, the integration of economic performance and environmental performance has become a consensus in practice. The application of blockchain technology can not only improve the financing predicament but can also help Chinese enterprises to break through the "green fortress" in international competition. Several scholars have shown that governments that adopt blockchain in their supply chains will reduce or even exempt companies from environmental taxes [25]. Against this background, this paper assumes that when implementing blockchain technology, the bank lending rate in the profit function is set to 0.

Energies 2023, 16, 2985 15 of 23

Blockchain technology can not only eliminate the influence of the information asymmetry of upstream and downstream members of the green energy-efficient supply chain, but also its "consensus mechanism" can provide a real-time tracking function of the whole process of green products from development to delivery, realizing the information traceability of green products. However, blockchain technology can be expensive. It was assumed that the input cost of blockchain technology required for a unit product was θ . To ensure that vendors have an incentive to adopt blockchain, assume that a/b.

In decentralized decision-making, the application of blockchain technology can realize the sharing of product green information through the decentralization of information and can ensure that the true information of product green degree cannot be hidden through the "smart contract" mechanism embedded in blockchain technology. Therefore, in the application scenario based on blockchain technology, the game model of retailers and manufacturers is:

The retailer's revenue function is:

$$\max \hat{\Pi}_s^d(\hat{Q}) = p\min(\hat{Q}, \hat{D}_i) + s(\hat{Q} - \hat{D}_i)^+ - [\hat{w} + (1 - \delta)\hat{c} - \overline{c}]\hat{Q}$$
(14)

The revenue function of the manufacturer is:

$$\max \hat{\Pi}_s^d(\hat{w}) = (\hat{w} - c - \delta\hat{c} + \bar{c})\hat{Q}$$
 (15)

The retailer's decision function can be written:

$$maxCVaR(\hat{Q}) = \hat{Q}[p + \overline{c} - w + \hat{c}(\delta - 1)] - \frac{\left[\hat{Q}s - \hat{Q}\left(p + \overline{c} - \hat{c}(\delta - 1) + \hat{Q}(\overline{c} - w + \hat{c}(\delta - 1))\right)\right]^{2}}{2(\tau\hat{e}_{i} + \varepsilon)(p - s)}$$
(16)

The optimal decision of the retailer is:

$$\hat{Q}_s^* = \frac{(\tau \hat{e}_i + \varepsilon)(p + \overline{c} - (1 - \delta)\hat{c} - w)}{p - s}$$
(17)

The system of equation above can be substituted into the decision function of the supplier to obtain the optimal wholesale price, and can then be substituted into the reflection function of the retailer in reverse, then:

$$\hat{w}_s^* = \frac{p + c + (2\delta - 1)\hat{c}}{2} \tag{18}$$

$$\hat{Q}_d^* = \frac{(\tau \hat{e}_i + \varepsilon)(p + 2\overline{c} - c - \hat{c})}{2(p - s)} \tag{19}$$

Thus, the benefits of supply chain members are as follows:

$$\hat{\Pi}_s^{d_*} = \frac{\alpha(2-\alpha)(\tau\hat{e}_i + \varepsilon)(p + 2\overline{c} - c - \hat{c})^2}{8(p-s)}$$
(20)

$$\hat{\Pi}_r^{d*} = \frac{\alpha(\tau \hat{e}_i + \varepsilon)(p + 2\overline{c} - c - \hat{c})^2}{4(p - s)}$$
(21)

Therefore, if the manufacturer adopts blockchain technology, the profit of the manufacturer and retailer can be expressed as:

$$\Pi_R^m = (w - \theta) \cdot (a - bp + \beta_B e) - ke^2 \tag{22}$$

$$\Pi_B^r = (p - \theta) \cdot (a - bp + \beta_B e) \tag{23}$$

Energies **2023**, 16, 2985 16 of 23

With blockchain, the sequence of events is the same as without blockchain, except that the manufacturer needs to decide whether to adopt blockchain at the beginning of the first phase. To study the impact of blockchain technology on green energy-efficient supply chain financing this paper first deduces the optimal decision in the cooperative game scenario, then considers the optimal decision in the Stackelberg game.

After discussing the above two formulas separately, the conclusion can be obtained as shown in Table 2.

Table 2. Comparison of retailer order quantity under the Stackelberg game.

Condition	Conclusion		
$\hat{c} > heta_2$	$\hat{Q}^{d*} < Q^{d*} < Q^{vd*}$		
$\hat{c}=\theta_2$	$Q^{d*} = \hat{Q}^{d*} < Q^{vd*}$		
$ heta_1 < \hat{c} < heta_2$	$Q^{d*} < \hat{Q}^{d*} < Q^{vd*}$		
$\hat{c}=\theta_1$	$Q^{d*} < Q^{vd*} = \hat{Q}^{d*}$		
$0<\hat{c}< heta_1$	$Q^{d*} < Q^{vd*} < \hat{Q}^{d*}$		

Among them $\theta_1=(p-c)(1-(\tau e_i+\varepsilon)/(\tau \hat e_i+\hat \varepsilon))+2\overline c$, $\theta_2=(p-c)(1-(\tau e_i+\varepsilon)/(\tau \hat e_i+\hat \varepsilon))+2\overline c$. For suppliers, there are $\Pi_s^{vd^*}>\Pi_s^{d^*}$, which then make the difference between $\hat\Pi_s^{d^*}$ and $\Pi_s^{d^*}$, $\Pi_s^{vd^*}$ respectively, available:

$$\begin{split} &(p-c)(\tau\hat{e}_i+\hat{\epsilon})\Big[(p+2\overline{c}-c-\hat{c})/(p-c)+\sqrt{(\tau e_i+\epsilon)/(\tau\hat{e}_i+\hat{\epsilon})}\Big]\\ &=\frac{\cdot\Big[(p-c)\Big(1-\sqrt{(\tau e_i+\epsilon)/(\tau\hat{e}_i+\hat{\epsilon})}+2\overline{c}-\hat{c}\Big)\Big]}{2(p-s)}\\ &(p-c)(\tau\hat{e}_i+\hat{\epsilon})\Big[(p+2\overline{c}-c-\hat{c})/(p-c)+\sqrt{(\tau e_i+\epsilon)/(\tau\hat{e}_i+\hat{\epsilon})}\Big]\\ &\hat{\Pi}_s^{d*}-\Pi_s^{vd^*}&=\frac{\cdot\Big[(p-c)\Big(1-\sqrt{(\tau e_i+\epsilon)/(\tau\hat{e}_i+\hat{\epsilon})}+2\overline{c}-\hat{c}\Big)\Big]}{2(p-s)} \end{split}$$

A discussion of the two formulas above leads to a conclusion, as shown in Table 3.

Table 3. Comparison of retailers' income under Stackelberg game.

Condition	Conclusion		
$\hat{c}> heta_4$	$\hat{\Pi}_r^{d_*} < \Pi_r^{d^*} < \Pi_r^{vd^*}$		
$\hat{c}=\theta_4$	$\Pi_s^{d^*} = \hat{\Pi}_s^{d^*} < \Pi_s^{vd^*}$		
$ heta_3 < \hat{c} < heta_4$	$\Pi_s^{d^*} < \hat{\Pi}_s^{d^*} < \Pi_s^{vd^*}$		
$\hat{c}= heta_3$	$egin{aligned} \Pi_{ extsf{S}}^{d^*} &< \Pi_{ extsf{S}}^{vd^*} = \hat{\Pi}_{ extsf{S}}^{d^*} \ \hat{\Pi}_{ extsf{c}}^{d^*} &< \Pi_{ extsf{c}}^{vd^*} < \hat{\Pi}_{ extsf{c}}^{d^*} \end{aligned}$		
$0<\hat{c}< heta_3$	$\hat{\Pi}_s^{d*} < \Pi_s^{vd^*} < \hat{\Pi}_s^{d*}$		

Among them $\theta_3=(p-c)\Big(1-\sqrt{(\tau e_i+\varepsilon)/(\tau \hat e_i+\hat \varepsilon)}\Big)+2\overline c$, $\theta_4=(p-c)\Big(1-\sqrt{(\tau e_i+\varepsilon)/(\tau \hat e_i+\hat \varepsilon)}\Big)+2\overline c$. For suppliers, it is easy to know that $\Pi_r^{vd^*}\leq \Pi_r^{d^*}$. Therefore, the difference between $\hat\Pi_r^{d^*}$, $\Pi_r^{vd^*}$, and $\Pi_r^{d^*}$ can be obtained:

$$\hat{\Pi}_r^{d^*} - \Pi_r^{d^*} = \frac{ \left[(p-c) \left(\tau \hat{e}_i + \hat{\epsilon} \right) \left[(p+2\overline{c}-c-\hat{c})/(p-c) + \sqrt{(\tau e_i + \epsilon)/(\tau \hat{e}_i + \hat{\epsilon})} \right] }{ \left[(p-c) \left(1 - \sqrt{(\tau e_i + \epsilon)/(\tau \hat{e}_i + \hat{\epsilon})} + 2\overline{c} - \hat{c} \right) \right] }$$

$$\alpha(\tau \hat{e}_i + \hat{\epsilon}) \sqrt{2 - \alpha} \left[\sqrt{2 - \alpha} \left(p + 2\overline{c} - c - \hat{c} \right) + \sqrt{2 \left(\frac{(\tau e_i + \epsilon)}{(\tau \hat{e}_i + \hat{\epsilon})} - \alpha \frac{(\tau e_i + \epsilon)}{(\tau \hat{e}_i + \hat{\epsilon})} \right)} (p - c) \right] }$$

$$\hat{\Pi}_r^{d^*} - \Pi_r^{vd^*} = \frac{ \cdot \left[(p-c) \left(1 - \frac{1}{\sqrt{2 - \alpha}} \right) \sqrt{2 \left(\frac{(\tau e_i + \epsilon)}{(\tau \hat{e}_i + \hat{\epsilon})} - \alpha \frac{(\tau e_i + \epsilon)}{(\tau \hat{e}_i + \hat{\epsilon})} \right)} + 2\overline{c} - \hat{c} \right] }$$

$$8(p-s)$$

Energies **2023**, 16, 2985 17 of 23

A discussion of the two formulas above leads to a conclusion, as shown in Table 4.

Tabl	e 4.	Comparis	on of supp	olier income un	der the Stac	kelberg game.

Condition	Conclusion		
$\hat{c}> heta_5$	$\hat{\Pi}_r^{d_*} < \Pi_r^{vd^*} < \Pi_r^{d^*}$		
$\hat{c}=\theta_5$	$\Pi_r^{d^*}=\Pi_r^{vd^*}<\Pi_r^{d^*}$		
$ heta_4 < \hat{c} < heta_5$	$\Pi^{vd^*}_r < \hat{\Pi}^d_r{}^* < \Pi^{d^*}_r$		
$\hat{c}=\theta_4$	$\Pi^{vd^*}_r < \hat{\Pi}^{d_*}_r = \Pi^{d^*}_r$		
$0<\hat{c}< heta_4$	$\Pi^{vd^*}_r < \Pi^{d^*}_r < \hat{\Pi}^{d}_r^*$		

Among them
$$\theta_4 = (p-c) \left(1 - \sqrt{(\tau e_i + \varepsilon)/(\tau \hat{e}_i + \hat{\varepsilon})} \right) + 2\overline{c}, \quad \theta_5 = (p-c) \left(1 - \frac{1}{\sqrt{2-\alpha}} \sqrt{2 \left(\frac{(\tau e_i + \varepsilon)}{(\tau \hat{e}_i + \hat{\varepsilon})} - \alpha \frac{(\tau e_i + \varepsilon)}{(\tau \hat{e}_i + \hat{\varepsilon})} \right)} \right) + 2\overline{c}.$$

The research shows that the supplier's false declaration of greenness will affect the wholesale price it sets, and the wholesale price after the application of blockchain technology is jointly determined by the input cost of blockchain technology per unit product. When suppliers misreport information, the actual order quantity of retailers will increase, but, affected by the level of green products, the actual demand of the market will decrease, which will lead to the decrease of retailers' earnings, resulting in manufacturers' encroachment on retailers' earnings, leading to the instability of the supply chain. In the Stackelberg game, it is up to the manufacturer to decide whether to use the blockchain, and as long as the manufacturer is willing to use it, the retailer will benefit as well. In addition, when retailers can obtain large profits by using blockchain technology, they can jointly promote blockchain technology by subsidizing manufacturers.

The manufacturer's carbon emissions E^* are as follows:

$$E^* = \frac{(P-c+2T-2\alpha)}{9D_B d} \gamma$$

$$\lambda = \frac{\mu + 4T - 1}{2\gamma - 1} < 0$$

Compared with the equation without considering blockchain technology, it can be seen that under the same market environment, the optimal carbon emission $D_B \gamma Q^*$ based on blockchain technology is lower than the optimal carbon emission $D_N \gamma Q^* = (a - bP + \tau(\theta e) + \varepsilon) \gamma Q^*$. This can demonstrate the advantages of blockchain technology.

It is worth noting that there is a certain contradiction between the profit target of enterprises' green transformation and the emission reduction target. When the coverage of green funds of banks is large, manufacturing enterprises will have a larger income, but there will be an extreme situation of overproduction, leading to a decline in emission reduction performance.

According to the $D_B \gamma Q^* < D_N \gamma Q^*$, we can obtain the optimal green credit financing range of banks:

$$\frac{1-\gamma}{2\gamma-1}(P-c-d) + \alpha^c < T < \frac{1-\lambda}{4}$$

Within this range, there is a green credit financing quantity satisfying the optimal emission reduction performance and the optimal green supply chain performance, namely $T - \alpha > P - c$, to ensure that corporate profit targets and emissions reduction targets are met simultaneously.

6. Example Analysis

6.1. Example Analysis of Profit of Manufacturers and Retailers

To further analyze whether manufacturers have the incentive to finance to produce green products, and whether they are willing to bear the cost of green investment, we Energies **2023**, 16, 2985 18 of 23

used numerical examples to analyze the performance of manufacturers and retailers as a function of various parameters.

In this section, we discuss the effect of consumer green sensitivity β on the equilibrium strategies of manufacturers and retailers and their profits through numerical experiments. With reference to Heydari et al. [23] we hypothesized the main parameters as follows: $a=13, c=3\lambda=0.05$. The stochastic factor ε of demand is an exponential distribution with a mean of 10, which is similar to the previous study.

This section aims to show how green sensitivity beta affects optimal decisions and profits for manufacturers and retailers. The initial capital of the manufacturer is set at 2, the green cost factor is set at 6, and the green sensitivity β varies between 0 and 0.38.

As can be seen from Figure 2, the optimal wholesale price always increases with the increase of green sensitivity β . Intuitively, an increase in green sensitivity β would stimulate market demand, but green investment would lead to higher costs for manufacturers. As a result, retailers will tempt manufacturers by raising wholesale prices.

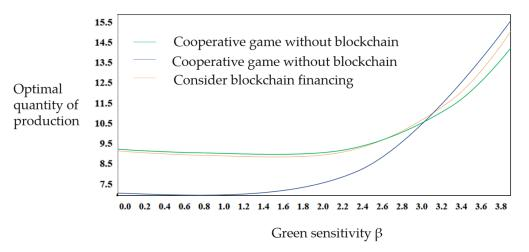


Figure 2. Optimal yield at different β .

Under hybrid financing, the wholesale price decreases first and then spikes suddenly when $\tau=2.2$. The reason is that manufacturers are less willing to invest in greenness when β is in the lower range, but because of the advance payment from the retailer, the retailer requires the manufacturer to make green investment in order to achieve the minimum greenness level. Since demand can be guaranteed by minimum greenness, the retailer as a Stackelberg sub-mover has more bargaining power to extract the manufacturer. Interestingly, when green sensitivity β is in the lower range, $2 \ge \tau > 0$. When increasing within 0, the wholesale price determined by the retailer decreases with the decrease of green sensitivity β . This is because green sensitivity beta increases in the lower range and manufacturers are more willing to make green investments, but still do not meet the minimum green level required by retailers. As a result, the squeeze from retailers increased while wholesale prices fell. However, when the green sensitivity β is in the higher range, $\tau>2$. Both manufacturers and retailers tend to raise the level of greenness in order to gain more profits.

Figures 3 and 4 illustrate the impact of increased green sensitivity β on retailers' and manufacturers' profits, respectively. Retailers' profits under mixed financing conditions are greater than those under the other two conditions and increase with the increase of green sensitivity β . However, when green sensitivity β was in a very high range, the retailer's profit under the baseline exceeded the profit under the other two conditions. The results show that when demand is over a very wide range, the bankruptcy risk of cash-strapped manufacturers is reduced, while the advantage of higher bargaining power for retailers is weakened. Setting higher wholesale prices and encouraging well-capitalized manufacturers is good for retailers. In addition, the profit of retailers under hybrid financing is slightly higher than that under green financing. Studies have shown that retailers are

Energies **2023**, 16, 2985 19 of 23

more inclined to prepay when manufacturers are financially constrained. On the one hand, when $2 \ge \tau \ge 0$, retailers can require the manufacturer with the capital first to reach the lowest greenness level so as to get higher bargaining power to squeeze the manufacturer. On the other hand, when $3.8 \ge \tau > 2$, the market demand is in a higher range, and prepayment will encourage cash-strapped manufacturers to improve greenness and output. In summary, when β increases, it is better for retailers to pay upfront to capital-constrained manufacturers.

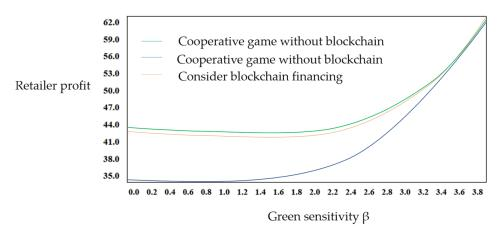


Figure 3. Retailer profit at different levels of β .

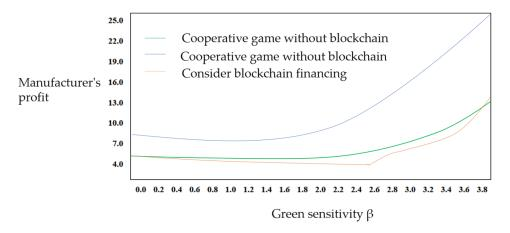


Figure 4. Manufacturer's profit at different levels of β .

As can be seen from Figure 4, under the baseline, manufacturer's profit increases with the increase of green sensitivity β and is greater than the profit under the other two financing scenarios. In addition, the variation trend of manufacturers' profits under mixed financing conditions is the same as that of retailers' determination of wholesale prices. In addition, when $2 \ge \tau \ge 0$, the profit of manufacturers under mixed financing condition is lower than that under green sensitivity β condition, because manufacturers are squeezed by retailers who set lower wholesale prices. However, when $3.8 \ge \tau \ge 2$, the profit of manufacturers under mixed financing is higher than green sensitivity β . Intuitively, when green sensitivity beta is in a relatively high range, manufacturers and retailers are more inclined to increase green levels and sell more products. In particular, retailers will raise wholesale prices and manufacturers will improve green levels and increase production to meet increased market demand.

6.2. Example Analysis of Carbon Emission Performance

In this section, concrete examples will be introduced to verify the validity of carbon emission performance. Hunan Jinyuan New Material Co., Ltd. (Changsha, China) is a new enterprise in green transformation. Through the purchase of green environmental

Energies **2023**, 16, 2985 20 of 23

protection equipment, the production line has achieved the effect of energy saving and emission reduction. Based on this, the Bank of Communications gives enterprises a certain amount of green credit funds to support their development of green production. See Table 5 for specific parameters.

Table 5. The basic parameters.

c	α	β	d	P	γ	δ
1	0.7	0.2	1.2	3	0.9	0.150

The profit of the manufacturer was:

$$\Pi = 1.8qT - 1.2q^2 + 1.2(10 - D)\frac{2[p - c + 2(T - a)]}{3(p - T - c - a)} > 1$$

The pollution evolution equation is:

$$\dot{x} = 0.9Dq^* + (10 - D)q^* - 0.1x$$

It can be seen that with the increase of green credit financing, the output of green enterprises will increase monotonously, which can effectively encourage green enterprises to produce and reduce emissions. When green credit financing, 0.5 < T < 2.6 is the optimal green credit intensity, and both enterprise benefits and carbon emission benefits can achieve an optimization effect.

7. Conclusions

This paper studied a green energy-efficient supply chain system composed of manufacturers of green and energy-saving products, retailers, and banks. We derived a green energy-efficient supply chain financing equilibrium with blockchain technology and compare it with a benchmark without blockchain technology. From the analysis and numerical results, we obtained the management inspiration of manufacturers and retailers. First, manufacturers should opt for green investments, even if that makes financial constraints even more severe. The adoption of blockchain can achieve Pareto improvement of green energy-efficient supply chain members. Manufacturers have an incentive to adopt blockchain if the cost of blockchain investment falls below a certain threshold and consumer green sensitivity increases below that threshold.

When suppliers falsely report the green degree, the wholesale price they set will be affected, and the actual order quantity of retailers will increase. However, affected by the level of green products, the actual demand of the market will decrease, thus leading to the decrease of the retailer's income. When there is a wide range of demand for products, the risk of bankruptcy for cash-strapped manufacturers is reduced. Setting higher wholesale prices and encouraging cash-strapped manufacturers is beneficial for retailers.

There is not a simple linear relationship between bank green credit funds and emission reduction. With the addition of the bank's green credit fund T, manufacturers will gain new impetus for green emission reduction. Considering the manufacturer's false report, with the addition of green credit funds, the proportion of capital in net profit increases. Manufacturers will blindly overproduce green products, making green products squeezed.

In the same market environment, the optimal carbon emission based on blockchain technology is lower than the optimal carbon emission without considering blockchain technology, which reflects the advantages of blockchain technology. In practice, it is largely up to manufacturers to decide whether to use blockchain, and as long as manufacturers are willing to use it, retailers will benefit as well.

It is worth noting that there is a certain contradiction between the profit target of enterprises' green transformation and the emission reduction target. When the coverage of green funds of banks is large, manufacturing enterprises will have a larger income, but there will be an extreme situation of overproduction, leading to a decline in emission reduction

Energies **2023**, 16, 2985 21 of 23

performance. On this basis, the paper deduces that there is a green credit financing quantity satisfying the optimal emission reduction performance and the optimal green supply chain performance, $T - \alpha > P - c$, to ensure that corporate profit targets and emissions reduction targets are met simultaneously.

Some limitations of this paper can be considered in future research. First, like most studies, this study assumes that there is only one manufacturer, one retailer, and one bank in the supply chain financing system. However, according to the current globalization trend, a supply chain network consisting of any number of members is more realistic. However, it is difficult to derive an equilibrium strategy for a supply chain network with capital constraints. Therefore, this is a promising research direction. Second, it is an interesting perspective to explore the optimal point in time to identify green energy-saving supply chain members and provide useful decision-making insights. However, this is also difficult to solve because it requires complex calculations, so we leave this to future research. Third, we can further integrate consumer utility into our model to discuss the issue of retail pricing.

Author Contributions: Writing—original draft preparation, D.W. Conceptualization, Methodology, D.Z.; Software, Validation, writing—review and editing F.C. All authors have read and agreed to the published version of the manuscript.

Funding: This work was supported by the Beijing Social Science Foundation Planning Project (Grant No. 22JJC026), 2022 Beijing Wuzi University—University-level Youth Research Fund Project (Grant No.2022XJQN03), Beijing Wuzi University-2022 School-level Education reform Project: Design of professional construction and talent training mode of "Number intelligence" finance and accounting. National Natural Science Foundation of China, (Grant No.72072125).

Data Availability Statement: Not applicable.

Conflicts of Interest: The authors declare no conflict of interest.

References

- 1. Hong, Z.; Chu, C.; Zhang, L.L.; Yu, Y. Optimizing an emission trading scheme for local governments: A stackelberg game model and hybrid algorithm. *Int. J. Prod. Econ.* **2017**, *193*, 172–182. [CrossRef]
- 2. Chen, Y.; Ni, L.; Liu, K. Does China's new energy vehicle industry innovate efficiently? A three-stage dynamic network slacks-based measure approach. *Technol. Forecast. Soc.* **2021**, *173*, 121161. [CrossRef]
- 3. Chen, Y.; Zhu, Z. Liability structure and carbon emissions abatement: Evidence from Chinese manufacturing enterprises. *Environ. Resour. Econ.* **2022**, *83*, 481–507. [CrossRef]
- 4. Chen, Y.; Zhu, Z.; Cheng, S. Industrial agglomeration and haze pollution: Evidence from China. *Sci. Total Environ* **2022**, 845, 157392. [CrossRef]
- 5. Tolliver, C.; Keeley, A.R.; Managi, S. Drivers of green bond market growth: The importance of Nationally Determined Contributions to the Paris Agreement and implications for sustainability. *J. Clean. Prod.* **2020**, 244, 118643. [CrossRef]
- 6. Chao, X.; Yu, M.Z.; David, T. Green credit policy and corporate access to bank loans in China: The role of environmental disclosure and green innovation. *Int. Rev. Financ. Anal.* **2021**, *77*, 101838.
- 7. Xing, C.; Zhang, Y.; Wang, Y. Do banks value green management in China? The perspective of the green credit policy. *Financ. Res. Lett.* **2020**, *35*, 101601. [CrossRef]
- 8. Goss, A.; Roberts, G.S. The impact of corporate social responsibility on the cost of bank loans. *J. Bank. Financ.* **2011**, *35*, 1794–1810. [CrossRef]
- 9. Passetti, E.; Cinquini, L.; Tenucci, A. Implementing internal environmental management and voluntary environmental disclosure. *Account. Audit. Account. J.* **2018**, *31*, 1145–1173. [CrossRef]
- 10. Rezaee, Z.; Tuo, L. Are the quantity and quality of sustainability disclosures associated with the innate and discretionary earnings quality? *J. Bus. Ethics* **2019**, *155*, 763–786. [CrossRef]
- 11. Schreck, P.; Raithel, S. Corporate social performance, firm size, and organizational visibility: Distinct and joint effects on voluntary sustainability reporting. *Bus. Soc.* **2018**, *57*, 742–778. [CrossRef]
- 12. Zamagni, A.; Casu, G.; Gremigni, P. Green Trust as a Mediator in the Relationship between Green Advertising Skepticism, Environmental Knowledge, and Intention to Buy Green Food. *Int. J. Environ. Res. Public Health* **2022**, 19, 16757.
- 13. Ki, H.; Kim, J.Y. Sell green and buy green: A signaling theory of green products. Resour. Energy Econ. 2022, 67, 101266. [CrossRef]
- 14. Tong, Z.; Liu, D.; Ma, F.; Xu, X. Good News or Bad News? How Message Framing Influences Consumers' Willingness to Buy Green Products. *Front. Psychol.* **2021**, *1*, 568586. [CrossRef]

Energies **2023**, 16, 2985 22 of 23

15. Hsuan, H.; Anthony, S.F.; Chiu, L.G. Impact of subsidy policies on green products with consideration of consumer behaviors: Subsidy for firms or consumers? *Resour. Conserv. Recycl.* **2021**, *173*, 105669.

- 16. Rogers, T.; Zeckhauser, R.; Gino, F.; Norton, M.I.; Schweitzer, M.E. Artful paltering: The risks and rewards of using truthful statements to mislead others. *J. Personal. Soc. Psychol.* **2017**, *112*, 456–473. [CrossRef] [PubMed]
- 17. Lucia, G.; Marta, P.; Peter, S. Green lies and their effect on intention to invest. J. Bus. Res. 2021, 127, 228–240.
- 18. Zhang, L.; Li, D.; Cao, C.; Huang, S. The influence of greenwashing perception on green purchasing intentions: The mediating role of green word-of-mouth and moderating role of green concern. *J. Clean. Prod.* **2018**, *187*, 740–750. [CrossRef]
- 19. Singh, S.; Sharma, P.K.; Yoon, B.; Shojafar, M.; Cho, G.H.; Ra, I.H. Convergence of blockchain and artificial intelligence in IoT network for the sustainable smart city. *Sustain. Cities Soc.* **2020**, *63*, 102364. [CrossRef]
- 20. Kouhizadeh, M.; Saberi, S.; Sarkis, J. Blockchain technology and the sustainable supply chain: Theoretically exploring adoption barriers. *Int. J. Prod. Econ.* **2021**, 231, 107831. [CrossRef]
- 21. Schlatt, V.; Guggenberger, T.; Schmid, J.; Urbach, N. Attacking the trust machine: Developing an information systems research agenda for blockchain cybersecurity. *Int. J. Inf. Manag.* **2022**, *68*, 102470. [CrossRef]
- 22. Sarker, S.; Henningsson, S.; Jensen, T.; Hedman, J. Use of blockchain as a resource for combating corruption in global shipping: An interpretive case study. *J. Manag. Inf. Syst.* **2021**, *38*, 338–373. [CrossRef]
- 23. Renee, R.C.; Kun, C.; Carol, X.J. Facilitating interorganizational trust in strategic alliances by leveraging blockchain-based systems: Case studies of two eastern banks. *Int. J. Inf. Manag.* **2023**, *68*, 102521.
- 24. Ryan, H. Blockchain Access Privacy: Challenges and Directions. IEEE Secur. Priv. 2018, 16, 38–45.
- Aste, T.; Tasca, P.; Matteo, D. Blockchain Technologies: The Foreseeable Impact on Society and Industry. Computer 2017, 50, 18–28.
 [CrossRef]
- Kiyomoto, S.; Rahman, M.S. On blockchain-based anonymized dataset distribution platform. In Proceedings of the 2017 IEEE 15th International Conference on Software Engineering Research, Management and Applications (SERA), London, UK, 9 June 2017; IEEE: Piscataway, NJ, USA, 2017.
- 27. Browning, D. How Blockchain Benefits the Coffee Supply Chain. October. 2020. Available online: https://www.supplychainbrain.com/blogs/1-think-tank/post/32057-how-blockchain-benefitsthe-coffee-supply-chain (accessed on 10 February 2023).
- 28. Utz, M.; Johanning, S.; Roth, T.; Bruckner, T.; Strüker, J. From ambivalence to trust: Using blockchain in customer loyalty programs. *Int. J. Inf. Manag.* **2022**, *68*, 102496. [CrossRef]
- 29. Li, X.; Rai, A.; Krishnan, G. Designing cost-effective telemedicine camps for underprivileged individuals in less developed countries: A decomposed afford an effectivity framework. J. Assoc. Inf. Syst. 2020, 21, 3. [CrossRef]
- 30. Hong, J.; Zhang, Y.; Ding, M. Sustainable supply chain management practices, supply chain dynamic capabilities, and enterprise performance. *J. Clean. Prod.* **2018**, *172*, 3508–3519. [CrossRef]
- 31. Yuan, R.S.; Li, C.L.; Li, N.; Khan, M.A.; Sun, X.R.; Khaliq, N. Can mixed-ownership reform drive the green transformation of SOEs? *Energies* **2021**, *14*, 2964. [CrossRef]
- 32. Hong, Z.F.; Guo, X.L. Green product supply chain contracts considering environmental responsibilities. *Omega Int. J. Manage. Sci.* **2019**, *83*, 155–166. [CrossRef]
- 33. Ullah, S.; Ahmad, N.; Khan, F.U.; Badulescu, A.; Badulescu, D. Mapping interactions among green innovations barriers in manufacturing industry using hybrid methodology: Insights from a developing country. *Int. J. Environ. Res. Public Health* **2021**, 18, 7885. [CrossRef] [PubMed]
- 34. Lee, S.Y.; Klassen, R.D. Drivers and enablers that foster environmental management capabilities in small and medium-sized suppliers in supply chains. *Prod. Oper. Manag.* **2008**, *17*, 573–586. [CrossRef]
- 35. Zhu, W.; He, Y. Green product design in supply chains under competition. Eur. J. Oper. Res. 2017, 258, 165–180. [CrossRef]
- 36. Madani, S.R.; Rasti-Barzoki, M. Sustainable supply chain management with pricing, greening and governmental tariffs determining strategies: A game-theoretic approach. *Comput. Ind. Eng.* **2017**, 105, 287–298. [CrossRef]
- 37. Wu, D.D.; Yang, L.; Olson, D.L. Green supply chain management under capital constraint. Int. J. Prod. Econ. 2019, 215, 3–10.
- 38. Hong, X.; Wang, Z.; Wang, D. Decision models of closed-loop supply chain with remanufacturing under hybrid dual-channel collection. *Int. J. Adv. Manuf. Technol.* **2013**, *68*, 1851–1865. [CrossRef]
- 39. Wei, J.; Wang, C. Improving interaction mechanism of carbon reduction technology innovation between supply chain enterprises and government by means of differential game. *J. Clean. Prod.* **2021**, 296, 126578. [CrossRef]
- 40. Benchekroun, H.; Long, N.V. Efficiency inducing taxation for polluting oligopolists. J. Publ. Econ. 1998, 70, 325–342. [CrossRef]
- 41. Kennedy, P.W. Equilibrium pollution taxes in open economies with imperfect competition. *J. Environ. Econ. Manag.* **1994**, 27, 49–63. [CrossRef]
- 42. Khatoon, A.; Verma, P.; Southernwood, J.; Massey, B.; Corcoran, P. Blockchain in Energy Efficiency: Potential Applications and Benefits. *Energies* **2019**, *12*, 3317. [CrossRef]
- 43. Choi, T.M.; Kumar, S.; Yue, X. Disruptive technologies and operations management in the Industry 4.0 era and beyond. *Prod. Oper. Manag.* **2022**, *31*, 9–31. [CrossRef]
- 44. Pun, H.; Swaminathan, J.M.; Hou, P. Blockchain adoption for combating deceptive counterfeits. *Prod. Oper. Manag.* **2021**, *30*, 864–882. [CrossRef]
- 45. Fan, Z.P.; Wu, X.Y.; Cao, B.B. Considering the traceability awareness of consumers: Should the supply chain adopt the blockchain technology? *Ann. Oper. Res.* **2022**, *309*, 837–860. [CrossRef]

Energies **2023**, 16, 2985 23 of 23

46. Shen, B.; Zhu, C.; Li, Q.; Wang, X. Green technology adoption in textiles and apparel supply chains with environmental taxes. *Int. J. Prod. Res.* **2021**, *59*, 4157–4174. [CrossRef]

- 47. Amanda, A.; Mika, G.; Masaru, Y.; Kenji, T.; Daishi, S. Challenges and opportunities of blockchain energy applications: Interrelatedness among technological, economic, social, environmental, and institutional dimensions. *Renew. Sustain. Energy Rev.* **2021**, *166*, 112623.
- 48. He, L.; Zhang, L.; Zhong, Z.; Wang, D.; Wang, F. Green credit, renewable energy investment and green economy development: Empirical analysis based on 150 listed companies of China. *J. Clean. Prod.* **2019**, 208, 363–372. [CrossRef]
- Mason, J. Why Blockchain Will Revolutionize the Banking Industry. Available online: https://bravenewcoin.com/news/why-blockchain-will-revolutionize-the-banking-industry (accessed on 27 December 2017).
- 50. World Economic Forum. Deep Shift: Technology Tipping Points and Societal Impact. 2015. Available online: http://www3.weforum.org/docs/WEF_GAC15_Technological_Tipping_Points_report.Sept (accessed on 10 February 2023).
- 51. Hassani, H.; Huang, X.; Silva, E. Banking with blockchain-ed big data. J. Manag. Anal. 2018, 5, 1–20. [CrossRef]
- 52. Lin, W.C.; Zhi, G.H. Blockchain Disruption and Smart Contracts. Rev. Financ. Stud. 2019, 32, 1754–1797.
- 53. Xu, J.; Chen, Y.; Bai, Q. A two-echelon sustainable supply chain coordination under cap-and-trade regulation. *J. Clean. Prod.* **2016**, 135, 42–56. [CrossRef]
- 54. Heydari, J.; Govindan, K.; Aslani, A. Pricing and greening decisions in a three-tier dual channel supply chain. *Int. J. Prod. Econ.* **2019**, 217, 185–196. [CrossRef]
- 55. Hosseini-Motlagh, S.M.; Ebrahimi, S.; Jokar, A. Sustainable supply chain coordination under competition and green effort scheme. *J. Oper. Res. Soc.* **2021**, 72, 304–319. [CrossRef]
- 56. Yu, Y.; Zhou, S.; Shi, Y. Information sharing or not across the supply chain: The role of carbon emission reduction. *Transp. Res. Part E Logist. Transp. Rev.* **2020**, *137*, 101915. [CrossRef]

Disclaimer/Publisher's Note: The statements, opinions and data contained in all publications are solely those of the individual author(s) and contributor(s) and not of MDPI and/or the editor(s). MDPI and/or the editor(s) disclaim responsibility for any injury to people or property resulting from any ideas, methods, instructions or products referred to in the content.