



On Distributional Effects in Local Electricity Market Designs—Evidence from a German Case Study

Alexandra Lüth ¹ , Jens Weibezahn ^{2,} * ¹ and Jan Martin Zepter ³

- ¹ Copenhagen School of Energy Infrastructure (CSEI), Copenhagen Business School (CBS), Porcelænshaven 16 A, 2000 Frederiksberg, Denmark; al.eco@cbs.dk
- ² Workgroup for Infrastructure Policy (WIP), Technische Universität Berlin, Sekr. H 33, Straße des 17. Juni 135, 10623 Berlin, Germany
- ³ Center for Electric Power and Energy (CEE), Technical University of Denmark (DTU), Frederiksborgvej 399, 4000 Roskilde, Denmark; jmwze@elektro.dtu.dk
- * Correspondence: jew@wip.tu-berlin.de; Tel.: +49-30-314-27500

Received: 28 February 2020; Accepted: 10 April 2020; Published: 17 April 2020



Abstract: The European Commission's call for energy communities has motivated academia to focus research on design and trading concepts of local electricity markets. The literature provides a wide range of conceptual ideas and analyses on the technical and economic framework of single market features such as peer-to-peer trading. The feasible, system-wide integration of energy communities into existing market structures requires, however, a set of legal adjustments to national regulation. In this paper, we test the implications of recently proposed market designs under the current rules in the context of the German market. The analysis is facilitated by a simplistic equilibrium model representing heterogeneous market participants in an energy community with their respective objectives. We find that, on the one hand, these proposed designs are financially unattractive to prosumers and consumers under the current regulatory framework. On the other hand, they even cause distributional effects within the community when local trade and self-consumption are exempt from taxes. To this end, we introduce a novel market design-Tech4all-that counterbalances these effects. With only few legal amendments, it allows for ownership and participation of renewable technologies for all community members independent of their property structure and affluence. Our presented analysis shows that this design has the potential to mitigate both distributional effects and the avoidance of system service charges, while simultaneously increasing end-user participation.

Keywords: mixed complementarity problem (MCP); energy communities; distributional effects; electricity market design; peer-to-peer trading; local energy sharing

MSC: 90C33; 91B26

JEL Classification: C61; C63; D41; D47; L94; Q42

1. Introduction

With the *Clean Energy for all Europeans* package released in 2016, the European Commission called for a stronger participation of residential electricity consumers—individually or through communities—and for a flexible and responsive demand side via dynamic pricing [1,2]. Energy communities are legally seen as a new organisational form for active energy consumers to participate in the energy market [3]. Based on different market concepts, pilot projects in many countries have shown the technical and economic feasibility of their energy communities in Europe and around the world in the early 2010s [4]. Kampman et al. [5] estimate that 83% of the European Union's households



(approximately 187 million) could potentially contribute to production and storage of renewable energy as well as system flexibility as *energy citizens*. They estimate that about half of those households could generate electricity from renewable sources and even more would be able to provide system flexibility with either electrical or thermal storage devices, for instance electric vehicles, stationary home batteries or electric boilers.

Research has quickly picked up the concept of energy communities and investigated their economic potential, technical feasibility, and possible market designs. The leading concepts highlight the necessity of local energy markets with some form of peer-to-peer trading—that is, direct financial compensation for electricity use in exchange with a neighbouring participant—and show the market design and characteristics needed for a successful implementation. However, the feasibility and practicability of these market designs with respect to the current regulatory framework is critical and far from clear, which is why recent studies see the need for changing the legal support to enhance the European Commission's call. The European legislation defines not more than a scope without a specific guideline to nationally put these communities into practise [2] while the impact of a widespread implementation on existing markets also remains indistinct.

To complement the academic literature concerning the feasibility of market designs within the current regulatory framework, we specifically address the following questions in this paper: What are the implications and effects of local electricity market designs for energy communities under Germany's current tariff mechanism? And, how can we adjust the existing concepts of local electricity markets in order to ensure a fair distribution of costs between all participants?

By answering these questions, we identify a threefold contribution of our work to the literature: (i) We develop and make openly accessible a simplistic policy analysis tool for (local) energy markets that can help policymakers to understand the impacts of changes in the current regulatory framework and their implications for the end-users. (ii) We analyse the outcome of existing market designs presented in recent literature under different regulatory contexts and address their drawbacks regarding distributional effects by presenting a new market design that is beneficial for all participants. (iii) We outline hurdles and barriers for market designs to be attractive for all market participants in the presence of the current regulatory framework.

To this end, we specifically focus the attention on a German case study, tailoring both data as well as tariffs and pricing rules to the German framework. The developed model is formulated as a mixed complementarity problem (MCP), simulating a community of heterogeneous market participants, that is, consumers, prosumers (defined as electricity producers who self-consume parts of their electricity [6]; some literature has extended this term to *prosumagers*, referring to prosumers who also own and operate a storage device), energy suppliers, and network operators. These players are assigned their individual objective function and constraints based on their role in the market. The model is freely adaptable to other tariff structures, market designs, and data and could thus be applied to the frameworks of other countries, albeit similar to the German one [7–9].

The outcome of the proposed market design numerically shows—in the given context—that there is a tendency of mitigating distributional effects and the avoidance of system service charges in the community, while leading at the same time to monetary savings for all market participants.

The remainder of the paper is structured as follows: Section 2 presents recent literature on the development of local electricity markets and introduces the methodology of mixed complementarity problems. In Section 3, the MCP model is introduced. Section 4 presents the case study, its data as well as the results and Section 5 concludes on the performance and points towards further research possibilities.

2. Background and Literature

The ongoing discussion on the future role of end-users has two perspectives: a European one and a national one. In this study, we will apply German data, which puts Germany in the focus of analysis. While the European Union is promoting the end-user of electricity (and therewith both the consumer and prosumer) as a key player in the future market design, national regulation is often not proceeding fast enough in this transition process. Within the European Union's winter package in 2016, the Commission calls for a change of national—and also European—markets towards a more decentralised design with the smallest-scale participant, the consumer, at its heart [10].

One emerging approach of integrating consumers to a larger extent into the energy market was taken up by single pilot projects—most famously the *LO3 Brooklyn Microgrid*. These pilot projects have started testing the possibilities of trade between neighbouring households—peer-to-peer trading options—as a means of sharing distributed generation in a local community. Zhang et al. [4] provide an overview of and reference to recent projects and characterise their targets and outcomes. Business models for local markets have been reviewed by Park and Yong [11], and their economic performance has been assessed by Zhang et al. [12] and Zhang et al. [13].

In theory, these local electricity markets could depict the bridge between decentralised electricity production and wholesale electricity exchanges, and foster investments in distributed energy resources without governmental subsidies: Participants can sell excess production to other customers (or peers) in the market, while in turn these customers pay less for the electricity from the local than from the retail market, resulting in a seller–buyer win–win situation. The research on local market designs and associated features developed on top of these pilot projects is, however, still in an early stage, especially regarding their regulatory and economic frameworks.

Local electricity markets and peer-to-peer (P2P) trading have been analysed and addressed from various perspectives. There is a broad range of literature on different market design aspects for such markets, for which Khorasany et al. [14] present a comprehensive overview. Studies focusing on local markets are reviewed by Mengelkamp et al. [15], entailing a discussion of concepts, methods, trading designs, and participants. Generally, P2P trading can be seen as a key component in a local market as it allows for direct trade between local entities [11]. Including P2P trade in local markets, there are two main design choices [16]: full P2P markets and community-based P2P markets. While the former design appears in rather few studies (e.g. by Sorin et al. [17] and Mengelkamp et al. [18]), the latter one has a wider appeal (see Sousa et al. [19] for a review). Moret and Pinson [20] show, for instance, that enabling local energy exchange in communities leads to revealed prosumer preferences while Hahnel et al. [21] empirically analyse trading strategies of prosumers for local energy exchange. Morstyn et al. [22] propose a combination of P2P trade and virtual power plants, in order to capture the advantages of both models in a *federated power plant*.

Local electricity market designs for P2P trading in connection to residential storage systems have been proposed by Lüth et al. [23]. The authors find that the combination of local trade and storage result in electricity bill reductions of 30% for the end-users. Zepter et al. [24] present the economic benefits of integrating local market operations into the existing wholesale market regime, investigating synergies of residential storage and P2P trading towards local demand side flexibility in an integrated market setting.

From a technical perspective, Long et al. [25] show that local markets are a feasible system and the authors present a guideline for the construction of a distribution network incorporating local trade. Whether local markets provide a conducive service to the grid has not yet been evaluated. In the presence of local storage entities within a local market, there is a wide range of possibilities to serve the system, as for instance in the operating reserves energy market. Mengelkamp et al. [26] include residential demand response into their local energy market simulation, showing that local sufficiency can be increased while decreasing the residual peak demand of the community significantly.

Another approach to allow for more participation of end-users, mainly prosumers, is the introduction of aggregation concepts for players with small capacities [27]. Correa-Florez et al. [28] allow prosumers to participate in the day-ahead market through an aggregator, while Ottesen et al. [29] investigate the participation in a flexibility market. In a recent study, Olivella-Rosell et al. [30] present a scalable optimisation framework for the aggregation and operation of flexibility from distributed storage units of prosumer households or energy communities. One example of such a flexibility

platform is the project ENKO (see www.enko.energy), aiming at the reduction of curtailment (*Einspeisemanagement*). Ableitner et al. [31] introduce a real-world local energy market in Switzerland including a proposition of a tariff design.

A different way towards local markets are locational marginal pricing (LMP) or zonal pricing in wholesale electricity markets where grid constraints and therefore possible congestions are already taken into account in the market outcome. If the transmission capacity between two points is insufficient, the market zones or nodes start to disintegrate, leading to diverging prices reflecting the scarcity of transmission capacity [32]. Morstyn et al. [33] combine the two approaches.

However, there is a mismatch between the developed market designs and their feasibility in the current regulatory framework. The legal context of P2P electricity trading with a focus on European law has been reviewed by van Soest [34], while Eid et al. [35] analyse the market integration potential of several European case studies. Following the streams and discussions in literature and media, the concept of local electricity markets is not easily integrated into the current national regulatory framework [34,36]. While from the standpoint of European directives P2P trading would theoretically be realisable, the specific transcription into national laws and acts hinders the implementation of such decentralised trading systems.

When market designs for local electricity markets are investigated, they often fall short in analysing the need for changes in current regulatory frameworks or the impact of the current regulation on the outcome of their design suggestion. Existing analysis tools are tailored to recently proposed market designs but not all rules and conditions of legislation can be easily evaluated in their set-ups. This is a result of—amongst other things—the specific examination of single features in local markets or different foci of the developed analysis tools. Therefore, we see a need for an analysis tool that is on the one hand rather simplistic but on the other allows for a comparative study of national policies with regard to a stronger involvement of the end-users. In addition, the illustration of different actors in an energy system is of high relevance: the supply chain of electricity comprises multiple entities with disparate objectives and even the demand side consists of a set of heterogeneous end-users. Thus, this paper aims at extending the existing toolbox of policymakers for the analysis of energy markets incorporating distinctive actors and their associated objectives to assess the value of decentralised small-scale production. This paper's model will contribute to the literature by providing a flexible, easily adjustable, and openly accessible tool to investigate market designs, policy changes, and the feasibility of business models.

Market models are often used to analyse policies and their corresponding system implications [37]. If formulated as an optimisation problem, these models do not allow for the market price to be an endogenous variable. The market prices may be obtained after the optimisation is complete by the respective dual variable, but they cannot be used within the optimisation. Mixed complementarity problems, on the other hand, are equilibrium models that combine both primal and dual variables in one framework and therewith depict a more general class of models. They transition from a mere optimisation to the solution of a Nash equilibrium, that is, the market outcome from which none of the participants desires to deviate, as the optimal decisions of the others are already taken into account. A theoretical introduction to mixed complementarity modelling in energy markets is provided by by Gabriel et al. [38]. MCPs have been applied to several energy market problems, for example by Schill and Kemfert et al. [39], Egging et al. [40], and Huppmann and Egging [41]. For a recent overview on advancements in complementarity modelling, see the introduction by Egging-Bratseth et al. [42]. In this paper, we develop a MCP as a tool to assess impacts of policy changes in local electricity markets on costs, flows, prices, and interaction among the modelled players.

3. Methodology

The purpose of this section is to present the general structure of the proposed policy analysis tool for energy communities. Although applied here to players in an electricity market setting, the tool

can easily be adjusted to any other market setting for households with trading activities, different distributed energy resources, energy domains, storage, and cost schemes.

Following the taxonomy of Hall and Buckley [43], the range of the model is spatially defined to a local energy community consisting of prosumers and consumers with heterogeneous production and consumption profiles as well as an independent power producer (IPP), all in an hourly temporal resolution. The model incorporates a set of (static) prices for both the electricity production and consumption of the players, namely the long-term marginal costs of production, as well as spot prices, network tariffs, taxes, levies, and other duties. A market operating player optimises the local balancing mechanism and acts as price-setter. Figure 1 visualises this set-up.

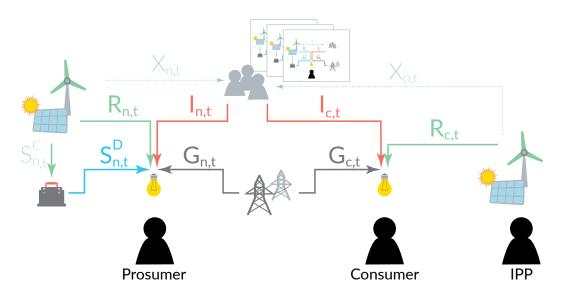


Figure 1. A stack of heterogeneous players.

This set-up is structured as a quantitative and monetary disaggregated bottom-up model, and formulated as a mixed complementarity problem allowing for endogenous price determination in the local balancing mechanism. The following paragraphs describe the specific characteristics of the model for which Table 1 presents the used nomenclature. Note that variables are denoted in uppercase and parameters in lowercase letters.

Sets	
$a \in \mathcal{A}$	player <i>a</i> in community \mathcal{A}
$c\in \mathcal{C}\subseteq \mathcal{A}$	consumer c in community $\mathcal A$
	prosumer <i>n</i> in community \mathcal{A}
$o \in \mathcal{O} \subseteq \mathcal{A}$	independent producer o in community $\mathcal A$
	$N \cap C, C \cap O, O \cap N = \emptyset$
$t\in\mathcal{T}$	hour <i>t</i> in time horizon \mathcal{T}
Scalars	
p ^{dso}	distribution grid tariff per kWh
p^{eeg}	EEG reallocation charge per kWh
p^{eex}	wholesale electricity charge per kWh
p^G	grid consumption tariff per kWh
p^h	handling fee per kWh
p^{I}	local balancing mechanism consumption tariff per kWh
$p^{t \& d}$	taxes and duties per kWh
p^{tso}	transmission grid tariff per kWh
η	battery round trip efficiency

Table 1. Designated sets, parameters and variables of the mathematical model.

Parameters	
dem _{a,t}	demand of player a in time step t
	discharge penalty per kWh for player <i>a</i>
p_a^D p_a^{fit} p_a^{mc} p_a^O p_a^{Sto}	feed-in tariff per kWh for player <i>a</i>
p_a^{mc}	marginal cost per kWh for player <i>a</i>
p_a^O	price per kWh of electricity sold from player <i>o</i> to shareholder <i>a</i>
p_a^{sto}	marginal discharge costs per kWh for player <i>a</i>
res _{a,t}	renewable energy production of player <i>a</i> in time step <i>t</i>
\overline{s}_a	upper bound of storage level in battery for player <i>a</i>
<u>s</u> a	lower bound of storage level in battery for player <i>a</i>
$rac{S_a}{s_a^{init}}$	initial storage level in battery for player <i>a</i>
α_a/β_a	maximum charge/discharge rate of battery for player <i>a</i>
Primal Varia	ables
$F_{a,t} \in \mathbb{R}^+$	feed into the grid for player <i>a</i> in time step <i>t</i>
$G_{a,t} \in \mathbb{R}^+$	consumption of energy from the grid for player a in time step t
$I_{a,t} \in \mathbb{R}^+$	consumption from local balancing mechanism for player a in time step t
$R_{a,t} \in \mathbb{R}^+$	consumption of renewable energy for player a in time step t
$S_{a,t} \in \mathbb{R}^+$	battery storage level for player a in time step t
$S^C_{a,t} \in \mathbb{R}^+$ $S^D_{a,t} \in \mathbb{R}^+$	battery storage charging for player <i>a</i> in time step <i>t</i>
$S_{a,t}^{D} \in \mathbb{R}^+$	battery storage discharging for player <i>a</i> in time step <i>t</i>
$X_{a,t} \in \mathbb{R}^+$	sale of renewable energy to local balancing mechanism for player a in time step t
Dual Variab	les
$\begin{array}{l} P_{t}^{LBM} \in \mathbb{R} \\ P_{a,t}^{N} \in \mathbb{R} \\ P_{a,t}^{S} \in \mathbb{R} \\ \lambda_{a,t}^{res} \in \mathbb{R}^{+} \\ \lambda_{a,t}^{s} \in \mathbb{R}^{+} \\ \lambda_{a,t}^{\overline{s}} \in \mathbb{R}^{+} \\ \lambda_{a,t}^{\overline{s}} \in \mathbb{R}^{+} \\ \lambda_{a,t}^{\beta} \in \mathbb{R}^{+} \end{array}$	price of electricity in the local balancing mechanism in time step t
$P_{a,t}^{N} \in \mathbb{R}$	price of electricity for player <i>a</i> in time step <i>t</i>
$P_{a,t}^{\mathcal{S}'} \in \mathbb{R}$	price of electricity in the storage for player a in time step t
$\lambda_{a,t}^{res} \in \mathbb{R}^+$	price of curtailment for each player <i>a</i> in time step <i>t</i>
$\lambda_{a,t}^{\underline{\breve{s}}'} \in \mathbb{R}^+$	price of storage lower bound for each player a in time step t
$\lambda_{a,t}^{\underline{u},\iota} \in \mathbb{R}^+$	price of storage upper bound for each player a in time step t
$\lambda_{\alpha,t}^{\alpha,t} \in \mathbb{R}^+$	price of storage charging for each player <i>a</i> in time step <i>t</i>
$\lambda^{\beta} \subset \mathbb{R}^+$	price of storage discharging for each player <i>a</i> in time step <i>t</i>
$n_{a,t} \subset \mathbb{I}$	price of storage discharging for each player a in time step i

Table 1. Cont.

3.1. The Prosumer's Problem

Prosumer households $n \in \mathcal{N}$ are equipped with divergent technology portfolios consisting of solar photovoltaic installations, wind turbines, and battery energy storage devices. Each of the prosumers aims at minimising its objective function, Equation (1), by minimising costs of electricity from different operational choices: Quantities of renewable production going to self-consumption $R_{n,t}$, export into the local balancing mechanism $X_{n,t}$, feed into the grid $F_{n,t}$, or charging a battery $S_{n,t}^C$ are priced at a prosumer-specific marginal rate of production p_n^{mc} of this technology. For the consumption from the external grid $G_{n,t}$ the grid price p^G is paid. An endogenously determined price P_t^{LBM} as well as grid related costs p^I are paid for buying electricity $I_{n,t}$ from the local balancing mechanism. Prosumers selling quantity $X_{n,t}$ into the local balancing mechanism receive the price P_t^{LBM} , and for selling to the grid prosumers are remunerated at p_n^{fit} . In addition, some prosumers might own an energy storage. The discharge quantity $S_{n,t}^D$ will be charged at a marginal discharge cost p_n^D .

$$\min_{R_{n,t},G_{n,t},X_{n,t},I_{n,t},F_{n,t},S_{n,t}^{C},S_{n,t},S_{n,t}} \sum_{t} \left[\left(R_{n,t} + X_{n,t} + F_{n,t} + S_{n,t}^{C} \right) \cdot p_{n}^{mc} + G_{n,t} \cdot p^{G} + I_{n,t} \cdot \left(P_{t}^{LBM} + p^{I} \right) + S_{n,t}^{D} \cdot p_{n}^{D} - X_{n,t} \cdot P_{t}^{LBM} - F_{n,t} \cdot p_{n}^{fit} \right]$$
(1)

The prosumers' objective is subject to a set of constraints. These comprise the supply–demand balance, production limits, and storage characteristics if applicable. The demand $dem_{n,t}$ for each prosumer $n \in \mathcal{N}$ must be covered by the sum of self-consumption $R_{n,t}$, grid consumption $G_{n,t}$, the purchases from the local balancing mechanism $I_{n,t}$, or a discharge $S_{n,t}^D$ from a storage as represented in Equation (2) with the dual variable $P_{n,t}^N$.

$$dem_{n,t} - R_{n,t} - G_{n,t} - I_{n,t} - S_{n,t}^D = 0 \qquad \forall t \qquad (P_{n,t}^N)$$
(2)

The available production $res_{n,t}$ originates from a data set and is inserted as a parameter into the model. Available production can be used for self-consumption $R_{n,t}$, local balancing sales $X_{n,t}$, grid feed-in $F_{n,t}$, or to charge a storage $S_{n,t}^C$, see Equation (3). The equation's dual variable $\lambda_{n,t}^{res}$ can be seen as the marginal value of curtailment.

$$R_{n,t} + X_{n,t} + F_{n,t} + S_{n,t}^{C} - res_{n,t} \le 0 \qquad \forall t \qquad (\lambda_{n,t}^{res})$$
(3)

If available in a prosumer household, we introduce a set of storage equations (Equations (4)–(7)) representing their physical characteristics. The storage level $S_{n,t}$ is determined by the level $S_{n,t-1}$ of the period before and the additionally charged ($S_{n,t}^C$) or discharged ($S_{n,t}^D$) quantity with a round trip efficiency of η (Equation (4)). For the first period an initial storage level $s_{n,0} = 0$ is assumed.

$$S_{n,t-1} - S_{n,t} + \eta \cdot S_{n,t}^{C} - S_{n,t}^{D} = 0 \qquad \forall t \qquad (P_{n,t}^{S})$$
(4)

The storage level $S_{n,t}$ itself is bounded by a lower limit \underline{s}_n and an upper limit \overline{s}_n (Equation (5)).

$$\underline{s}_{n} \leq S_{n,t} \leq \overline{s}_{n} \qquad \forall t \qquad (\lambda_{n,t}^{\underline{s}}, \lambda_{n,t}^{\overline{s}})$$
(5)

Storage charge $S_{n,t}^C$ and discharge $S_{n,t}^D$ are limited by a maximum charge and discharge rate α_n and β_n , respectively (Equations (6) and (7)).

$$S_{n,t}^{\mathsf{C}} - \alpha_n \le 0 \qquad \forall t \qquad (\lambda_{n,t}^{\alpha}) \tag{6}$$

$$S_{n,t}^D - \beta_n \le 0 \qquad \forall t \qquad (\lambda_{n,t}^\beta) \tag{7}$$

We formulate the following Lagrangian function (Equation (8)) for the prosumer's problem.

$$\mathcal{L} = \sum_{t} \left[\left(R_{n,t} + X_{n,t} + F_{n,t} + S_{n,t}^{C} \right) \cdot p_{n}^{mc} + G_{n,t} \cdot p^{G} + I_{n,t} \cdot \left(P_{t}^{LBM} + p^{I} \right) + S_{n,t}^{D} \cdot p_{n}^{D} - X_{n,t} \cdot P_{t}^{LBM} - F_{n,t} \cdot p_{n}^{fit} \right] + P_{n,t}^{N} \cdot \left(dem_{n,t} - R_{n,t} - G_{n,t} - I_{n,t} - S_{n,t}^{D} \right) + \lambda_{n,t}^{res} \cdot \left(R_{n,t} + X_{n,t} + F_{n,t} + S_{n,t}^{C} - res_{n,t} \right) + P_{n,t}^{S} \cdot \left(S_{n,t-1} - S_{n,t} + \eta \cdot S_{n,t}^{C} - S_{n,t}^{D} \right) + \lambda_{n,t}^{\overline{s}} \cdot \left(S_{n,t-1} - S_{n,t} + \eta \cdot S_{n,t}^{C} - S_{n,t}^{D} \right) + \lambda_{n,t}^{\overline{s}} \cdot \left(S_{n,t} - \overline{s}_{n} \right) + \lambda_{n,t}^{A} \cdot \left(S_{n,t}^{C} - \alpha_{n} \right) + \lambda_{n,t}^{\beta} \cdot \left(S_{n,t}^{C} - \alpha_{n} \right) + \lambda_{n,t}^{\beta} \cdot \left(S_{n,t}^{D} - \beta_{n} \right)$$

$$(8)$$

3.2. The Consumer's Problem

In addition to prosumer households there are pure consumer households $c \in C$, not directly owning any generation capacity or storage. They still aim at minimising their electricity costs, Equation (9), yet only electricity procurement from the grid $G_{c,t}$ or from the local balancing mechanism $I_{c,t}$ are possible. Consumers might also have the option to acquire the right of use for a given share of an independent power producer's generation installation. In this case self-consumption $R_{c,t}$ from that share at a consumer specific self-consumption rate p_c^{mc} is possible.

$$\min_{R_{c,t},G_{c,t},I_{c,t}} \sum_{t} \left[R_{c,t} \cdot p_c^{mc} + G_{c,t} \cdot p^G + I_{c,t} \cdot \left(P_t^{LBM} + p^I \right) \right]$$
(9)

The supply–demand balance (Equation (10)) and bounds on use of renewables (Equation (11)) are analogue to the prosumer's problem. The parameter $res_{c,t}$ is exogenously set according to the acquired share in the independent power producer's system.

$$dem_{c,t} - R_{c,t} - G_{c,t} - I_{c,t} = 0 \qquad \forall t \qquad (P_{c,t}^N)$$
(10)

$$R_{c,t} - res_{c,t} \le 0 \qquad \forall t \qquad (\lambda_{c,t}^{res})$$
(11)

Equation (12) shows the Lagrangian function for consumers.

$$\mathcal{L} = \sum_{t} \left[R_{c,t} \cdot p_c^{mc} + G_{c,t} \cdot p^G + I_{c,t} \cdot \left(P_t^{LBM} + p^I \right) \right] + P_{c,t}^N \cdot \left(dem_{c,t} - R_{c,t} - G_{c,t} - I_{c,t} \right) + \lambda_{c,t}^{res} \cdot \left(R_{c,t} - res_{c,t} \right)$$
(12)

3.3. The Independent Power Producer's Problem

An independent power producer (IPP) $o \in O$ does not have any residential demand but owns and operates a large-scale rooftop PV system. Any consumer $c \in C$ can acquire the right to consume generated electricity ($R_{c,t}$) from the IPP according to an agreed share. Excess electricity not used by these shareholders can be sold into the local balancing mechanism ($X_{o,t}$). Electricity for shareholders is produced at a marginal production $\cos p_o^{mc}$, while electricity for the local balancing mechanism is charged at the wholesale electricity charge p^{eex} in order to prevent the large IPP to always be the price-setter on the market due to the more favourable generation conditions. Exports are remunerated with the local balancing rate P_t^{LBM} and the supply of shareholders is compensated at a rate p_o^O . The overall objective in Equation (13) again is to minimise operating costs. Exports to the local balancing mechanism and deliveries to the shareholders are capped at the renewable generation $res_{o,t}$ (Equation (14)).

$$\min_{X_{o,t}} \sum_{t} \left[X_{o,t} \cdot p^{eex} + \sum_{c} R_{c,t} \cdot p_{o}^{mc} - X_{o,t} \cdot P_{t}^{LBM} - \sum_{c} R_{c,t} \cdot p_{o}^{O} \right]$$
(13)

$$X_{o,t} + \sum_{c} R_{c,t} - res_{o,t} \le 0 \qquad \forall t \qquad (\lambda_{o,t}^{res})$$
(14)

The Lagrangian function of this player is displayed in Equation (15).

$$\mathcal{L} = \sum_{t} \left[X_{o,t} \cdot p^{eex} + \sum_{c} R_{c,t} \cdot p_{o}^{mc} - X_{o,t} \cdot P_{t}^{LBM} - \sum_{c} R_{c,t} \cdot p_{o}^{O} \right] + \lambda_{o,t}^{res} \cdot \left(X_{o,t} + \sum_{c} R_{c,t} - res_{o,t} \right)$$
(15)

3.4. Local Balancing Mechanism

In the presence of a local balancing mechanism all players in the mechanism (prosumers, consumers, and the independent power producer) are linked via a market clearing condition (Equation (16)). It balances all sales $(X_{n,t}, X_{o,t})$ and purchases $(I_{n,t}, I_{c,t})$ within the local balancing mechanism in each time step $t \in \mathcal{T}$. Local trade within the distribution networks is afflicted with losses that are inherent to the distribution of electricity—e.g., due to dissipated energy by resistances in network equipment—and cannot be eliminated. It is assumed that all network losses are already financially compensated for by electricity acquisition of the network operators that are reflected in the charged grid tariffs. This player represents the market operator. Equation (16) is assigned P_t^{LBM} as its dual variable. As this condition connects all players in balancing the amounts traded and therefore clears the market, the dual variable can be seen as the local balancing price, endogenously determined within the problem. It is part of the objective functions of all players.

$$\sum_{n} I_{n,t} + \sum_{c} I_{c,t} - \sum_{n} X_{n,t} - \sum_{o} X_{o,t} = 0 \qquad \forall t \qquad (P_t^{LBM})$$
(16)

In order to solve the Lagrangian functions, we derive the Karush–Kuhn–Tucker conditions (KKTs), as listed in Appendix A. The problem implementation was done using the programming language Julia and the PATH solver v5.0.02 [44,45] was used for the numerical solution. It solves the optimisation problem for four representative weeks in about 90 seconds on an intel core i7-8565 with 1.8 GHz and 16 GB RAM depending on the used set-up. The model code and data will be freely available on GitHub.

The developed model can be applied to different environments of energy problems as well as modified towards a wider range of possible policy analyses. In the chosen setting of an electricity market, we showcase in the following an application of the full model and some modifications, presenting a case study on German data.

4. A Case Study in the German Regulatory Context

The presented model will be used to analyse the impact of different market designs on market participants, based on data from Germany. We split the case study in three parts and start with the application of local market designs proposed by Lüth et al. [23] to a German town (Section 4.1). The second part elaborates and describes the impact of the current German regulatory framework on the outcome of these suggested market designs (Section 4.2). The third part proposes a novel market design based on the outcome of the first and second part as well as on recent discussions in research, society, and among policymakers about the future role and importance of small-scale prosumers in the energy system [2,46,47] (Section 4.3). A summary of the basic data used in all three of the following sections is given in the next paragraphs. Market design specific data will be introduced along with their descriptions. For all data, Appendix B and Table A1 provide more details on raw data processing, assumptions, and specific values.

The place of analysis is the town of *Grevesmühlen* in the Northern part of Germany. There is no specific reason for choosing *Grevesmühlen* as subject of analysis within this paper, except for the fact that the town offers different distributed energy resources in immediate vicinity. The case study comprises a community of 14 households including both prosumers and pure consumers (Table A1 in Appendix B), a market operator and an independent power producer (IPP). Specifically, one household is equipped with a small-scale wind turbine with an installed capacity of 2 kW, and 11 households have rooftop PV installations that vary in size between 1.20 kWp and 4.08 kWp. The independent power producer operates a 100 kWp roof-top installation.

Hourly data sets for the production patterns of renewable energy sources (i.e., wind and solar) in *Grevesmühlen* were taken from the open-access data platform *renewables.ninja* for the year 2018. Demand data for the households originate from a database for real houses in London, UK. The demand data of these households match the German average electricity consumption in magnitude and pattern. Unfortunately, comprehensive databases for German households are difficult to find. To our

knowledge, only the *Open Power System Data* (OPSD) platform provides real open-access German household consumption data in hourly resolution. However, the data seem inconsistent.

In *Grevesmühlen*, the basic provision with electricity is performed by the municipal utility *Stadtwerke Grevesmühlen*, serving as reference for this case study. We apply the prices listed in Table 2.

	[ct/kWh]	[%]
wholesale electricity charge (p^{eex})	6.44	22.4
distribution network charge (p^{dso})	3.48	12.1
transmission network charge (p^{tso})	3.44	12.0
EEG reallocation charge (p^{eeg})	6.52	22.7
other taxes & duties $(p^{t \& d})$	8.85	30.8
total kilowatt-hour rate	28.73	100.0

Table 2. Components of end-user electricity price.

Production from own technologies is subject to marginal costs. The long-term marginal production costs have been calculated for each technology owning player by using the levelised cost of energy (LCOE) approach [48,49]. Prosumers owning a fully written-off PV rooftop system are in this study assumed to be offering at marginal production costs of just the operation and maintenance costs.

The following three sections describe the different steps of our case study, their structure, specific data, as well as their results and reflections. The community is exposed to a total of six market designs. Table 3 presents an overview on these market designs and outlines the difference in prices each of the market designs implies.

Set-Up	Consumption from Grid p ^G	Consumption from LBM p ^I	Consumption from Storage p ^D	Feed-in into Grid	Feed-in into LBM
(1) BAU Feed-in	$p^{eex} + p^{dso} + p^{tso} + p^{tso} + p^{eeg} + p^{t\&d}$	—	—	p_n^{fit}	_
(2) Local Sharing	id.	$p^{dso} + p^{t\&d}$	_	_	P^{LBM}
3 Home Storage	id.		p_n^{sto}	_	_
(4) Home Storage & Local Sharing	id.	$p^{dso} + p^{t\&d}$	p_n^{sto}	_	P^{LBM}
(5) Current Regulatory Framework for (4)	id.	$p^{dso} + p^{t\&d} + p^{tso} + p^{eeg}$	p_n^{sto}		P^{LBM}
6 Tech4all	id.	$p^{dso} + p^{t\&d} + p^{tso} + 0.4 \cdot p^{eeg}$	$p_n^{sto} + 0.4 \cdot p^{eeg}$	_	P^{LBM}

Table 3. Overview of simulated set-ups.

4.1. The Benchmark of a Market Design

The first market design (1) **BAU Feed-in** resembles *self-consumption in combination with a fixed feed-in tariff*—business as usual as of today [50]: A household consumes its self-generated electricity at costs equal to its marginal operational costs p_n^{mc} . In case of underproduction, electricity is procured from the grid at a static rate of $p^G = p^{eex} + p^{dso} + p^{tso} + p^{eeg} + p^{t\&d}$, equalling the end-user price in Germany consisting of the wholesale electricity charge p^{eex} , distribution network tariffs p^{dso} , transmission network tariffs p^{tso} , a reallocation charge p^{eeg} and taxes and duties $p^{t\&d}$. For details on this reallocation charge please refer to the *Excursion Box* in Section 4.2. Excess production is fed into the grid and remunerated at the rate p_n^{fit} that is determined by the German regulatory authority (*BNetzA*) based on size and date of installation and paid as a subsidy. These specific rates for the assessed households can be determined based on the data from the *Markstammdatenregister* (*MaStR*) and the open-access platform *Netztransparenz.de*.

Following the work of Lüth et al. [23], we apply their three additional market designs to the presented case study. These designs aim at investigating the post feed-in tariff era, and thus feed-in will not be considered in any of the following designs, that is, $F_{n,t}$ is fixed to zero. First, the possibility of *trading* is enabled, that is, supply and demand are balanced locally before the procurement from the grid. This is implemented by adding a further constraint on top of (1) BAU Feed-in that links the players and represents a local market clearing. In the scenario (2) Local Sharing with self-consumption and local sales a household can hence additionally procure electricity from the local production at rate $P^{LBM} + p^{I}$ where $p^{I} = p^{dso} + p^{t\&d}$. This local electricity stems from households' excess generation that is fed into the local grid and remunerated at the same local rate P^{LBM}. This local rate is determined within the optimisation of the mixed complementarity model originating from the dual variable of Equation (16), as this equation clears the local trading balance. Second, residential energy storage facilitates a number of households to privately store their own generation: In the design (3) Home Storage with *self-consumption and own storage*, a household can consume electricity from the own battery at a discharge rate p_n^D equal to a levelised cost of storage p_n^{sto} (see also Crespo Del Granado et al. [51] for a similar approach) instead of trading within the community. Excess production can, thus, be stored in the home storage if available and used, for example, for load shifting purposes. In Germany, there exist some business models that specifically sell combined PV and battery storage installations with the most popular being the *sonnenCommunity*. The home storage systems assumed in this paper have an installed capacity of 4 kWh or 6 kWh. For a specific description of their characteristics, please refer to Appendix B and Table A2 at the same place. The scenario (4) Home **Storage & Local Sharing** with *self-consumption, own storage, and community sharing* combines (2) with (3), allowing for local sharing *and* battery storage.

The application of these existing market designs to the German case study verifies the tendency of outcomes presented by Lüth et al. [23] and Zepter et al. [24]. We observe that

- the more features enabled within the community, the higher the monetary savings.
- prosumers profit most from owning both generation technologies and storage, and a pure consumer sees only a small decrease in costs.
- cheap rates in the local market can only be reached by avoiding grid fees, surcharges and/or levies, which is the main assumption for the local rate.
- the community's self-sufficiency rate increases (see Figure 2) while the peak load remains rather constant.

As costs for the existing network infrastructure will remain part of the tariffs and they are not subject to change, the avoidance of grid tariffs and surcharges in a local trading mechanism will only give rise to the grid charges on the remaining quantity procured through the network. In short: less power in the grid at the existing costs for network infrastructure results in a higher grid fee. Figure 3 visualises this implication. We plot the overall quantity in each of the market designs against the fees paid and see a decrease in network charges the more features we introduce. As pure electricity consumers remain the players with a rather stable grid consumption, they will be affected most by lower procurement from the grid while prosumers avoid these charges by self-consuming, trading, and storing local production. This is in line with the findings of Pollitt [52].

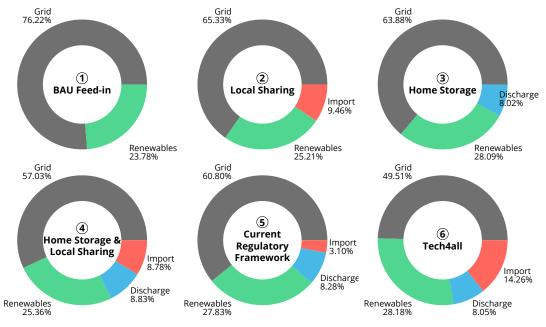


Figure 2. Overview of demand sources for the simulated market designs.

We conclude that these market designs could lead to a redistribution of costs for the network, which will be at the expense of a pure consumer—most likely a household without own property or less affluent—who might not have the same evasion possibilities as prosumers (we entitle this the proverbial *dentist effect*). Figure 4 gives a summary of the costs. We benchmark the different market designs against ④ Home Storage & Local Sharing where all features are enabled, and cluster the households in groups of prosumagers (residential technology and storage), prosumers (residential technologies) and pure consumers. For some, ① BAU Feed-in is still the cheapest option because their feed-in tariffs on their large excess production result in high remuneration profits. However, for the majority of the community costs decrease along with the introduction of local trading and storage under the presented market designs.

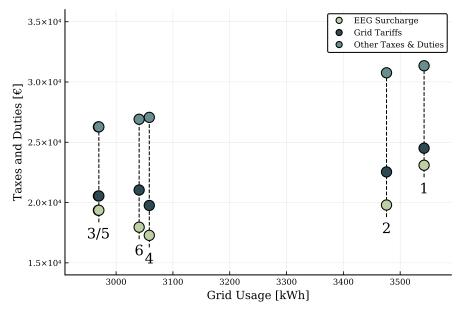


Figure 3. Comparison of taxes and duties for the simulated market designs.

Yet, the proposed market designs do not take into account any current regulatory framework that mostly foresees obligatory grid tariffs on any quantity procured from the grid. In order to see how

results change if we do not exclude the local trading activities from paying grid charges, we adjust the market design slightly, applying the German regulatory framework, and evaluate the influence of the current regulation on the suggested market design.

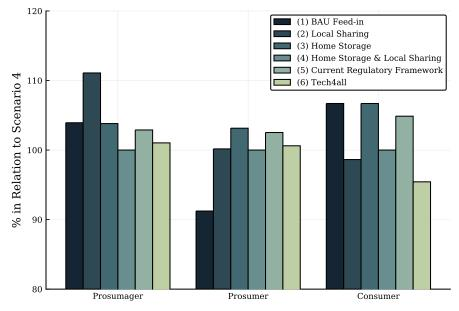


Figure 4. Comparison of costs for the simulated scenarios in percent in relation to design (4).

4.2. Integration Into the German Regulatory Framework

In this section, we test a further case (5) **Current Regulatory Framework** with *self-consumption*, *own storage*, *community sharing*, *and current taxes and duties*, for which we introduce current German regulation to (4). Consumption from the local balancing mechanism is then charged at a varied $p^I = p^{dso} + p^{tso} + p^{eeg} + p^{t\&d}$ as the German regulatory framework does not make exemptions from paying grid fees and surcharges once the electricity is passing the public grid. See the *Excursion Box* for details on the German regulatory framework. The results show that due to the higher costs, benefits of the local trade shrink significantly. In order to have any benefits for participating players in a (4) Home Storage & Local Sharing market, the taxes and duties structure would need to be adjusted as argued by Schäfer-Stradowsky and Bachmann [53] and Scheller et al. [36]. In their report, von Oppen et al. [54] show that trading among neighbours or within a community is highly uneconomic as well as not manageable for small prosumers due to a compact regulatory framework that would lead to high costs as well as a major amount of administrative work. We summarise the obligations and implications for prosumers in a local trading scheme in the German regulatory framework in Appendix C.

Figure 4 sketches the change of the cost-related results when we introduce the market design to the current regulatory framework. While costs increase, the overall quantity being traded when paying grid fees decreases as Figures 2 and 4 show. With ④ Home Storage & Local Sharing as the benchmark for the overall costs we observe that introducing the current framework will increase costs for all—mostly for pure consumers. The local trade is only profitable at a price lower than the grid price. In the presence of all surcharges, levies, and grid fees, this results in a local market rate being lower than the electricity spot price. As the local rate is determined by the marginal production costs of a prosumer, only prosumers with a fully written-off installation will be able to supply cheaper than the grid—the quantity traded therefore decreases. From this, we can draw the following conclusions on the impact of the current regulatory framework on the market designs:

• The regulatory framework makes it unattractive for prosumers to trade locally when their marginal costs are higher than the electricity spot price.

- Under the framework, local trade is only economically viable for prosumers with fully written-off installations.
- Once more installations are written-off this model can become competitive under the current regulation if we disregard the administrative burden.

In order to adjust for these market designs, the regulation would need to undergo major changes to make it as attractive as argued by, for example, Lüth et al. [23] and Mengelkamp et al. [55]. Any redesign of legislation needs a careful consideration of these trade-offs, not only in the German context. To our understanding, however, the presented market designs enlarge distributional effects between households with the financial and organisational means to invest into generation and/or storage technology and those with no access to these technologies due to their budget or the ownership structure of their housing, and we consequently propose an additional market design.

Excursion: Regulatory Framework in Germany

With the first version of the German Renewable Energy Sources Act (EEG) in 2000, Germany started a series of laws on prioritising green energy in the electricity mix. Together with the Energy Industry Act (EnWG), the basic legal framework for the German electricity market is formed. (There are about 90 other acts, directives and regulations on European and national level that affect Germany's energy supply system [56].) While the EEG handles mostly rules on renewable energy sources and their integration into the system, the EnWG defines also the regulatory framework for the overall energy—including the electricity—sector.

From a legal perspective, the prosumer is end-user (§3 Nr. 33 EEG) and auto-producer (§3 Nr. 19 EEG). As of today, regulation allows prosumers with a capacity of up to 100 kWp to feed their electricity into the network but exempts them from regulatory duties and rewards them at a rate determined by the Federal Network Agency (*Bundesnetzagentur, BNetzA*) based on the overall installed capacity. The rate is transferred into consumers' electricity bills by adding a reallocation charge (*EEG-Umlage*) on top of each kWh consumed. Thus, end-users pay a surcharge which in turn is paid to prosumers and operators of renewable energy installations for each kWh they feed in.

If prosumers intend to bypass the fixed feed-in tariff and instead trade with a chosen, presumably locally circumjacent partner instead, they will need to perform some or all retailing duties depending on the prosumer's intention. The EnWG declares in principle every participant feeding electricity into the grid as an energy utility. Thus, parties making use of the grid by sending electricity through the network have to pay a grid fee and perform a set of bureaucratic duties. These duties comprise accounting, billing, reporting and metering tasks [54]. While grid fees are usually passed on to the customers' bills, these duties stay on the producers' list of tasks, and generally exceed the average prosumer's personal capacity of work load as the processes are matched with energy utilities' businesses [54].

Aside from the fixed feed-in tariff, other existing business models are difficult to implement for prosumers with small capacities. On the one hand, responsibilities increase to a large extent once electricity is directly sold to another customer. On the other hand, the economic potential is fairly unattractive [36]. Appendix C elaborates on the details.

It is noteworthy at this point that fixed feed-in rates phase out 20 years after installation and will—as of today—not be given to new installations once an aggregated capacity of 52 GW of installed solar power is reached in Germany, despite recent political discussions.

4.3. New Market Design: Tech4all

We extend the (5) Current Regulatory Framework by introducing an independent power producer (IPP) with a production capacity of 100 kWp. This player can sell capacity shares of its production to consumers that neither own capacity nor a roof to install technology. In this proposed market design (6) Tech4all with *self-consumption, own storage, community sharing, and an independent*

power producer, pure consumers now have obtained a right for self-production, which they can consume at a price $p_o^{mc} = p_o^{mc} + 0.4 \cdot p^{eeg} + p^{dso} + p^{tso} + p^{tso} + p^{tkd} + p^h$, taking into account a markup p^h at 1 ct/kWh for the technology owner as well as fees for grid use and extended self-consumption from installations larger than 10 kWp. Additionally, we reduce the EEG surcharge on local trading to only 40% of its full value and now increase the price of consumption from storage discharge to $p_n^D = p_n^{sto} + 0.4 \cdot p^{eeg}$. A fraction of 40% of the EEG surcharge is currently charged for residential technology and self-consumption from an installation larger than 10 kWp. Although local trading that is not remunerated by a feed-in tariff reduces the quantity that needs to be financed by this surcharge, the lower grid consumption also implies less inflows on the other side. To keep this mechanisms rather stable, we assume that all players continue on paying a share of the surcharge whenever the grid is used. The IPP sells its production either to its shareholders at $p_o^D = p_o^{mc} + p^h$ or for the wholesale electricity price p^{eex} to the local balancing mechanism.

The results of the case study introducing (6) Tech4all show that we can counteract the redistribution of costs. Looking at the overall costs depicted in Figure 4, there is a decrease in costs compared to (5). Prosumers and prosumagers, however, face a slight increase in their costs compared to the benchmark (4) (but a decrease compared to (1) today), while consumers can now also profit from self-consumption. In terms of taxes and duties, (6) Tech4all reduces the electricity going through the network compared to a design with only additional storage or today's feed in, but Figure 3 visualises that (6) has a higher share of grid tariffs paid on a lower quantity procured. In this asymmetrical set-up of 12 prosumers and only two consumers, the observed effect on the grid charges is certainly only a small effect. We can nevertheless conclude that the introduction of an IPP and a rather small modification of current tariffs flattens the effect on avoiding grid charges. In addition, an IPP enables the possibility to have self-consumption for electricity end-users without access to an own roof or the liquidity to invest in the technology, and a small surcharge on battery discharge mitigates the large arbitrage potential through private storage. We summarise our results in the following points:

- Consumers are allowed to participate in the energy transition.
- Most participants can lower their costs compared to today's framework.
- The quantity financed by the EEG surcharge is lowered due to a separate rate for local trading.
- Players always pay full grid charges when the grid is used.

We see major advantages in sharing a large installation in a close spatial vicinity among community members instead of privately owning small installations as main economic concepts apply in this context. Economies of scale give more benefits to larger installations. A smaller number of players can reduce information asymmetry but also economics of coordination within the energy system. But not only economic concepts play a role here. From a societal perspective, public acceptance can rise in the presence of participation and private ownership [57] which could lead the IPP to being a form of *Bürgerenergiegenossenschaft* (citizen energy cooperative), a local legal entity representing regional interests and keeping the economic benefits close. Regulation would need to judiciously define the *close spacial vicinity* distinctly, for example as being grid connected in the same distribution grid/voltage level.

5. Conclusions

Recently proposed local electricity market designs allowing for battery storage and peer-to-peer trade are found to be profitable for energy communities under specific assumptions. The given regulatory framework in, for example, Germany diminishes, however, their profitability significantly. There are two pathways forward to realise the proposed market designs: either there has to be a major change in regulation to allow for the specific assumptions of the proposed designs to be implemented, or the market design needs to be adjusted to fit into the legal framework. For a German case study, we specifically show that under current regulation there is large arbitrage potential for prosumers with a storage entity but no incentive to locally trade electricity as marginal costs exceed wholesale

prices while taxes and duties stay constant. A change in the regulatory framework bears the risk of distributional effects at the expense of pure electricity consumers due to very high self-consumption rates by prosumers (with storage) that avoid using the network. Thus, the overall fixed network costs need to be distributed among a lower grid consumption, mainly affecting pure consumers.

In order to counteract the elaborated trade-off, we suggest a new market design—*Tech4all*—that allows each market participant to benefit from the concept of energy communities. This is done through an IPP selling shares of a large local production facility, for example, a roof of a supermarket to end-users who do not have the financial or ownership means for installing distributed generation technologies. The quantity procured by the consumers is supplied through the distribution grid and purchased at a rate including all taxes and duties as well as marginal costs of production. In this market design, grid charges are proportional to today's share of fees paid and the system is profitable for new installations. The characteristics of the presented MCP model facilitate the modification of existing market design proposals towards heterogeneous categories of players with own objectives and constraints.

For a market implementation of this design in Germany, regulation needs to allow for self-consumption in a larger spatial context as well as define rules on the purchase of shares of a larger installation, ownership rights, the taxes and duties paid on this electricity and the rights of the IPP. We outline that concepts of economics favour a more centralised solution. Our numerical results based on the German tariff structure support a centralised approach as in particular battery storage devices lead to a redistribution of social costs. Mathiesen et al. [7] find a similar result in a study on the solar potential in the Danish context.

In further studies, the proposed market design needs to be tested with a larger and more representative data set as well as a greater variety of market participants. It needs to be embedded in the larger power system in order to capture changes in tax and duty revenues for the whole system or sensitivities thereof. The effect of our assumption that excess production is curtailed instead of made available to the system needs to be critically assessed and the market design should be adjusted such that those quantities support the system in a profitable way for all participants. The MCP allows for the introduction of additional players that could represent a business provider for a local sharing mechanism in order to fully analyse the impact of all associated features.

Author Contributions: The authors contributed equally to this work: conceptualisation, methodology, investigation, visualisation, writing–original draft preparation, writing–review and editing: A.L., J.W., and J.M.Z. All authors have read and agree to the published version of the manuscript.

Funding: This research received no external funding.

Acknowledgments: The authors would like to thank Christian von Hirschhausen, Tooraj Jamasb, Ruud Egging-Bratseth and Pedro Crespo del Granado for their support, as well as participants and reviewers of ENERDAY 2019 in Dresden and the IAEE European Conference 2019 in Ljubljana for valuable comments and reviews of earlier versions. The usual disclaimer applies.

Conflicts of Interest: The authors declare no conflict of interest.

Abbreviations

The following abbreviations are used in this manuscript:

BMWi	German Federal Ministry of Economic Affairs and Energy		
BNetzA	German Federal Network Agency		
DER	Distributed Energy Resource		
EEG	German Renewable Energy Sources Act		
EnWG	German Energy Industry Act		
IPP	Independent Power Producer		
KKT	Karush–Kuhn–Tucker Condition		
LCOE	Levelised Cost of Energy		
LCOS	Levelised Costs of Storage		
LEM	Local Electricity Market		
LMP	Locational Marginal Pricing		
MaStR	Markstammdatenregister		
MCP	Mixed Complementarity Problem		
OPSD	Open Power System Data		
P2P	Peer-to-Peer		

Appendix A. Karush-Kuhn-Tucker Conditions

The following equations describe the Karush-Kuhn-Tucker conditions (KKTs) for the presented problem. The following three sections show the implemented KKTs for the prosumers, consumers, and independent power producer. For the sake of completeness, we add a fourth section recalling the local balancing mechanism.

Appendix A.1. The Prosumer's Problem

$0 \leq p_n^{mc} - P_{n,t}^N + \lambda_{n,t}^{res}$	$\perp R_{n,t} \geq 0$,	$\forall n, t$	(A1)
$0 \le p^G - P_{n,t}^N$	$\perp G_{n,t} \geq 0$,	$\forall n, t$	(A2)
$0 \leq P_t^{LBM} + p^I - P_{n,t}^N$	$\perp I_{n,t} \geq 0$,	$\forall n, t$	(A3)
$0 \le p_n^{mc} - P_t^{LBM} + \lambda_{n,t}^{res}$	$\perp X_{n,t} \geq 0$,	$\forall n, t$	(A4)
$0 \le p_n^{mc} - p_n^{fit} + \lambda_{n,t}^{res}$	$\perp F_{n,t} \geq 0$,	$\forall n, t$	(A5)
$0 \leq p_n^{mc} + \lambda_{n,t}^{res} + \eta \cdot P_{n,t}^{S} + \lambda_{n,t}^{lpha}$	$\perp S_{n,t}^C \ge 0$,	$\forall n, t$	(A6)
$0 \leq p_n^D - P_{n,t}^N - P_{n,t}^S + \lambda_{n,t}^eta$	$\perp S_{n,t}^D \geq 0$,	$\forall n, t$	(A7)
$0 \leq -P_{n,t}^S + P_{n,t+1}^S - \lambda_{n,t}^{\underline{s}} + \lambda_{n,t}^{\overline{s}}$	$\perp S_{n,t} \geq 0$,	$\forall n, t$	(A8)
$0 = dem_{n,t} - R_{n,t} - G_{n,t} - I_{n,t} - S_{n,t}^{D}$, $P_{n,t}^N \in \mathbb{R}$	$\forall n, t$	(A9)
$0 \leq res_{n,p} - R_{n,t} - X_{n,t} - F_{n,t} - S_{n,t}^C$	$\perp \lambda_{n,t}^{res} \geq 0$	$\forall n, t$	(A10)
$0 = S_{n,t-1} - S_{n,t} + \eta \cdot S_{n,t}^{C} - S_{n,t}^{D}$, $P_{n,t}^S \in \mathbb{R}$	$\forall n, t$	(A11)
$0 \le S_{n,t} - \underline{s}_n$	$\perp \lambda^{\underline{s}}_{n,t} \geq 0$	$\forall n, t$	(A12)
$0 \leq \overline{s}_n - S_{n,t}$	$\perp \lambda_{n,t}^{\overline{s}} \geq 0$	$\forall n, t$	(A13)
$0 \le \alpha_n - S_{n,t}^C$	$\perp \lambda_{n,t}^{lpha} \geq 0$	$\forall n, t$	(A14)
$0 \leq \beta_n - S_{n,t}^D$	$\perp \lambda_{n,t}^{eta} \geq 0$	$\forall n, t$	(A15)

Appendix A.2. The Consumer's Problem

$0 \leq p_c^{mc} - P_{c,t}^N + \lambda_{c,t}^{res}$	$\perp R_{c,t} \geq 0$,	$\forall c, t$	(A16)
$0 \le p^G - P^N_{c,t}$	$\perp G_{c,t} \geq 0$,	$\forall c, t$	(A17)
$0 \le P_t^{LBM} + p^I - P_{c,t}^N$	$\perp I_{c,t} \geq 0$,	$\forall c, t$	(A18)
$0 = dem_{c,t} - R_{c,t} - G_{c,t} - I_{c,t}$, $P_{c,t}^N \in \mathbb{R}$	$\forall c, t$	(A19)
$0 \leq res_{c,t} - R_{c,t}$	$\perp \lambda_{c,t}^{res} \geq 0$	$\forall c, t$	(A20)

Appendix A.3. The Independent Power Producer's Problem

$$0 \le p_o^{mc} - P_t^{LBM} + \lambda_{o,t}^{res} \qquad \qquad \perp X_{o,t} \ge 0, \qquad \qquad \forall o, t \qquad (A21)$$

$$0 \le res_{o,t} - X_{o,t} - \sum_c R_{c,t} \qquad \qquad \perp \lambda_{o,t}^{res} \ge 0 \qquad \qquad \forall o, t \qquad (A22)$$

Appendix A.4. Local Balancing Mechanism

$$0 = \sum_{n} X_{n,t} + \sum_{c} X_{o,t} - \sum_{n} I_{n,t} - \sum_{o} I_{c,t} \qquad , P_t^{LBM} \in \mathbb{R} \qquad \forall t \qquad (A23)$$

Appendix B. Data

This section describes more details on the data for the case study of a German prosumer community. Table A1 provides an overview of all players' data, comprising demand, production, specifications of the installed technologies and cost characteristics. Figure A1 visualises the magnitude of each players' characteristics in relation to others within the community.

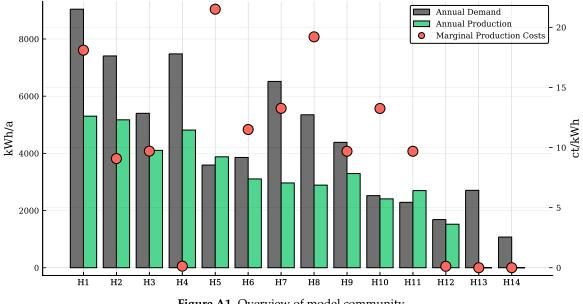


Figure A1. Overview of model community.

Hourly data sets for the production patterns of renewable energy sources (i.e., wind and solar) were retrieved from *renewables.ninja* (see www.renewables.ninja/ or [58,59]) for the year 2018. This platform provides the converted power output of decentralised energy resources based on wind speed and solar irradiation data from the MERRA-2 database. The power output of the small-scale wind turbine has been calculated for a hub height of 15 meters; the solar panels of the 12 rooftop installations are assumed to be facing southward at an ideal 35 degree tilt.

The demand data originates from the London Low Carbon project (for further information, see https://data.london.gov.uk/dataset/smartmeter-energy-use-data-in-london-households) that digitally monitored 6,600 households and gathered residential consumption data subject to different tariff structures over the years 2011–2014 in a resolution of 30 minutes. The demand time series of the 14 different households considered in this study were retrieved from that database for the year 2012 and subsequently processed to hourly values.

Existing distributed generation portfolios of the households were downloaded from the Marktstammdatenregister (MaStR) provided by the Federal Network Agency. From this register, both the installed capacity and the year of installation of the distributed energy resources were retrieved in order to compute the specific marginal costs of production of each household. For the calculation of these marginal costs of production, we use the concept of the levelised cost of energy (LCOE) [48,49] as shown in Equation (A24):

$$LCOE_h = \frac{I_0 \cdot ANF + OM}{M} \tag{A24}$$

where ANF is the annuity factor

$$ANF = \frac{i \cdot (1+i)^T}{(1+i)^T - 1}.$$
(A25)

Investment costs I_0 are discounted by the annuity factor ANF and added to yearly operations and maintenance costs OM which are estimated to be approximately 2.5% of I_0 [60]. This sum is divided by annual production *M* of the system. The annuity factor *ANF* is calculated by the interest rate *i* over a system's lifetime *T*.

Data on investment costs have been obtained from *BSW Solar* (see www.solarwirtschaft.de). Each installation in the MaStR that is located in *Grevesmühlen* is assigned its marginal production cost and fixed feed-in tariff based on the date of installation that is recorded in the register. Interest rate is assumed to be 5% and lifetime is assumed to be 25 years. The same calculation of levelised costs of storage (LCOS) is used to determine the discharge price p_n^D for the two types of batteries with investment costs of \in 400 per kWh [61], a lifetime of 20 years, and 3300 and 4400 operating hours per year, respectively.

For the independent power producer, the marginal costs of production are taken from a report by Fraunhofer ISE [62] at a value of $p_o^{mc} = 5.4 \text{ ct/kWh}$. The introduced markup for the operator is estimated from the difference between the marginal production costs and the current feed-in premium resulting in $p^h = 1 \text{ ct/kWh}$. The two consumers buy access to a proportion of 2 kWp (2%) and 1 kWp (1%) of the installation. The marginal production costs for these houses add up to 24.77 ct/kWh.

Player	Annual Demand [kWh]	Annual Production [kWh]	Туре	Installed Capacity [kWp]	Year of Installation	Feed-In Tariff [ct/kWh]	Marginal Prod. Cost [ct/kWh]	Storage Capacity [kWh]
H1	9043	5301	Wind	2.00	2011	8.97	18.10	6
H2	7408	5174	PV	4.08	2019	11.11	9.08	4
H3	5401	4104	PV	3.24	2017	12.20	9.70	4
H4	7480	4816	PV	3.80	2006	_	0.13	4
H5	3592	3880	PV	3.06	2010	33.03	21.51	4
H6	3857	3106	PV	2.45	2015	12.47	11.50	_
H7	6516	2966	PV	2.34	2012	24.43	13.26	_
H8	5350	2890	PV	2.28	2011	28.74	19.21	-
H9	4386	3294	PV	2.60	2017	12.30	9.69	_
H10	2522	2409	PV	1.90	2012	24.43	13.25	_
H11	2288	2698	PV	2.13	2017	12.20	9.69	-
H12	1685	1521	\mathbf{PV}	1.20	2004	-	0.12	-
H13	2708	0/208	-	-/2.00	_	_	-/25.77	_
H14	1073	0/104	-	-/1.10	-	-	-/25.77	-
IPP	0	0/10,419	\mathbf{PV}	-/100.00	_	-	-/5.40	-
Sum	63,308		-		_	-	-	22

Table A1. Data for each household in the model community.

The price end-users pay as customers of the *Stadtwerke Grevesmühlen* amounts to a yearly base fee of \in 114.24 plus a kilowatt-hour rate of 28.73 ct/kWh in the basic tariff. Please refer to www.stadtwerke-gvm.de/de/produkte-leistungen/strom.html for more information. The working price includes the spot price of electricity, the network tariffs, the EEG reallocation charge as well as other taxes and duties such as electricity and value added taxes. Unfortunately, the exact splitting of the working price in *Grevesmühlen* into its components is not made publicly available, which is why averages for German households need to be considered. Specifically, the average prices and shares for German households from data processing of the *Bundesministerium für Wirtschaft und Energie* (BMWi) were taken into account within this case study (see www.bmwi.de/Redaktion/DE/Infografiken/Energie/strompreise.html).

The network tariff amounts in the region of *Grevesmühlen* in 2018 to net 7.51 ct/kWh, of which 3.73 ct/kWh is due to the distribution network and 3.78 ct/kWh to higher voltage levels. Details on the network tariffs for the year 2018 in the region of *Grevesmühlen* can be found at www.e-dis-netz.de/content/dam/revu-global/e-dis-netz/dokumente/Preisblaetter_Netzentgelte_Strom_20180101.pdf. These dues are higher than the German average as the electricity network in the eastern part of Germany is relatively new compared to other parts. However, in consistence to the above shares of average household customers in Germany, the network tariffs are scaled according to the data of the BMWi. For this paper, the distribution and transmission network charges amount

to 3.48 ct/kWh and 3.44 ct/kWh, respectively. The EEG reallocation charge is 6.52 ct/kWh, the spot price of electricity 6.44 ct/kWh, and all other taxes and duties amount to 8.85 ct/kWh. See Table 2 for an overview.

The battery sizes in common applications vary quite significantly. While small-scale batteries at residential level often do not exceed a 10 kWh installed capacity, the sizes of batteries at farms or companies often outreach hundreds of kWh. For the purpose at hand, the battery systems have an installed capacity of 4 kWh and 6 kWh with a charge and discharge power of 2.5 kW and 3.0 kW, respectively. The round-trip efficiency of the batteries is 94.08%, including losses both for the conversion and storing processes. For the purpose of this case study we assume the households to own battery storage devices of the type sonnenBatterie eco 8.0. See www.sonnenbatterie.de/sites/default/files/datenblatt_sonnenbatterie_eco_8.0_dach_1.pdf for details on the technical specifications, which are summarised in Table A2.

	sonnenBatterie		
	eco 8.0/4	eco 8.0/6	
usable battery capacity [kWh]	4	6	
max. efficiency battery	98%		
max. efficiency inverter			
max. charge rate α [kW]	2.5	3.0	
max. discharge rate β [kW]	2.5	3.0	
investment costs I_0 [EUR/kWh]	40	00	
lifetime [years]	2	20	
operating hours per year	3300	4400	
discharge price [ct/kWh]	1.21	1.36	

Table A2. Technical characteristics of battery storage devices (Source: sonnen GmbH and own estimations).

Appendix C. Business Cases for Consumers and Prosumers

As of today's regulation, a prosumer can follow different paths to sell/use self-produced electricity, but not all of them are equally economically and temporally viable. Generally, regulation foresees a single way for prosumers and consumers to purchase electricity from a public grid while there are different options for prosumers to sell their electricity. Scheller et al. [36] give an overview of the models. Table A3 summarises the regulations affecting each model.

Appendix C.1. Electricity Consumption

For a pure consumer, electricity can only be procured from an **electricity supplier**. The costs of electricity offered by an electricity supplier consist of several cost components which add up to about 30 ct/kWh. Production, marketing and sales make up about 30% of the overall costs. All other costs arise when a kWh of electricity is fed into the grid, but they are directly transferred to the consumer. Prosumers will generally have a contract with an electricity supplier, but they will also make use of the model of **self-consumption (Eigenversorgung)**. In general, it describes the self-consumption of self-produced electricity from the owned technology. It is defined in EEG § 3 Nr. 19.

A prosumer will, thus, be confronted with costs amounting to his levelised cost of electricity plus EEG surcharge and value added tax. As there is no use of a public grid, grid related fees and surcharges are not applicable. Certain legal definitions can also lead to lower (40%) or no EEG charge in the case of installations smaller than 10 kWp with a production of less than 10.000 kWh per year (de minimis rule), see § 61 EEG 2017. Furthermore, self-consumption is exempted from electricity tax (§ 9 StromStG) and in some cases also from the value added tax (§ 19 UStG or non-entrepreneurial activity).

	Self-Consumption	Direct Supply	Direct Marketing	
Tax/Levy	§5 (1) StromStG: tax payment for electricity from the public grid §9 (1) StromStG: exemption for installations <2 MW used for self-consumption §61 (1) EEG: payment of EEG levy §61 a, b EEG: exemption or reduction to 40% of EEG levy possible	§2 (3) StromStG: obligation to disclose as <i>small</i> <i>utility</i> §4 StromStG: request at the main Customs Office §5 StromStG: supplier is subject to taxation §60 EEG: full payment of EEG levy No exemption from fiscal coverage/supply obligations	Prosumer becomes energy utility – obligations are similar to direct supply	
Reporting and notification duties	 §6 EEG: registration of installation §62b EEG: definition of production quantities §71 EEG: reporting obligations to DSO: billing and tax exemption §74a EEG: reporting obligations lapse from §74a (1) S.3 for PV up to 7 kW and other installations to 1 kW §76 EEG: reporting to BNetzA might be necessary 		Direct marketing can only be realised with the help of a service provider: Taxes, levy, reporting and notification duties as well as responsibilities are similar to self-supply, i.e., registration obligations to network operators and authorities, maintenance and repair work/costs Additional contractual obligations between the	
Responsi- bilities	<i>Energiesammelgesetz</i> : formal requirements of DSOs for reporting are to be respected Prosumer has obligation to stay informed	Obligation for utilities to report quantities to main customs office; applies for self-consumed and direct supply §4 StromNZV: designation of balancing group pursuant	prosumer and the service provider who assum the responsibilities of the energy supplier (GTC as contractual services)	
Payment entitlements	 § 19 EEG: entitled to claim 1. feed-in tariff/market premium from § 21 (1) and (2) EEG 2. surcharge from tenant electricity law § 21 (3) EEG 	§41 EnWG: Utilities need to conclude contracts for retail sale with customers (in conjunction with §40,42 EnWG)	Payment entitlements and obligations to service providers in accordance with contractual agreements	

Table A3. Overview on the German regulatory framework for prosumers.

Appendix C.2. Electricity Production

Prosumers often face periods of excess generation and could potentially sell this quantity to others. Although there are different business models that allow prosumers to sell their electricity, practice has shown that mainly one model is economically viable for small-scale household prosumers: **Feed-in remuneration (Einspeisevergütung)** according to §21 EEG is today's most common way for a prosumer to receive compensation for delivered quantity. Excess generation is fed into the grid and rewarded at a fixed rate which is determined by the BNetzA and paid by the distribution grid operator. This fixed rate is split from the EEG surcharge that consumers pay with each kWh purchased from the grid. The level of feed-in tariffs is based on the year of the technology's installation, decreasing over time as the number of renewable installations grows. The remuneration is guaranteed for the year of installation and the following 20 years (§ 25 EEG).

Larger prosumers with more than 100 kWp installed capacity are obliged to take part in the model of **direct marketing (Direktvermarktung)** (§ 21 EEG). The owner of the distributed resource passes the right to sell his production on the electricity exchange to an aggregator. The quantity sold at the exchange is rewarded with the exchange market price plus a market premium from the EEG surcharge for all electricity that has been sold (§ 20 (1) No. 1). Legal definition of direct marketing is given in § 3 No. 16 and describes sales to a third party using the grid.

Another option to sell electricity follows the model of **direct supply (Direktlieferung)** (§ 3 No. 16 and § 21b (4) EEG 2017). This model differs from direct marketing as the main grid cannot be used and spatial context has to be given. This spatial context is legally defined as a 4.5 km radius around the place of generation. The rate at which electricity is sold depends on the bid and is no longer supported by the market premium. In addition to the bid, the EEG surcharge and value added tax (19%) have to be added to the consumption price. In a context of a community with a public grid, this model is not feasible in the current regulatory framework.

Another model, which is linked to selling electricity in a spatial context, is called **direct consumption (Mieterstrom)**. This model assumes that self-consumption involves not only the installation's owner but also tenants within a residential building with, for example, rooftop PV. The owner is then allowed to sell the generated electricity within the building. The Mieterstromgesetz came into force to define all legal characteristics.

References

- 1. European Commission; Directorate-General for Energy. *Clean Energy for All Europeans*; Publications Office of the European Union: Luxembourg, 2019. [CrossRef]
- European Parliament; European Council. Directive (EU) 2019/944 of the European Parliament and of the Council of 5 June 2019 on Common Rules for the Internal Market for Electricity and Amending Directive 2012/27/EU; Official Journal of the European Union: Brussels, Belgium, 2019.
- 3. Caramizaru, A.; Uihlein, A. *Energy Communities: An Overview of Energy and Social Innovation;* JRC Science for Policy Report JRC119433; Publications Office of the European Union: Luxembourg, 2020. [CrossRef]
- 4. Zhang, C.; Wu, J.; Long, C.; Cheng, M. Review of Existing Peer-to-Peer Energy Trading Projects. *Energy Procedia* 2017, 105, 2563–2568. [CrossRef]
- 5. Kampman, B.; Blommerde, J.; Afman, M. *The potential of energy citizens in the European Union*; Technical Report; CE Delft: Delft: The Netherlands, 2016.
- 6. Šajn, N. Electricity "Prosumers"; Briefing, European Parliamentary Research Service: Brussels, Belgium, 2016.
- Mathiesen, B.V.; David, A.; Petersen, S.; Sperling, K.; Hansen, K.; Nielsen, S.; Lund, H.; Neves, J.B. *The Role of Photovoltaics towards 100% Renewable Energy Systems: Based on International Market Developments and Danish Analysis;* Technical Report; Department of Development and Planning, Aalborg University: Aalborg, Denmark, 2017.
- Inderberg, T.H.J.; Tews, K.; Turner, B. Is there a Prosumer Pathway? Exploring household solar energy development in Germany, Norway, and the United Kingdom. *Energy Res. Soc. Sci.* 2018, 42, 258–269. [CrossRef]

- 9. GfK Belgium Consortium. *Study on "Residential Prosumers in the European Energy Union"*; Technical Report JUST/2015/CONS/FW/C006/0127; European Commission: Brussels, Belgium, 2017.
- 10. European Comission. *Clean Energy for All: New Electricity Market Design: A Fair Deal for Consumers;* EU COM(2016) 860 Final; European Commission: Brussels, Belgium, 2016.
- 11. Park, C.; Yong, T. Comparative review and discussion on P2P electricity trading. *Energy Procedia* 2017, 128, 3–9. [CrossRef]
- 12. Zhang, C.; Wu, J.; Cheng, M.; Zhou, Y.; Long, C. A Bidding System for Peer-to-Peer Energy Trading in a Grid-connected Microgrid. *Energy Procedia* **2016**, *103*, 147–152. [CrossRef]
- Zhang, C.; Wu, J.; Zhou, Y.; Cheng, M.; Long, C. Peer-to-Peer energy trading in a Microgrid. *Appl. Energy* 2018, 220, 1–12. [CrossRef]
- 14. Khorasany, M.; Mishra, Y.; Ledwich, G. Market framework for local energy trading: A review of potential designs and market clearing approaches. *IET Gener. Transm. Distrib.* **2018**, *12*, 5899–5908. [CrossRef]
- Mengelkamp, E.; Diesing, J.; Weinhardt, C. Tracing local energy markets: A literature review. *it-Inf. Technol.* 2019, *61*, 101–110. [CrossRef]
- 16. Parag, Y.; Sovacool, B.K. Electricity market design for the prosumer era. *Nature Energy* **2016**, *1*, 16032. [CrossRef]
- 17. Sorin, E.; Bobo, L.; Pinson, P. Consensus-Based Approach to Peer-to-Peer Electricity Markets with Product Differentiation. *IEEE Trans. Power Syst.* **2019**, *34*, 994–1004. [CrossRef]
- 18. Mengelkamp, E.; Gärttner, J.; Rock, K.; Kessler, S.; Orsini, L.; Weinhardt, C. Designing microgrid energy markets: A case study: The Brooklyn Microgrid. *Appl. Energy* **2018**, *210*, 870–880. [CrossRef]
- 19. Sousa, T.; Soares, T.; Pinson, P.; Moret, F.; Baroche, T.; Sorin, E. Peer-to-peer and community-based markets: A comprehensive review. *Renew. Sustain. Energy Rev.* **2019**, *104*, 367–378. [CrossRef]
- 20. Moret, F.; Pinson, P. Energy Collectives: A Community and Fairness Based Approach to Future Electricity Markets. *IEEE Trans. Power Syst.* **2019**, *34*, 3994–4004. [CrossRef]
- 21. Hahnel, U.J.; Herberz, M.; Pena-Bello, A.; Parra, D.; Brosch, T. Becoming prosumer: Revealing trading preferences and decision-making strategies in peer-to-peer energy communities. *Energy Policy* **2020**, *137*, 111098. [CrossRef]
- 22. Morstyn, T.; Farrell, N.; Darby, S.J.; McCulloch, M.D. Using peer-to-peer energy-trading platforms to incentivize prosumers to form federated power plants. *Nat. Energy* **2018**, *3*, 94–101. [CrossRef]
- 23. Lüth, A.; Zepter, J.M.; Crespo del Granado, P.; Egging, R. Local electricity market designs for peer-to-peer trading: The role of battery flexibility. *Appl. Energy* **2018**, *229*, 1233–1243. [CrossRef]
- 24. Zepter, J.M.; Lüth, A.; Crespo del Granado, P.; Egging, R. Prosumer integration in wholesale electricity markets: Synergies of peer-to-peer trade and residential storage. *Energy Build.* **2019**, *184*, 163–176. [CrossRef]
- 25. Long, C.; Wu, J.; Zhang, C.; Cheng, M.; Al-Wakeel, A. Feasibility of Peer-to-Peer Energy Trading in Low Voltage Electrical Distribution Networks. *Energy Procedia* **2017**, *105*, 2227–2232. [CrossRef]
- 26. Mengelkamp, E.; Bose, S.; Kremers, E.; Eberbach, J.; Hoffmann, B.; Weinhardt, C. Increasing the efficiency of local energy markets through residential demand response. *Energy Inform.* **2018**, *1*, 11. [CrossRef]
- 27. Ottesen, S.Ø.; Tomasgard, A.; Fleten, S.E. Prosumer bidding and scheduling in electricity markets. *Energy* **2016**, *94*, 828–843. [CrossRef]
- 28. Correa-Florez, C.A.; Michiorri, A.; Kariniotakis, G. Robust optimization for day-ahead market participation of smart-home aggregators. *Appl. Energy* **2018**, *229*, 433–445. [CrossRef]
- 29. Ottesen, S.Ø.; Tomasgard, A.; Fleten, S.E. Multi market bidding strategies for demand side flexibility aggregators in electricity markets. *Energy* **2018**, *149*, 120–134. [CrossRef]
- Olivella-Rosell, P.; Forsstrom, J.; Ottesen, S.Ø.; Villafafila-Robles, R.; Sumper, A.; Rulclan, F.; Lloret-Gallego, P.; Prieto-Araujo, E.; Ferrer-San-Jose, R.; Barja-Martinez, S.; et al. Centralised and Distributed Optimization for Aggregated Flexibility Services Provision. *IEEE Trans. Smart Grid* 2020. [CrossRef]
- Ableitner, L.; Meeuw, A.; Schopfer, S.; Tiefenbeck, V.; Wortmann, F.; Wörner, A. Quartierstrom— Implementation of a real world prosumer centric local energy market in Walenstadt, Switzerland. *arXiv* 2019, arXiv: 1905.07242.
- 32. Egerer, J.; Weibezahn, J.; Hermann, H. Two price zones for the German electricity market—Market implications and distributional effects. *Energy Econ.* **2016**, *59*, 365–381. [CrossRef]
- 33. Morstyn, T.; Teytelboym, A.; Hepburn, C.; McCulloch, M.D. Integrating P2P Energy Trading with Probabilistic Distribution Locational Marginal Pricing. *IEEE Trans. Smart Grid* **2019**. [CrossRef]

- 34. Van Soest, H. Peer-to-peer electricity trading: A review of the legal context. *Compet. Regul. Netw. Ind.* 2019, 19, 180–199. [CrossRef]
- 35. Eid, C.; Bollinger, L.A.; Koirala, B.; Scholten, D.; Facchinetti, E.; Lilliestam, J.; Hakvoort, R. Market integration of local energy systems: Is local energy management compatible with European regulation for retail competition? *Energy* **2016**, *114*, 913–922. [CrossRef]
- Scheller, F.; Johanning, S.; Seim, S.; Schuchardt, K.; Krone, J.; Haberland, R.; Bruckner, T. Legal Framework of Decentralized Energy Business Models in Germany: Challenges and Opportunities for Municipal Utilities. *Z. Energiewirtschaft* 2018, 42, 207–223. [CrossRef]
- 37. Grimm, V.; Ambrosius, M.; Rückel, B.; Sölch, C.; Zöttl, G. Modellierung von liberalisierten Strommärkten—Herausforderungen und Lösungen. *Perspekt. Wirtsch.* **2017**, *18*, 2–31. [CrossRef]
- Gabriel, S.A.; Conejo, A.J.; Fuller, J.D.; Hobbs, B.F.; Ruiz, C. Complementarity Modeling in Energy Markets; International Series in Operations Research & Management Science; Springer: New York, NY, USA, 2013; Volume 180. [CrossRef]
- 39. Schill, W.P.; Kemfert, C. Modeling Strategic Electricity Storage: The Case of Pumped Hydro Storage in Germany. *Energy J.* **2011**, 32. [CrossRef]
- 40. Egging, R.; Holz, F.; Gabriel, S.A. The World Gas Model. Energy 2010, 35, 4016–4029. [CrossRef]
- 41. Huppmann, D.; Egging, R. Market power, fuel substitution and infrastructure—A large-scale equilibrium model of global energy markets. *Energy* **2014**, *75*, 483–500. [CrossRef]
- 42. Egging-Bratseth, R.; Baltensperger, T.; Tomasgard, A. Solving oligopolistic equilibrium problems with convex optimization. *Eur. J. Oper. Res.* **2020**, *284*, 44–52. [CrossRef]
- 43. Hall, L.M.; Buckley, A.R. A review of energy systems models in the UK: Prevalent usage and categorisation. *Appl. Energy* **2016**, *169*, 607–628. [CrossRef]
- 44. Dirkse, S.P.; Ferris, M.C. The path solver: A nommonotone stabilization scheme for mixed complementarity problems. *Optim. Methods Softw.* **1995**, *5*, 123–156. [CrossRef]
- 45. Ferris, M.C.; Munson, T.S. Complementarity problems in GAMS and the PATH solver. *J. Econ. Dyn. Control.* **2000**, *24*, 165–188. [CrossRef]
- 46. Brown, D.; Hall, S.; Davis, M.E. Prosumers in the post subsidy era: An exploration of new prosumer business models in the UK. *Energy Policy* **2019**, *135*, 110984. [CrossRef]
- 47. Friends of the Earth Europe. *Unleashing the Power of Community Renewable Energy;* Technical Report; Friends of the Earth Europe: Brussels, Belgium, 2019. Available online: www.foeeurope.org (accessed on 1 March 2020).
- 48. Brown, C.; Poudineh, R.; Foley, B. *Achieving a Cost-Competitive Offshore Wind Power Industry*; Oxford Institute for Energy Studies: Oxford, UK, 2015. [CrossRef]
- Tegen, S.; Hand, M.M.; Maples, B.; Lantz, E.; Schwabe, P.; Smith, A. 2010 Cost of Wind Energy Review; Technical Report NREL/TP-5000-52920; National Renewable Energy Lab. (NREL): Golden, CO, USA, 2012. [CrossRef]
- 50. Weniger, J.; Tjaden, T.; Quaschning, V. Solare Unabhängigkeitserklärung. *Photovoltaik* 2012, 5, 50–54.
- 51. Crespo Del Granado, P.; Wallace, S.W.; Pang, Z. The value of electricity storage in domestic homes: A smart grid perspective. *Energy Syst.* 2014, *5*, 211–232. [CrossRef]
- 52. Pollitt, M.G. Electricity Network Charging in the Presence of Distributed Energy Resources: Principles, Problems and Solutions. *Econ. Energy Environ. Policy* **2018**, 7. [CrossRef]
- 53. Schäfer-Stradowsky, S.; Bachmann, S. Rechtspolitische Rahmenbedingungen für Prosumer: Status quo und aktuelle Entwicklungen: Schwerpunkt: Prosumer für die Energiewende. *öKologisches Wirtsch. Fachz.* **2016**, *31*, 21. [CrossRef]
- 54. Von Oppen, M.; Streitmayer, A.; Huneke, F. *Impulspapier Bürgerstromhandel*; Technical Report; Energy Brainpool GmbH & Co. KG: Berlin, Germany, 2017.
- 55. Mengelkamp, E.; Staudt, P.; Gärttner, J.; Weinhardt, C. Trading on local energy markets: A comparison of market designs and bidding strategies. In Proceedings of the 2017 14th International Conference on the European Energy Market (EEM), Dresden, Germany, 6–9 June 2017; pp. 1–6. [CrossRef]
- 56. BMWi. Overview of Legislation Governing Germany's Energy Supply System: Key Strategies, Acts, and Regulations/Ordinances; Technical Report; BMWi: Berlin, Germany, 2017.
- 57. Tobiasson, W.; Jamasb, T. The Solution that Might Have Been: Resolving Social Conflict in Deliberations about Future Electricity Grid Development. *Energy Res. Soc. Sci.* **2016**, *17*, 94–101. [CrossRef]

- 58. Staffell, I.; Pfenninger, S. Using bias-corrected reanalysis to simulate current and future wind power output. *Energy* **2016**, *114*, 1224–1239. [CrossRef]
- 59. Pfenninger, S.; Staffell, I. Long-term patterns of European PV output using 30 years of validated hourly reanalysis and satellite data. *Energy* **2016**, *114*, 1251–1265. [CrossRef]
- Kost, C.; Schlegl, T.; Thomsen, J.; Nold, S.; Mayer, J. Studie Strongestehungskosten Erneuerbare Energien; Technical Report; Fraunhofer ISE: Freiburg im Breisgau, Germany, 2018. Available online: https://www.ise.fraunhofer. de/de/veroeffentlichungen/studie-strongestehungskosten-erneuerbare-energien.html (accessed on 1 March 2020).
- 61. Cole, W.J.; Frazier, A. *Cost Projections for Utility-Scale Battery Storage*; Technical Report; NREL/TP-6A20-73222; National Renewable Energy Laboratory (NREL): Golden, CO, USA, 2019. [CrossRef]
- 62. Fraunhofer ISE. Studie zu Stromgestehungskosten: Photovoltaik und Onshore-Wind Sind GüNstigste Technologien in Deutschland; Technical Report; Fraunhofer ISE: Freiburg im Breisgau, Germany, 2018.



 \odot 2020 by the authors. Licensee MDPI, Basel, Switzerland. This article is an open access article distributed under the terms and conditions of the Creative Commons Attribution (CC BY) license (http://creativecommons.org/licenses/by/4.0/).