

Article

# Smart Energy in a Smart City: Utopia or Reality? Evidence from Poland

Aleksandra Lewandowska <sup>\*</sup>, Justyna Chodkowska-Miszczuk , Krzysztof Rogatka and Tomasz Starczewski 

Department of Urban and Regional Development Studies, Faculty of Earth Sciences and Spatial Management, Nicolaus Copernicus University, 87-100 Toruń, Poland; jchodkow@umk.pl (J.C.-M.); krogatka@umk.pl (K.R.); tomaszstarczewski1@wp.pl (T.S.)

\* Correspondence: amal@umk.pl; Tel.: +48-56-611-2633

Received: 30 September 2020; Accepted: 3 November 2020; Published: 5 November 2020



**Abstract:** The main principles of the smart city concept rely on modern, environmentally friendly technologies. One manifestation of the smart city concept is investments in renewable energy sources (RES), which are currently a popular direction in urban transformation. It makes sense, therefore, to analyse how Polish cities are coping with this challenge and whether they are including the implementation of RES facilities in their development strategies. The aim of the article is to analyze and assess the level at which renewable energy facilities are being implemented or developed in the urban space of cities in Poland as a pillar of the implementation of the smart city concept. This goal is realized on two levels: the theoretical (analysis of strategic documents) and the practical (analysis of the capacity of RES installations, questionnaire studies). The study shows that renewable energy installations are an important part of the development strategies of Polish cities, and especially of those that aspire to be termed “smart cities”. Moreover, it is shown that the predominant RES facilities are those based on solar energy.

**Keywords:** smart city; renewable energy; distributed generation; urban policy; Poland

## 1. Introduction

Eliminating unfavourable aspects of urban management and urban living, showing a city makes energy savings and providing it with a good metabolism—these are all markers of the implementation of the smart city concept [1–6]. The smart city concept combines several elements, including: innovative use of technology, efficient transportation, sustainable energy consumption, and a clean environment [7–10]. All these components are intended to improve residents’ quality of life, but also to positively affect the environment. Technological progress and socio-economic development—which are clearly visible in large urban centres in particular—increase energy demand. Modern cities are therefore currently faced with the challenge of securing energy supplies, on which are founded not only the functioning of the economy as a whole, but also residents’ quality of life. The key to solving emerging problems is the concept of the “smart city”, which, based on data and technology, supports economic development and improves quality of life while promoting sustainable development in cities [11].

The smart city is a complex concept with various definitions [2,9,12]. The idea features two main threads. The first is related to the use of Information and Communication Technologies (ICT) and modern urban technologies—these are mainly technical solutions [13–16]. The second is related to the role of human capital in the development of a smart city [17,18]. Furthermore, the smart city can be taken as a concept for urban development within specific fields of activity. These are usually assumed to be: the economy, residents, development management, mobility, the environment, energy, and

quality of life [19]. One can analyse individual fields of activity or a specific aspect of the complex concept, but only a holistic approach creates a smart city [20].

Energy infrastructure stands out as one of the key elements of a smart city, especially because its state and structure determine whether sustainable development principles will be implemented and residents will be provided a high quality of life in a clean urban environment. Cities are increasingly important players in implementing renewable energy based on endogenous resources [21]. According to the premises of the smart city, the energy system must be wholly integrated into the local context [22]. In addition to energy demand, the potential for energy generation based on endogenous resources—locally occurring renewable energy sources (RES)—should be taken into account, with the ultimate aim of achieving independence from external fossil fuel supplies [23].

The development of RES in cities and regions is a research subject in many countries. Examples of research on RES in cities of the region are presented in Table 1.

**Table 1.** Research on renewable energy sources in cities and regions (selected).

Region	References
Europe	Eicker (2012) [24]; Gerpott and Paukert (2013) [25]; Gabillet (2015) [26]; Kılıkış (2016) [27]; Petersen (2016) [28]; Kazak, et al. (2017) [29]; Ahas, et al. (2019) [30]; Bahers, et al. (2020) [31].
North America	Hammer (2008) [32]; Denis and Parker (2009) [33]; Moscovici et al. (2015) [34]; Bagheri et al. (2018) [35]; DeRolph et al. (2019) [36]; Hess and Gentry (2019) [37]; Kouhestani et al. (2019) [38].
Central and South America	Ramírez et al. (2000) [39]; Huacuz (2005) [40]; De Araújo et al. (2008) [41]; Fonseca and Schlueter (2013) [42]; Cedeno et al. (2017) [43]; Pérez-Denicia et al. (2017) [44]; Lino and Ismail (2018) [45].
Africa	Bugaje (2006) [46]; Cloutier and Rowley (2011) [47]; Zawilska and Brooks (2011) [48]; Gumbo (2014) [49]; Akuru et al. (2017) [50]; Bouhal et al. (2018) [51].
Asia	Jebaraj and Iniyan (2006) [52]; Bilgen et al. (2008) [53]; Cheng and Hu (2010) [54]; Farooq and Kumar (2013) [55]; Schroeder and Chapman (2014) [56]; Madakam and Ramaswamy (2016) [57]; Noorollahi et al. (2017) [58]; Yuan et al. (2018) [59]; Awan (2019) [60]; Fraser (2019) [61]; Meng et al. (2019) [62].
Australia	Mithraratne (2009) [63]; Martin and Rice (2012) [64]; White et al. (2013) [65]; Dowling et al. (2014) [66]; Imteaz and Ahsan (2018) [67]; Li et al. (2020) [68].

Source: own study.

In Poland, as in many countries, RES is being researched. Most analyses mainly involve selected case studies [69] (Table 1). However, there are no studies that, first, attempt to systematize the current state of knowledge regarding renewable energy in cities as a component of the smart city, or, second, holistically approach RES installations (small and large) to make comparisons between cities aspiring to be smart cities. This study attempts to fill precisely this gap in the current state of scientific knowledge.

Energy planning that leads to “smart” urban solutions requires that energy design be integrated with spatial and urban planning [70–73]. Planning and implementing smart city energy systems is not easy, as it involves a wide range of stakeholders—from municipal administration, through developers and energy suppliers, to current and future residents [74–77]. In addition to requiring that a synergy of trans-sectoral interests be achieved [78], the process of energy transition also appears to exhibit huge spatial inequalities [79]. In Europe, the region in need of special support for energy transformation is the central European countries (CECs), including Poland. This situation has its roots in the historical, political, and economic past. In the post-socialist countries (because it is these that we are talking about), the modernization of the energy sector is different than in the countries of western Europe. The main barriers to the transition from fossil energy to renewable sources are, on the one hand: the monoculture of conventional raw materials (i.e., of coal in Poland); the dependence on fuel imports;

and the predominantly outdated energy infrastructure; and on the other hand: the growing demand for energy conditioned by the region's socio-economic development [80].

In Polish cities, the production of electricity from RES sent to the power grid is relatively insignificant in total energy generation electricity. This situation is conditioned by three main factors. Firstly, urban areas are not inherently conducive to new large-scale energy investments, on account of their extremely limited access to free space that would class as potential locations for RES power plants. Secondly, large-scale renewable energy installations require significant financial outlays stemming from, among other things, high urban land prices and the need for complicated bureaucratic procedures. Thirdly, developing large RES installations entails significant environmental costs [81,82].

RES has the potential to be made more widespread in smart cities through the development of distributed generation (DG), which involves energy generation based on small-scale decentralized technologies that meet mainly local needs [82,83]. In accordance with the act on renewable energy sources of 20 February 2015 [84] in Poland, a small installation does not exceed 500 kW, and a micro-installation does not exceed 50 kW. Such RES installations are used both in multi-family and single-family residential buildings, as well as in autonomous power supply systems (off-grid.) Setting up micro-installations does not involve so many bureaucratic procedures, nor a license, and does not require a large space—a rare commodity in urban areas. Meanwhile, it can power various devices: street lamps, road signs, vehicles, parking meters, and such.

The aim of the article is to analyse and evaluate the level of implementation and growth of RES facilities within the urban space of cities in Poland as a pillar of the implementation of the smart city concept. The study was carried out on two levels: (1) the theoretical, involving analysis of strategic documents of Poland's largest cities, and (2) the practical/applied, involving analysis of the number and total capacity of RES installations operating in those cities, including the DG system. This study was complemented by an empirical analysis aimed at verifying the level of RES development at the local scale.

## 2. Material and Methods

Due to the multifaceted nature of the research, the authors decided to implement a multistage research procedure. To achieve the research objective, the following methods were employed:

- quantitative analyses,
- desk research on cities' strategic documents,
- a PAPI (paper and pen personal interview) survey as a case study of Bydgoszcz.

The research methods were complemented by a city walk and exploration of Bydgoszcz, with the aim of identifying renewable energy sources within the urban space and determining how they related to the concept of the "smart city" (Figure 1).

The authors began the research with a quantitative analysis of the structure of RES installations and with an analysis of the capacity of RES installations in Poland's 20 largest cities. This had a particular emphasis on micro-installations and was based on data from the Energy Regulatory Office (ERO) [85] concerning electricity producers, including small renewable energy installations. The authors decided to conduct a quantitative analysis in the 20 most populous cities in Poland, which have a high degree of socio-economic development related to the presence of renewable energy installations within the urban space (i.e., Warsaw, Kraków, Łódź, Wrocław, Poznań, Gdańsk, Szczecin, Bydgoszcz, Lublin, Białystok, Katowice, Gdynia, Częstochowa, Radom, Toruń, Sosnowiec, Rzeszów, Kielce, Gliwice, Zabrze). This stage formed the quantitative background to the research and an introduction to later considerations.

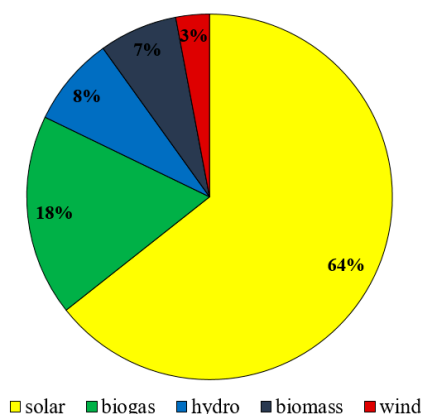


for an in-depth analysis of RES-based smart-city solutions and of how they are perceived by the local communities that benefit from “smart” changes [131].

### 3. Results

#### 3.1. RES Installations in the Largest Cities of Poland

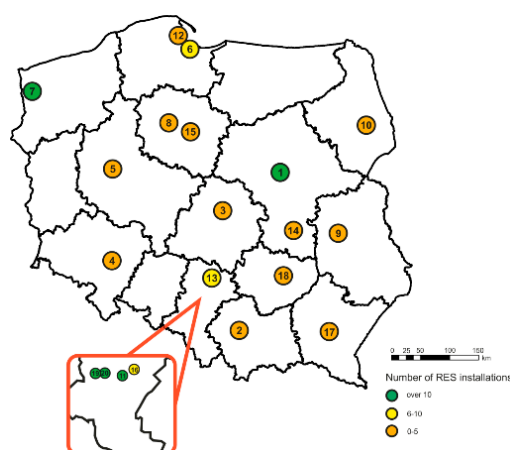
Taking into account the structure of RES facilities according to the number of installations in cities in Poland, it should be stated, the dominant energy source is solar energy (Figure 2). In the case of small installations, photovoltaic (PV) technologies account for almost 72% of all RES (Table 1). The undisputed leader in the use of solar technologies, including PV, is Silesia [132], with such cities as Katowice, Gliwice, and Zabrze. They top the national ranking in terms of number of PV installations. The average installed PV capacity does not exceed 0.5 MW. The growing popularity of solar technologies, including in the field of electricity production, is conditioned by several factors: they are usually located very close to both the producer and the consumer; they are the most environmentally friendly energy technologies; and they do not conflict with architectural and aesthetic solutions in buildings [133]. Moreover, they have the best public image of all RES [134].



**Figure 2.** The structure of renewable energy installations according to the number of installations in major Polish cities. Source: own study based on data from the Energy Regulatory Office (ERO) [85].

Biogas also plays an important role in the structure of RES installations. Facilities of this type are based on processing waste—mainly in sewage treatment plants—and the average installed capacity is approximately 1 MW. Their advantages are in co-generation, meaning the production of both electricity and heat, and in allowing the principles of a circular economy to be implemented [135]. In third place was hydropower (Figure 3), whose development corresponds with the occurrence of appropriate environmental conditions. Half of the hydroelectric power plants located in the cities studied, including the largest (with a capacity of 5.5 MW), are to be found in Bydgoszcz. It is a city at a forking of rivers, including Poland’s largest river, the Vistula, and it is criss-crossed by numerous canals.

Looking at the number of RES installations alone, it should be noted that the most (more than 10) are in Katowice (18), Warsaw (14), and Szczecin (12) (Figure 3). Szczecin also has the largest number of small renewable energy installations (11). The largest, though among the least numerous, are installations using biomass, including those that are co-fired by fossil fuels. Their installed capacity reaches, for example, 170 MW in Warsaw. It is in Warsaw that the highest total installed RES capacity was recorded, at 180.6 MW (Table 2). Warsaw follows the trends observed in many European cities, moving towards sustainable and smart development. Numerous activities are carried out in this city with the aim of improving the everyday functioning of the city, thus increasing the systematic share of RES in the overall energy balance.



**Figure 3.** RES installations in cities in Poland. Explanations: 1 Warsaw, 2 Kraków, 3 Łódź, 4 Wrocław, 5 Poznań, 6 Gdańsk, 7 Szczecin, 8 Bydgoszcz, 9 Lublin, 10 Białystok, 11 Katowice, 12 Gdynia, 13 Częstochowa, 14 Radom, 15 Toruń, 16 Częstochowa, 17 Rzeszów, 18 Kielce, 19 Gliwice, 20 Zabrze. Source: own study based on data from ERO (2020) [85].

**Table 2.** RES installations in cities in Poland.

City	Population	RES Installations								
		Number of RES Installations	Total Installed RES Capacity (MW)	Average Power of RES Installations (MW)	Small RES Installations *					
					Number of Installations by RES					
					Sum	Biogas	Biomass	Sun	Water	Wind
Warsaw	1,790,658	14	180.60	12.90	4	0	0	4	0	0
Kraków	779,115	5	19.85	3.97	3	0	0	3	0	0
Łódź	679,941	4	59.36	14.84	5	0	0	5	0	0
Wrocław	642,869	1	0.07	0.07	2	0	0	0	2	0
Poznań	534,813	2	2.13	1.07	2	0	0	2	0	0
Gdańsk	470,907	7	4.97	0.71	4	0	0	3	0	1
Szczecin	401,907	12	93.47	7.79	11	2	0	7	2	0
Bydgoszcz	348,190	5	6.51	1.30	3	1	0	0	2	0
Lublin	339,784	3	1.73	0.58	1	0	0	1	0	0
Białystok	297,554		no data		2	0	0	2	0	0
Katowice	292,774	18	1.15	0.06	6	0	0	6	0	0
Gdynia	246,348	3	0.07	0.02	0	0	0	0	0	0
Częstochowa	220,433	9	2.21	0.25	4	0	0	3	1	0
Radom	211,371	4	0.95	0.24	1	0	0	0	0	1
Toruń	201,447	1	0.93	0.93	1	0	0	1	0	0
Sosnowiec	199,974	7	1.75	0.25	2	0	0	2	0	0
Rzeszów	196,208		no data		2	0	0	2	0	0
Kielce	194,852	2	6.73	3.36	0	0	0	0	0	0
Gliwice	178,603	12	1.35	0.11	6	1	0	3	2	0
Zabrze	172,360	11	78.33	7.12	5	2	0	3	0	0
Sum		120	462.15	3.85	60	6	0	43	9	2

\* The small RES Installations according to the Art. 8 s. 1 of the Act on renewable energy sources (Journal of Laws of 2018, item 1269, as amended) [84]. Source: own study based on data from ERO (2020) [85].

It is worth emphasizing that the number of power plants does not correspond with total installed capacity. Some renewable energy sources are typified by large-scale installations. These include biomass (which is often also co-fired by conventional raw materials) and biogas produced in municipal wastewater treatment plants. Of all RES installations, it is biogas plants that ensure the most stable, predictable, and efficient energy production. Their operation is not subject to fluctuations in natural conditions—as, for example, wind, solar or water power plants are—but depends primarily on human labor [80]. These large renewable energy technologies (which use biogas, but also biomass) result from the modernizing of existing key municipal facilities, including: municipal heat and power plants, wastewater treatment plants, and waste treatment sites. In turn, new RES investments include small-scale installations—mainly PV. One example is Katowice, which has the most RES installations of the cities studied, with a total capacity of 1.15 MW. Nevertheless, it is the development and growing popularity of place-based DG systems based on local resources that will determine the future of

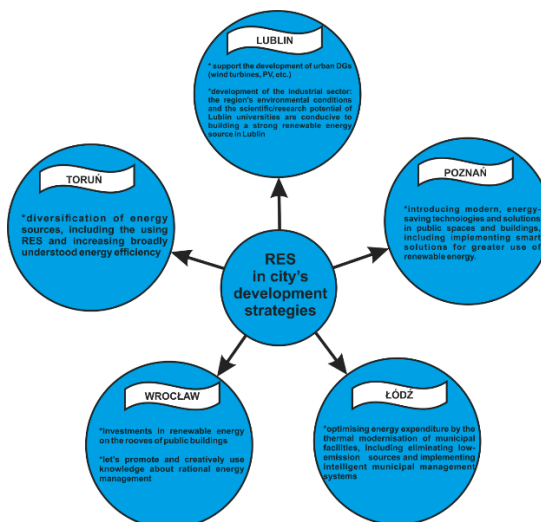


smart cities, ensuring the development of prosumer attitudes among city residents on the energy services market.

### 3.2. RES in City Development Documents

The development strategies of Polish cities increasingly refer to the smart city concept, as a result of national activities for smart urban development. The strategic goals of Polish policy documents, i.e., the Long-term National Development Strategy and the Strategy for Responsible Development, are: economic competitiveness and innovation; achieving sustainable development potential; sustained economic growth based increasingly on knowledge, data, and organizational excellence; and socially sensitive and territorially balanced development [87,136]. These top-down guidelines mobilize city authorities to implement intelligent solutions in urban spaces, including in the field of renewable energy sources.

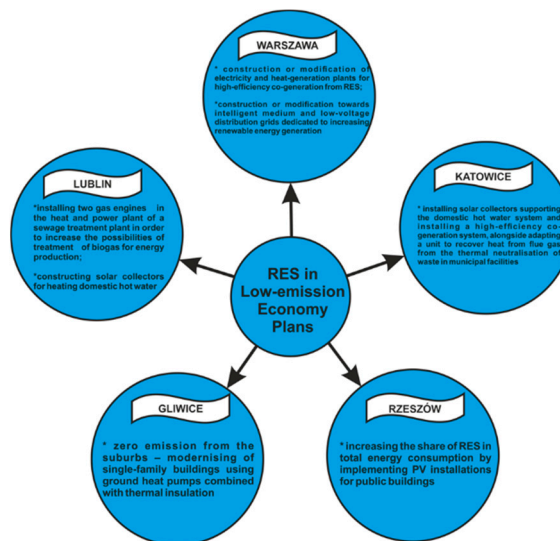
The analyzed cities in Poland contain renewable energy provision in almost all their strategic documents, such as Urban Development Strategies and Low-Emission Economy Plans (Figure 4, Table S1 in Supplementary Materials). These two documents are of key importance in creating modern and ecological urban development in line with smart city principles. They usually concern improving energy efficiency and energy security—as is the case in Gdańsk, Kraków, Kielce, and Gliwice. An equally important goal chosen by Polish cities is to increase diversification of energy sources and to increase the use of energy from renewable sources (Toruń, Radom, Rzeszów). Another important goal in city strategies is to promote and disseminate RES and other energy-efficient solutions—as exemplified by Wrocław, Warsaw, Gdynia, and Sosnowiec. In turn, cities such as Poznań and Białystok have already indicated specific activities aimed at introducing modern, energy-saving technologies and solutions in public spaces and buildings, including using intelligent solutions for greater use of renewable energy.



**Figure 4.** RES in urban development strategy. Source: own study based on urban development strategies [88–107].

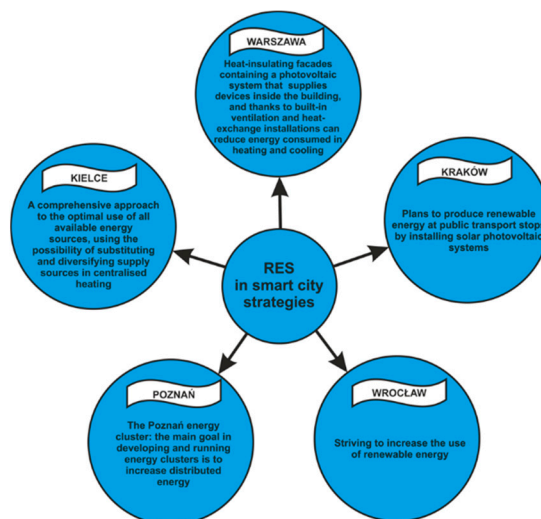
In implementing RES in cities, low-emission economy plans are an important document, setting the path for the development of RES installations (Figure 5, Table S1 in Supplementary Materials). These documents already contain specific directions for renewable energy investments. Taking the example of Warsaw, new or adapted power plants generating electricity and heat in high-efficiency co-generation with RES are planned, as are new or adapted intelligent medium- and low-voltage distribution networks dedicated to increasing RES generation. It should be noted that most cities are focusing on solar energy, which is why many low-emission economy plans mention increasing the share of renewable energy in the total energy consumption by installing PV in public buildings

(Rzeszów, Bydgoszcz, and Radom). In Kraków too, it is planned to install PVs, this time on bus roofs, and in Gdynia, on parking shelters at the trolleybus depot. In Łódź, however, it is planned to construct a reinforced-concrete passive office building and to install photovoltaic panels.



**Figure 5.** RES in low-emission economy plans. Source: own study based on low-emission economy plans [108–126].

It is worth emphasizing that some large cities in Poland also have separate documents outlining how to achieve the level of “smart city”. Of the cities analyzed in this article, five have such documents: Warsaw, Kraków, Wrocław, Poznań, and Kielce. Smart city strategies also contain references to the desire to implement intelligent RES solutions (Figure 6). These are generally broad statements, such as about striving to increase the extent of RES use. However, in Kraków and Warsaw, for example, specific investments using PV are indicated.



**Figure 6.** RSE in smart city strategies. Source: own study based on smart city strategies [137–141].

The conducted research shows that Polish cities focus first on safe and reliable energy supplies, and then on diversification of energy sources. Large global metropolises are applying a similar energy strategy [11,142–145]. It is much easier for city authorities to include only broad statements about increasing the share of renewable energy sources in strategic documents than to indicate specific types of investments in renewable energy sources and timeframes for their implementation.




### 3.3. Case Study: Bydgoszcz

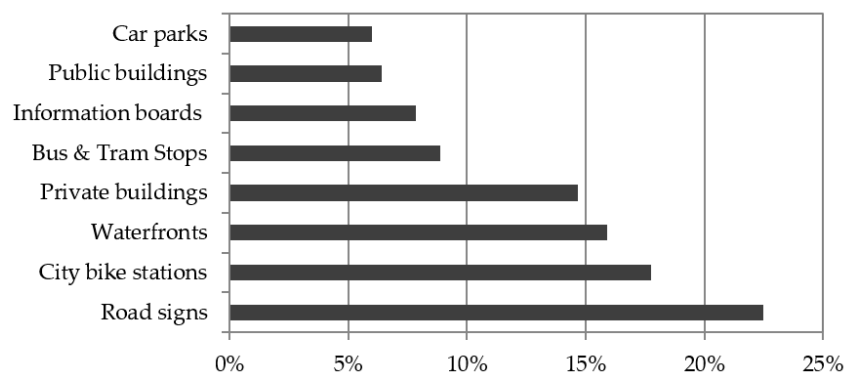
Bydgoszcz was selected for detailed research as one of the greenest cities in Poland every year. For instance, in 2019, Bydgoszcz took second place in terms of the share of green areas in the total area among the studied Polish cities [146]. It is also distinguished for its involvement in international initiatives relating to sustainable development and the dissemination of renewable energy sources. There is also a RES Demonstration Centre in the city that teaches how individual installations work. Bydgoszcz is a member of the Association of Municipalities Polish Network “Energie Cités” [147], an international organization working to adapt cities to climate change, including supporting the development of distributed generation (a DG system). It has received distinctions in international competitions: in 2020, the city won the international Eco-City 2020 competition in the energy efficiency category. The implementation of RES projects in diverse facilities within the city was singled out for praise [148]. There are a total of six on-grid RES installations in Bydgoszcz, i.e., those selling generated energy to the national power grid. These are hydroelectric plants and a biogas plant [85].

This raises the question of what other renewable energy installations exist within the city and what attitude Bydgoszcz residents have towards new energy solutions. A total of 18.4% of respondents claim to use energy generated from RES, mainly in their homes. This is mainly solar energy (54.2%) in the form of solar collectors for the production of heat and domestic hot water. This small share of people claiming to use renewable energy technologies is due to the respondents (and city residents in general) mainly living in apartments in multi-family buildings (70% of respondents). Inhabitants of multi-family buildings have limited options for individual investment in renewable energy. Such decisions are shifted from the individual level to the level of housing cooperatives or communities, i.e., to building administrators.

This situation does not mean that RES installations are absent from buildings and public spaces in Bydgoszcz (Figure 7). On the contrary, in the urban space, there are various locations with RES installations, as confirmed by half of the respondents. The respondents mainly mentioned small and micro RES installations in autonomous power systems (Figure 8). Solar-powered road signs or hybrid devices (solar and wind energy) dominate. These installations are used to improve the visibility and legibility of existing road signs, and to increase delivery of information by installing additional signals and devices. Illuminated road signs are located in particularly sensitive places, such as pedestrian crossings, junctions, and bends in the road. In addition, the respondents noted renewable energy installations supplying city bike stations and lighting for bus and tram stops. The use of off-grid RES devices also enables the operation of vehicles and means of transport, such as the Bydgoszcz Water Tram that runs as part of the municipal public transport system and is a local tourist attraction.

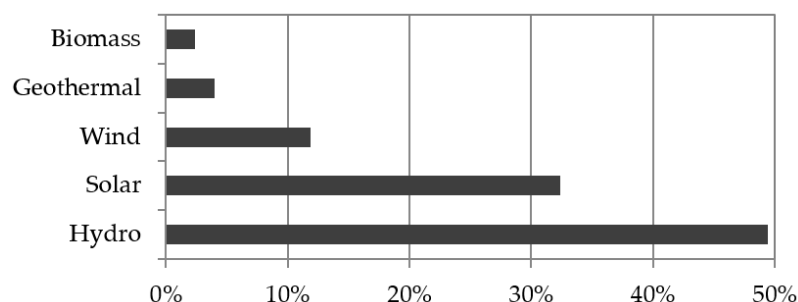


**Figure 7.** Examples of small PV autonomous installations. (a) Tramway infrastructural feature, Bydgoszcz, Glinki district. (b) Parking meter, Bydgoszcz, Śródmieście district. (c) Aeronautical infrastructure feature, Bydgoszcz, Wzgórze Wolności district. Source: own study.



**Figure 8.** Breakdown of answers to the question “Have you seen renewable energy installations within the city of Bydgoszcz?” Source: own study.

According to the respondents, it is inhabitants who should have the greatest influence on the direction that RES development takes in the city. Thus, when asked as potential decision-makers what types of RES have the greatest growth potential in Bydgoszcz, they mention hydro energy in first place (Figure 9). Respondents’ arguments for developing hydropower in Bydgoszcz emphasize the city’s waterside location (its rivers and numerous canals) and the existing and prospering hydro-electric power plants, including two small facilities. It is also important to focus the municipal policy in Bydgoszcz on revitalizing waterfronts and emphasizing their priority role in the urban fabric. They also see the potential of solar energy as an inexhaustible and environmentally friendly source of energy, whose installations can be placed on building roofs and facades.



**Figure 9.** Breakdown of answers to the question “Which renewable energy sources, in your opinion, have the best growth potential in Bydgoszcz?” Source: own study.

Renewable energy installations are an increasingly common feature of the urban landscape of Bydgoszcz. They are developing mainly in the public sphere of the city, where the use of solar energy dominates in the form of off-grid systems. Solar energy (solar thermal collectors and photovoltaics) are also popular in private and public buildings to meet consumer energy needs. Due to its natural conditions, on-grid hydropower is also being developed in Bydgoszcz.

#### 4. Discussion

Progressive urbanization is pushing the search for modern solutions to maintain balance in urban ecosystems. As mentioned in the introduction, demographic growth and the increased activity of various economic sectors in cities are increasing the demand for electricity. Today, there are sustainable urban development strategies aimed at maintaining harmony between the economy, society, and the environment. Rapid changes in these three areas, as well as the need for cities to adapt to climate change, are requiring that cities transform. Cities are unlikely to be transformed in absolute accordance with a single concept of urban development such as the concept of sustainable development, of the digital city, of the eco-city, of the low-emission city, or of the smart city. Rather, all these concepts are affecting cities, and will also do so in the future.

Smart cities also need to develop in a sustainable manner, and thus be environmentally friendly by reducing harmful emissions and switching to renewable energy sources [149,150]. Hence, providing cities with safe and permanent access to energy seems to be the issue of key importance. As Kammen and Sunter (2016) [151] noted in their research, a particular challenge is posed by the limited access to areas where energy installations may be located in urban areas. The balance between the high energy demand in cities and the energy density provided by renewable sources should therefore be the starting point for designing any analytical framework for a decarbonized urban space. Moreover, many studies show that cities' potential for RES generation remains untapped [152–155]. This is the case in cities in the UK, for example, where the potential of solar and wind energy is not being exploited [156]. The situation in Polish cities is similar.

The presented results are evidence of the spread of RES in Polish cities. This is also confirmed by other Polish RES research [25,82,157]. There are similar trends in the popularization of urban RES in Poland's neighbor, Germany. There, it is being popularized via the energy transition known as *Energiewende*, which refers to the ongoing energy experiment to create sustainable energy transitions (SETs) by (radically and) increasingly selecting renewable energy sources and systems while abandoning the unsustainable use of energy resources [158,159]. This is also evident in German cities, the best example of which is Munich.

It should also be emphasized that the popularity of photovoltaic installations is increasing in Polish cities, which is a very positive sign in the context of a smart city. These installations are very cost effective and are having a real effect on municipal budgets. The economic aspect of PV has been emphasized by, for example, Abrao et al. (2017) [160]. The significant increase in the number of solar PV roof installations has made buildings the largest source of urban space available for deployment [161]. It should also be noted that the growing threats of climate change and the global challenges of sustainable development, in combination with the significant decrease in the cost of renewable energy sources, has led to solar power systems being recognized as a major feature of a mitigation strategy [152].

At this point, it is worth emphasizing that some of the analysed cities in Poland have their own smart development strategies that mention the development of RES, considering it to be a priority in becoming a smart city. This approach is not surprising as, by the end of 2018, more than 230 cities around the world had adopted targets for 100% renewable energy in at least one sector of the economy [162]. Therefore, the present study confirms the energy transformation that is being seen to be taking place in many cities around the world in the spirit of sustainable, smart development. Thus, the future success of RES development in Polish cities will be determined by properly conducted urban policies that focus on smart solutions and on raising residents' awareness of "green energy", which in addition to its economic benefits, carries the recently popular environmentally friendly message of saving a degraded planet.

## 5. Conclusions

Moving from conventional to renewable energy is an extremely complex and problematic process, both conceptually (creating strategies and action plans) and in practice (developing RES installations). Additionally, in Poland, the pace and scope of the energy transition are hampered by historical factors related to the centrally planned socialist economy. Nevertheless, in cities in Poland, the local authorities and the local community are interested in and disposed towards renewable energy sources. All the development strategies and low-emission economy plans of the analyzed cities contain provisions referring favourably to RES. However, there are some disproportions in this respect, because it is far easier to address RES in a general manner in strategic documents than to indicate specific investments planned in the urban space. The superficiality of assumptions relating to the growing importance of RES in urban strategies may cause concern. On the one hand, the imprecision of the municipal documents allows for ongoing changes to RES projects being implemented, which is especially relevant given that the energy transition has diverse implications: from spatial, political, and socio-economic aspects,

to structural changes. Meanwhile, it may also offer some security in the face of changes to energy policy and to current legislative and fiscal instruments for developing renewable energy. Given that actions stimulating the energy transition should be integrated into the local context and programmed with regard to local conditions, far more clearly formulated place-based planning assumptions are needed.

In addressing the article's titular question, it should be stated that renewable energy installations are a reality in cities in Poland and they are increasingly becoming important features within urban spaces, as evidenced by the conducted analyses. These changes vary in pace and scope, as do the conditions in which cities function. We see a progressive diversification of energy sources. Nevertheless, the most popular is photovoltaics, which is being used in infrastructure dedicated both to buildings (public and private) and to autonomous power systems. Small-scale RES installations are spreading fast. Meanwhile, large-scale ones are the result of the modernization of municipal sewage treatment plants, municipal heat and power plants, and waste processing sites, where biogas and biomass are used in energy production. The identified place-based DG facilities prove that the smart city idea is increasing in popularity in Polish cities. This situation should be seen as an opportunity for cities, including post-socialist ones, to create a modern, functional, and environmentally friendly city (a smart city), and thus to build international market competitiveness. It must be noted that the concept of smart city should be a pillar of further development of Polish cities—it is the present reality, the reality of the future.

**Supplementary Materials:** The following are available online at <http://www.mdpi.com/1996-1073/13/21/5795/s1>, Table S1: RES in city development documents.

**Author Contributions:** Conceptualization, A.L. and J.C.-M.; methodology, A.L., J.C.-M. and K.R.; formal analysis, A.L., J.C.-M. and K.R.; data curation, J.C.-M. and T.S.; writing—original draft preparation, A.L., J.C.-M., K.R. and T.S.; writing—review and editing, A.L., J.C.-M., K.R. and T.S.; visualization, J.C.-M. and T.S. All authors have read and agreed to the published version of the manuscript.

**Funding:** This research was funded by National Science Centre, Poland, Project no. 2015/19/N/HS4/02586: Ecologization of cities in Poland in the light of selected parameters of sustainable development and 2016/21/D/HS4/00714: Biogas enterprises from the perspective of the embeddedness concept.

**Acknowledgments:** We would like to express our gratitude to support University Center of Excellence “Interacting Minds, Societies, Environment (IMSErt) and the respondents of our survey for supporting data necessary for this research.

**Conflicts of Interest:** The authors declare no conflict of interest.

## References

1. Caragliu, A.; del Bo, C.; Nijkamp, P. Smart cities in Europe. *J. Urban Technol.* **2011**, *18*, 65–82. [CrossRef]
2. Albino, V.; Berardi, U.; Dangelico, R.M. Smart cities: Definitions, dimensions, performance, and initiatives. *J. Urban Technol.* **2015**, *22*, 3–21. [CrossRef]
3. Ahvenniemi, H.; Huovila, A.; Pinto-Seppä, I.; Airaksinen, M. What are the differences between sustainable and smart cities? *Cities* **2017**, *60*, 234–245. [CrossRef]
4. Douša, M.; Lewandowska, A. Inteligentní města v praxi: Projekty realizované v slovenských a polských městech. In *Trvalo Udržateľný Rozvoj v Krajínach Európskej Únie, Nekonferenčný Zborník Vedeckých Prác: VEGA č. 1/0302/18: Inteligentné Mestá ako Spôsob Implementácie Konceptu Trvalo Udržateľného Rozvoja Miest SR*; Čepelová, A., Koreňová, D., Eds.; Univerzita Pavla Jozefa Šafárika: Košice, Slovak, 2019; pp. 171–189.
5. Kumar, H.; Singh, M.K.; Gupta, M.P.; Madaan, J. Moving towards smart cities: Solutions that lead to the smart city transformation framework. *Technol. Forecast. Soc. Chang.* **2020**, *153*, 1–16. [CrossRef]
6. Leźnicki, M.; Lewandowska, A. Contemporary concepts of a city in the context of sustainable development: Perspective of humanities and natural sciences. *Probl. Ekorozw.* **2016**, *11*, 45–54.
7. Kumar, T.V.; Dahiya, B. Smart economy in smart cities. In *Smart Economy in Smart Cities*; Springer: Berlin/Heidelberg, Germany, 2017; pp. 3–76.
8. Visvizi, A.; Lytras, M.D. Rescaling and refocusing smart cities research: From mega cities to smart villages. *J. Sci. Technol. Policy Manag.* **2018**, *9*, 134–145. [CrossRef]

9. Ruhlandt, R.W.S. The governance of smart cities: A systematic literature review. *Cities* **2018**, *81*, 1–23. [CrossRef]
10. Cardullo, P.; Kitchin, R. Smart urbanism and smart citizenship: The neoliberal logic of ‘citizen-focused’ smart cities in Europe. *Environment and Planning. Politics Space* **2019**, *37*, 813–830. [CrossRef]
11. Strielkowski, W.; Veinbender, T.; Tvaronavičienė, M.; Lace, N. Economic efficiency and energy security of smart cities. *Econ. Res. Ekon. Istraživanja* **2020**, *33*, 788–803. [CrossRef]
12. Janik, A.; Ryszko, A.; Szafraniec, M. Scientific landscape of smart and sustainable cities literature: A bibliometric analysis. *Sustainability* **2020**, *12*, 779. [CrossRef]
13. Nam, T.; Pardo, T.A. Conceptualizing smart city with dimensions of technology, people, and institutions. In *Proceedings of the 12th Annual International Digital Government Research Conference: Digital Government Innovation in Challenging Times*, College Park, MD, USA, 12–15 June 2011; pp. 282–291.
14. Lee, J.H.; Phaal, R.; Lee, S.H. An integrated service-device-technology roadmap for smart city development. *Technol. Forecast. Soc. Chang.* **2013**, *80*, 286–306. [CrossRef]
15. Akaraci, S.; Usman, M.A.; Usman, M.R.; Ahn, D.J. From smart to smarter cities: Bridging the dimensions of technology and urban planning. In *Proceedings of the 2016 International Conference on Smart Green Technology in Electrical and Information Systems (ICSGTEIS)*, Bali, Indonesia, 6–8 October 2016; pp. 74–78.
16. Sepasgozar, S.M.; Hawken, S.; Sargolzaei, S.; Foroozanfa, M. Implementing citizen centric technology in developing smart cities: A model for predicting the acceptance of urban technologies. *Technol. Forecast. Soc. Chang.* **2019**, *142*, 105–116. [CrossRef]
17. Shapiro, J.M. Smart cities: Quality of life, productivity, and the growth effects of human capital. *Rev. Econ. Stat.* **2016**, *88*, 324–335. [CrossRef]
18. Jurenka, R.; Cagaňová, D.; Horňáková, N.; Stareček, A. Smart city in terms of social innovations and human capital. *Smart City* **2016**, *360*, 2nd. [CrossRef]
19. Giffinger, R.; Fertner, C.; Kramar, H.; Kramar, H.; Kalasek, R.; Pichler-Milanovic, N.; Meijers, E. Smart Cities. In *Ranking of European Medium-Sized Cities*; Centre for Regional Science, Vienna University of Technology: Vienna, Austria, 2017; Available online: [http://www.smart-cities.eu/download/smart\\_cities\\_final\\_report.pdf](http://www.smart-cities.eu/download/smart_cities_final_report.pdf) (accessed on 12 September 2020).
20. Jonek-Kowalska, I.; Kaźmierczak, J.; Kramarz, M.; Hilarowicz, A.; Wolny, M. Introduction to the research project “Smart City: A holistic approach”. In *Proceedings of the 5th SGEM International Multidisciplinary Scientific Conferences on SOCIAL SCIENCES and ARTS SGEM 2018*, Sofia, Bulgaria, 26 August–1 September 2018; pp. 101–112. [CrossRef]
21. Kusch-Brandt, S. Urban Renewable Energy on the Upswing: A Spotlight on Renewable Energy in Cities in REN21’s “Renewables 2019 Global Status Report”. *Resources* **2019**, *8*, 139. [CrossRef]
22. Maier, S.; Narodoslawsky, M. Optimal Renewable Energy Systems for Smart Cities. In *Proceedings of the 24th European Symposium on Computer Aided Process Engineering—ESCAPE 24*, Budapest, Hungary, 15–18 June 2014; Klemes, J., Ed.; University of Pannonia: Veszprem, Hungary, 2014; pp. 1849–1854.
23. Lewandowska, A.; Chodkowska-Miszczuk, J.; Rogatka, K. Development of renewable energy sources in big cities in Poland in the context of urban policy. *Renew. Energy Sources Eng. Technol. Innov.* **2019**, 842–852. [CrossRef]
24. Eicker, U. Renewable Energy Sources within Urban Areas: Results from European Case Studies. *Ashrae Trans.* **2012**, *118*, 73–80.
25. Gerpott, T.J.; Paukert, M. Determinants of willingness to pay for smart meters: An empirical analysis of household customers in Germany. *Energy Policy* **2013**, *61*, 483–495. [CrossRef]
26. Gabillet, P. Energy supply and urban planning projects: Analysing tensions around district heating provision in a French eco-district. *Energy Policy* **2015**, *78*, 189–197. [CrossRef]
27. Kılıç, Ş. Sustainable development of energy, water and environment systems index for Southeast European cities. *J. Clean. Prod.* **2016**, *130*, 222–234. [CrossRef]
28. Petersen, J.P. Energy concepts for self-supplying communities based on local and renewable energy sources: A case study from northern Germany. *Sustain. Cities Soc.* **2016**, *26*, 1–8. [CrossRef]
29. Kazak, J.; Van Hoof, J.; Szewranski, S. Challenges in the wind turbines location process in Central Europe—The use of spatial decision support systems. *Renew. Sustain. Energy Rev.* **2017**, *76*, 425–433. [CrossRef]



30. Ahas, R.; Mooses, V.; Kamenjuk, P.; Tamm, R. Retrofitting Soviet-Era Apartment Buildings with ‘Smart City’ Features: The H2020 SmartEnCity Project in Tartu, Estonia. In *Housing Estates in the Baltic Countries*; Springer Science and Business Media LLC: Berlin, Germany, 2019; p. 357.
31. Bahers, J.B.; Tanguy, A.; Pincetl, S. Metabolic relationships between cities and hinterland: A political-industrial ecology of energy metabolism of Saint-Nazaire metropolitan and port area (France). *Ecol. Econ.* **2020**, *167*, 106447. [[CrossRef](#)]
32. Hammer, S.A. Renewable energy policymaking in New York and London: Lessons for other ‘World Cities’? In *Urban Energy Transition*; Elsevier: Amsterdam, The Netherlands, 2008; pp. 141–172.
33. Denis, G.S.; Parker, P. Community energy planning in Canada: The role of renewable energy. *Renew. Sustain. Energy Rev.* **2009**, *13*, 2088–2095. [[CrossRef](#)]
34. Moscovici, D.; Dilworth, R.; Mead, J.; Zhao, S. Can sustainability plans make sustainable cities? The ecological footprint implications of renewable energy within Philadelphia’s Greenworks Plan. *Sustain. Sci. Pract. Policy* **2015**, *11*, 32–43.
35. Bagheri, M.; Shirzadi, N.; Bazdar, E.; Kennedy, C.A. Optimal planning of hybrid renewable energy infrastructure for urban sustainability: Green Vancouver. *Renew. Sustain. Energy Rev.* **2018**, *95*, 254–264.
36. DeRolph, C.R.; McManamay, R.A.; Morton, A.M.; Nair, S.S. City energy sheds and renewable energy in the United States. *Nat. Sustain.* **2019**, *2*, 412–420.
37. Hess, D.J.; Gentry, H. 100% renewable energy policies in US cities: Strategies, recommendations, and implementation challenges. *Sustain. Sci. Pract. Policy* **2019**, *15*, 45–61.
38. Kouhestani, F.M.; Byrne, J.; Johnson, D.; Spencer, L.; Hazendonk, P.; Brown, B. Evaluating solar energy technical and economic potential on rooftops in an urban setting: The city of Lethbridge, Canada. *Int. J. Energy Environ. Eng.* **2019**, *10*, 13–32.
39. Ramírez, A.M.; Sebastian, P.J.; Gamboa, S.A.; Rivera, M.A.; Cuevas, O.; Campos, J. A documented analysis of renewable energy related research and development in Mexico. *Int. J. Hydrog. Energy* **2000**, *25*, 267–271.
40. Huacuz, J.M. The road to green power in Mexico—reflections on the prospects for the large-scale and sustainable implementation of renewable energy. *Energy Policy* **2005**, *33*, 2087–2099. [[CrossRef](#)]
41. de Araújo, M.S.M.; de Freitas, M.A.V. Acceptance of renewable energy innovation in Brazil—Case study of wind energy. *Renew. Sustain. Energy Rev.* **2008**, *12*, 584–591. [[CrossRef](#)]
42. Fonseca, J.A.; Schlueter, A. Novel approach for decentralized energy supply and energy storage of tall buildings in Latin America based on renewable energy sources: Case study—Informal vertical community Torre David, Caracas–Venezuela. *Energy* **2013**, *53*, 93–105. [[CrossRef](#)]
43. Cedeno, M.L.D.; Arteaga, M.G.D.; Perez, A.V.; Arteaga, M.L.D. Regulatory framework for renewable energy sources in Ecuador case study province of Manabi. *Int. J. Soc. Sci. Humanit.* **2017**, *1*, 29–42. [[CrossRef](#)]
44. Pérez-Denicia, E.; Fernández-Luqueño, F.; Vilariño-Ayala, D.; Montaña-Zetina, L.M.; Maldonado-López, L.A. Renewable energy sources for electricity generation in Mexico: A review. *Renew. Sustain. Energy Rev.* **2017**, *78*, 597–613. [[CrossRef](#)]
45. Lino, F.A.M.; Ismail, K.A.R. Evaluation of the treatment of municipal solid waste as renewable energy resource in Campinas, Brazil. *Sustain. Energy Technol. Assess.* **2018**, *29*, 19–25. [[CrossRef](#)]
46. Bugaje, I.M. Renewable energy for sustainable development in Africa: A review. *Renew. Sustain. Energy Rev.* **2006**, *10*, 603–612. [[CrossRef](#)]
47. Cloutier, M.; Rowley, P. The feasibility of renewable energy sources for pumping clean water in sub-Saharan Africa: A case study for Central Nigeria. *Renew. Energy* **2011**, *36*, 2220–2226. [[CrossRef](#)]
48. Zawilska, E.; Brooks, M.J. An assessment of the solar resource for Durban, South Africa. *Renew. Energy* **2011**, *36*, 3433–3438. [[CrossRef](#)]
49. Gumbo, T. Scaling up sustainable renewable energy generation from municipal solid waste in the African continent: Lessons from EThekweni, South Africa. *Consilience* **2014**, *12*, 46–62.
50. Akuru, U.B.; Onukwube, I.E.; Okoro, O.I.; Obe, E.S. Towards 100% renewable energy in Nigeria. *Renew. Sustain. Energy Rev.* **2017**, *71*, 943–953. [[CrossRef](#)]
51. Bouhal, T.; Agrouaz, Y.; Kousksou, T.; Allouhi, A.; El Rhafiki, T.; Jamil, A.; Bakkas, M. Technical feasibility of a sustainable Concentrated Solar Power in Morocco through an energy analysis. *Renew. Sustain. Energy Rev.* **2018**, *81*, 1087–1095. [[CrossRef](#)]
52. Jebaraj, S.; Iniyan, S. Renewable energy programmes in India. *Int. J. Glob. Energy Issues* **2006**, *26*, 232–257. [[CrossRef](#)]



53. Bilgen, S.; Keleş, S.; Kaygusuz, A.; Sarı, A.; Kaygusuz, K. Global warming and renewable energy sources for sustainable development: A case study in Turkey. *Renew. Sustain. Energy Rev.* **2008**, *12*, 372–396. [\[CrossRef\]](#)
54. Cheng, H.; Hu, Y. Municipal solid waste (MSW) as a renewable source of energy: Current and future practices in China. *Bioresour. Technol.* **2010**, *101*, 3816–3824. [\[CrossRef\]](#)
55. Farooq, M.K.; Kumar, S. An assessment of renewable energy potential for electricity generation in Pakistan. *Renew. Sustain. Energy Rev.* **2013**, *20*, 240–254. [\[CrossRef\]](#)
56. Schroeder, P.M.; Chapman, R.B. Renewable energy leapfrogging in China's urban development? Current status and outlook. *Sustain. Cities Soc.* **2014**, *11*, 31–39. [\[CrossRef\]](#)
57. Madakam, S.; Ramaswamy, R. Sustainable smart city: Masdar (UAE) (A city: Ecologically balanced). *Indian J. Sci. Technol.* **2016**, *9*, 1–8. [\[CrossRef\]](#)
58. Noorollahi, Y.; Itoi, R.; Yousefi, H.; Mohammadi, M.; Farhadi, A. Modeling for diversifying electricity supply by maximizing renewable energy use in Ebino city southern Japan. *Sustain. Cities Soc.* **2017**, *34*, 371–384. [\[CrossRef\]](#)
59. Yuan, X.C.; Lyu, Y.J.; Wang, B.; Liu, Q.H.; Wu, Q. China's energy transition strategy at the city level: The role of renewable energy. *J. Clean. Prod.* **2018**, *205*, 980–986. [\[CrossRef\]](#)
60. Awan, A.B. Performance analysis and optimization of a hybrid renewable energy system for sustainable NEOM city in Saudi Arabia. *J. Renew. Sustain. Energy* **2019**, *11*, 025905. [\[CrossRef\]](#)
61. Fraser, T. Japan's resilient, renewable cities: How socioeconomics and local policy drive Japan's renewable energy transition. *Environ. Politics* **2019**, 500–523. [\[CrossRef\]](#)
62. Meng, N.; Xu, Y.; Huang, G. A stochastic multi-objective optimization model for renewable energy structure adjustment management—A case study for the city of Dalian, China. *Ecol. Indic.* **2019**, *97*, 476–485. [\[CrossRef\]](#)
63. Mithraratne, N. Roof-top wind turbines for microgeneration in urban houses in New Zealand. *Energy Build.* **2009**, *41*, 1013–1018. [\[CrossRef\]](#)
64. Martin, N.J.; Rice, J.L. Developing renewable energy supply in Queensland, Australia: A study of the barriers, targets, policies and actions. *Renew. Energy* **2012**, *44*, 119–127. [\[CrossRef\]](#)
65. White, L.V.; Lloyd, B.; Wakes, S.J. Are Feed-in Tariffs suitable for promoting solar PV in New Zealand cities? *Energy Policy* **2013**, *60*, 167–178. [\[CrossRef\]](#)
66. Dowling, R.; McGuirk, P.; Bulkeley, H. Retrofitting cities: Local governance in Sydney, Australia. *Cities* **2014**, *38*, 18–24. [\[CrossRef\]](#)
67. Imteaz, M.A.; Ahsan, A. Solar panels: Real efficiencies, potential productions and payback periods for major Australian cities. *Sustain. Energy Technol. Assess.* **2018**, *25*, 119–125. [\[CrossRef\]](#)
68. Li, H.X.; Edwards, D.J.; Hosseini, M.R.; Costin, G.P. A review on renewable energy transition in Australia: An updated depiction. *J. Clean. Prod.* **2020**, *242*, 118475. [\[CrossRef\]](#)
69. Skiba, M.; Mrówczyńska, M.; Bazan-Krzywoszańska, A. Modeling the economic dependence between town development policy and increasing energy effectiveness with neural networks. Case study: The town of Zielona Góra. *Appl. Energy* **2017**, *188*, 356–366. [\[CrossRef\]](#)
70. Stoglehner, G.; Niemetz, N.; Kettl, K.H. Spatial dimensions of sustainable energy systems: New visions for integrated spatial and energy planning. *EnergySustain. Soc.* **2011**, *1*, 1–9. [\[CrossRef\]](#)
71. Stoglehner, G.; Neugebauer, G.; Erker, S.; Narodslawsky, M. *Integrated Spatial and Energy Planning: Supporting Climate Protection and the Energy Turn with Means of Spatial Planning*; Springer: Berlin/Heidelberg, Germany, 2016.
72. De Pascali, P.; Bagaini, A. Energy Transition and Urban Planning for Local Development. A Critical Review of the Evolution of Integrated Spatial and Energy Planning. *Energies* **2019**, *12*, 35. [\[CrossRef\]](#)
73. Asarpota, K.; Nadin, V. Energy Strategies, the Urban Dimension, and Spatial Planning. *Energies* **2020**, *13*, 3642. [\[CrossRef\]](#)
74. Adil, A.M.; Ko, Y. Socio-technical evolution of Decentralized Energy Systems: A critical review and implications for urban planning and policy. *Renew. Sustain. Energy Rev.* **2016**, *57*, 1025–1037. [\[CrossRef\]](#)
75. Ziembicki, P.; Klimczak, M.; Bernasiński, J. Optimization of municipal energy systems with the use of an intelligent analytical system. *Civil Environ. Eng. Rep.* **2018**, *28*, 132–144. [\[CrossRef\]](#)
76. Neves, D.; Baptista, P.; Simoes, M.; Silva, C.A.; Figueira, J.R. Designing a municipal sustainable energy strategy using multi-criteria decision analysis. *J. Clean. Prod.* **2018**, *176*, 251–260. [\[CrossRef\]](#)
77. Ceglia, F.; Esposito, P.; Marrasso, E.; Sasso, M. From smart energy community to smart energy municipalities: Literature review, agendas and pathways. *J. Clean. Prod.* **2020**, *254*, 120118. [\[CrossRef\]](#)

78. Young, J.; Brans, M. Fostering a local energy transition in a post-socialist policy setting. *Environ. Innov. Soc. Transit.* **2020**, *36*, 221–235.
79. Neofytou, H.; Nikas, A.; Doukas, H. Sustainable energy transition readiness: A multicriteria assessment index. *Renew. Sustain. Energy Rev.* **2020**, *131*, 109988. [CrossRef]
80. Chodkowska-Miszczuk, J. *Przedsiębiorstwa Biogazowe w Rozwoju Lokalnym w Świetle Koncepcji Zakorzenienia*; Wydawnictwo Uniwersytetu Mikołaja Kopernika: Toruń, Poland, 2019.
81. Delponte, I.; Schenone, C. RES Implementation in Urban Areas: An Updated Overview. *Sustainability* **2020**, *12*, 382. [CrossRef]
82. Chodkowska-Miszczuk, J. Small-Scale Renewable Energy Systems in the Development of Distributed Generation in Poland. *Morav. Geogr. Rep.* **2014**, *22*, 34–43. [CrossRef]
83. Sanchez-Miralles, A.; Calvillo, C.; Martín, F.; Villar, J. Use of Renewable Energy Systems in Smart Cities. *Green Energy Technol.* **2014**, *2*, 341–370.
84. *Ustawa o Odnawialnych Źródła Energii Z*; 20 lutego 2015 r., Dz. U. 2015 poz. 478 z późn. Warszawa, Poland, 2015.
85. Rejestr Wytwórców Energii w Małej Instalacji (10.09.2020), Urząd Regulacji Energetyki. Available online: <https://bip.ure.gov.pl/bip/rejestry-i-bazy/wytworcy-energii-w-malej-instalacji.html> (accessed on 15 September 2020).
86. Makowska, M. *Analiza Danych Zastanych. Przewodnik dla Studentów*; Scholar: Warszawa, Poland, 2012.
87. Strategia na Rzecz Odpowiedzialnego Rozwoju do Roku 2020 (z Perspektywą do 2030 r.). Available online: <https://www.mii.gov.pl/media/48672/SOR.pdf> (accessed on 15 September 2020).
88. Strategia Rozwoju Miasta Kielce na Lata 2007–2020. Available online: <http://www.um.kielce.pl/gfx/kielce2/userfiles/files/pliki/strategia-rozwoju-miasta-kielce-aktualizacja-15092016.pdf> (accessed on 12 September 2020).
89. Strategia Rozwoju Miasta Sosnowca do 2020 r. Available online: [http://www.sosnowiec.pl/\\_upload/strategia2020.pdf](http://www.sosnowiec.pl/_upload/strategia2020.pdf) (accessed on 12 September 2020).
90. Strategia Rozwoju Miasta Radomia na Lata 2008–2020. Available online: [http://www.radom.pl/data/other/strategia\\_rozwoju\\_miasta\\_radomia\\_na\\_lata.pdf](http://www.radom.pl/data/other/strategia_rozwoju_miasta_radomia_na_lata.pdf) (accessed on 12 September 2020).
91. Strategia Rozwoju Miasta Białegostoku. Available online: [https://www.bialystok.pl/pl/dla\\_biznesu/rozwoj\\_miasta/](https://www.bialystok.pl/pl/dla_biznesu/rozwoj_miasta/) (accessed on 12 September 2020).
92. Szczecin dla Ciebie Strategia Rozwoju Szczecina 2025. Available online: [http://bip.um.szczecin.pl/chapter\\_11124.asp?soid=8ED6AD35235F4C07B05B8D5F81CF4090](http://bip.um.szczecin.pl/chapter_11124.asp?soid=8ED6AD35235F4C07B05B8D5F81CF4090) (accessed on 12 September 2020).
93. Strategia zintegrowanego rozwoju Łodzi 2020+. Available online: <https://uml.lodz.pl/dla-mieszkanow/o-miescie/strategia-lodzi-i-planowanie/strategia-rozwoju-lodzi/> (accessed on 12 September 2020).
94. Strategia rozwoju Miasta Lublin. Available online: [https://bip.lublin.eu/gfx/bip/userfiles/\\_public/import/urząd-miasta-lublin/ogloszenia/konsultacje-spoeczne/2013/konsultacje-spoeczne-z-mieszki/74685\\_strategia\\_rozwoju\\_lublina\\_na\\_lata\\_2013\\_2020.diagnoza\\_sta.pdf](https://bip.lublin.eu/gfx/bip/userfiles/_public/import/urząd-miasta-lublin/ogloszenia/konsultacje-spoeczne/2013/konsultacje-spoeczne-z-mieszki/74685_strategia_rozwoju_lublina_na_lata_2013_2020.diagnoza_sta.pdf) (accessed on 12 September 2020).
95. Strategia Zintegrowanego i Zrównoważonego Rozwoju Miasta Gliwice do Roku 2022. 2014. Available online: [https://bip.gliwice.eu/pub/html/um/files/2014-03-20\\_Strategia\\_uchwalona%282%29.pdf](https://bip.gliwice.eu/pub/html/um/files/2014-03-20_Strategia_uchwalona%282%29.pdf) (accessed on 12 September 2020).
96. Gdańsk 2030 Plus Strategia Rozwoju Miasta. Available online: <https://gdansk.xgcm.pl/s1/d/20150158301/1.pdf> (accessed on 12 September 2020).
97. Strategia Rozwoju Miasta “Katowice 2030”. Available online: <https://bip.katowice.eu/UrządMiasta/ZamierzeniaProgramy/dokument.aspx?idr=96518&menu=633> (accessed on 12 September 2020).
98. Strategia Rozwoju Miasta Częstochowa 2030+. Available online: <http://www.czestochowa.pl/page/4859, strategia-rozwoju-miasta-2030-+-,html> (accessed on 12 September 2020).
99. Strategia Rozwoju Rzeszowa do 2025. Available online: <https://bip.erzeszow.pl/> (accessed on 12 September 2020).
100. Strategia Rozwoju Miasta Poznania 2020+. Available online: <https://bip.poznan.pl/bip/strategia-rozwoju-miasta-poznania-2020,doc,42/strategia-rozwoju-miasta-poznania-2020,80837.html> (accessed on 12 September 2020).
101. Strategia Rozwoju Miasta Gdyni 2030. Available online: [http://2030.gdynia.pl/cms/fck/uploaded/strategia%20rozwoju%20miasta%20gdyni%202030\\_folder.pdf](http://2030.gdynia.pl/cms/fck/uploaded/strategia%20rozwoju%20miasta%20gdyni%202030_folder.pdf) (accessed on 12 September 2020).

102. Strategia Rozwoju Krakowa. Tu chcę żyć. Kraków 2030. Available online: [https://www.bip.krakow.pl/?dok\\_id=167&sub\\_dok\\_id=167&sub=uchwala&query=id%3D23155%26typ%3Du](https://www.bip.krakow.pl/?dok_id=167&sub_dok_id=167&sub=uchwala&query=id%3D23155%26typ%3Du) (accessed on 12 September 2020).
103. Strategia Rozwoju Miasta Torunia do roku 2020 z uwzględnieniem perspektywy rozwoju do 2028 roku. Available online: [https://www.torun.pl/sites/default/files/pliki/1065\\_02.pdf](https://www.torun.pl/sites/default/files/pliki/1065_02.pdf) (accessed on 12 September 2020).
104. #Warszawa 2030, Strategia. Available online: <http://2030.um.warszawa.pl/wp-content/uploads/2018/06/Strategia-Warszawa2030-final.pdf> (accessed on 12 September 2020).
105. Strategia Wrocław 2030. Available online: [https://www.wroclaw.pl/rozmawia/strategia/Strategia\\_2030.pdf](https://www.wroclaw.pl/rozmawia/strategia/Strategia_2030.pdf) (accessed on 12 September 2020).
106. Zabrze Strategia Rozwoju Miasta. Available online: <https://miastozabrze.pl/miasto/dokumenty-strategiczne/strategia-rozwoju-miasta-zabrze-2030/> (accessed on 12 September 2020).
107. Bydgoszcz 2030, Strategia Rozwoju. Available online: [https://www.bydgoszcz.pl/fileadmin/%40strategia.bydgoszcz.pl/DOKUMENTY/Bydgoszcz\\_2030.\\_Strategia\\_Rozwoju.pdf](https://www.bydgoszcz.pl/fileadmin/%40strategia.bydgoszcz.pl/DOKUMENTY/Bydgoszcz_2030._Strategia_Rozwoju.pdf) (accessed on 12 September 2020).
108. Plan Gospodarki Niskoemisyjnej dla m.st. Warszawy. Available online: [http://infrastruktura.um.warszawa.pl/sites/infrastruktura.um.warszawa.pl/files/dokumenty/plan\\_gospodarki\\_niskoemisyjnej\\_dla\\_m.st.\\_warszawy.pdf](http://infrastruktura.um.warszawa.pl/sites/infrastruktura.um.warszawa.pl/files/dokumenty/plan_gospodarki_niskoemisyjnej_dla_m.st._warszawy.pdf) (accessed on 18 September 2020).
109. Plan Gospodarki Niskoemisyjnej dla Gminy Miejskiej Kraków. 2017. Available online: [https://www.bip.krakow.pl/\\_inc/rada/posiedzenia/show\\_pdfdoc.php?id=90606](https://www.bip.krakow.pl/_inc/rada/posiedzenia/show_pdfdoc.php?id=90606) (accessed on 18 September 2020).
110. Plan Gospodarki Niskoemisyjnej dla Miasta Łodzi. 2017. Available online: [https://bip.uml.lodz.pl/files/bip/public/BIP\\_SS/WGK\\_zaktplan\\_20180122.pdf](https://bip.uml.lodz.pl/files/bip/public/BIP_SS/WGK_zaktplan_20180122.pdf) (accessed on 18 September 2020).
111. Plan Gospodarki Niskoemisyjnej dla Gminy Wrocław. 2017. Available online: [https://www.wroclaw.pl/files/files/pdf-y/PGN\\_Wroclaw.pdf](https://www.wroclaw.pl/files/files/pdf-y/PGN_Wroclaw.pdf) (accessed on 18 September 2020).
112. Plan Gospodarki Niskoemisyjnej dla Miasta Poznania. 2017. Available online: <https://bip.poznan.pl/bip/uchwaly/uchwala-nr-lii-924-vii-2017-z-dnia-2017-07-11,69323/> (accessed on 18 September 2020).
113. Plan Gospodarki Niskoemisyjnej dla Miasta Gdańska. 2015. Available online: <https://gdansk.xgcm.pl/s1/d/20151164677/Plan-gospodarki-niskoemisyjnej-dla-Miasta-Gdanska.pdf> (accessed on 18 September 2020).
114. Plan Gospodarki Niskoemisyjnej dla gminy miasto Szczecin. 2020. Available online: <http://bip.um.szczecin.pl/files/42F6132C31634108BA29A4CECD84CF2E/576.pdf> (accessed on 18 September 2020).
115. Plan działań na Rzecz Zrównoważonej Energii—Plan Gospodarki Niskoemisyjnej dla Miasta Bydgoszczy na lata 2014–2020+. 2016. Available online: [https://www.czystabydgoszcz.pl/wp-content/uploads/2018/04/PGN\\_BYDGOSZCZ\\_Aktualizacja\\_2016.pdf](https://www.czystabydgoszcz.pl/wp-content/uploads/2018/04/PGN_BYDGOSZCZ_Aktualizacja_2016.pdf) (accessed on 18 September 2020).
116. Plan Gospodarki Niskoemisyjnej dla Miasta Lublin. 2020. Available online: [https://lublin.eu/gfx/lublin/userfiles/\\_public/mieszkancy/srodowisko/energia/pgn/ii\\_aktualizacja\\_pgn\\_dla\\_miasta\\_lublin\\_2020.pdf](https://lublin.eu/gfx/lublin/userfiles/_public/mieszkancy/srodowisko/energia/pgn/ii_aktualizacja_pgn_dla_miasta_lublin_2020.pdf) (accessed on 18 September 2020).
117. Plan Gospodarki Niskoemisyjnej dla Miasta Białegostoku i Gmin Choroszcz, Czarna Białostocka, Dobrzyniewo Duże, Juchnowiec Kościelny, Łapy, Supraśl, Wasilków, Zabłudów do roku 2020. 2015. Available online: [https://www.bialystok.pl/pl/dla\\_mieszkancow/ochrona\\_srodowiska/plan-gospodarki-niskoemisyjnej-dla-miasta-bialegostoku-i-gmin-choroszcz-czarna-bialostocka-dobrzyniewo-duze-juchnowiec-koscielny-lapy-suprasl-wasilkow-zabludow-do-roku-2020-1.html](https://www.bialystok.pl/pl/dla_mieszkancow/ochrona_srodowiska/plan-gospodarki-niskoemisyjnej-dla-miasta-bialegostoku-i-gmin-choroszcz-czarna-bialostocka-dobrzyniewo-duze-juchnowiec-koscielny-lapy-suprasl-wasilkow-zabludow-do-roku-2020-1.html) (accessed on 18 September 2020).
118. Plan Gospodarki Niskoemisyjnej dla Miasta Katowice. 2018. Available online: <https://bip.katowice.eu/Lists/Dokumenty/Attachments/105488/sesja%20LII-1060-18.pdf> (accessed on 18 September 2020).
119. Plan Gospodarki Niskoemisyjnej dla Gminy Miasta Gdyni na Lata 2015–2020. 2016. Available online: [https://static.um.gdynia.pl/storage/\\_old/gdynia.pl/g2/2016\\_10/113049\\_fileot.pdf](https://static.um.gdynia.pl/storage/_old/gdynia.pl/g2/2016_10/113049_fileot.pdf) (accessed on 18 September 2020).
120. Plan Gospodarki Niskoemisyjnej dla Miasta Radomia. 2015. Available online: <http://bip.radom.pl/ra/srodowisko/plany-i-programy/plan-gospodarki-niskoem/33950,Aktualizacja-planu-gospodarki-niskoemisyjnej-dla-miasta-Radomia.html> (accessed on 18 September 2020).
121. Plan Gospodarki Niskoemisyjnej dla Gminy Miasta Toruń na Lata 2015–2020. 2016. Available online: <http://bip.torun.pl/dokumenty.php?Kod=1246692> (accessed on 18 September 2020).
122. Kompleksowy Plan Gospodarki Niskoemisyjnej dla Miasta Sosnowiec. 2015. Available online: [http://www.sosnowiec.pl/\\_upload/PGN%20Sosnowiec%2011.09.2015%20a.pdf](http://www.sosnowiec.pl/_upload/PGN%20Sosnowiec%2011.09.2015%20a.pdf) (accessed on 18 September 2020).

123. Plan Gospodarki Niskoemisyjnej dla Miasta Rzeszowa. 2017. Available online: <https://bip.erzeszow.pl/static/img/k02/SR/SR/Plan%20Gospodarki%20Niskoemisyjnej%20dla%20miasta%20Rzeszowa.pdf> (accessed on 18 September 2020).
124. Plan Gospodarki Niskoemisyjnej dla Miasta Kielce. 2018. Available online: [http://www.um.kielce.pl/gfx/kielce2/userfiles/files/gospodarka-niskoemisyjna/plan\\_gosp\\_niskoem\\_2018.pdf](http://www.um.kielce.pl/gfx/kielce2/userfiles/files/gospodarka-niskoemisyjna/plan_gosp_niskoem_2018.pdf) (accessed on 18 September 2020).
125. Plan Gospodarki Niskoemisyjnej dla Miasta Gliwice. 2019. Available online: [https://bip.gliwice.eu/prawo\\_lokalne/uchwaly\\_rady\\_miasta,12840,1](https://bip.gliwice.eu/prawo_lokalne/uchwaly_rady_miasta,12840,1) (accessed on 18 September 2020).
126. Plan Gospodarki Niskoemisyjnej dla Miasta Zabrze. 2016. Available online: <https://miastozabrze.pl/dla-mieszkanow/5457-2/plany-i-programy/plan-gospodarki-niskoemisyjnej-dla-miasta-zabrze/> (accessed on 18 September 2020).
127. Babbie, E. *Badania Społeczne w Praktyce*; Wydawnictwo Naukowe PWN: Warszawa, Poland, 2007.
128. Angrosino, M. *Badania Etnograficzne i Obserwacyjne*; Wydawnictwo Naukowe PWN: Warszawa, Poland, 2010.
129. Likert, R. A Technique for the Measurement of Attitudes. *Arch. Psychol.* **1932**, *140*, 5–55.
130. Krok, E. Budowa kwestionariusza ankietowego a wyniki badań. *Studia Inform. Pomerania* **2015**, *37*, 55–73.
131. Lisiecka, K.; Kostka-Bochenek, A. Case study research jako metoda badań naukowych. *Przegląd Organ.* **2009**, *10*, 5–23. [CrossRef]
132. Nowicki, M. *Nadchodzi era Słońca*; Wydawnictwo Naukowe PWN: Warszawa, Poland, 2012.
133. Urbaniec, K.; Mikulić, H.; Rosen, M.A.; Duić, N. A holistic approach to sustainable development of energy, water and environment systems. *J. Clean. Prod.* **2017**, *155*, 1–11. [CrossRef]
134. Łucki, Z.; Misiak, W. *Energetyka a Społeczeństwo. Aspekty socjologiczne*; Wydawnictwo Naukowe PWN: Warszawa, Poland, 2010.
135. Szymańska, D.; Korolko, M.; Chodkowska-Miszczuk, J.; Lewandowska, A. *Biogospodarka w Miastach*; Wydawnictwo Naukowe Uniwersytetu Mikołaja Kopernika: Toruń, Poland, 2017.
136. DSRK, 2013, Polska Długookresowa Strategia Rozwoju Kraju. Trzecia fala Nowoczesności. Available online: [http://kigeit.org.pl/FTP/PRCIP/Literatura/002\\_Strategia\\_DSRK\\_PL2030\\_RM.pdf](http://kigeit.org.pl/FTP/PRCIP/Literatura/002_Strategia_DSRK_PL2030_RM.pdf) (accessed on 17 September 2020).
137. Warszawa w Kierunku Smart City. Available online: <https://content.knightfrank.com/research/1500/documents/pl/warszawa-w-kierunku-smart-city-april-2018-5463.pdf> (accessed on 17 September 2020).
138. Strategia SMART\_KOM, Czyli Mapa Drogowa dla Inteligentnych Rozwiązań w Krakowskim Obszarze Metropolitalnym. Available online: [http://www.kpt.krakow.pl/wp-content/uploads/2015/03/raport\\_smart\\_kom\\_sklad\\_kor10\\_aktywny.pdf](http://www.kpt.krakow.pl/wp-content/uploads/2015/03/raport_smart_kom_sklad_kor10_aktywny.pdf) (accessed on 10 September 2020).
139. Smart City Wrocław. Available online: <https://www.wroclaw.pl/smartcity/> (accessed on 10 September 2020).
140. Smart City Poznań. Available online: <https://www.poznan.pl/mim/smartcity/> (accessed on 11 September 2020).
141. Rekomendacje do Strategii Rozwoju Miasta Kielce 2030+. W kierunku Smart City. Available online: [http://www.um.kielce.pl/gfx/kielce2/userfiles/files/strategia/rekomendacje\\_kielce.pdf](http://www.um.kielce.pl/gfx/kielce2/userfiles/files/strategia/rekomendacje_kielce.pdf) (accessed on 12 September 2020).
142. Chwieduk, D. Solar energy use for thermal application in Poland. *Pol. J. Environ. Stud.* **2010**, *19*, 473–477.
143. Zeibote, Z.; Volkova, T.; Todorov, K. The impact of globalization on regional development and competitiveness: Cases of selected regions. *Insights Reg. Dev.* **2019**, *1*, 33–47. [CrossRef]
144. Al-Badi, A.H.; Ahshan, R.; Hosseinzadeh, N.; Ghorbani, R.; Hossain, E. Survey of smart grid concepts and technological demonstrations worldwide emphasizing on the Oman perspective. *Appl. Syst. Innov.* **2020**, *3*, 5. [CrossRef]
145. Local Data Bank Statistical Poland. Available online: <https://bdl.stat.gov.pl/BDL/dane/podgrup/tablica> (accessed on 5 October 2020).
146. Członkowie Zwyczajni Stowarzyszenia Gmin Polska Sieć “Energie Cités”. Available online: <http://www.pnec.org.pl/pl/stowarzyszenie/czlonkowie-zwyczajni> (accessed on 5 October 2020).
147. Które miasta dołączyły do grona zwycięzców konkursu Eco-Miasto? Available online: <https://www.eco-miasto.pl/kto-re-miasta-dolaczyly-do-grona-zwyciezcow-konkursu-eco-miasto> (accessed on 5 October 2020).
148. Nugraha, A.R.; Subekti, P.; Romli, R.; Novianti, E. Public services optimizing through the communication and information technology application of local governments as an effort to form environmentally friendly smart city branding. *J. Phys. Conf. Ser.* **2019**, *1363*, 012055. [CrossRef]



149. Yigitcanlar, T.; Kamruzzaman, M.; Foth, M.; Sabatini-Marques, J.; da Costa, E.; Ioppolo, G. Can cities become smart without being sustainable? A systematic review of the literature. *Sustain. Cities Soc.* **2019**, *45*, 348–365. [CrossRef]
150. Kammen, D.M.; Sunter, D.A. City-integrated renewable energy for urban sustainability. *Science* **2016**, *352*, 922–928. [CrossRef]
151. Ortega, J.L.G.; Pérez, E.M. Spanish renewable energy: Successes and untapped potential. In *Renewable Energy Policy and Politics: A Handbook for Decision-Making*; Earthscan: London, UK, 2006; pp. 215–227.
152. Ajayi, O.O.; Ajanaku, K.O. Nigeria's energy challenge and power development: The way forward. *Energy Environ.* **2009**, *20*, 411–413. [CrossRef]
153. Castellanos, S.; Sunter, D.A.; Kammen, D.M. Rooftop solar photovoltaic potential in cities: How scalable are assessment approaches? *Env. Res. Lett.* **2017**, *12*, 125005. [CrossRef]
154. Kusch-Brandt, S. Underutilised Resources in Urban Environments. *Resources* **2020**, *9*, 38.
155. Sait, M.A.; Chigbu, U.E.; Hamiduddin, I.; de Vries, W.T. Renewable energy as an underutilised resource in cities: Germany's 'Energiewende' and lessons for post-brexit cities in the United Kingdom. *Resources* **2019**, *8*, 7. [CrossRef]
156. Szymańska, D.; Lewandowska, A. Biogas power plants in Poland—structure, capacity, and spatial distribution. *Sustainability* **2015**, *7*, 16801–16819. [CrossRef]
157. Jurasz, J.K.; Dąbek, P.B.; Campana, P.E. Can a city reach energy self-sufficiency by means of rooftop photovoltaics? Case study from Poland. *J. Clean. Prod.* **2020**, *245*, 118813. [CrossRef]
158. Moss, T.; Becker, S.; Naumann, M. Whose energy transition is it, anyway? Organisation and ownership of the Energiewende in villages, cities and regions. *Local Environ.* **2015**, *20*, 1547–1563.
159. Paul, F.C. Deep entanglements: History, space and (energy) struggle in the German Energiewende. *Geoforum* **2018**, *91*, 1–9. [CrossRef]
160. Abrao, R.R.; Paschoareli, D.; Silva, A.A.; Lourenco, M. Economic viability of installations of photovoltaic microgeneration in residencies of a smart city. In Proceedings of the 2017 IEEE 6th International Conference on Renewable Energy Research and Applications (ICRERA), San Diego, CA, USA, 5–8 November 2017; pp. 785–787.
161. IRENA. *Renewable Energy in Cities*; International Renewable Energy Agency (IRENA): Abu Dhabi, The United Arab Emirates, 2016. Available online: [www.irena.org](http://www.irena.org) (accessed on 17 October 2020).
162. RENRenewables. *2019 Global Status Report*; REN21 Secretariat: Paris, France, 2019; Available online: <http://www.ren21.net/gsr-2019/> (accessed on 17 October 2020).

**Publisher's Note:** MDPI stays neutral with regard to jurisdictional claims in published maps and institutional affiliations.



© 2020 by the authors. Licensee MDPI, Basel, Switzerland. This article is an open access article distributed under the terms and conditions of the Creative Commons Attribution (CC BY) license (<http://creativecommons.org/licenses/by/4.0/>).