

MDPI

Article

# Does Environmental Interpretation Impact Public Ecological Flow Experience and Responsible Behavior? A Case Study of Potatso National Park, China

Tiantian Tang 1, Minyan Zhao 2,\*, Dan Wang 3,\*, Xiangyu Chen 4, Wuqiang Chen 5, Chunwen Xie 6 and Yan Ding 6

- College of Biodiversity Conservation, Southwest Forestry University, Kunming 650224, China
- <sup>2</sup> Institute of Tibetan Plateau Research, Chinese Academy of Sciences, Beijing 100101, China
- School of International Chinese Language Education, Yunnan University, Kunming 650091, China
- School of Earth and Environmental Sciences, The University of Queensland, Brisbane, QLD 4072, Australia
- School of Economics and Management, Yunnan Forestry Technological College, Kunming 650224, China
- School of Geography and Ecotourism, Southwest Forestry University, Kunming 650224, China
- \* Correspondence: zhaominyan@itpcas.ac.cn (M.Z.); wangdan\_1026@126.com (D.W.); Tel.: +86-010-84097121 (M.Z.); +86-13529012004 (D.W.)

Abstract: Being responsible for ensuring nature preservation, environmental interpretation raises people's awareness of nature preservation as a form of public service, and enhance their environmentally responsible behavior. Based on the flow theory, this study proposes a conceptual model of environmental interpretation impacts on visit motivation, ecological experience, environmental attitudes, and environmental behaviors. Selecting the users (visitors) of environmental interpretation at Potatso National Park in Shangri-La, Yunnan Province, China, we obtained 568 valid questionnaires and used Amos software to analyze a structural equation model to verify the model. The results indicate that the environmental interpretation plays a significant role in enriching the public's ecological experience, which is an intermediary variable in which visiting motivation influences environmental attitudes and guides environmentally responsible behavior. The research suggests that national parks should strengthen the environmental interpretation facilities experiential and available, and adjust the configuration of the existing interpretation media in the three-dimensional structure of theme, space, and time, considering the motivation of the public visits, enriching ecological experience, and inspiring service details.

**Keywords:** ecological flow experience; environmental interpretation; recreational preferences; recreational motivations; environmental education; environmentally responsible behavior; national park; Potatso



ijerph19159630

check for

updates

Citation: Tang, T.; Zhao, M.;

Ding, Y. Does Environmental

Interpretation Impact Public

Ecological Flow Experience and

9630. https://doi.org/10.3390/

Responsible Behavior? A Case Study of Potatso National Park, China. *Int.* 

J. Environ. Res. Public Health 2022, 19,

Wang, D.; Chen, X.; Chen, W.; Xie, C.;

Received: 20 June 2022 Accepted: 3 August 2022 Published: 5 August 2022

**Publisher's Note:** MDPI stays neutral with regard to jurisdictional claims in published maps and institutional affiliations.



Copyright: © 2022 by the authors. Licensee MDPI, Basel, Switzerland. This article is an open access article distributed under the terms and conditions of the Creative Commons Attribution (CC BY) license (https://creativecommons.org/licenses/by/4.0/).

# 1. Introduction

As an important part of China's new system of natural protected areas, national parks have a social function to provide education about nature and an ecological experience. The ultimate goal of national parks is to promote nature preservation in protected areas. It is also importance to guide the public in responsible behavior and participation in nature preservation. National parks, as the main body in China's natural protected areas system, would provide environmental interpretation services and activities to improve education and recreation function. Further clarifying the key points of the interaction among visit motivation, ecological experience, and environmental behaviors will provide a scientific basis for improving the nature preservation of national parks and the national well-being.

Environmental interpretation is a new comprehensive product in the field of international experience and local exploration; it is a way to communicate information between the supply side (national parks) and the demand side (the public). Free Tilden (1957) defined the environmental interpretation as an education activity that aims to bring meaning and relationship through use of original objectives, by firsthand experience with the resource or

by illustrative media, rather than simply to communicate factual information [1]. Disseminating natural and humanistic knowledge to the public through both non-personnel and personnel media provides ecological flow experience to guide the public in acting responsibly [2]. The establishment of environmental interpretation occurred late in China, so the arrangement of facilities and services has not been sufficiently scientific, experiential, and participatory. The reason for this lies in the fact that more attention was paid to the external form rather than to the content. Most facilities are for display rather than for education and lack key technology for the management of public behavior [3]. As an important protected area, the development of environmental interpretation in national parks has become the focus of public participation in parks' management and protection [4]. At present, the role of the public is actively changing from sightseers to participants, and as an auxiliary tool in this process, the status and role of environmental interpretation are extremely important [5]. However, most research on China's environmental interpretation within national parks has focused on building an evaluation index system and studying public satisfaction, while most studies on ecological experience and responsible public behavior are simply qualitative descriptions, with little quantitative analysis. Published research discussing the relationship between and mechanisms of public ecological experience and environmentally responsible behavior is scarce, so there is a strong need to strengthen research in this area to provide a valuable reference for national park planning and policy making.

# 2. Research Review and Model Construction

# 2.1. Flow Theory

The American psychologist Csikszentmihalyi developed the concept of "flow", which refers to the subjective experience of public action based on intrinsic motivation, which appears as high enjoyment, positivity, and all-out effort. The experience of flow can improve the quality of participation [6] and make public behavior more meaningful [7–9]. The theory of flow has been widely used in "experiential" industries [10], extending to education flow [11], and group flow [12]. Novak has suggested nine factors that create a positive result and cause flow: skill, control, challenge, arousal, telepresence, time distortion and exploratory behavior, focused attention, involvement, and interactivity [13]. Hamilton points out that the first five (external) factors that Novak suggests create flow, while the final four (internal) factors can be seen to represent the experience of flow [14]. Chinese experts have divided these factors into three categories: condition, experience, and result factors [10]. Many studies have shown that the condition of the flow is related to positive results [11,12,15], and products designed based on the theory of flow can create a better user experience and yield the best educational guidance effect [16,17].

This study uses the flow theory to explore the ecological flow experience that is created when external factors for flow are available and is further promoted by the media, which finally yields a positive result (see Figure 1). The public's visit motivation corresponds to the external factors, the media refers to environmental interpretation, and the flow experience is produced by the internal factors resulting from the combined action of attitude and behavior. This flow experience promotes the generation of public ecological engagement and a positive environmental attitude, thus guiding the public in engaging in responsible behavior.

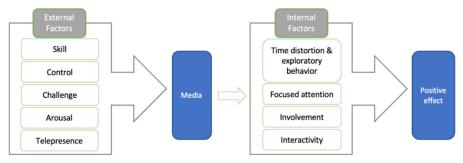


Figure 1. Flow theory.

# 2.2. Hypothesis

As an external factor, environmental interpretation is a communication activity that is frequently used as an information channel. Before visiting the park, the public can get information about various elements of the national park, including natural geographical features (e.g., highland ecosystem) and human geographical features (e.g., nationality, culture, religion). Visitors may tend to be passive in their actual visit [18], so environmental interpretation can play an important role in creating information exchange with visitors and arousing their interest. Important measures of an ecological flow experience include enjoying the beautiful scenery, satisfying one's curiosity, and gaining new knowledge. After visiting a national park, ecological experiences can lead the public to pay attention to environmental issues, support public reflection on these issues, and eventually lead to responsible behaviors [19]. Studies on flow consider different factors, and the interaction between an ecological experience guided by environmental interpretation and responsible behavior is weak. Studies on the interaction of the public's national park visit motivation and responsible behavior remain limited, so further studies are needed to test the validity and necessity of incorporating environmental interpretation in national parks.

Based on the theory of flow, this paper explores ecological experience and outlines the hypotheses developed in the following sections.

# 2.2.1. Visit Motivation Enhances the Validity of Environmental Interpretation

Motivation is the factor that prompts the public to visit a place. Based on Dann's push–pull theory, the wish to visit is an internal driving factor (push), while the destination is an external attraction (pull), and the interaction between the two forms the push-pull motivation [20]. Evasion and pursuit are another two motivating factors [21]. There are seven types of socio-psychological push motivation, including escaping from a mundane environment, self-discovery and self-evaluation, relaxation, prestige, return, enhancing parental relationships, and enhancing one's social network. In addition to these, pull motivations can be driven by factors like curiosity, education [22]; less pollution, noise, and pressure [23]; enjoying the peace and quiet [24]; and spiritual and regional needs [25]. Scholars have suggested that emotional communication [5], personal hobbies and networking, being close to nature and relaxing [26], and gaining friendship and knowledge [27] are the main reasons for the public to travel. Additional sources of motivations can be focused on spiritual and cultural aspects, adventure, leisure [28], literature [29], film [30] and the arts [31], while a child's education is often the most important motivation in parent–child tourism.

Summarizing the previous literature and using the extended model of flow theory, the internal will to visit motivates the public to take part in environmental interpretation, which satisfies their curiosity and provides new knowledge. Willingness to participate and frequency of interaction therefore increase. Enjoyment includes a sense of freshness or accomplishment, and when one's expectations are achieved or surpassed, the experience of flow occurs. Deep involvement promotes ecological experiences that lead to a change in perception and positive outcomes. Accordingly, we developed Hypothesis 1 and 2:

**Hypothesis 1 (H1).** *Visit motivation will have a positive effect on ecological flow experience.* 

**Hypothesis 2 (H2).** *Visit motivation will have a positive effect on responsible behavior.* 

#### 2.2.2. Environmental Interpretation Promotes the Ecological Flow Experience

The ecological experience is an important component that could further influence memory, including nature knowledge, local culture, entertainment, and relaxation [32,33]. There is already agreement on the importance of connecting resources and the public's psychological experience, and environmental interpretation is trying to connect the two in different ways, which is an important way for the public to enhance cognition, enrich their ecological experience, and improve satisfaction. A satisfactory ecological experience greatly

enhances public perception [27], and public perception directly influences responsible behavior. Higher satisfaction, perception, and participation could promote a public sense of environmental protection and lead to responsible behavior [28]. Environmental interpretation is used to deepen the public's perception and appreciation of natural and socio-cultural resources, as well as improving their experience and influencing their thinking and behavior [29,30]. Environmental interpretation can be regarded as the core of leisure system planning, as it enriches the ecological experience [31], promotes a stable ecological ethical concept, and influences behavior [34]. Based on this idea, Hypothesis 3 is proposed:

**Hypothesis 3 (H3).** *Ecological flow experience will have a positive influence on responsible behavior.* 

# 2.2.3. Ecological Flow Experience Improves Environmental Attitude

Environmental attitude is a psychological concept [35] that reflects an individual's concern for the environment, dependence on terrestrial resources, and humanity's behavior and power to transform the environment [36]. Effective environmental interpretation adds an emotional component to interpretation, making it possible for the public to be satisfied with the landscape learning experience and building an emotional connection with the landscape, which leads to local attachment and a desire to ensure environmental protection [37,38], thus raising awareness of resource conservation [39]. This educational function improves the public's thinking and the quality of ecological experience, as well as effectively leading and managing public behavior [40,41]. Based on these ideas, Hypothesis 4 is proposed:

**Hypothesis 4 (H4).** *Ecological flow experience will have a positive effect on environmental attitude.* 

# 2.2.4. Environmental Attitude Promotes Responsible Behavior

According to the theory of reasoned action, attitudes can consciously influence individual behavior. After participating in an environmental interpretation activity, 79% of the public have a positive attitude change, and responsible behavior can be seen in 50% of them [42]. This suggests that focused interpretation can effectively change attitudes and intentions related to protective behavior [43]. The environmental attitude involves belief and emotion [44], which makes it a long-term psychological reaction. Environmental attitude can, to some extent, affect responsible behavior [45]. Accordingly, Hypothesis 5 is put forward:

**Hypothesis 5 (H5).** Environmental attitude will have a positive effect on responsible behavior.

# 2.2.5. Ecological Flow Experience Mediates Motivation, Attitude, and Behavior

Environmental interpretation can enrich the ecological flow experience and have a positive effect on environmental attitudes, while also decreasing adverse environmental behaviors [46,47]. The ecological flow experience is affected by environmental interpretation media, how well the interpretation content is understood, and the interaction between environmental attitude and willingness to engage in responsible behavior [3]. The interpretative content related to the environmental experience could indirectly affect the public's environmental attitude and behavioral tendency, which confirms that environmental interpretation services can promote the development of ecological experience [48–52]. Thus, two hypotheses are put forward:

**Hypothesis 6 (H6).** *Ecological flow experience will mediate the influence of visiting motivation on responsible behavior.* 

**Hypothesis 7 (H7).** *Ecological flow experience will mediate the influence of visiting motivation on environmental attitudes and guiding responsible behaviors.* 

#### 2.3. Conceptual Structure Model

Based on a review of the relevant literature and flow theory, we consider four variables—visiting motivation, ecological flow experience, environmental attitude, and responsible behavior—under the premise that environmental interpretation in a national park is in effect. Seven hypotheses were proposed, and a model for the concepts was built (see Figure 2). The solid lines in the figure indicate the five direct relationships hypothesized, and the dashed lines indicate the two hypothesized mediation relationships. Among the Hypotheses, H1 and H5 have already been confirmed, while the theoretical Hypotheses 2, 3, and 4 and mediation effect Hypotheses 6 and 7 are the focus of this study.

# 

Figure 2. Conceptual model.

Two research goals are proposed: first, to test the hypothesis that environmental interpretation can enrich public ecological flow experiences and have a positive effect on promoting environmental attitudes and responsible behaviors; second, based on questionnaire data, to use a structural equation model (SEM) to test the interaction among public visit motivation, ecological flow experience, environmental attitude, and responsible behavior.

# 3. Research Methods

# 3.1. Case Study

Potatso National Park, Shangri-La, Yunnan Province, is located at the core hinterland of the "three parallel rivers" natural world heritage site, which is the location of one of the trails for China's national park system (see Figure 3). The park covers a total area of 602.1 square kilometers, combining mountain meadows, lakes, snow-covered mountains, primeval forests, and geological relics. It features folk customs, a distinctive religious culture, biodiversity, landscape diversity, and cultural diversity as a whole, and is famous for its uniqueness, which gives the park a very high protection and display value.

There are two reasons Potatso National Park was chosen for the case study. First, the planning and building of environmental interpretation in the park started early around 2006, and the related facilities and services have been gradually implemented. Various media have been included in the park at present, and the public has praised the available service. Environmental interpretation in the park involves both personnel and non-personnel interpretation. Personnel interpretation mainly appears in the ecological science exhibition area and along the shuttle bus trail, including pictures, sand tables, freehand sketching,

video, and real-item reproductions. Non-personnel interpretation includes visitor centers, interpretive panels, narrative brochures, videos, navigation maps, and smartphone applications. The visitor center provides easy-travel brochures, which concentrates the content of other narrative brochures, including public notices, a park overview, traffic advice, information on Lake Shudu lake, Militang, Bitahai lake, recommendations for visiting in the four different seasons, and an introduction to the plants and animals in the park. All kinds of signs in the park are relatively complete, with video and audio commentary always on display, and the studio is regularly open. Second, after a preliminary investigation, Potatso National Park opened Lake Shudu to the public starting on 3 September 2017, and to enhance public experience, five new routes were built around the lake. Under this condition of limited open resources, making full use of environmental interpretation to support natural education, promote the public ecological experience, and guide responsible behavior has become the key challenge and goal of Potatso national park.

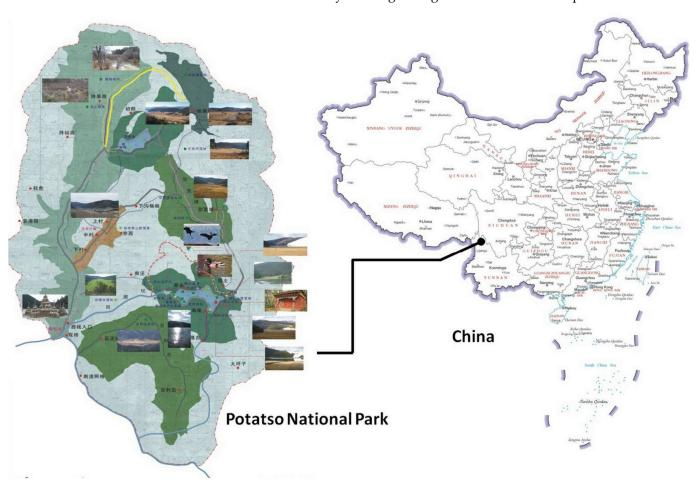


Figure 3. Geographical location of Potatso National Park.

#### 3.2. Questionnaire Design and Distribution

The questionnaire design was divided into three stages. In stage one, the test questionnaire was designed and distributed, which yielded the initial questionnaire after an initial adjustment to and deletion of some of the original questions. After different routes were investigated and visitors were interviewed, the questionnaire was then adjusted a second time. Three managers from Potatso National Park and three scholars in the field were then invited to analyze the suitability of the questions. In stage two, 100 copies of the revised questionnaire were distributed and collected in the park in a pilot study. Based on the actual feedback from the public, the content of the questionnaire was further revised and the final version of the questionnaire was established. In stage three, the four-month

questionnaire survey was launched. In addition, three scholars who specializing in environmental interpretation and park recreation were invited to revise and improve items of the questionnaires.

The questions were grouped into two parts. The first part included visit motivation, ecological flow experience, environmental attitude, and responsible behavior, with 47 questions in total. A third of the items were drawn from the existing literature (see Table 1). Other choices, especially those choices referring to environmental interpretation, were designed according to the actual conditions in the park. The second part gathered information on nine demographic characteristics: gender, age, residence, province, education, nationality, religion, career, and income. Questions on the visit characteristics were also included, including the mode of visiting, time of visit, whether the respondent has ever worked as a volunteer, how many visits have been made, and whether the respondent has visited other national parks. The questions were answered on a five-point Likert scale, ranging from 1, fully consistent, to 5, completely inconsistent.

**Table 1.** Reference list for questionnaire items.

Reference Author	Reference Choice				
ZHAO Minyan (2019) [2]	AQ12 Learn about the natural environment				
21110 Hillywr (2017) [2]	AQ15 Socialize				
LIU Chuanan (2016) [53]	AQ13 Enhance emotional communication with relatives and friends				
SONG Qiu (2008) [5]	AQ14 Work requirement				
	CQ1 More environmental interpretations are important				
	CQ6 Polluting the environment is immoral				
LIU Weifeng (2011) [54]	CQ8 Biodiversity and wildlife depend on human awareness of environmental protection				
	DQ1 I am willing to participate in environmental interpretation				
	DQ7 I will not throw trash in the park				
YU Yong (2010) [55]	CQ2 The ecological environment is vulnerable				
10 1018 (2010) [60]	CQ3 Humanity is part of the natural ecological environment				
LUO Fen (2011) [56]	CQ4 Human activities do not have much effect on the natural environment				
HONG Xueting (2018) [34]	CQ5 Animals, plants, and humans can coexist harmoniously in nature				
LI Hongjun (2018) [57]	DQ4 I will encourage others to take actions that are good for the park environment				
DONG Xin (2018) [58]	DQ10 I will not smoke in non-smoking areas of national parks				

# 3.3. Data Collection

The questionnaire was conducted with visitors of Potatso National Park via convenience sampling. Two points were set up in the park and at the shopping rest area outside the park for questionnaire collection. The respondents were sampled through a systematic sampling method that chose one out of every 20 visitors. The questionnaire was distributed to any member of the public who was willing to fill out the questionnaire; all respondents were given appropriate instructions. Completed questionnaires were collected on site. Visitors who were members of a group should not take up more than one-third of the total number of respondents. As Potatso is located in the Tibetan Plateau, where it is snowy during the other months of the year, visitors are not allowed to enter the national park from October to May. The survey lasted from June to September 2019, when visitors were allowed to enter the national park. The visiting hours for Potatso National Park are 9:00 a.m. to 4:00 p.m. The average time spent in the park varies between 1 and 3 h depending on the

route chosen. The survey period was therefore set as: 10:30–12:30 a.m. and 14:00–18:00 p.m. July and August form the peak season, during summer vacation. In total, 750 questionnaires were distributed, and 630 were actually collected. A total of 568 questionnaires were valid, with an effective response rate of 90% (see Table 2).

Table 2. Sample demographic characteristics.

Item	Category	Number	Percentage (%)	Item	Category	Number	Percentage (%)
C 1	Male	228	40.1		Student	224	39.4
Gender	Female	340	59.9		Teacher/Technician	94	16.6
	18 and below	146	25.7		Official	28	4.9
	19–30	193	34	_ Career	Public service	47	8.3
Age	31–45	172	30.3	Career	Company employee	93	16.4
	46-60	50	8.8	-	Farmer/worker	15	2.6
	More than 60	7	1.2	-	Retired	7	1.2
	Big cities	238	41.9	_	Other	60	10.6
Residence	Small and medium-sized cities	291	51.2		<3000	74	13
	Rural area	39	6.9	_	3000-5000	211	37.1
	Yunnan	64	11.3	Income	5000-10,000	146	25.7
Province	Outer Yunnan	470	82.8	_	10,000-15,000	97	17.1
	Overseas	34	5.9	_	15,000–20,000	14	2.5
Education	Junior high and below	123	21.6		>20,000	26	4.6
	Senior high/Secondary school	94	16.6	Time of travel	Winter/summer vacation	408	71.8
	Junior col- lege/Undergraduate	291	51.2		Labor Day holiday	38	6.7
	Postgraduate and above	60	10.6		National Day holiday	30	5.3
	Han	438	77.1		Spring Festival	20	3.5
Nationality	Tibetan	10	1.8		Other	72	12.7
	Other	120	21.1	Mode of travel	Alone	42	7.4
	Buddhism	102	18		With family	357	62.8
Religion	Christian	10	1.7		With colleagues	118	20.8
Kengion	Other	17	3	-	Package tour	51	9
	None	439	77.3	Ever visited	Yes	448	78.9
	The first time	506	89.1	other national parks	No	120	21.1
Number of visits	The second time	57	10	Ever worked	Yes	201	35.4
V 13143	More than twice	5	0.9	as a volunteer	No	367	64.6

# 4. Research Result and Analysis

4.1. Reliability and Validity Analysis

# 4.1.1. Reliability Analysis

As shown in Table 3, the data from the scale of how environmental interpretation in the national park promotes public experience and responsible behavior met the ideal fitting standard, and the overall fit is good, which proves that the division into four dimensions is reasonable, the design of measurement items is reasonable and effective, and the internal consistency of the scale is high. The necessary conditions for validity analysis are thus met.

<b>Table 3.</b> Overall adaptability of the sca
---

Fitness Index	c2/df	GFI	AGFI	NFI	TLI	CFI	RMSEA	SRMR
Fitting standard	≤3	≥0.90	≥0.90	≥0.90	≥0.90	≥0.90	≤0.08	≤0.05
Test model	2.245	0.908	0.886	0.85	0.897	0.91	0.05	0.051
Fitting situation	Ideal	Ideal	Fairly ideal	Fairly ideal	Fairly ideal	Ideal	Ideal	Fairly ideal

Note: goodness of fit index (GFI), adjusted goodness of fit index (AGFI), normed fit index (NFI), Tucker–Lewis index (TLI), root mean square error approximation (RMSEA), standardized root mean square residual (SRMR).

# 4.1.2. Validity Analysis

For confirmatory factor analysis (CFA) to test the four dimensions, see Table 4. All dimensions have a composite reliability (CR) between 0.6 and 0.8; when CR is larger than 0.6, the validity is believed to be high. The standard level for factor loading is >0.5; the ideal figure is >0.7, and 75% of factor loadings in the parameter list are higher than 0.7, showing good aggregation among the four dimensions. All dimensions have an average variance extracted (AVE) higher than 0.5, indicating good convergent validity. The validity for the four dimensions meets the standards for research.

Table 4. Confirmatory factor analysis of four dimensions.

Dimension	Parameter	Standard Load Coefficient	Reliability	Cronbach's Alpha	CR	AVE
Visit motivation	Curiosity of nature	0.626	0.392	0.742	0.709	0.555
visit motivation	Experience nature	0.847	0.717			
Ecological experience flow	Participatory experience	0.580	0.336	0.699	0.695	0.542
zeological experience nov	Reflective experience	0.865	0.748			
Environmental attitude	Human	0.823	0.677			
Environmental attitude	Environmental protection	0.912	0.832	0.791	0.860	0.755
Responsible	General behavior	0.776	0.602			
behavior	Specific behavior	0.768	0.590	0.819	0.747	0.596

Note: Composite reliability (CR); average variance extracted (AVE).

As shown in Table 5, the standard load coefficients for all items are between 0.5 and 0.91, showing good aggregation, so each item reflects its dimension well. It is generally considered reliable when the Cronbach's alpha is higher than 0.6, and according to the table, these are from 0.69 to 0.9 for all items, while all items have a CR from 0.7 to 0.9, indicating high reliability for the items. For five items, the AVE is greater than 0.4, which is rather low, and three are between 0.55 and 0.92, but the AVE of the second order variables is higher than 0.5 and shows a fairly good fit to the model. The validity level of each item in the judgment scale meets the research requirements.

Table 5. Parameters of item confirmatory factor analysis.

Parameter	Standard Load Coefficient	Reliability	Cronbach's Alpha	CR	AVE
Curiosity of nature			0.716	0.722	0.467
How Tibetan herdsmen make a living in the park	0.669	0.448			
Watch life scenes of Tibetan herdsmen	0.762	0.581	_		
Observe unique plateau animals and plants	0.609	0.371	_		
Experience nature			0.692	0.706	0.448

 Table 5. Cont.

Parameter	Standard Load Coefficient	Reliability	Cronbach's Alpha	CR	AVE
Enjoy mysterious highland scenery	0.713	0.508			
Experience primeval forest on plateau	0.725	0.526	_		
Feel the virgin forest without pollution	0.556	0.309			
Participatory experience			0.718	0.727	0.405
The explanatory brochure gave me an overview of Potatso (geology, flora and fauna, ecosystem, transportation, scenic spot information)	0.629	0.396			
Popular science helped me understand how the park formed and evolved, biodiversity information, traditional Tibetan cultural life, and religious ideas	0.788	0.621			
Interpreters introduced the functions and development of the national park, the concept of protection, the meaning of the name of the scenic spot and resource types, animal and plant information, fairy tales, and tour routes	0.540	0.292	_		
The explanatory board informed me about the scenic area animal and plant information, route instructions, scenic spot overview, guide protection behavior, and environmental knowledge	0.558	0.311	_		
Reflective experience			0.706	0.719	0.464
The park has beautiful scenery and precious resources	0.594	0.353			
The new knowledge satisfied my curiosity. I was impressed by the ecological environment and biological information in the park	0.783	0.613	_		
I have merged into nature, and feel the harmony between humanity and ecology	0.652	0.425			
Human			0.731	0.737	0.484
Environmental awareness promotes sustainable development	0.755	0.570			
Environmental pollution affects human development	0.644	0.415	_		
Destroying the environment is not good for human development	0.683	0.466	_		
Environmental protection			0.734	0.736	0.582
Primeval forests need to be protected	0.765	0.585			
Human awareness of environmental protection is conducive to promoting biodiversity and protecting wildlife	0.761	0.579	_		
General behavior			0.749	0.786	0.553
I am aware of people around me destroying the environment	0.676	0.457			
I encourage others to take actions that are good for the environment	0.849	0.721	_		
I am willing to promote wildlife protection to others	0.693	0.480	_		
Specific behavior			0.9	0.904	0.826
I won't throw litter in the park	0.911	0.830			

# 4.2. Theoretical Hypothesis Verification

#### 4.2.1. Model Fit Test

The structural equation model of second-order factors was established according to the theoretical model for the influence process of national park environmental interpretation on the promotion of public experience and responsible behavior. The data from the 568 valid questionnaires were imported into the model, and standardized path coefficients were calculated, as shown in Figure 4.

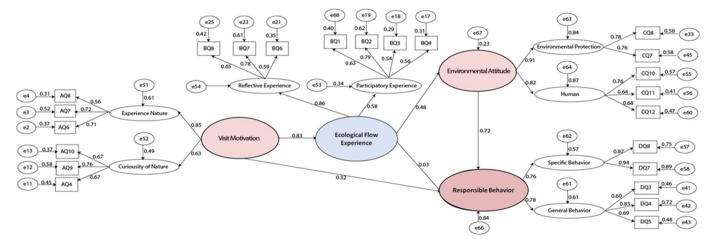


Figure 4. Final structural model.

Experience nature (standardized path coefficient 0.85) is the most significant factor for visit motivation, and curiosity about nature is the second. The stronger the motivation to experience nature, the more willing the public is to appreciate the mysterious primeval forest scenery and breathe unpolluted air, so they are thus more likely visit the park. The more curious they are about nature, the more willing they are to watch the lives of herdsmen who live in harmony with nature and observe rare animals and plants on the plateau.

Reflective experience (standardized path coefficient 0.86) is the most significant factor for ecological experience, and participatory experience is the second. The higher the efficiency of environmental interpretation, the more obvious the public's experience of the beautiful scenery, precious resources, new knowledge, and the harmony between humanity and ecology in the national park. The higher the usage of environmental interpretation, the more the public can gain related to national park geology and geomorphology, biodiversity information, Tibetan culture and religion, and other physical geographical and human geographical knowledge.

Environmental protection (standardized path coefficient 0.91) is the most significant factor for responsible behavior, and specific behavior is the second. Not littering or picking plants in national parks are the most notable examples of responsible behavior. The public has become more sensitive to actions that damage the environment, and their willingness to promote the protection of wildlife and encourage others to act responsibly has increased significantly.

As shown in Table 6, the overall fit of the final model is acceptable, as shown by the following criteria: goodness of fit index (GFI) = 0.919, adjusted goodness of fit index (AGFI) = 0.898  $\approx$  0.9, normed fit index (NFI) = 0.885  $\approx$  0.9, Tucker–Lewis index TLI = 0.921, comparative fit index (CFI) = 0.932; three of these are higher than the average requirements, showing that the model obtained is ideal and has a good degree of fit. Further demonstration should not separate the path coefficients for visit motivation, ecological experience, environmental attitude, and responsible behavior. Rather, public visit motivation should join curiosity about nature, in combination with their willingness to experience nature; public ecological experience should be formed with participatory experience combining reflective experience. Public environmental attitude should be formed with environmental

protection combining human development, and public responsible behavior should be formed with specific behavior combining general behavior.

Fitting Index	c2/df	GFI	AGFI	NFI	TLI	CFI	RMSEA	SRMR
Fitting standard	≤3	≥0.90	≥0.90	≥0.90	≥0.90	≥0.90	≤0.08	≤0.05
Test model	2.264	0.919	0.898	0.885	0.921	0.932	0.05	0.057
Fitting condition	Ideal	Ideal	Fairly ideal	Fairly ideal	Ideal	Ideal	Ideal	Fairly ideal

Note: goodness of fit index (GFI), adjusted goodness of fit index (AGFI), normed fit index (NFI), Tucker–Lewis index (TLI), root mean square error approximation (RMSEA), standardized root mean square residual (SRMR).

# 4.2.2. Direct Effect Test

The standardized path coefficients were calculated by importing the valid questionnaire data. The interactions among visit motivation, ecological flow experience, environmental attitude, and responsible behavior were tested, as shown in Table 7. Hypothesis 1, 4 and 5 were supported, while Hypothesis 2 and 3 were not.

Table 7. Second-order factor model normalization path.

Hypothesis	Estimate	SE	CR	p	Result
Hypothesis 1 (H1). Visit motivation will have a positive effect on ecological flow experience.	0.473	0.084	5.631	***	True
Hypothesis 2 (H2). Visit motivation will have a positive effect on responsible behavior.	0.256	0.362	0.153	0.147	False
<b>Hypothesis 3 (H3).</b> Ecological flow experience will have a positive influence on responsible behavior.	0.037	0.248	0.141	0.88	False
<b>Hypothesis 4 (H4).</b> Ecological flow experience will have a positive effect on environmental attitude.	0.773	0.137	5.651	***	True
<b>Hypothesis 5 (H5).</b> Environmental attitude will have a positive effect on responsible behavior.	0.635	0.081	7.818	***	True

Note: Standard error (SE), Critical ration (CR), Significance (P), p < 0.001 (\*\*\*).

Hypothesis 1 is supported: visit motivation has a significant and positive effect on ecological flow experience. The estimated path coefficient is 0.473, indicating that an increase of visiting motivation by 1 unit can directly promote the improvement of environmental interpretation of the ecological flow experience by 0.473 units.

Hypothesis 2 is not supported: the p-value is 0.147, and the estimated path coefficient is 0.256, showing that visit motivation does not have a significant impact on public responsible behavior, which means that visit motivation does not directly affect public responsible behavior.

Hypothesis 3 is not supported: the p-value is 0.88, which is greater than 0.05, and the estimated path coefficient is 0.037, showing that ecological flow experience does not have a significant impact on public responsible behavior, which means that ecological flow experience does not directly affect public responsible behavior.

Hypothesis 4 is supported: the p-value is smaller than 0.05, and the estimated path coefficient is 0.773, indicating that ecological flow experience has a significant and positive effect on public environmental attitude, and an increase of 1 unit of ecological flow experience can directly improve environmental attitude by 0.773 units.

Hypothesis 5 is supported: public environmental attitude has a significant and positive effect on responsible behavior. The estimated path coefficient is 0.635, indicating that a 1-unit increase in environmental attitude promotes an increase of 0.635 units of responsible behavior.

# 4.2.3. Mediating Effect Test

This study hypothesized two mediating effects: Hypothesis 6, ecological flow experience mediates the influence of visit motivation on responsible behavior; and Hypothesis 7, ecological flow experience mediates the influence of visit motivation on environmental attitudes and guiding responsible behaviors. The analysis verified that Hypothesis 6 is not supported, while Hypothesis 7 is supported, as shown in Table 8.

Table 8. Intermediate effect test.

	Estimate	SE	Lower	Upper	р	Result
<b>Hypothesis 6 (H6).</b> Visit motivation—ecological flow experience—responsible behavior.	0.018	0.331	-0.631	0.417	0.903	False
Hypothesis 7 (H7). Visit motivation—ecological flow experience—environmental attitude—responsible behavior.	0.232	0.074	0.137	0.442	0.000	True

Note: Standard error (SE), significance (P).

Hypothesis 6 is not supported: the *p*-value is 0.903, indicating ecological flow experience cannot be a mediating variable for the influence of visit motivation on responsible behavior. In other words, visit motivation does not influence public responsible behavior through ecological experience.

Hypothesis 7 is supported: the *p* value is 0.000, which is smaller than 0.05. The mediating effect path is valid, and the ecological flow experience is the mediating variable for the influence of visit motivation on environmental attitude and responsible behavior. This conclusion proves that, under the influence of visit motivation, environmental interpretation in the national park is necessary and indispensable to enrich the public ecological experience and stimulate the public's environmental attitude and responsible behavior. Overall, environmental interpretation enriches the public ecological flow experience, leading to changes in environmental attitude, which in turn affects the public's responsible behavior.

#### 5. Discussion and Conclusions

#### 5.1. Discussion

According to the survey, the public thinks that environmental interpretation is important, and they are willing to engage with it as a service. Managers should consider personnel and non-personnel environmental interpretation mediums. To further enrich the public ecological experience, the park should promote the effective use of APP, integrating manuals, environmental interpretation content from popular science areas, and interpretative activities, as well as condensing the theme on the structure of nature, humanity, and behavior. This would allow the deepening of the interpretative focus on how human activities affect the earth's ecological environment and sustainable development, which would promote the formation of public environmental attitudes in a multi-dimensional way within a limited time and space. Park managers should strengthen the cultivation of public ecological awareness, as well as the distinction between environmentally damaging and responsible behaviors. The research suggest that managers could promote a public platform that is regularly updated with short videos and pictures to publicize activities for science popularization and environmental education. This could include, for example, appealing wildlife scenes (e.g., staff in Potatso National Park helped a wild bear living in a primitive forest in August 2019) or interesting videos in the park. This would create positive memories and provide the public a chance to reflect and establish place attachment. Park managers should also define the spatial dimension structures of point, line, plane, and net, and refine the time dimension structures of peak and low peak periods to better oversee public visits.

#### 5.2. Limitation

Field work and a survey were carried out in Potatso National Park in this study, and the data were analyzed using structural equation modeling in AMOS software. Important results were obtained, but there are still some areas that could be further improved. First, the survey was carried out during one year, and a comprehensive survey of the public in several years may be sound to understand visitors' motivation and experience. Second, reduced space was available for visiting because Potatso National Park was in a pilot reform period and had been affected by COVID-19, and some interpretive points were closed at the time of the survey. The service scope of environmental interpretation was passively reduced, and the opportunity for ecological experience was slightly decreased. Future studies could undertake public surveys in different seasons to track the upgrading of the environmental interpretation facilities and services over a wider area, providing a valuable reference for the construction of Potatso National Park. Third, similar studies should be conducted on environmental interpretation in other national parks, and the moderating effects of different classification variables on the promotion of public ecological experiences and responsible behavior should be analyzed.

#### 5.3. Conclusions

This study proposes seven theoretical hypotheses and establishes theoretical models of the variables of visiting motivation, ecological flow experience, environmental attitude, and responsible behavior, under the premise that environmental interpretation in a national park is in effect. The data were collected from 568 visitors at Potatso National Park during four months in 2019. The structural equation modeling findings reveal the key factors and effect paths of promoting visitors' ecological flow experience and impact on environmental attitude and responsible behavior at the national park. The results presented the total impact on the promotion of the public's responsible behavior including the direct impact and indirect impact. Based on the above analysis, we could reach three conclusions.

First, visit motivation directly improves the ecological flow experience, but does not directly stimulate responsible behavior. The public have obvious motivation to visit based on a desire to experience the natural views and culture in the national parks, and they have a clear intention to experience the primitive forest scenery and local Tibetan life in Potatso National Park. Some visitors come with tour groups, some come because of the recommendation of their relatives, and some know about the park through media. The motivation to visit is a direct driver for them to find more channels for experience, thus yielding opportunities to enrich their own ecological experience. Visit motivation alone cannot, however, fully promote responsible behavior, but can only be treated as a prerequisite. This study suggests that the managers of Potatso National Park pay more attention to the public's experience needs and desires, and provide more diversified and secure channels for the public to enjoy the plateau's virgin forest scenery. Tibetan villagers should be fully motivated to show their true lifeways to the public. The national park should try to focus on the plateau's primitive forest scenery and the living conditions of the Tibetans, while inviting the public to experience the deeply combined natural and cultural scenery.

Second, environmental interpretation plays a significant role in enriching the public ecological experience and guiding attitudes about environmental protection. Environmental interpretation conveys scientific knowledge, on topics such as geography, ecology, and history, as well as humanistic knowledge, in areas such as nationality, culture, and religion, to satisfy public curiosity and reflect the human impact on the ecological flow environment. It can also make the public realize the significance of environmental protection and encourage the public's thoughts about human development. The service also guides the public to realize the difficulty of maintaining the beautiful landscape and being actively integrated into the ecological environment. Gaining knowledge and enjoying the physical and emotional enjoyment of beautiful scenery stimulates the public's emotions and makes

them feel the charm of the oriental philosophy of harmony between man and ecology, thus enriching their visit to the national park.

Third, visit motivation promotes ecological flow experience, and ecological flow experience affects environmental attitude, ultimately leading to responsible behavior. Environmental interpretation stimulates environmental attitudes and guides responsible behavior by enriching the public's ecological experience. The shift in environmental attitude can be seen directly in the public consciously protecting the environment in the park (e.g., by not throwing trash, not picking plants, and not harming wild animals). It can appear indirectly as the public's acute awareness of environmentally damaging and responsible behavior, and a desire to protect wildlife. In other words, "environmental attitude" is the determining factor for whether the public engages in responsible behavior. If this attitude is not changed, responsible behavior will not appear. Environmental interpretation is an effective method to enrich the public's ecological flow experience and promote the necessary shift in environmental attitudes, which is an important discovery of the present research.

In conclusion, environmental interpretation in national parks plays an important role in enriching the public's ecological flow experience. The service is thus important and necessary for arousing the public's environmental attitude and spurring responsible behavior. Such environmental interpretation should thus be established as the main method for promoting the public's positive environmental attitude, strengthening cooperation among organizations, adding natural education programs, and providing environmental knowledge to the public. In view of the lifting of restrictions at the park, strengthening the environmental interpretation facilities and methods on the newly added routes and adjusting the configuration of the existing interpretation media in the three-dimensional structure of theme, space, and time are recommended. This research provides evidence that environmental interpretation in national parks plays an indispensable role in promoting the ecological flow experiences and responsible behavior of the public.

**Author Contributions:** Conceptualization, methodology and funding acquisition, M.Z.; writing and editing, T.T. and M.Z.; investigation and formal analysis, D.W.; investigation W.C. and C.X.; visualization, X.C. and Y.D. All authors have read and agreed to the published version of the manuscript.

**Funding:** This research was funded by the National Natural Science Foundation of China (grant numbers 41801220 and 42011530079), and the China Postdoctoral Science Foundation (grant number 2021M703179).

Institutional Review Board Statement: Not applicable.

**Informed Consent Statement:** Not applicable.

**Data Availability Statement:** The data presented in this study are available on request from the corresponding authors.

**Acknowledgments:** This research was supported by Xiao Hu and Lian Duan of Southwest Forestry University, China and Yao Li, Jinlong Zhang and Yunzhi Deng of Potatso National Park Service. The authors would also like to express our sincere gratitude to volunteers for their data survey assistance.

Conflicts of Interest: The authors declare no conflict of interest.

#### References

- 1. Tilden, F. *Interpreting Our Heritage*, 3rd ed.; University of North Carolina: Chapel Hill, NC, USA, 1957.
- 2. Zhao, M.Y.; Dong, S.C.; Cui, Q.J.; Li, Z.H.; Vladimiror, I.; Leonid, K.; Zlydneva, I. Construction of environmental interpretation system in national park of China based on natural education function. *Environ. Sustain. Dev.* **2019**, *44*, 97–100. [CrossRef]
- 3. Guo, H.J.; Ye, W.; Zhao, M.Y.; Wang, X.M. The comparative study of interpretive panels system in Northwest Yunnan protected areas. *J. Cent. South Univ. For. Technol. Soc. Sci.* **2015**, *9*, 69–73, 93. [CrossRef]
- 4. Xiao, L.L.; Zhong, L.S.; Zhou, R.; Yu, H. Review of international research on national parks as an evolving knowledge domain in recent 30 years. *Prog. Geogr.* **2017**, *36*, 244–255. [CrossRef]
- 5. Song, Q. An empirical study on the recreation motive and influencing factors of the urban residents. *Soft Sci.* **2008**, 22, 22–26. [CrossRef]
- 6. Csikszentmihalyi, M. Finding Flow: The Psychology of Engagement with Everyday Life; Basic Books: New York, NY, USA, 1997.

- 7. Csikszentmihalyi, M. Beyond boredom and anxiety. Contemp. Sociol. 1975, 6, 272.
- 8. Czikszentmihalyi, M. Intrinsic motivation and effective teaching: A flow analysis. *New Dir. Teach. Learn.* **1982**, 1982, 15–26. [CrossRef]
- 9. Csikszentmihalyi, M. Flow: The Psychology of Optimal Experience; HarperCollins Publishers: New York, NY, USA, 1990.
- 10. Zhao, M.Y.; Dong, S.C.; Wu, Z.H.; Li, Y.; Ma, H.; Shao, D.; Gao, N.; Xia, B. Influence of forest experience education on urban public's environmentally responsible behavior. *Resour. Sci.* 2020, 42, 583–592. [CrossRef]
- 11. Nakamura, J.; Csikszentmihalyi, M. Flow theory and research. In *Handbook of Positive Psychology*; Oxford University Press: New York, NY, USA, 2009; pp. 194–206. [CrossRef]
- 12. Quinn, R.W. Flow in knowledge work: High performance experience in the design of national security technology. *Adm. Sci. Q* **2005**, *50*, *6*10–*6*41. [CrossRef]
- 13. Novak, T.P.; Hoffman, D.L.; Duhachek, A. The influence of goal-directed and experiential activities on online flow experiences. *J. Consum. Psychol.* **2003**, *13*, 3–16. [CrossRef]
- 14. Hamilton, E.; Hurford, A. Combining collaborative workspaces with tablet computing: Research in learner engagement and conditions of flow. In Proceedings of the 2007 37th Annual Frontiers In Education Conference-Global Engineering: Knowledge Without Borders, Opportunities Without Passports, Milwaukee, WI, USA, 10–13 October 2007; pp. T3C–3–T3C–8. [CrossRef]
- 15. Spreitzer, G.M.; Quinn, R.E.; Fletcher, J. Excavating the paths of meaning, renewal, and empowerment. *J. Manag. Inq.* **1995**, *4*, 16–39. [CrossRef]
- 16. Ou, X.F.; Tan, H. Internet product design based on flow theory. Packag. Eng. 2016, 37, 70–74.
- 17. He, Q.K.; He, R.K. Interaction design of mobile learning application based on the flow theory. *Packag. Eng.* **2018**, 39, 188–192. [CrossRef]
- 18. Tolvanen, A.; Kangas, K.; Tarvainen, O.; Huhta, E.; Jäkäläniemi, A.; Kyttä, M.; Nikula, A.; Nivala, V.; Tuulentie, S.; Tyrväinen, L. The relationship between people's activities and values with the protection level and biodiversity. *Tour. Manag.* **2020**, *81*, 104141. [CrossRef]
- 19. Ballantyne, R.; Packer, J.; Sutherland, L.A. Visitors' memories of wildlife tourism: Implications for the design of powerful interpretive experiences. *Tour. Manag.* **2011**, 32, 770–779. [CrossRef]
- 20. Dann, G.M.S. Anomie, ego-enhancement and tourism. Ann. Tour. Res. 1977, 4, 184–194. [CrossRef]
- 21. Iso-Ahola, S.E. Basic dimensions of definitions of leisure—Part one. Leis. Sci. 1979, 11, 255–279.
- 22. Crompton, J.L. Motivations for pleasure vacation. Ann. Tour. Res. 1979, 6, 408–424. [CrossRef]
- 23. Dagustani, D.; Kartini, D.; Oesman, Y.M.; Kaltum, U. Destination image of tourist: Effect of travel motivation and memorable tourism experience. *Etikonomi* **2018**, *17*, 307–318. [CrossRef]
- 24. Miller, Z.; Taff, B.D.; Newman, P. Visitor experiences of wilderness soundscapes in Denali National Park and Preserve. *Int. J. Wilderness* **2018**, 24, 32–43.
- 25. Rybina, L.; Lee, T.J. Traveler motivation and destination loyalty: Visiting sacred places in Central Asia. *Tour. Hosp.* **2021**, 2, 1. [CrossRef]
- 26. Zhao, J.; Xuan, G.F.; Zhu, Y. Motivation and behavioral characteristics of the park-based recreation for urban residents in transitional period: A case study of Xuanwu Lake Park in Nanjing. *Areal Res. Dev.* **2016**, *35*, 113–118, 133. [CrossRef]
- 27. Ballantyne, R.; Packer, J. Using tourism free-choice learning experiences to promote environmentally sustainable behaviour: The role of post-visit 'action resources'. *Environ. Educ. Res.* **2011**, *17*, 201–215. [CrossRef]
- 28. Porter, A.L.; Howard, J.L. Warning visitors about the potential dangers of dingoes on Fraser Island, Queensland, Australia. *J. Interpret. Res.* **2002**, *7*, 51–63. [CrossRef]
- 29. Weiler, B.; Smith, L. Does more interpretation lead to greater outcomes? an assessment of the impacts of multiple layers of interpretation in a zoo context. *J. Sustain. Tour.* **2009**, *17*, 91–105. [CrossRef]
- 30. Zhou, W. Reviews and prospects on environment education in national park. For. Inventory Plan. 2019, 44, 102–106, 124.
- 31. Wu, E.; Cheng, J.Q. The role and significance of environmental interpretation in landscape planning and design. *Landsc. Archit.* **2019**, *26*, 54–59. [CrossRef]
- 32. Cohen, E. A Phenomenology of tourist experiences. Sociology 1979, 13, 179–201. [CrossRef]
- 33. Kim, J.H. The impact of memorable tourism experiences on loyalty behaviors: The mediating effects of destination image and satisfaction. *J. Travel Res.* **2018**, *57*, 856–870. [CrossRef]
- 34. Hong, X.T.; Zhang, H.M.; Zhang, Y.C. Influence of tourism experience on environmental attitude and behavior: A longitudinal tracking study. *J. Nat. Resour.* **2018**, *33*, 1642–1656. [CrossRef]
- 35. Hill, R.J.; Fishbein, M.; Ajzen, I. Belief, attitude, intention and behavior: An introduction to theory and research. *Contemp. Sociol.* 1977, 6, 244–245. [CrossRef]
- 36. Asan, I.; Mile, S.; Ibraim, J. Attitudes of macedonian high school students towards the environment. *Procedia-Soc. Behav. Sci.* **2014**, 159, 636–642. [CrossRef]
- 37. Wight, A.C.; Lennon, J.J. Selective interpretation and eclectic human heritage in Lithuania. *Tour. Manag.* **2007**, *28*, 519–529. [CrossRef]
- 38. Walker, K.; Moscardo, G. Moving beyond sense of place to care of place: The role of Indigenous values and interpretation in promoting transformative change in tourists' place images and personal values. *J. Sustain. Tour.* **2016**, 24, 1243–1261. [CrossRef]

- 39. Jacobs, M.H.; Harms, M. Influence of interpretation on conservation intentions of whale tourists. *Tour. Manag.* **2014**, 42, 123–131. [CrossRef]
- 40. Kil, N.; Holland, S.M.; Stein, T.V. Structural relationships between environmental attitudes, recreation motivations, and environmentally responsible behaviors. *J. Outdoor Recreat. Tour.* **2014**, *7*, 16–25. [CrossRef]
- 41. Petric, L.; Mandic, A. Visitor management tools for protected areas focused on sustainable tourism development: The croatian experience. *Environ. Eng. Manag. J.* **2014**, *13*, 1483–1495. [CrossRef]
- 42. Cook, K.J.; Hvenegaard, G.T.; Halpenny, E.A. Visitor perceptions of the outcomes of personal interpretation in Alberta's Provincial Parks. *Appl. Environ. Educ. Commun.* **2019**, 20, 49–65. [CrossRef]
- 43. Powell, R.B.; Ham, S.H. Can ecotourism interpretation really lead to pro-conservation knowledge, attitudes and behaviour? evidence from the Galapagos Islands. *J. Sustain. Tour.* **2008**, *16*, 467–489. [CrossRef]
- 44. Chen, K.; Guo, F. Analysis on the mechanism of the psychological factors of green consumption behavior: Based on the perspective of psychological process. *Enterp. Econ.* **2013**, *32*, 124–128. [CrossRef]
- 45. Yu, K.K.; Zhao, H.B.; Qian, C.; Gao, J. Literature review and meta-analysis of the relationship between environmental attitude and environmental behavior. *Res. Environ. Sci.* **2018**, *31*, 1000–1009. [CrossRef]
- 46. Schmitz, G.L.; da Rocha, J.B.T. Environmental education program as a tool to improve children's environmental attitudes and knowledge. *Education* **2018**, *8*, 15–20. [CrossRef]
- 47. Lee, T.H.; Jan, F.H. The influence of recreation experience and environmental attitude on the environmentally responsible behavior of community-based tourists in Taiwan. *J. Sustain. Tour.* **2015**, *23*, 1063–1094. [CrossRef]
- 48. Moyle, B.D.; Scherrer, P.; Weiler, B.; Wilson, E.; Caldicott, R.; Nielsen, N. Assessing preferences of potential visitors for nature-based experiences in protected areas. *Tour. Manag.* **2017**, *62*, 29–41. [CrossRef]
- 49. Sirivongs, K.; Tsuchiya, T. Relationship between local residents' perceptions, attitudes and participation towards national protected areas: A case study of Phou Khao Khouay National Protected Area, central Lao PDR. For. Policy Econ. 2012, 21, 92–100. [CrossRef]
- 50. Jamal, T.; Stronza, A. Collaboration theory and tourism practice in protected areas: Stakeholders, structuring and sustainability. *J. Sustain. Tour.* **2009**, *17*, 169–189. [CrossRef]
- 51. Wang, L.P.; Tang, X.P.; Tang, X.F. Evaluate environmental education function of national parks: A case study in Pudatsuo National Park. *Cult. Geogr.* **2016**, 22, 116–124.
- 52. Zhao, M.Y.; Dong, S.C.; Guo, H.J.; Gao, N.; Li, Y.; Tang, T.T.; Su, T.W. Effects of environmental interpretation service of national park on guiding public's behavior. *J. Arid. Land Resour. Environ.* **2019**, *33*, 202–208. [CrossRef]
- 53. Liu, C.A.; Qi, T.; Li, X.Y.; Zhang, G.Q. The Research on Recreation Motivation of Beijing Country Park. *J. Cap. Norm. Univ. (Nat. Sci. Ed.)* **2016**, *1*, 83–88. [CrossRef]
- 54. Liu, W.F.; Yin, Y.F.; Xiao, B.S. Environmental Attitude and Behavior in Shennonggu National Forest Park. *J. Cent. South Univ. For. Sci. Technol. (Soc. Sci.)* **2011**, *5*, 144–146. [CrossRef]
- 55. Yu, Y.; Tian, J.X.; Su, J. A Study of the Relativity between Place Attachment and Post-Tour Behavioral Tendencies of Visitors: Taking Value Perception and Satisfaction Experience as Intermediary Variables. *Tour. Sci.* **2010**, *24*, 54–62. [CrossRef]
- 56. Luo, F.; Zhong, Y.D. Ecotourist Segmentation in Wulingyuan World Heritage Site: A Perspective From Environmental Attitude and Environmental Behavior. *Econ. Geogr.* **2011**, *2*, 333–338. [CrossRef]
- 57. Li, H.J.; Gan, M.Y.; Pan, H. Research on the relationship between recreational experience and recreational environmental responsibility behavior—Taking Fuzhou National Forest Park as an example. *J. Chongqing Univ. Sci. Technol. (Soc. Sci.)* **2018**, 2, 55–60. [CrossRef]
- 58. Dong, X. Research on the Relationship among Tourists' Environmental Attitude, Tourism Experience and Environmental Responsible Behavior—A case study of Wudang Mountain. Master's Thesis, Central China Normal University, Wuhan, China, 2018. Available online: https://kns.cnki.net/KCMS/detail/detail.aspx?dbname=CMFD201901&filename=1018234270.nh (accessed on 2 August 2022).