

Article

Fast Video Encryption Using the H.264 Error Propagation Property for Smart Mobile Devices

Yongwha Chung, Sungju Lee *, Taewoong Jeon * and Daihee Park

Department of Computer Information Science, Korea University, Sejong KS002, Korea; E-Mails: ychungy@korea.ac.kr (Y.C.); dhpark@korea.ac.kr (D.P.)

* Authors to whom correspondence should be addressed; E-Mails: peacfeel@korea.ac.kr (S.L.); jeon@korea.ac.kr (T.J.); Tel.: +82-44-860-1340 (S.L.); +82-44-860-1346 (T.J.); Fax: +82-44-860-1584 (S.L. & T.J.)

Academic Editors: Y. Ahmet Sekercioglu, Isabelle Fantoni and Vincent Frémont

Received: 16 January 2015 / Accepted: 25 March 2015 / Published: 2 April 2015

Abstract: In transmitting video data securely over Video Sensor Networks (VSNs), since mobile handheld devices have limited resources in terms of processor clock speed and battery size, it is necessary to develop an efficient method to encrypt video data to meet the increasing demand for secure connections. Selective encryption methods can reduce the amount of computation needed while satisfying high-level security requirements. This is achieved by selecting an important part of the video data and encrypting it. In this paper, to ensure format compliance and security, we propose a special encryption method for H.264, which encrypts only the DC/ACs of I-macroblocks and the motion vectors of P-macroblocks. In particular, the proposed new selective encryption method exploits the error propagation property in an H.264 decoder and improves the collective performance by analyzing the tradeoff between the visual security level and the processing speed compared to typical selective encryption methods (*i.e.*, I-frame, P-frame encryption, and combined I-/P-frame encryption). Experimental results show that the proposed method can significantly reduce the encryption workload without any significant degradation of visual security.

Keywords: video sensor network; selective encryption; smartphone; error propagation

1. Introduction

In transmitting video data over Video Sensor Networks (VSNs), the video data can be sent to and from portable devices such as smartphones [1–5]. Frequently, multimedia data delivery raises issues around content ownership and privacy; therefore, protecting content is important in multimedia applications [6–36]. Since the size of multimedia data is large, efficient encryption methods for protecting content, while also satisfying real-time requirements, are necessary [3–5].

Multimedia encryption methods [6–10] based on the chaos cryptography theory [11] can serve to protect video contents. These methods have exploited the concept of scrambling image pixels with a secret key. In general, the compression overhead is considerably higher than the encryption overhead in such methods. With the raw video data in an uncompressed format, the selective encryption methods generally increase the size of the compressed bit stream; that is, compression efficiency is compromised. This is not desirable, because the main goal of compression is to decrease the data size. Therefore, in this paper, we focus on the compressed format scenario only [12–36]. That is, any standard decoder should be able to decode the encrypted video data, but the decoded video without decryption had to be invisible. This is a very important requirement, as it allows for certain features of the compression algorithm to be preserved. Therefore, it is necessary to develop an efficient method to encrypt the compressed video data satisfies the following requirements:

- Security: The encrypted video data can ensure both confidentiality and integrity, and the user cannot completely decrypt the encrypted video data without a single shared key.
- Format compliance: The encrypted video streams are compliant with the compression specification, and compatible with the standard decoder.
- Consideration of limited computational complexity: The encryption and decryption processes take into account the limited computational resources and times of mobile handheld devices.

To compress the video data, we exploit the characteristics of H.264/AVC [1–5], which is one of the lossy video compression methods for removing spatial and temporal redundancy, and typically consists of the intra- and inter-mode. In these modes, a current macroblock refers to the previous macroblock and pixels. Thus, if the referenced information (*i.e.*, the previous macroblock and pixels) is lossy, the H.264 cannot completely decode the compressed video data. The aim of the proposed method is to decrease the workload of encrypting the macroblocks of the I- and P-frames, excluding the header, by exploiting the error propagation property of the H.264 standard. In this paper, to simultaneously ensure format compliance and security, we encrypt only the DC/ACs of I-macroblocks and the motion vectors of P-macroblocks. Further, we improve the collective performance by analyzing the tradeoff between the visual security level and the processing speed, and we also exploit the AES-CCM for ensuring both multimedia data confidentiality and integrity [37]. To the best of our knowledge, this is the first report on exploiting the error propagation property of the H.264 standard and analyzing the tradeoff between the visual security level and the processing speed. Experimental results show that the proposed method can reduce the workload of both the full encryption method and the typical selective encryption methods (i.e., I-frame, P-frame encryption, and combined I-/P-frame encryption) without any significant degradation of visual security.

The remainder of the paper is structured as follows: Section 2 describes the selective encryption methods for video data. Section 3 describes the selective encryption of video by using the error propagation property of H.264 with AES-CCM. Sections 4 and 5 provide the experimental results and conclusion, respectively.

2. Related Work

Multimedia data delivery raises issues around content ownership, privacy, and integrity; thus, protecting multimedia data is important in multimedia applications [6–36]. Selective encryption methods can reduce the amount of computation needed while satisfying high-level security requirements. Selective encryption methods can be implemented by either encryption-before-compression or encryption-during-compression [23]. If encryption is performed before compression, the compression performance may be degraded. In general, the compression overhead is considerably higher than the encryption overhead in such methods. With the raw video data in an uncompressed format, the selective encryption methods generally increase the size of the compressed bit stream; that is, compression efficiency is compromised. Thus, if the entire visual information should be concealed, these approaches are not the method of choice. If only smaller areas need to be concealed, encryption-before-compression can be used. For privacy preservation, the straight-forward solution would be to cut out the privacy endangering areas and code them independently and encrypt them afterwards.

Another solution is to encrypt image areas and encode the modified image, e.g., a permutation of positions of the pixels in the privacy-endangering areas has been proposed in [6–10] based on the chaos cryptography theory [11], which can serve to protect video contents. These methods have exploited the concept of scrambling image pixels with a secret key. However, this is not desirable because the main goal of compression is to decrease the data size. Therefore, in this paper, we focus on the compressed format scenario only [12–34].

In encryption-during-compression [12–34], every image is processed in blocks, starting with 16×16 macroblocks, and the macroblocks can be grouped in slices. Also, most commonly a slice consists of the macroblocks of an entire image. In an I-frame, intra-coding is permitted and all previously decoded reference pictures will not be used in the further decoding process. Many video compression methods have used lossy techniques to remove spatial and temporal redundancy [12–34], and typically consist of the intra- and inter-mode. In these modes, a current macroblock refers to the previous macroblock and pixels. Thus, if the referenced information (*i.e.*, the previous macroblock and pixels) is lossy, the H.264 cannot completely decode the compressed video data. In this paper, to simultaneously ensure format compliance and security, we encrypt only the DC/ACs of I-macroblocks and the motion vectors of P-macroblocks for transmitting video data securely over Video Sensor Networks (VSNs).

In addition, to measure the security level, the visual security has been represented as PSNR or MSE in some researches for selective encryptions [28–32]. Also, the execution time or encrypted data size can be measured to verify the improvement of speed for selective encryptions. To the best of our knowledge, a study of collective performance by analyzing the tradeoff between the visual security level and the processing speed has not been reported. One of the most famous papers in analyzing a performance tradeoff is the collective analysis of area-time complexity for VLSI [38–40]. Thus, we

apply the idea of collective analysis to represent the performance tradeoff between the visual security and the processing speed.

3. Proposed Selective Encryption for H.264

In this paper, we encrypt only the DC/ACs of I-macroblocks and the MVs of P-macroblocks in order to exploit the error propagation of the H.264 standard, with AES-CCM [37] for ensuring both the confidentiality and the integrity of video data. Further, we improve the collective performance by analyzing the tradeoff between the visual security level and the processing speed.

3.1. Error Propagation Property of H.264

The digital video data can be compressed by using both lossy and lossless compression techniques. Lossy compression is a method for removing spatial and temporal references. In this paper, we exploit the error propagation property; that is, spatial and temporal reference properties in a video (H.264) decoder.

3.1.1. Spatial Reference Property

In H.264/AVC, each frame consists of a number of slices, and every slice includes individual coding units, called macroblocks, each of which contains one 8×8 luminance (Y) array and two corresponding chrominance (Cb and Cr) arrays. A macroblock may be encoded in the intra- or inter-prediction mode. For a video sequence, the slices in the first frame are always encoded as an I-frame (*i.e.*, an IDR-slice always includes an I-frame), and each macroblock is coded in the intra-prediction mode. The slices in the following frames are often encoded as P- or B-frames, with each macroblock being coded in the intra- or inter-prediction mode. The predictions of the pixels in a macroblock are obtained by the linear interpolation of its adjacent pixels.

Figure 1 shows the intra-prediction mode for eliminating spatial redundancy in the lossy compression process of an I-macroblock (*i.e.*, DCT/quantization). An 8×8 macroblock of the original image is transformed into the DCT-domain image as shown in Figure 1a,b. Then, the DCT domain is quantized as shown in Figure 1c, and many zeros can be compressed with lossless compression techniques such as Context-Adaptive Variable-Length Coding (CAVLC) or Context-Adaptive Binary Arithmetic Coding (CABAC). In Figure 1d, an 8×8 macroblock of the image can be reconstructed by using Inverse DCT (IDCT). As a result, this spatial redundancy can be removed with the intra-prediction mode in order to achieve the aim of compressing the video information.

139	144	149	153	155	155	155	155	1259.5	-1	-119	-5.3	2	-15	-26	12
144	151	153	156	159	156	156	156	-226	-17.5	-62	-32	-29	0	0.5	-12
150	155	160	163	158	156	156	156	-10.8	-9.3	-18	17	0.4	-11	-0.7	02
159	161	162	160	160	159	159	159	-7	-19	0.1	15	1	-02	-0.1	0.5
159	160	161	162	162	155	155	155	-0.7	-0.8	16	15	-02	-0.5	0.7	11
161	161	161	161	160	157	157	157	16	-02	18	-0.5	-0.9	16	11	-12
162	162	161	163	162	157	157	157	-12	-0.4	-0.4	-14	-0.4	17	1	-0.7
162	162	161	161	163	158	158	158	-24	15	-4	-17	2	1	-0.7	-02



(b)

Figure 1. Cont.

		_														
79	0	-1	0	0	0	0	0		144	145	148	152	154	155	155	155
-2	-1	0	0	0	0	0	0		148	149	152	154	155	156	155	155
-1	-1	0	0	0	0	0	0		154	155	157	158	158	157	156	155
0	0	0	0	0	0	0	0		160	160	161	161	160	158	156	155
0	0	0	0	0	0	0	0		162	163	163	163	162	159	157	155
0	0	0	0	0	0	0	0		162	163	163	163	162	160	158	156
0	0	0	0	0	0	0	0		160	160	161	162	161	160	158	157
0	0	0	0	0	0	0	0		158	159	160	161	161	160	159	158
	(c)						(d)									

Figure 1. Illustration of intra-prediction mode. (a) 8×8 macroblock (original image); (b) DCT-domain macroblock; (c) Quantization-domain macroblock; (d) IDCT (reconstructed image).

3.1.2. Temporal Reference Property

In a P-macroblock, each partitioned block is predicted by a region from the previously coded reference picture; in a B-macroblock, each partitioned block is predicted by either one region or two regions, from one or two previously coded reference pictures, respectively. Figure 2 shows an inter-prediction mode for eliminating temporal redundancy. A P- or B-macroblock (*i.e.*, current MB) finds the best matching macroblock, and the difference MB (*i.e.*, difference between the current MB and the best match MB) and the MV are coded with DCT/quantization/entropy coding. Therefore, the inter-prediction mode can efficiently compress video information by eliminating temporal redundancy.

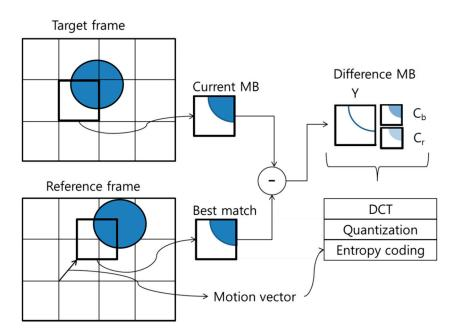


Figure 2. Illustration of inter-prediction mode.

3.2. Selective Encryption of Video for I- and P-/B-Macroblocks

In both intra- and inter-modes, the current MB refers to the previous frames. Thus, if the referenced information (the previous macroblock and pixels) was lossy, the H.264 cannot decode the compressed video data. The aim of the proposed method is to lessen the workload of encrypting the macroblocks of

the I- and P-frame, excluding the header, by exploiting the error propagation property of the H.264 standard. Note that, in order to ensure format compliance and security, the frame header is not encrypted. A potential attacker who does not have the required key would need to decode/decompress the transmitted data in order to access the video content. If some macroblocks in each frame are distorted by encrypting it in the encoding/compressing process, the decoder regards the macroblocks as an error, and the error propagates to the successive macroblocks in the frames. To exploit the error propagation property of the H.264 standard, we encrypt only the DC/ACs of I-macroblocks and MVs of P-macroblocks.

3.2.1. I-Macroblock

In the I-macroblock, encrypted DC or DC/ACs affects the reconstructed image as shown in Figure 3. If the DC is encrypted (*i.e.*, 79 is encrypted to 21), the reconstructed image is distorted by the error propagation as shown in Figure 3a,b. However, the reconstructed pixel pattern still appears in the DC encryption.

21	0	-1	0	0	0	0	0		28	29	32	36	38	39	39	39
-2	-1	0	0	0	0	0	0		32	33	36	38	39	40	39	39
-1	-1	0	0	0	0	0	0		38	39	41	42	42	41	40	39
0	0	0	0	0	0	0	0		44	44	45	45	44	42	40	39
0	0	0	0	0	0	0	0		46	47	47	47	46	43	41	39
0	0	0	0	0	0	0	0		46	47	47	47	46	44	42	40
0	0	0	0	0	0	0	0		44	44	45	46	45	44	42	41
0	0	0	0	0	0	0	0		42	43	44	45	45	44	43	42
	(a)							(b)								
41	0	107	0	0	0	0	0		186	161	197	174	219	146	216	139
214	235	0	0	0	0	0	0		176	211	103	225	171	243	168	151
44	169	0	0	0	0	0	0		133	3	64	153	82	119	214	33
0	0	0	0	0	0	0	0		138	91	49	80	224	203	193	95
0	0	0	0	0	0	0	0		203	197	231	105	100	178	245	188
0	0	0	0	0	0	0	0		141	129	150	8	243	50	104	41
0	0	0	0	0	0	0	0		65	18	233	11	157	139	131	33
0	0	0	0	0	0	0	0		244	169	75	39	111	24	219	92
	(c)									(1)					

Figure 3. Effect of encrypted DC and DC/AC. (a) Encrypted DC; (b) Effect of DC (reconstructed image); (c) Encrypted DC/AC except zeros; (d) Effect of DC/AC (reconstructed image).

In contrast, if DC/ACs except zeros are encrypted (*i.e.*, 79, -1, -2, -1, -1, and -1 are encrypted to 41, 107, 214, 235, 44, and 166, respectively), the reconstructed image is distorted without the pixel pattern as shown in Figure 3c,d. In this case, since we encrypt only six values, the encryption process can provide not only an effective visual security level by error propagation but also fast processing speed. Therefore, we encrypt the DC/ACs of the I-macroblock except zeros.

3.2.2. P- or B-Macroblock

Figure 4 shows the effect of MV encryption in the P- or B-macroblock. The current MB refers to the reference frame with MV and then reconstructs the compressed image (*i.e.*, circle) as shown in Figure 4a,b. However, if the MVs of the current MB are encrypted, the current MB refers to the incorrect region (*i.e.*, triangle), and thus the reconstructed image is distorted as shown in Figure 4a,c. In this case, the image is reconstructed by a composition of the difference MB (*i.e.*, circle) and the incorrect image (*i.e.*, triangle), as shown in Figure 4c. Therefore, we encrypt the MVs of P-or B-macroblocks.

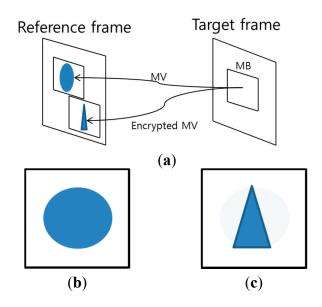


Figure 4. Effect of encrypted motion vector. (a) Illustration of encrypted MV; (b) Reconstructed image with correct MV; (c) Reconstructed image with incorrect MV.

Figure 5 shows the execution flow of the encryption and decryption processes. First, frames consisting of YUV are compressed by the H.264 lossy compression (*i.e.*, DCT, quantization, and motion estimation), and the DC/ACs of I-macroblocks except zeros and the MVs of P- or B-macroblocks are encrypted. Then, the H.264 lossless compression (*i.e.*, CAVLC or CABAC) compresses the encrypted video data. Note that, since we encrypt only the information of non-zeros, the compression rate is not degraded by the H.264 encoder.

At the decoder, the encrypted video data are decoded by the H.264 lossless compression. Then, the DC/ACs of I-macroblocks except zeros and the MVs of P- or B-macroblocks are decrypted. Finally, the YUV data are reconstructed by the H.264 lossy decompression. Note that the selectively encrypted video data can be decompressed without a secrete key because the headers are not encrypted, and thus the encrypted video stream does not violate the format compliance requirement. Therefore, the proposed method can ensure the format compliant video compression by using the standard encryption algorithm.

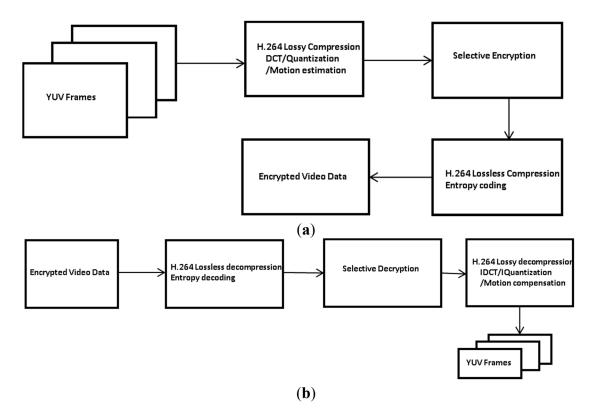


Figure 5. Execution flow of the encryption and decryption processes. (a) Compression/ encryption process; (b) Decompression/decryption process.

3.3. Video Authentication

In this paper, we apply the AES-CCM in order to ensure both the confidentiality and the integrity of video data. Figure 6 illustrates the authentication procedures for video data, which are compressed and encrypted using H.264 and AES-CTR, respectively, while MAC is generated by the CBC mode.

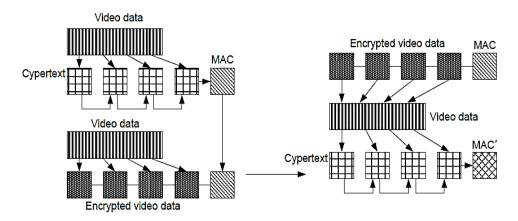


Figure 6. Illustration of the authentication procedures for compressed video data.

Encrypting the video data using AES-CTR ensures the confidentiality of the data. To verify MAC, the video data are decrypted using AES, and MAC' is generated by the CBC mode. Finally, if MAC and MAC' are exactly identical, we can confirm that the video data are not forged. Note that although MAC is generated at least once for one frame, the data overhead is negligible because of the small size of MAC.

3.4. Improving Collective Performance

Since the primary objective of this research is to provide secure transmission of I-frames, the difference between the original image and the decoded image without using the required key should be emphasized. Therefore, the confusion degree (*i.e.*, *CD*) can be defined as the difference between the cipher text and the plaintext in a cryptographic system [29]. In fact, the visual security has been represented as PSNR or MSE in some researches for selective encryption. However, we quantitatively represent the visual security as confusion degree (*CD*), which is similar to [28–32]. In this paper, the structural similarity (*i.e.*, SSIM) [41] is applied in order to quantitatively measure this *CD*. The SSIM metric is calculated with various windows of an image. The measures between two windows x and y are as follows: μ_x and μ_y (the average), σ_x^2 and σ_y^2 (the variance), σ_{xy} (the covariance). c_1 and c_2 (two variables to stabilize the division with a weak denominator). For the $M \times N$ image size, *CD* can be represented as Equation (1):

$$CD(x, y) = \sum_{y=1}^{N} \sum_{x=1}^{M} \frac{(2\mu_x \mu_y + c_1)(2\sigma_{xy} + c_2)}{(\mu_x^2 + \mu_y^2 + c_1)(\sigma_x^2 + \sigma_y^2 + c_2)}$$
(1)

In order to evaluate the visual security of selective encryption compared with full encryption, visual security (*i.e.*, *VS*) can be defined as in Equation (2). That is, the similarity between the selectively encrypted image and the ideal (full) encrypted image is determined quantitatively:

$$VS = \frac{Full \ encryption's \ CD}{Selective \ encryption's \ CD}$$
(2)

Further, the speedup (*i.e.*, SP) of selective encryption compared with full encryption can be defined as Equation (3). Note that SP is defined with the encrypted data size, and thus it is a machine-independent definition:

$$SP = \frac{Full \ encryption's \ data \ size}{Selective \ encryption's \ data \ size}$$
(3)

To control VS and SP, we define the encryption parameter en. That is, every en-th P-macroblock is encrypted in a total of P-macroblocks. For example, if we set en as 2, every second macroblock is encrypted. Note that, en = 0 is the full encryption, and en = 1 is the selective encryption of all P-macroblocks. Further, VS is decreased with increased en, but the SP is increased.

Finally, to evaluate the collective performance (*i.e.*, *CP*) with *en*, *CP* is represented as a product of *VS* and *SP*, as shown in Equation (4). Note that we can maximize *CP* by analyzing the tradeoff between the visual security level and the processing speed with respect to *en*. Depending on the application, *CP* can be defined by using weight of *VS* or *SP*. We set the weight ratio as 1:1 in this paper:

$$CP(en) = VS(en) \times SP(en) \tag{4}$$

4. Experimental Results

In this paper, a dual-core PC (3.99 GHz, RAM 2.0 GB) was used for the experiments, and the execution times for various handheld devices from the specifications of three devices (*i.e.*, MSP430F1611 [42], ADSP-BF533 [43], and TMS320C6414T [43]) were estimated. The size of the experimental video image was 352×288 , and the frame rate was 30 frames per second (*i.e.*, a total of 300 frames, consisting of two I-frames and 298 P-frames). The total size of the frames was 4.5 MB, including headers, and there were 2 I-frames and 298 P-frames.

Table 1 shows the encrypted data size and *CD* (*i.e.*, SSIM) with *en*. In the video frames (*i.e.*, a total of 300 frames), the number of I- and P-macroblocks were 486 and 17441, respectively. Note that, these macroblocks were selectively encrypted and the size of the encrypted data depended on *en*. In the full encryption (*i.e.*, en = 0), since I- and P-macroblocks were compressed using lossless compression, these macroblocks were encrypted in the compressed data. Thus, the size of full encryption was 1000 KB (*i.e.*, uncompressed data size was 4.5 MB). For *CD*, we measured the I- and P-frame. In the experimental results, we found that the effect of the P-macroblock encryption was more than that of the I-macroblock encryption. That is, since the number of I-frames was 2, the *CD* depended on the large number of P-frames (*i.e.*, 298). I- and P-macroblocks were encrypted with the proposed selective encryption where *en* was between 1 and 10. For example, if we set *en* as 5, every fifth P-macroblock was encrypted, and the encrypted data size and *CD* were 30.85 KB and 0.28, respectively.

E	I	- CD (I Frames and D Frames				
Encryption Parameter (<i>en</i>)	No. of I-Macroblocks	No. of P-Macroblocks	Total Size (KB)	CD (I-Frames and P-Frames)		
0	-	-	1000	0.18		
1	486	17,441	155.34	0.24		
2	486	8742	78.28	0.25		
3	486	5819	51.52	0.27		
4	486	4367	38.84	0.27		
5	486	3369	30.85	0.28		
6	486	2902	25.68	0.32		
7	486	2463	21.96	0.33		
8	486	2166	20.07	0.33		
9	486	1987	17.54	0.38		
10	486	1801	15.83	0.39		

Table 1. Encrypted data size and CD with en.

Figure 7 shows VS, SP, and CP with en. VS was degraded by the increased en as shown in Figure 7a, because of an increased CD. In contrast, the encrypted data size was decreased by the increased en, and thus SP improved, as shown in Figure 7b. To provide the high processing speed, en should be increased, but the VS would be degraded. To avoid considerable degradation of VS with increased en, we set en under the condition of VS > 0.5. Figure 7c shows CP with en. In this case, we can maximize CP at en = 8, and SP was improved by a factor of 49 without any significant degradation of VS (*i.e.*, >0.5).

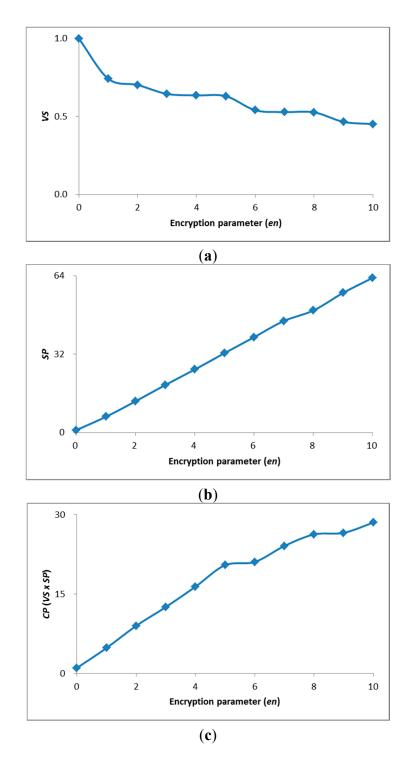


Figure 7. VS, SP, and CP with en. (a) VS with en; (b) SP with en; (c) CP with en.

Figure 8 shows a comparison of full encryption and selective encryption. The original image and the full encryption image are shown in Figure 8a,b, respectively. Further, we compared the I- and P-frame encryption with *en* as shown in Figure 8c–f. Figure 8c,d shows the I- and P-frame encryption at en = 1. Since the DC/ACs were encrypted, the image was not completely decoded owing to the error propagation as shown in Figure 8c. Moreover, MV encryption of the P-frame at en = 1 is shown in Figure 8d. Since the MVs were encrypted, the P-macroblocks referred not only to the incorrect region of I-blocks but also to the broken I-blocks (*i.e.*, DC/ACs encryption). Figure c,e shows the effect of I-frame encryption at en = 1 and en = 8, respectively. In the I-frame, the DC/ACs of I-macroblocks

were encrypted regardless of *en*. In contrast, P-frame depended on MV encryption with *en*. Figure 8d,f shows the effect of P-frame encryption at en = 1 and en = 8, respectively. In the case of en = 8, unencrypted MVs can refer to the correct region of I-macroblocks. However, since the unencrypted MVs referred to the broken I-macroblocks, the H.264 decoder could not completely reconstruct the original frame, and thus, provided effective visual security.

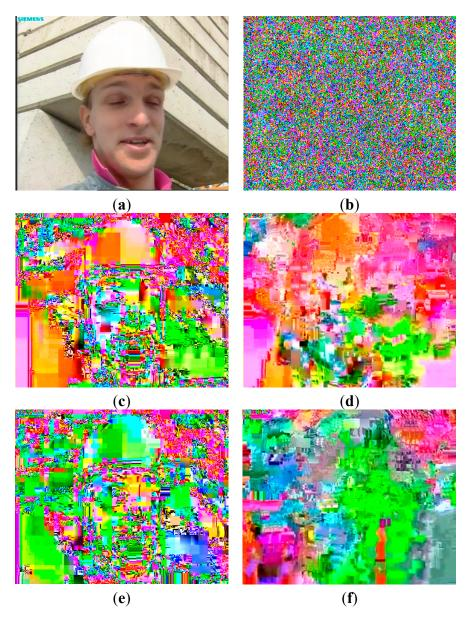


Figure 8. Comparison of full encryption and selective encryption. (a) Original; (b) Compressed full encryption; (c) DC/ACs Encryption of I-frame with en = 1; (d) MVs encryption of P-frame with en = 1; (e) DC/ACs Encryption of I-frame with en = 8; (f) MVs encryption of P-frame with en = 8.

We compared the performance of the typical selective encryptions (*i.e.*, I-frame encryption [20], P-frame encryption [21], and combined I-/P-frame encryption [22] of [23]) and the proposed encryption. Table 2 shows the comparison of each performance. The collective performance (*i.e.*, *CP*) was improved by a factor of 1.8, 9.6, and 4.4, respectively, compared with [20–22] of typical selective

encryptions [23]. Therefore, we confirmed that the proposed selective encryption can improve the processing speed without any significant degradation of the visual security level (*i.e.*, VS > 0.5).

E1	VS	SP	СР	
Full	1.0	1.0	1.0	
	I-frame encryption [20]	0.3	50.2	15.0
Q - 1 + i + i	P-frame encryption [21]	0.4	7.2	2.8
Selective encryptions	I- and P-frame encryption [22]	0.6	10.1	6.0
	Proposed $(en = 8)$	0.5	49.8	26.9

 Table 2. Comparison of performance.

Table 3 shows the comparison for execution time of proposed method on various handheld devices where the processor speeds were 8 MHz, 756 MHz, and 400 MHz, respectively. In the full encryption, the execution times of PC (*i.e.*, Intel i5 core processor) and three handheld devices (*i.e.*, MSP430F1611 [42], ADSP-BF533 [43], and TMS320C6414T [43]) were 4.99 ms, 2432.63 ms, 25.74 ms, and 48.65 ms, respectively. In contrast, the execution times of proposed method were 0.01 ms, 48.65 ms, 0.51 ms, and 0.97 ms on various devices, respectively. Therefore, we confirmed that the proposed method can efficiently encrypt the video data on the handheld devices.

Table 3. Execution times of proposed method on various handheld devices.

	Intel i5core [3900 MHz]	MSP430F1611 [8 MHz]	ADSP-BF533 [756 MHz]	TMS320C6414T [400 MHz]
Full encryption	4.99 ms	2432.63 ms	25.74 ms	48.65 ms
Proposed $(en = 8)$	0.01 ms	48.65 ms	0.51 ms	0.97 ms

5. Conclusions

In this paper, we have proposed a new selective encryption method for mobile devices with limited computational resources. The aim of this method was to protect video data while reducing the computational workload and maintaining the required visual security level. To simultaneously ensure format compliance and security, we encrypted only the DC/ACs of I-macroblocks and the MVs of P-macroblocks. In particular, we exploited the error propagation property in an H.264 decoder and analyzed the tradeoff between the visual security level and the processing speed for improving the collective performance. From the experimental results, the collective performance (*i.e.*, *CP*) was improved, compared to typical selective encryptions. Moreover, we confirmed that the proposed method can significantly reduce the workload of the full encryption method by a factor of 49.8 without any significant degradation of visual security (*i.e.*, VS > 0.5).

Acknowledgments

This research was supported by a grant from Korea University.

Author Contributions

Y. Chung and S. Lee conceived and designed the experiments; Y. Chung and S. Lee performed the experiments; T. Jeon and D. Park analyzed the data; Y. Chung, S. Lee, T. Jeon, and D. Park wrote the paper.

Conflicts of Interest

The authors declare no conflict of interest.

References

- 1. Bovik, A. *Handbook of Image and Video Processing*, 2nd ed.; Academic Press: New York, NY, USA, 2010.
- Beak, S.; Hieu, B.; Lee, H.; Choi, S.; Kim, I.; Lee, K.; Lee, Y.; Jeong, T. Novel binary tree Huffman decoding algorithm and field programmable gate array implementation for terrestrial-digital multimedia broadcasting mobile handheld. *IET Sci. Meas. Technol.* 2012, *6*, 527–532.
- 3. Lee, S.; Kim, H.; Chung, Y.; Park, D. Energy efficient image/video data transmission on commercial multi-core processors. *Sensors* **2012**, *12*, 14647–14670.
- 4. Lee, S.; Chung, Y.; Kim, H. Secure and energy-efficient video compression on multicore-based handheld devices. *Int. J. Adv. Comput. Technol.* **2012**, *4*, 250–257.
- 5. Kim, H.; Lee, S.; Chung, Y.; Pan, S. Parallelizing H.264 and AES collectively. *KSII Trans. Internet Inf. Syst.* **2013**, *7*, 2326–2337.
- 6. Xu, Z.; Sun, J. *Video Encryption Technology and Application*; Nova Science: New York, NY, USA, 2010.
- Pareeka, N.; Patidarb, V.; Sudb, K. Diffusion-substitution based gray image encryption scheme. *Digital Signal Process.* 2013, 23, 894–901.
- 8. Sang, J.; Ling, S.; Alam, M. Efficient text encryption and hiding with double-random phase-encoding. *Sensors* **2012**, *12*, 13441–13457.
- Zhang, Y.; Xiao, D.; Shu, Y.; Li, J. A novel image encryption scheme based on a linear hyperbolic chaotic system of partial differential equations. *Signal Process. Image Commun.* 2013, 28, 292–300.
- Huang, X.; Ye, G. An image encryption algorithm based on hyper-chaos and DNA sequence. *Multimed. Tools Appl.* 2014, 72, 57–70.
- 11. Kocarev, L.; Lian, S. Chaos-Based Cryptography: Theory, Algorithms and Applications; Springer: Berlin, Germany, 2011.
- 12. Xiang, T.; Yu, C.; Chen, F. Fast encryption of JPEG 2000 images in wireless multimedia sensor networks. *Wirel. Algorithms Syst. Appl.* **2013**, *7992*, 196–205.
- 13. Zhang, X.; Sun, G.; Shen, L.; Qin, C. Compression of encrypted images with multi-layer decomposition. *Multimed. Tools Appl.* **2014**, *72*, 489–502.
- 14. Rajagopal, S.; Shenbagavalli, A. A survey of video encryption algorithms implemented in various stages of compression. *Int. J. Eng. Res. Technol.* **2014**, *2*, 1–10.

- Guo, J.; Qiu, W.; Du, C.; Chen, K. Scalable video encryption algorithm for H.264/SVC. In Proceedings of the 2nd International Conference on Computer Science and Electronics Engineering, Hangzhou, China, 22–23 March 2013; pp. 1165–1168.
- Zhang, X.; Deng, H.; Chen, L. The video encryption scheme based on perceptual encryption algorithm in H.264 standards. In Proceedings of the 2nd International Conference On Systems Engineering and Modeling, Beijing, China, 19–20 April 2013; pp. 148–152.
- Wang, Y.; Neill, M.; Kurugollu, F. A tunable encryption scheme and analysis of fast selective encryption for CAVLC and CABAC in H.264/AVC. *IEEE Trans. Circuits Syst. Video Technol.* 2013, 23, 1476–1490.
- Wei, Z.; Wu, Y.; Ding, X.; Deng, R. A scalable and format-compliant encryption scheme for H.264/SVC bit streams. *Signal Process. Image Commun.* 2012, 27, 1011–1024.
- Kamnoonwatana, N. Format-compliant perceptual video encryption based on multiple description coding. In Proceedings of the IEEE International Computer Conference on MICC, Kuala Lumpur, Malaysia, 26–28 November 2013; pp. 75–80.
- 20. Jiang, J.; Liu, Y.; Su, Z.; Zhang, G.; Xing, S. An improved selective encryption for H.264 video based on intra prediction mode scrambling. *J. Multimed.* **2010**, *5*, 464–472.
- 21. Zheng, L.; Xue, L. Motion vector encryption in multimedia streaming. In Proceedings of the 10th International Multimedia Modelling Conference, Brisbane, Australia, 5–7 January 2004; pp. 64–71.
- 22. Lian, S.; Liu, Z.; Ren, Z.; Wang, H. Secure advanced video coding based on selective encryption algorithms. *IEEE Trans. Consumer Electron.* **2006**, *52*, 621–629.
- 23. Stutz, T.; Uhl, A. A survey of H.264 AVC/SVC encryption. *IEEE Trans. Circuits Syst. Video Technol.* 2012, 22, 325–339.
- Thomas, N.; Bull, David; Redmill, D. A novel H.264 SVC encryption scheme for secure bit-rate transcoding. In Proceedings of the IEEE International Computer Conference on PCS, Chicago, IL, USA, 6–8 May 2009; pp. 1–4.
- 25. Asghar, M.; Ghanbari, M. An efficient security system for CABAC bin-strings of H. 264/SVC. *IEEE Trans. Circuits Syst. Video Technol.* **2014**, *23*, 425–437.
- Asghar, M.; Ghanbari, M.; Fleury, M.; Reed, M. Confidentiality of a selectively encrypted H. 264 coded video bit-stream. *J. Visual Commun. Image Represent.* 2014, 25, 487–498.
- 27. Shen, H.; Zhuo, L.; Zhao, Y. An efficient motion reference structure based selective encryption algorithm for H.264 videos. *IET Inf. Secur.* **2014**, *8*, 199–206.
- Gurijala, A.; Khayam, S.; Radha, H.; Deller, J. On encryption-compression tradeoff of pre/post-filtered images. *Proc. SPIE* 2005, 5915, 1–10.
- Jeong, S.; Lee, E.; Lee, S.; Chung, Y.; Min, B. Slice-Level selective encryption for protecting video data. In Proceedings of the IEEE International Computer Conference on Information Networking, Kuala Lumpur, Malaysia, 26–28 January 2011; pp. 54–57.
- Van Wallendael, G.; de Cock, J.; van Leuven, S.; Boho, A.; Lambert, P.; Preneel, B.; van de Walle, R. Format-compliant encryption techniques for high efficiency video coding. In Proceedings of the IEEE International Conference on Image Processing, Melbourne, Australia, 13–15 September 2013; pp. 4583–4587.

- Shahid, Z.; Chaumont, M.; Puech, W. Fast protection of H. 264/AVC by selective encryption of CAVLC and CABAC for I and P frames. *IEEE Trans. Circuits Syst. Video Technol.* 2014, 21, 565–576.
- 32. Zeng, B.; Yeung, S.; Zhu, S.; Gabbouj, M. Perceptual encryption of H. 264 videos: Embedding sign-flips into the integer-based transforms. *IEEE Inf. Forensics Secur.* **2014**, *9*, 309–320.
- Hellwagner, H.; Kuschnig, R.; Stutz, T.; Uhl, A. Efficient in-network adaptation of encrypted H.264/SVC content. Signal Process. Image Commun. 2009, 24, 740–758.
- Unterweger, A.; Uhl, A. Slice groups for post-compression region of interest encryption in H. 264/AVC and its scalable extension. *Signal Process. Image Commun.* 2014, 29, 1158–1170.
- 35. Sujatha, M.; Carol, V.; Teena, A.; Alice, F.; Carol, M. Encryption of compressed video using efficient RSA-CRT algorithm. *LNEE Emerg. Res. Electron.* **2014**, *248*, 49–55.
- Choi, S.; Lee, S.; Lee, Y.; Kim C.; Jeong, T. Secure video transmission on smartphones for mobile intelligent network. *Int. J. Secur. Appl.* 2013, 7, 143–154.
- Dworkin, M. Recommendation for Block Cipher Modes of Operation: Methods and Techniques; National Institute of Standards and Technology: Gaithersburg, MD, USA, 2001.
- 38. Thompson, C. Area-time complexity for VLSI. In Proceedings of the 11th Annual ACM Symposium on Theory of Computing, 30 April–2 May 1979, Atlanta, GA, USA; pp. 81–88.
- 39. Ullman, J. Computational Aspects of VLSI; Computer Science Press: Rockville, MD, USA, 1984.
- 40. Suaya, R.; Birtwistle, G. VLSI and Parallel Computation; Morgan Kaufmann: San Mateo, CA, USA, 1988.
- Hore, A.; Ziou, D. Image quality metrics: PSNR vs. SSIM. In Proceedings of the 2010 20th International Conference on Pattern Recognition, Istanbul, Turkey, 23–26 August 2010; pp. 2366–2369.
- Polastre, J.; Szewczyk, R.; Culler, D. Telos: Enabling ultra-low power wireless research. In Proceedings of the ACM/IEEE International Symposium Information Processing in Sensor Networks, Los Angeles, USA, 25–27 April 2005; pp. 364–369.
- 43. Processor Overviews BDTI, 2006. Available online: http://www.bdti.com/procsum/index.htm (accessed on 1 January 2015).

© 2015 by the authors; licensee MDPI, Basel, Switzerland. This article is an open access article distributed under the terms and conditions of the Creative Commons Attribution license (http://creativecommons.org/licenses/by/4.0/).