



Review

# Photocatalytic Self-Fenton System of g-C<sub>3</sub>N<sub>4</sub>-Based for Degradation of Emerging Contaminants: A Review of Advances and Prospects

Zhouze Chen <sup>1</sup>, Yujie Yan <sup>1</sup>, Changyu Lu <sup>2</sup>, Xue Lin <sup>3</sup>, Zhijing Fu <sup>2</sup>, Weilong Shi <sup>1,\*</sup> and Feng Guo <sup>4,\*</sup>

- School of Material Science and Engineering, Jiangsu University of Science and Technology, Zhenjiang 212003, China; yyj1575240510@163.com (Y.Y.)
- School of Water Resource and Environment, Hebei Province Key Laboratory of Sustained Utilization and Development of Water Recourse, Hebei Geo University, Shijiazhuang 050031, China
- <sup>3</sup> School of Material Science and Engineering, Beihua University, Jilin 132013, China
- School of Energy and Power, Jiangsu University of Science and Technology, Zhenjiang 212003, China
- \* Correspondence: shiwl@just.edu.cn (W.S.); gfeng0105@126.com (F.G.)

**Abstract:** The discharge of emerging pollutants in the industrial process poses a severe threat to the ecological environment and human health. Photocatalytic self-Fenton technology combines the advantages of photocatalysis and Fenton oxidation technology through the in situ generation of hydrogen peroxide  $(H_2O_2)$  and interaction with iron (Fe) ions to generate a large number of strong reactive oxygen species (ROS) to effectively degrade pollutants in the environment. Graphite carbon nitride  $(g-C_3N_4)$  is considered as the most potential photocatalytic oxygen reduction reaction (ORR) photocatalyst for  $H_2O_2$  production due to its excellent chemical/thermal stability, unique electronic structure, easy manufacturing, and moderate band gap (2.70 eV). Hence, in this review, we briefly introduce the advantages of the photocatalytic self-Fenton and its degradation mechanisms. In addition, the modification strategy of the  $g-C_3N_4$ -based photocatalytic self-Fenton system and related applications in environmental remediation are fully discussed and summarized in detail. Finally, the prospects and challenges of the  $g-C_3N_4$ -based photocatalytic self-Fenton system are discussed. We believe that this review can promote the construction of novel and efficient photocatalytic self-Fenton systems as well as further application in environmental remediation and other research fields.

**Keywords:** emerging pollutants; photocatalytic self-Fenton system; g- $C_3N_4$ ; modification strategy; environmental remediation



Citation: Chen, Z.; Yan, Y.; Lu, C.; Lin, X.; Fu, Z.; Shi, W.; Guo, F. Photocatalytic Self-Fenton System of g-C<sub>3</sub>N<sub>4</sub>-Based for Degradation of Emerging Contaminants: A Review of Advances and Prospects. *Molecules* **2023**, *28*, 5916. https://doi.org/ 10.3390/molecules28155916

Academic Editors: Hai-yang Liu and Barbara Bonelli

Received: 30 June 2023 Revised: 31 July 2023 Accepted: 31 July 2023 Published: 6 August 2023



Copyright: © 2023 by the authors. Licensee MDPI, Basel, Switzerland. This article is an open access article distributed under the terms and conditions of the Creative Commons Attribution (CC BY) license (https://creativecommons.org/licenses/by/4.0/).

# 1. Introduction

Since the middle of the 20th century, the rapid development of industrialization has appeared together with increasingly serious environmental problems, and the continuous release of toxic substances has led to the discovery of more and more emerging pollutants (e.g., antibiotics, dyes, etc.) in surface water, resulting in serious environmental pollution problems [1–5]. An increasing number of pollutants such as industrial dyes, antibiotics and agricultural chemicals exist widely in very low concentrations in the environment and thus are difficult to biodegrade, so the effective removal of these toxic species is related to human and biological health as well as sustainable reproduction [6–8].

In response to these problems, scientists have developed a series of water pollution treatment methods such as adsorption, flocculation, photodegradation, water splitting, and advanced oxidation processes (AOPs) [9–15]. Among them, AOPs are regarded as the most potential green treatment process to solve the problem of water pollution due to its strong oxidation capacity and without selectivity in the oxidation process, which has attracted global attention [16,17]. However, the traditional photocatalytic degradation technology relies on the active species produced by the semiconductor catalyst under light

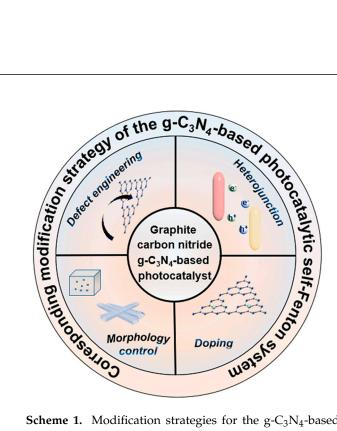
Molecules **2023**, 28, 5916 2 of 28

irradiation, which leads to a slow reaction rate, limited reaction applicability, and high light dependence, thus affecting its degradation performance. It is worth noting that photo-Fenton technology is considered to be one of the most cost-effective AOPs due to its nature of using sufficient ferrous ions (Fe<sup>2+</sup>) to activate hydrogen peroxide (H<sub>2</sub>O<sub>2</sub>) reactions to generate hydroxyl radicals (•OH) with strong oxidation capacity and sufficiently degrade organic pollutants to eventually mineralize into harmless small molecules (carbon dioxide, water, etc.), thus having important application potential in fields such as environmental remediation and waste treatment [18–22]. However, the single Fenton technology greatly limits its application in the field of degraded organic pollutants due to the following defects: (i) a large amount of  $H_2O_2$  is added, resulting in a high processing cost [23,24]; (ii) the slower reduction kinetics of Fe<sup>3+</sup>/Fe<sup>2+</sup> hinders the reaction efficiency and fails to adequately mineralize organic pollutants [25–29]. From the perspective of sustainable development, the photocatalytic self-Fenton system can organically combine photocatalytic with Fenton oxidation technology, which can not only solve the risk problem of adding extra H<sub>2</sub>O<sub>2</sub> in the traditional Fenton technology, but can also accelerate the Fe<sup>2+</sup>/Fe<sup>3+</sup> cycle, thus improving the removal efficiency of emerging pollutants [30]. Photocatalytic self-Fenton technology is mainly through the use of sunlight, which makes the photocatalyst, through photocatalytic oxygen reduction reaction (ORR) in situ, generate hydrogen peroxide (H<sub>2</sub>O<sub>2</sub>), and promotes the occurrence of heterogeneous self-Fenton reactions through the chain reaction with Fe<sup>2+</sup> to generate strong oxidizing radical active species (e.g.,  $\bullet$ OH,  $O_2^-$ ,  $^1O_2$ ), thus degrading and mineralizing organic pollutants in the water environment to form environmentally friendly species [31–33].

In recent years, researchers have made unremitting efforts to develop a series of photocatalytic materials with efficient  $H_2O_2$  production such as inorganic semiconductors like  $TiO_2$  [34], CdS [35], graphite carbon nitride  $(g-C_3N_4)$  [36–38], and triazine covalent organic framework (CTF) [39]. Among them,  $g-C_3N_4$ , as a new organic semiconductor material, is a potential ORR photocatalyst due to its unique melamine (melam) structure, which is conducive to the reduction of  $O_2$  molecules to  $H_2O_2$  through the two-electron path [40–44]. In addition,  $g-C_3N_4$  has the advantages of high stability, easy preparation, low cost, and non-toxicity, and has attracted widespread attention in the field of photocatalysis since it was first applied by Wang et al. [45]. For example, Ma et al. used doped phosphorus (P) atomic modified  $g-C_3N_4$  to promote the separation of photon-generated carriers, which increased the yield of in situ generated  $H_2O_2$ , and added  $FeSO_4\cdot 7H_2O$  as the source of  $Fe^{2+}$  in the system to promote the degradation effect of photocatalytic-self-Fenton technology on organic pollutants [46].

However, the existing reviews have not provided a complete and detailed overview of g- $C_3N_4$ -based photocatalytic self-Fenton systems. Therefore, this review summarizes the research progress of a g- $C_3N_4$ -based photocatalysis self-Fenton system. In the following sections, we will start with the photocatalysis self-Fenton reaction mechanism and comprehensively summarize the modification methods of g- $C_3N_4$ -based photocatalysis self-Fenton technology for the efficient degradation of emerging pollutants (Scheme 1) including heterojunction, element doping, morphology regulation, defect engineering, and other modification methods. At length, the prospects and challenges of the photocatalytic self-Fenton system are discussed from the perspective of high efficiency, green, and safety.

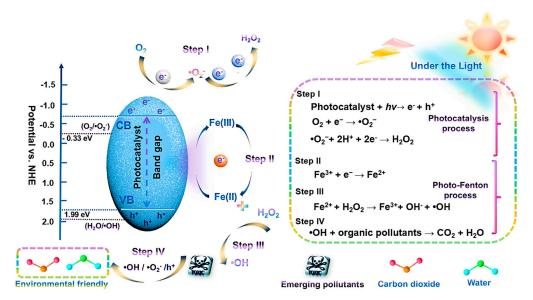
Molecules **2023**, 28, 5916 3 of 28



**Scheme 1.** Modification strategies for the g- $C_3N_4$ -based photocatalytic self-Fenton system are briefly described.

# 2. Fundamental Mechanisms of Degradation of Pollutants by Photocatalysis Self-Fenton Technology

The process of the degradation of emerging pollutants by the photocatalytic-self-Fenton system (Scheme 2) is mainly divided into two steps: (i) the photocatalyst can selectively and efficiently synthesize in situ  $H_2O_2$  by solar-driven (i.e., photocatalytic process); (ii) the chain reaction between  $H_2O_2$  and  $Fe^{2+}$  generates highly oxidized  $\bullet$ OH, and then realizes efficient, green, and mineralization of various emerging pollutants (i.e., photo-Fenton process) [47].



**Scheme 2.** Schematic diagram of the mechanism of the photocatalytic self-Fenton system for the degradation of emerging pollutants.

### 2.1. Mechanisms of the $H_2O_2$ Production by Photocatalyst

A prerequisite for the efficient photocatalytic-self-Fenton degradation of emerging pollutants is the ability of the photocatalyst to produce a sufficient amount of  $H_2O_2$ . Photo-driven  $H_2O_2$  production based on photocatalysts involves a series of complex and

Molecules 2023, 28, 5916 4 of 28

continuous photocatalytic reactions, which mainly consist of three consecutive reaction steps: (i) after the photocatalyst absorbs light energy greater than its band gap, the electrons (e $^-$ ) are excited to migrate from the valence band (VB) to the conduction band (CB), leaving holes (h $^+$ ) in the VB (Equation (1)); (ii) photo-excited electrons and holes migrate to the surface of the photocatalyst and participate in the surface redox reactions to produce reactive oxygen species (ROS); (iii) during this photocatalytic reaction, the carriers inevitably tend to recombine to form electron–hole pairs, while the surviving carriers migrate to the catalyst surface to participate in  $H_2O$  oxidation and  $O_2$  reduction reactions (Equations (2) and (3)) and generate  $H_2O_2$ .

photocatalyst + hv 
$$\rightarrow$$
 photocatalyst ( h<sup>+</sup> + e<sup>-</sup>) (1)

$$e^- + O_2 \to O_2^-$$
 (2)

$$O_2 + 2e^- + 2H^+ \to H_2O_2$$
 (3)

In addition, since the research process of  $H_2O_2$  production mainly focuses on the reduction of  $O_2$ , it can also be achieved through the two-step single-e<sup>-</sup> oxygen reduction reaction (Equations (4)–(6)) [48–50]. Specifically, during the ORR, the photo-induced electrons of the photocatalyst conduction band can react with  $O_2$  adsorbed on the surface to produce  $O_2^-$  (Equation (2)), while  $O_2$  can also react with  $O_2$  adsorbed on the surface to produce  $O_2^-$  (Equation (2)), while  $O_2$  can also react with  $O_2$  and finally, the reaction with  $O_2$  and finally, the reaction with  $O_2$  and finally, the reaction with  $O_2$  and  $O_2$  (Equation (6)). It is worth noting that although four-electron ORR is beneficial to  $O_2$  generation (Equation (7)), the selectivity for the formation of  $O_2$  from oxygen is diminished [51–53]. In addition, as the generation of  $O_2$  needs more negative potential ( $O_2$  than the one-step double electron reaction ( $O_2$  needs more negative potential ( $O_2$  than the one-step double electron ORR reduces the  $O_2$  yield and selectivity [41,54]. In summary, the one-step double electron oxygen reduction pathway is more advantageous for the production of light-induced  $O_2$  and involved  $O_2$  and  $O_2$  and  $O_2$  are reduction pathway is more advantageous for the production of light-induced  $O_2$  and  $O_2$  are reduction pathway is more advantageous for the production of light-induced  $O_2$  are reduction of light-induced  $O_2$  and  $O_2$  are reduction of light-induced  $O_2$  are reduction of light-induced  $O_2$  and  $O_2$  are reduction of light-induced  $O_2$  are reduction of light-induced  $O_2$  and  $O_2$  are reduction of light-induced  $O_2$  and  $O_2$  are reduction of light-induced  $O_2$  are reduction of light-induced  $O_2$  and  $O_2$  are reduction of ligh

$$O_2 + H^+ \to HO_2^- \tag{4}$$

$$HO_2^{-} + e^{-} \to HO_2^{-}$$
 (5)

$$HO_2^- + H^+ \to H_2O_2$$
 (6)

$$O_2 + 4e^- + 4H^+ \rightarrow 2H_2O$$
 (7)

# 2.2. Mechanisms of the Fe<sup>2+</sup>/H<sub>2</sub>O<sub>2</sub>-Mediated Fenton Reaction to Remove Emerging Pollutants

In 1894, Fenton technology was first proposed by the famous scientist Fenton for water treatment, mainly because ferrous ion (Fe<sup>2+</sup>) reacts with  $H_2O_2$  to produce  $\bullet$ OH with high oxidation capacity, which oxidizes and decomposes many refractory pollutants [55]. In addition, Haber et al. first studied the traditional homogeneous Fenton reaction between Fe<sup>2+</sup> and  $H_2O_2$  and formed an extraordinary complicated chain Fenton reaction, which is mainly divided into three chain steps: the initiation, propagation, and termination reaction [56]. In detail, these steps include (i) the production of  $\bullet$ OH through oxidation reactions, at the same time, Fe<sup>2+</sup> is oxidized to Fe<sup>3+</sup> (Equation (8)); (ii)  $\bullet$ OH with strong oxidation capacity and high electronegativity can react with organic compounds to form organic radical intermediates and hydroxylation products through the redox reaction and

Molecules **2023**, 28, 5916 5 of 28

dehydrogenation reaction (Equation (9)) [47,57,58]; (iii) emerging pollutants react with  $\bullet$ OH to form H<sub>2</sub>O and CO<sub>2</sub> (Equation (10)).

$$Fe^{3+} + e^{-} \to Fe^{2+}$$
 (8)

$$Fe^{2+} + H_2O_2 \to Fe^{3+} + OH^- + \bullet OH$$
 (9)

•OH + emerging pollutants 
$$\rightarrow$$
 CO<sub>2</sub> + H<sub>2</sub>O (10)

However, it is inevitable that excess  $H_2O_2$  may further react with the generated  $\bullet$ OH to produce  $HO_2^-$ , while  $Fe^{3+}$  can also react with  $H_2O_2$  and then be reduced to  $Fe^{2+}$ ;  $H_2O_2$  is oxidized to  $HO_2^-$ . Therefore, the use of the initiation and propagation responses in the Fenton reaction system to avoid these unwanted termination reactions remains a considerable challenge.

# 2.3. The Influence Factors of $H_2O_2$ Generation

Efficient photocatalytic  $H_2O_2$  production mainly depends on the suitable reaction conditions. First of all, suitable solvents (ethanol and isopropanol) provide a substantial role for photocatalytic  $H_2O_2$  production as they can not only serve as electron donors to consume holes, but also promote the separation and migration of photo-generated carriers, so that more electrons can be used to reduce  $O_2$  [59,60]. In the next place, since the content of protons is closely related to the production of  $H_2O_2$  based on the ORR pathway, in general, acidic conditions (pH < 7) are conducive to proton coupled electron transfer and promote  $H_2O_2$  production, whereas alkaline conditions (pH > 7) may produce excess protons, leading to the further reaction of  $H_2O_2$  with  $H_2O$  [61–63]. At length, sufficient  $O_2$  is the key to ensure a high  $H_2O_2$  yield, so the  $O_2$  consumed can be replenished continuously through the continuous supply of oxygen and four-electron water oxidation reactions during the reaction.

# 2.4. The Influence Factors of Fenton Reaction

The activity of the Fenton reaction greatly determines the mineralization efficiency of the pollutants, and the conventional homogeneous Fenton reaction is mainly affected by the following aspects: (i) pH value, as the activity of the Fenton reaction is limited by the pH value of the reaction solution because the Fenton reaction is conducive to the reaction of ferrous ions with  $H_2O_2$  to form  $\cdot OH$  under acidic conditions (pH = 3–4) [64]; (ii)  $H_2O_2$  concentration, as the concentration of  $H_2O_2$  is critical to the activity of Fenton reaction, so a low concentration will inhibit the reaction rate, while a high concentration will not only lead to low utilization and precipitation, but  $Fe^{2+}$  will also be oxidized to  $Fe^{3+}$  at the beginning of the reaction, thus inhibiting the production of  $\bullet OH$  [65,66]; (iii)  $Fe^{2+}$  concentration, as the reaction rate is slow when the concentration is too low, at high concentration,  $H_2O_2$  will be reduced, and  $Fe^{2+}$  will be oxidized to  $Fe^{3+}$  [67,68].

# 3. Graphite Carbon Nitride (g-C<sub>3</sub>N<sub>4</sub>) Material

# 3.1. Synthetic Methods and Morphology of g-C<sub>3</sub>N<sub>4</sub>

Due to the small specific surface area of g- $C_3N_4$ , the low utilization efficiency of visible light and the easy recombination of the photogenerated electrons and holes, researchers have improved the photocatalytic activity of g- $C_3N_4$  through different synthesis methods and morphological regulation [69–71].

As one of the most commonly used synthesis methods of g- $C_3N_4$ , thermal polymerization, which has the advantages of simple operation, safety, and easy control, produces the triazine ring structure g- $C_3N_4$  by the pyrolysis polymerization of nitrogen-containing organic compounds such as melamine, urea, and thiourea at high temperature [72–75]. For example, Li et al. used melamine as a precursor to obtain g- $C_3N_4$  with curled edges through two-step thermal polymerization [76]. However, it is worth noting that compared

Molecules 2023, 28, 5916 6 of 28

with traditional low-dimensional materials,  $g-C_3N_4$  obtained by the thermal polymerization of precursors is mostly of a block or lamellar structure, which is unfavorable to the photogenerated carrier separation and transport, thus limiting its photocatalytic activity. However, the solvothermal method can, by the thermal polymerization of organic precursors, form  $g-C_3N_4$  with a nanoparticle or nanosheet structure under high temperature solvent conditions to solve the limitations of thermal polymerization method [77,78]. For example, Zhou et al. successfully prepared  $g-C_3N_4$  metal-free composite (CNQDs/CN) modified with  $g-C_3N_4$  quantum dots (CNQDs) by a simple solvothermal method, which significantly improved the photogenerated charge separation and migration rate of  $g-C_3N_4$ , thus showing excellent photocatalytic degradation activity [79].

Furthermore, the porous g- $C_3N_4$  with different nanostructures and morphologies can be obtained by depositing organic precursors in the template (silica gel, alumina) channels and conducting pyrolysis or chemical transformation [80,81]. Goettmann et al. used cyanamide as the precursor and  $SiO_2$  nanoparticles as the template; after heat treatment and condensation, g- $C_3N_4$  with high specific surface area and pore structure was obtained, which significantly increased its photocatalytic activity and light absorption capacity [82]. In addition to the above commonly used synthesis methods, there are some other methods such as microwave assisted synthesis, the sol–gel method, electrochemical synthesis, etc. that can achieve accurate control of the morphology and structure of g- $C_3N_4$  by regulating the reaction conditions, etc., thus providing diversified options for its application in the field of photocatalysis [83,84].

# 3.2. Band Structure of g- $C_3N_4$

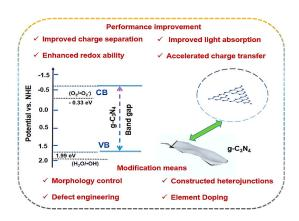
In addition, graphite phase carbon nitride  $(g-C_3N_4)$ , as a kind of carbide with a unique 2D layered structure, with easy to obtain raw materials, a medium band gap (2.70 eV), excellent chemical/thermal stability, and can absorb visible light at about 450–460 nm, is considered to be the most promising non-metallic visible light catalyst after TiO<sub>2</sub> [85–88]. In particular, CN has the highest nitrogen content among known 2D carbon materials and the unique  $sp^2$ -hybridization of C and N has been used to construct  $\pi$ -conjugated structures [89-92]. In addition, from the perspective of band position, the CB position of  $g-C_3N_4$  (-1.27 V vs. NHE) is more negative than the standard potential ( $O_2^-$ : -0.33eV vs. NHE) of  $O_2/O_2^-$ , so the electrons on the conduction band (CB) of g- $C_3N_4$  can effectively reduce  $O_2$  to  $O_2^-$ , which is more conducive to the generation of  $H_2O_2$  in the photocatalytic self-Fenton reaction process through the double-electron oxygen reduction path. More importantly, the low valence band (VB) (1.4 eV vs. NHE) of g-C<sub>3</sub>N<sub>4</sub> effectively prevents the oxidation of H<sub>2</sub>O<sub>2</sub> during light irradiation [46,93–95]. Therefore, g-C<sub>3</sub>N<sub>4</sub> is considered as a promising candidate for the in situ generation of  $H_2O_2$ . Unfortunately, some inherent scientific problems including the easy recombination of electron-hole pairs, small specific surface area, and low utilization of visible light, limit the practical application of original  $g-C_3N_4$  in the actual photocatalytic self-Fenton system [96–99]. In order to solve the above limitations, as shown in Table 1, scientists have carried out various physical and chemical modifications of g-C<sub>3</sub>N<sub>4</sub> (Scheme 3) from the aspects of morphological control, defect engineering, element doping, heterojunction construction, etc., to enhance the visible light capture, carrier migration, and separation rate to further improve the photocatalytic self-Fenton degradation activity of  $g-C_3N_4$  [100–104]. Furthermore, we integrated the full text abbreviations into Table 2.

*Molecules* **2023**, 28, 5916 7 of 28

 $\textbf{Table 1.} \ \ \text{Summary of the recent classification of pollutants degraded by the photocatalytic self-Fenton system based on g-C_3N_4. (N/A is not available).}$ 

Year	Photocatalysts	Light Source	Iron Ion Source	Sacrificial Agent	Pollutants	H <sub>2</sub> O <sub>2</sub> Yield	Pollutant Removal (%)	TOC Removal (%)	Ref.
2020	P-g-C <sub>3</sub> N <sub>4</sub>	Vis	FeSO <sub>4</sub> ·7H <sub>2</sub> O	-	2,4-DCP	23.5 $\mu$ M h <sup>-1</sup>	91	42.7	[46]
	Ti <sup>3+</sup> -TiO <sub>2</sub> -C <sub>3</sub> N <sub>4</sub> por	Vis	-	-	MO	$6.32 \text{ mM h}^{-1}$	97.9	89	[105]
	M101-Ux	Vis	MIL101	-	2,6-DCP/2,4,5- TCP	$23~\mu\mathrm{M}~\mathrm{h}^{-1}$	98.7/97.3	16/14	[106]
	$TE-g-C_3N_4$	Vis	FeCl <sub>3</sub>	-	RhB	N/A	~100	-	[107]
	$\alpha$ -Fe <sub>2</sub> O <sub>3</sub> /g-C <sub>3</sub> N <sub>4</sub>	Vis	$\alpha$ -Fe <sub>2</sub> O <sub>3</sub>	IPA	RhB/TC	$7.5~\mu{ m M}~{ m h}^{-1}$	96/95	92/86	[93]
	Al <sup>0</sup> -CNTs/CNTs- Fe-Cu	Vis	FeSO <sub>4</sub> 7H <sub>2</sub> O	-	SMR	N/A	85	60	[108]
	Metal-free GCN	Vis	Fe(II)	Isopropyl alcohol	GA	N/A	~93	88.8	[109]
2021	$ZnO/g-C_3N_4$	Vis	$FeSO_4$	IPA	Bactericidal	$5312.45~\mu M~L^{-1}$	97.4	-	[110]
	SCNO@CdS	Vis	FeCl <sub>2</sub> ·4H <sub>2</sub> O	IPA	RhB	$79,971.0~\mu{ m M~g^{-1}~h^{-1}}$	~83	-	[111]
	$P-C_3N_4/O-C_3N_4$	Vis	FeSO <sub>4</sub> 7H <sub>2</sub> O	IPA	MTZ	$179~\mu{ m M~h^{-1}}$	91.6	=	[112]
	$g-C_3N_4/PDI$	Vis	FeSO <sub>4</sub> 7H <sub>2</sub> O	-	Bactericidal	$112.95~\mu{ m M}~{ m h}^{-1}$	~100	-	[113]
2022	GCN	Vis	FeSO <sub>4</sub> 7H <sub>2</sub> O	IPA	2,4-DCP	$21.59 \text{ mM h}^{-1} \text{ g}^{-1}$	88.8	=	[114]
	UPCN	Vis	FeCl <sub>3</sub> ·6H <sub>2</sub> O	IPA	OTC	23.91 $\mu$ M L <sup>-1</sup>	86.23	486	[115]
	Cg-C <sub>3</sub> N <sub>4</sub>	Vis	FeSO <sub>4</sub> 7H <sub>2</sub> O	IPA	4-CP	$217.26~\mu{ m M~g^{-1}~h^{-1}}$	~98	59.64	[116]
	KBCN	Vis	-	-	RhB/CR	$57.7 \ \mu M \ h^{-1}$	93.3/96.6	-	[117]
	OPCN	Vis	FeCl <sub>3</sub> ⋅6H <sub>2</sub> O	IPA	2,4-DCP	$25.06~\mu M~h^{-1}$	93	42.22	[24]
	CUCN	Vis	FeSO <sub>4</sub> 7H <sub>2</sub> O	-	RhB	$14.81~\mu{ m M}~{ m h}^{-1}$	up to 100	63.77	[118]
	TFMS-CP	Vis	FeCl <sub>3</sub>	IPA	PH/HQ/MO	$1.02~\mu\mathrm{M}~\mathrm{h}^{-1}$	92.6/84.6/88.2	-	[119]
2023	$MoS_{2-v}/TCN$	Vis	-	IPA	RhB	$1879~\mu{ m M~g^{-1}~h^{-1}}$	98.5	-	[120]
	PC@PL	Vis	$LaFeO_3$	=	MB	$7.86~\mu M~L^{-1}$	97	=	[121]
	Coral-B-CN	Vis	FeSO <sub>4</sub> 7H <sub>2</sub> O	-	4-CP	$314.55 \ \mu M \ g^{-1} \ h^{-1}$	99.6	70.3	[122]
	Cv-PCNNS	Vis	FeSO <sub>4</sub> 7H <sub>2</sub> O	IPA	MTZ	984.8 $\mu$ M L <sup>-1</sup> h <sup>-1</sup>	90.7	62	[123]
	CPBA-CN	Vis	FeCl <sub>2</sub> ·4H <sub>2</sub> O	-	4-CP	$156.4~\mu{ m M}~{ m h}^{-1}$	~97	74.6	[124]
	KCN	Vis	-	IPA	BPA	$1.76~{ m mM}~{ m h}^{-1}$	95.6	63.8	[125]

Molecules **2023**, 28, 5916 8 of 28



**Scheme 3.** Schematic representation of the modification of the photocatalytic self-Fenton system based on the g- $C_3N_4$  photocatalyst.

**Table 2.** Summary of the full text abbreviations.

Abbreviated Pre-Name	Abbreviated Name			
Hydrogen peroxide	H <sub>2</sub> O <sub>2</sub>			
Reactive oxygen species	ROS			
Superoxide anion radical	$O_2^-$			
Singlet oxygen	$^{1}\tilde{O_{2}}$			
Graphite carbon nitride	$g$ - $C_3N_4$			
Oxygen reduction reaction	ORR			
Advanced oxidation processes	AOPs			
Hydroxyl radicals	•ОН			
Valence band	VB			
Conduction band	СВ			
2,4-dichlorophenol	2,4-DCP			
Methyl Orange	MO			
2,4,5-Trichlorophenol	2,4,5-TCP			
Rhodamine B	RhB			
Tetracycline	TC			
2,6-dichlorophen	2,6-DCP			
Sulfamerazine	SMR			
Gallic acid	GA			
Metronidazole	MTZ			
4-Chlorophenol	4-CP			
Phenol	PH			
Hydroquinone	HQ			
Oxytetracycline	OTC			
Methylene Blue	MB			
Metronidazole	MTZ			

# 4. Various Modification Strategies for Photocatalytic Self-Fenton Based on g-C<sub>3</sub>N<sub>4</sub>

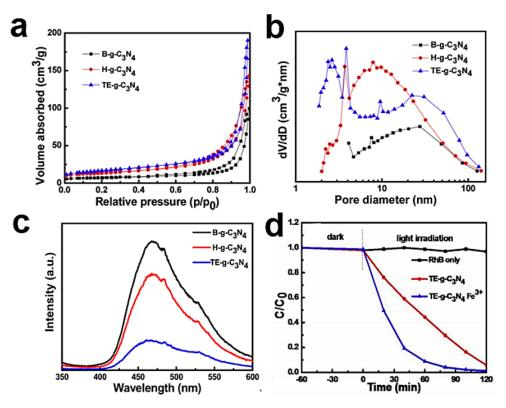
# 4.1. Morphology Control

The regulation of the morphology of the photocatalyst can improve the specific surface area and expose more reactive sites, thus affecting the photocatalytic activity to a certain extent [126–128]. Unfortunately, the practical application of the original g-C<sub>3</sub>N<sub>4</sub> is limited due to the small specific surface area, the high photo-generated carrier recombination rate, and weak van der Waals force interaction between layers [129–131]. Currently, the morphological adjustment work of g-C<sub>3</sub>N<sub>4</sub> is mainly focused on high-dimensional porous engineering and low-dimensional nanostructure control including templating, supramolecular preorganization, and the exfoliation method (e.g., liquid phase ultrasound [132], chemical oxidation [133], and gas template stripping [134], etc.), successfully realizing the transformation from the bulk phase structure to nanosheets. For instance, Cui's group prepared mesoporous CN (mpg-CN) nanosheets with a specific surface area of 180 m<sup>2</sup>g<sup>-1</sup>

Molecules **2023**, 28, 5916 9 of 28

using 12 nm silica particles as a template through the silicon hard template method [135]. Shortly after, Xu et al. used the thermal oxidation etch stripping approach to fabricate a two-dimensional (2D) graphene-like carbon nitride-like structure (GA- $C_3N_4$ ) with a specific surface area of 30.1 m<sup>2</sup>g<sup>-1</sup> [136]. It is worth noting that the construction of porous and hierarchical 2D g- $C_3N_4$  can not only enhance the light absorption, but also promote photo-induced charge separation and migration by shortening the transmission distance, which is conducive to the photocatalytic in situ production of  $H_2O_2$  as an intermediate to enable the production of OH for the degradation of visible light-driven pollutants [129].

The specific surface area (Figure 1a) and pore volume (Figure 1b) of TE-g- $C_3N_4$  nanosheets prepared by Li et al. by the thermal exfoliation method have been greatly improved compared with the bulk g- $C_3N_4$  (B-g- $C_3N_4$ ), providing more abundant reaction sites and light capturing ability [107]. In addition, due to the improvement in the TE-g- $C_3N_4$  photo-generated charge separation efficiency (Figure 1c), the in situ generation of  $H_2O_2$  was promoted, and the efficient degradation of the organic pollutant rhodamine B (RhB) was quickly completed (Figure 1d) in the presence of Fe<sup>3+</sup> (supplied by FeCl<sub>3</sub>) as the catalyst. To our knowledge, this work is the first to incorporate a practical application of photo-Fenton degradation pollutants without the external addition of  $H_2O_2$ .

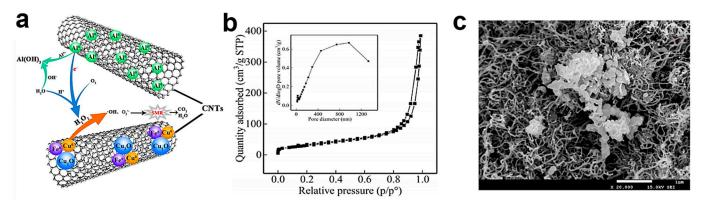


**Figure 1.** (a) Nitrogen adsorption–desorption isotherms and (b) Barrett–Joyner–Halenda (BJH) pore size distribution plots for the B-g- $C_3N_4$ , H-g- $C_3N_4$ , and TE-g- $C_3N_4$  samples, respectively. (c) Photoluminescence PL spectra of B-g- $C_3N_4$ , H-g- $C_3N_4$ , and TE-g- $C_3N_4$ . (d) Removal efficiency of RhB using TE-g- $C_3N_4$  [107]. Copyright 2020, Elsevier.

In addition, the construction of three-dimensional (3D) structures also has a significant impact on the photocatalytic activity. Compared with the conventional 2D structure, the 3D structure has the advantages of larger specific surface area, a large number of active sites, and better light refraction, promoting photo-generated carrier separation and inhibiting carrier recombination [137]. Chen et al. used a novel catalyst (CNT-Fe-Cu) combined with Al<sup>0</sup>-carbon nanotubes (CNTs) to construct a photocatalytic self-Fenton system under visible light irradiation (Figure 2a) [108]. Among them, the Al<sup>0</sup>-CNTs composite, due to its 3D tubular structure, has a large specific surface area (Figure 2b), which promotes

Molecules **2023**, 28, 5916 10 of 28

photo-generated electron separation and migration;  $H_2O_2$  can be generated in situ under oxygen aeration, while the CNT-Fe-Cu composite can convert  $H_2O_2$  into  $\bullet$ OH and  $O_2^-$  radicals. The deposition of Fe and Cu metals on the surface of CNTs improved the catalytic activity (Figure 2c), resulting in the efficient degradation of *sulfamerazine* (SMR) at neutral pH. Although morphology control is a very important means by which to improve the photocatalytic performance of materials, the degree of modification is still low, so other modification strategies are often combined to improve the photocatalytic reactivity. Dang et al. modified CN by combining morphology regulation and P doping using isopropyl alcohol as the hole scavenger, where the  $H_2O_2$  generation rate under visible light was up to 1684  $\mu$ mol  $h^{-1}g^{-1}$ , which was 11.2 times the volume of pristine CN [138]. Due to the synergistic effect of the two modification methods, the change in morphology significantly enhances the specific surface area and light response, and the P element doping effectively regulates the band structure and promotes the separation of photoinduced carriers, thus enhancing the photocatalytic activity.



**Figure 2.** (a) The reaction mechanism of the  $Al^0$ -CNTs-Fe-Cu/O<sub>2</sub> system. (b) N<sub>2</sub> adsorption/desorption isotherm and the pore size distribution (the inset) of CNTs-Fe-Cu. (c) SEM image of the CNTs-Fe-Cu composite [108]. Copyright 2020, Elsevier.

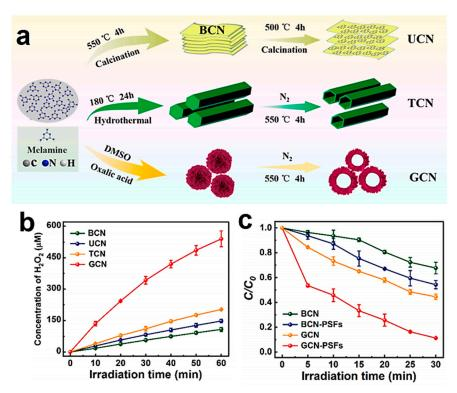
### 4.2. Defect Engineering

In recent years, introducing defects (such as oxygen vacancy [139], sulfur vacancy [140], carbon vacancy [141], and nitrogen vacancy [142]) with appropriate concentrations in photocatalysts has been proven to be an effective way to improve photocatalytic activity. On the one hand, the introduction of defects in g-C<sub>3</sub>N<sub>4</sub> can adjust its band structure, activate oxygen molecule, narrow the band gap, and effectively broaden the visible light absorption range. On the other hand, the defect can act as the capture center of the photo-generated carrier, which can effectively reduce the recombination rate of photoinduced electron-hole pairs and improve the photocatalytic H<sub>2</sub>O<sub>2</sub> generation [143]. In a typical case, Zhang et al. introduced double defect sites (-C≡N groups and N-vacancy) sequentially into g-C<sub>3</sub>N<sub>4</sub> (Nv-C≡N-CN), forming an electron-rich structure that resulted in a more local charge density distribution to improve the visible light absorption and photogenerated carrier separation and migration [144]. In addition, the N-vacancy and  $-C \equiv N$ groups can activate  $O_2$  and promote the adsorption of  $H^+$ , respectively, thus significantly improving the H<sub>2</sub>O<sub>2</sub> generation. As a result, Nv-C≡N-CN reached the H<sub>2</sub>O<sub>2</sub> generation rate of 3093 mmol  $g^{-1}h^{-1}$ , which was 8.7 times stronger than the original CN (PCN) under visible light. Notably, the introduction of N defects can narrow the band gap of the photocatalyst and form a defect state, thereby enhancing light capture and accelerating the photo-generated carrier separation and migration [145].

Wu et al. constructed a photocatalytic self-Fenton system (GCN-PSFs) for the degradation of 2,4-dichlorophenol (2,4-DCP) by introducing carbon defects into garland g-C<sub>3</sub>N<sub>4</sub> (Figure 3a) [114]. Notably, in the absence of a sacrificial agent, the introduction of carbon defects not only accelerated charge separation, but also improved the double-electron ORR, resulting in a  $H_2O_2$  yield of 507.82  $\mu$ M g<sup>-1</sup> h<sup>-1</sup> for garland g-C<sub>3</sub>N<sub>4</sub> (GCN) (Figure 3b).

Molecules **2023**, 28, 5916 11 of 28

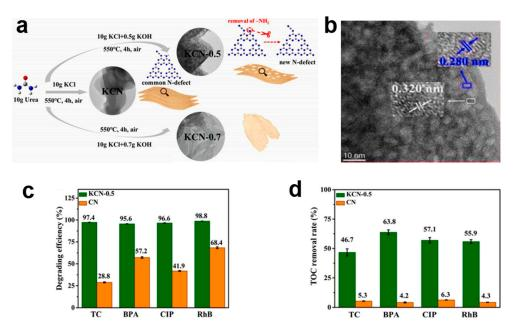
Subsequently, compared with pure BCN and GCN, the photocatalytic degradation 2,4-DCP activities of BCN-PSFs and GCN-PSFs formed by adding  $Fe^{2+}$  to the photocatalytic degradation system could reach 45.8 and 88.8%, respectively (Figure 3c). The improvement in the photocatalytic degradation activity is mainly attributed to the following reasons: (i) the introduction of carbon defects accelerates the separation of photo-generated electron and holes, improving the adsorption capacity of  $O_2$  and the production of  $H_2O_2$  by double-electron ORR; (ii) the stable production of  $H_2O_2$  can effectively transform into  $\bullet$ OH to degrade organic pollutants.



**Figure 3.** (a) Synthesis schematic diagram of g- $C_3N_4$  with four different morphologies (BCN, UCN, TCN, and GCN). (b) Photocatalytic  $H_2O_2$  production of BCN, UCN, TCN, and GCN under visible light irradiation. (c) The photocatalytic decomposition curves of 2,4-DCP with BCN, BCN-PSFs, GCN, and GCN-PSFs under visible light irradiation. Reproduced with permission [114]. Copyright 2022, Elsevier.

In addition, under suitable basicity, Yue et al. used the one-step thermal polymerization method of urea in KOH-KCl to construct a novel carbon nitride (CN) with abundant surface N defects and compressed  $\pi$ – $\pi$  layer stacking for the photocatalytic self-Fenton removal of organic pollutants in water (Figure 4a) [125]. The high-resolution transmission electron microscopy (HR-TEM) images in Figure 4b display two different spacing lattice fringes, which are due to the stacking distances of different  $\pi$ – $\pi$  layers at the surface and bulk phases, forming a double structure [146]. Due to the unique surface N defect that transfers photo-generated electrons to O<sub>2</sub>, KCN-0.5 exhibited an efficient in situ H<sub>2</sub>O<sub>2</sub> production of 3.69 mM h<sup>-1</sup> g<sup>-1</sup> under  $\lambda$  = 420 nm and an aqueous solution containing IPA. As expected, KCN-0.5 exhibited excellent photocatalytic self-Fenton degradation and mineralized organic pollutants (tetracycline hydrochloride, bisphenol A, ciprofloxacin, rhodamine B) efficiency (Figure 4c,d). Therefore, the regulation of defects can promote the generation of H<sub>2</sub>O<sub>2</sub> and further activate the H<sub>2</sub>O<sub>2</sub> into ·OH (H<sub>2</sub>O<sub>2</sub> + e<sup>-</sup>  $\rightarrow$  ·OH + OH<sup>-</sup>), so as to improve the photocatalytic self-Fenton degradation activity of emerging pollutants.

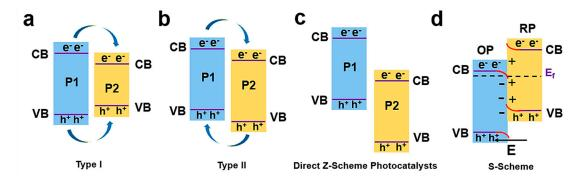
Molecules **2023**, 28, 5916 12 of 28



**Figure 4.** (a) Schematic diagram of the formation process of the as-prepared catalysts. (b) HR-TEM images of KCN-0.5. (c,d) Degrading efficiencies and the TOC removal rates of organic pollutants by KCN-0.5 and CN. Reproduced with permission [125]. Copyright 2023, Elsevier.

# 4.3. Constructed Heterojunctions

Coupling g- $C_3N_4$  to other photocatalysts with a staggered band structure (including metals, metal oxides, inorganic semiconductors, conductive polymers, etc.) by synthetic means to form heterostructures is also an effective way to improve the separation and migration of photogenerated carriers and improve their photocatalytic activity [147–149]. Moreover, compared with other commonly used g- $C_3N_4$  structural modification methods, the establishment of heterogeneous structures has the advantage of being more controllable and facile [150]. Generally speaking, heterojunctions are divided into traditional heterojunctions (Type-I, II), Z-scheme heterojunctions, and emerging S-scheme heterojunctions (Scheme 4).

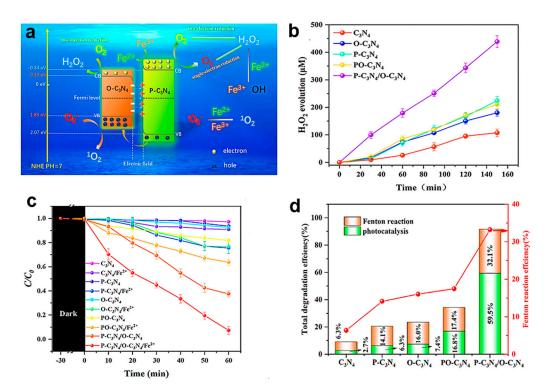


**Scheme 4.** Schematic representation of the traditional (a) Type-I, (b) Type-II, (c) Z-scheme, and (d) S-scheme electron transfer paths.

Due to the difference in band structure between the phosphorus-doped  $C_3N_4$  (P- $C_3N_4$ ) and oxygen-doped  $C_3N_4$  (O- $C_3N_4$ ), Li et al. prepared a P- $C_3N_4$ /O- $C_3N_4$  Type-I heterojunction as an efficient photocatalytic self-Fenton reaction catalyst (Figure 5a) [112]. From the transmission electron microscopy (TEM), it is evident that P- $C_3N_4$ /O- $C_3N_4$  had been successfully synthesized. Under visible light irradiation, the formation of a Type-I heterojunction effectively promoted the photo-induced carrier separation with the help of an internal-electric-field, and the in situ generation rate of  $H_2O_2$  was as high as 179  $\mu$ M g<sup>-1</sup> h<sup>-1</sup> (Figure 5b). In the presence of Fe<sup>2+</sup>, the photocatalytic self-Fenton

Molecules **2023**, 28, 5916 13 of 28

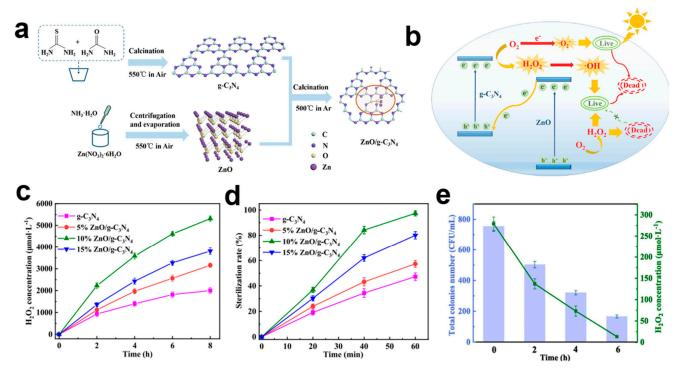
degradation of metronidazole (MTZ) by the  $P-C_3N_4/O-C_3N_4$  Type-I heterojunction in Fenton within 60 min was 91.6%, which is 10.3 times that of pure  $C_3N_4$  (Figure 5c,d). However, in the conventional Type-I heterojunction, since the semiconductor band structure is easily included, electrons and holes tend to migrate to the other semiconductor for recombination, which is not conducive to carrier separation.



**Figure 5.** (a) The possible mechanism in the photocatalysis-self-Fenton reaction using the Type-I  $P-C_3N_4/O-C_3N_4$  isotype heterojunction. (b) Photocatalytic  $H_2O_2$  production in an air-saturated solution with EtOH as scavenger of  $h^+$  in the presence of various photocatalysts. (c) MTZ degradation efficiency in the photocatalytic process and photocatalysis-self-Fenton process using different photocatalysts. (d) The contribution of the photocatalytic process and Fenton reaction in the presence of various photocatalysts [112]. Copyright 2022, Elsevier.

Fortunately, for the Type-II heterojunction, due to the interleaving semiconductor band structure, electrons and holes are easily separated in space, thus reducing carrier recombination to further promote photocatalytic self-Fenton activity. Geng et al. prepared a novel ZnO/g-C<sub>3</sub>N<sub>4</sub> Type-II heterojunction photocatalytic self-Fenton system by the thermal polycondensation process (Figure 6a) for the in situ sterilization in natural water under simulated sunlight [110]. By constructing a Type-II heterojunction, the response ability of the ZnO/g-C<sub>3</sub>N<sub>4</sub> catalyst to sunlight and photoinduced charge separation was improved (Figure 6b), and the in situ  $H_2O_2$  production and sterilization performance of the 10 wt% ZnO/g-C<sub>3</sub>N<sub>4</sub> heterojunction catalyst within 60 min were 5312.45  $\mu$ mol·L<sup>-1</sup> and 97.4%, respectively (Figure 6c,d). It is worth mentioning that after the end of the disinfection process, the number of colonies and the concentration of hydrogen peroxide continued to decrease (Figure 6e), which may be due to the fact that there was still a certain concentration of hydrogen peroxide that could kill bacteria in the solution after the end of the photocatalysis. Unfortunately, due to the existence of electrostatic repulsion, Type-II heterojunctions still face the problem of poor redox capacity [151].

Molecules **2023**, 28, 5916 14 of 28



**Figure 6.** (a) Synthetic process of the  $ZnO/g-C_3N_4$  heterojunction photocatalyst. (b) Pathway of  $H_2O_2$  production and photocatalytic sterilization. (c)  $H_2O_2$  productivity under simulated sunlight over various catalysts. (d) Sterilization efficiency for bacteria over different photocatalysts. (e) Residual sterilization performance after the photocatalytic process [110]. Copyright 2021, Elsevier.

Based on the Z-scheme heterojunction simulated by natural plant photosynthesis, it could not only improve the photo-generated carrier separation efficiency, but also retained strong redox potential, thus overcoming the defects of Type-II heterojunction. Recently, Wang et al. prepared an efficient Z-scheme α-Fe<sub>2</sub>O<sub>3</sub>/g-C<sub>3</sub>N<sub>4</sub> photocatalytic self-Fenton system (Figure 7a) by using  $\alpha$ -Fe<sub>2</sub>O<sub>3</sub> as the heterogeneous Fenton catalyst coupled with a g-C<sub>3</sub>N<sub>4</sub> narrow band gap semiconductor [93]. The formation of a Z-scheme heterojunction not only promotes the separation of photogenerated electron-hole pairs, but also maintains the strong redox ability of electron–holes pairs in the g- $C_3N_4$  CB and  $\alpha$ -Fe<sub>2</sub>O<sub>3</sub> VB, which is conducive to the in situ formation of H<sub>2</sub>O<sub>2</sub> (Figure 7b) and the efficient degradation of rhodamine B (RhB) and tetracycline hydrochloride (TC-H) (Figure 7c). Furthermore, Jiang et al. constructed the photocatalytic self-Fenton reaction system based on molybdenum disulfide with S-vacancy/carbon nitride nanotube (MoS<sub>2-v</sub>/TCN) composites (Figure 7f) for in situ H<sub>2</sub>O<sub>2</sub> generation and the decomposition of micropollutants/bacteria over a wide pH range [120]. The unique tubular hollow structure of TCN provides more active sites, reduces the migration distance of photogenerated carriers, and promotes the close and tight contact between TCN and MoS<sub>2-v</sub> at the interface (Figure 7d). Combined with density functional theory (DFT) calculation, the construction of Z-scheme heterojunction promotes the rapid separation of photo-induced e<sup>-</sup> and h<sup>+</sup>, greatly reduces the energy barrier production of •OOH and •HO<sub>2</sub><sup>-</sup>, and effectively improves the photocatalytic production of H<sub>2</sub>O<sub>2</sub> (Figure 7e) and the degradation of organic pollutants by the MoS<sub>2-v</sub>/TCN heterojunction.

Molecules **2023**, 28, 5916 15 of 28

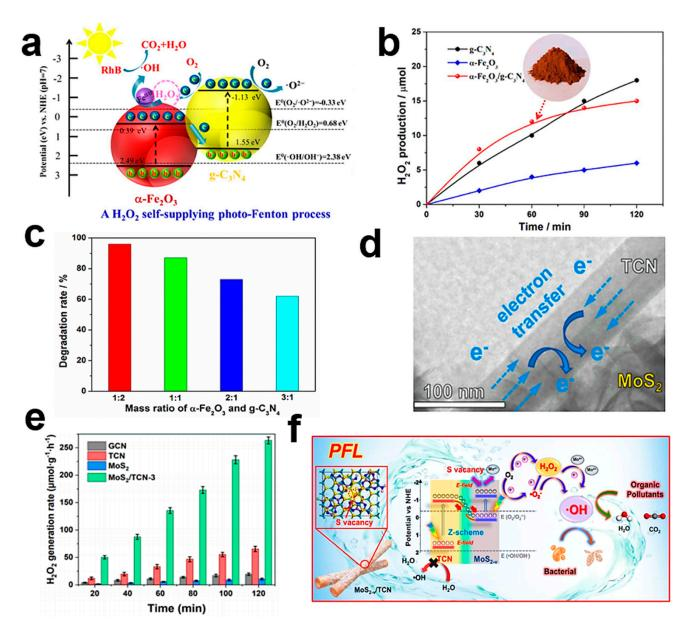


Figure 7. (a) Schematic illustration of the photo-generated charge transfer and degradation mechanism of organic pollutants in  $\alpha$ -Fe<sub>2</sub>O<sub>3</sub>/g-C<sub>3</sub>N<sub>4</sub>. (b) The yields of H<sub>2</sub>O<sub>2</sub> at different catalysts under simulated solar light illumination. (c) Effect of the Fe:C ratio on the degradation rate of RhB at 90 min [93]. Copyright 2020, Elsevier. (d) HRTEM image of MoS<sub>2-v</sub>/TCN-3. (e) The amount of in situ generation of H<sub>2</sub>O<sub>2</sub> through different catalysts. (f) Performance enhancement mechanism of the PFL(MoS<sub>2-v</sub>/TCN-3) system [120]. Copyright 2023, Elsevier.

In summary, the construction of a Z-scheme heterojunction is considered to be an effective modification method, which can improve the photocatalytic activity. Nevertheless, the Z-scheme heterojunction also has some drawbacks including unpredictable side reactions, sensitivity to pH, and controversial charge transfer routes [152]. In recent years, S-scheme heterojunctions composed of oxidized and reduced photocatalysts with staggered band structures have shown broad prospects in the field of photocatalysis, which promote the separation of photo-generated electrons and holes due to their internal electric field, band bending, and electrostatic interactions [153]. For instance, Pham et al. constructed S-scheme heterojunction  $\alpha\text{-Fe}_2\text{O}_3/\text{g-C}_3\text{N}_4$  nanocomposites that could efficiently degrade cephalexin and amoxicillin under visible light [154]. Meanwhile, Wei et al. reported for the first time an S-scheme heterojunction  $\text{Co}_3\text{O}_4/\text{Bi}_2\text{MoO}_6\text{@g-C}_3\text{N}_4$  hollow microsphere that effectively

Molecules **2023**, 28, 5916 16 of 28

promoted the separation of photogenerated electrons and holes due to the formation of internal electric field, and had a degradation rate of levofloxacin (LVFX) up to 95.21% under visible light irradiation [155]. In addition, it is worth noting that the construction of an S-scheme heterojunction photocatalyst based on g-C3N4 is also conducive to the production of  $\rm H_2O_2$ . Xia et al. synthesized an S- scheme Zn-TCPP/CN composite by grafting g-C\_3N\_4 with supramolecular zinc porphyrin (Zn-TCPP) using ethanol as a sacrificial agent, and showed a  $\rm H_2O_2$  production rate with 532.7  $\mu mol/L$  within 90 min, which is 3.1 times and 9.0 times of pure CN and Zn-TCPP, respectively [156]. Therefore, the development of new S-scheme photocatalysts based on g-C\_3N\_4 may be a future direction to improve the activity of photocatalytic self-Fenton degradation.

### 4.4. Element Doping

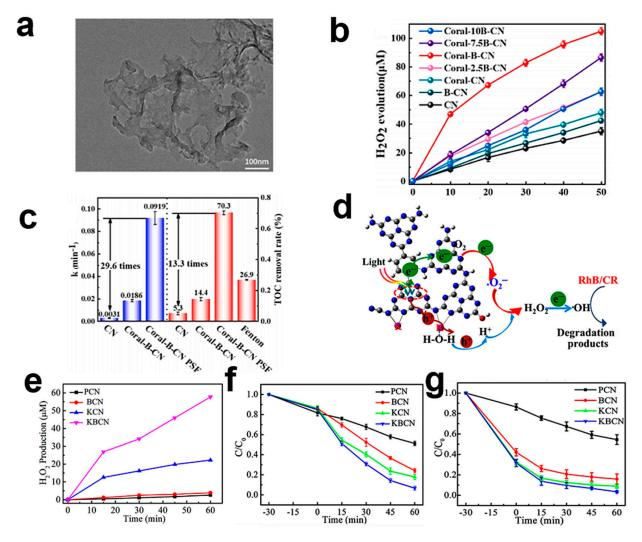
Element doping refers to the method of introducing metal/non-metal elements into the semiconductor in a certain way. In general, the non-metallic elements doped into g- $C_3N_4$  will replace the C and N elements of g- $C_3N_4$  itself, and the metal elements will be embedded in the internal structure of g- $C_3N_4$ , and the energy band structure of g- $C_3N_4$  will change significantly after the element doping, improving the ability to capture sunlight and conductivity [157–160]. Furthermore, element doping is also an effective strategy to enhance photocatalytic activity by regulating the optical electronic properties of  $H_2O_2$  generation [161]. Hu et al. synthesized hollow copper (Cu) doped graphitic carbon nitride (g- $C_3N_4$ ) microspheres, where  $Cu^+$  is inserted into the interstitial site in the form of a coordination bond (Cu(I)-N) and acts as a chemisorption site to activate the  $O_2$  molecule, thus exhibiting excellent  $H_2O_2$  production performance (4.8 mmol  $L^{-1}$ ) [162].

Jing and co-workers fabricated a novel photocatalytic self-Fenton system based on a coral-like B-doped g-C<sub>3</sub>N<sub>4</sub> (coral-B-CN) photocatalyst [122]. The transmission electron microscope (TEM) image in Figure 8a shows that coral-B-CN has a lamellar structure and an obvious pore distribution. Under simulated sunlight irradiation, as B heteroatom doping in coral-B-CN enhanced the molecular dipole, accelerated the charge separation rate, and enhanced the O<sub>2</sub> adsorption, the H<sub>2</sub>O<sub>2</sub> production activity of coral-B-CN (Figure 8b) reached  $104.9 \mu M$ . As expected, the efficient carrier separation and migration rate of coral-B-CN accelerated the Fe<sup>2+</sup>/Fe<sup>3+</sup> cycle, and the resulting H<sub>2</sub>O<sub>2</sub> reacted with Fe<sup>2+</sup> to form the ·OH radical, resulting in the efficient degradation and mineralization of 4-CP in the photocatalytic self-Fenton system (Figure 8c). Significantly, the co-doping of multiple elements can often achieve the effect of "1 + 1 > 2" by utilizing the synergy of each component [163]. For example, in the photocatalytic self-Fenton system, Chen et al. constructed benzene and K<sup>+</sup> co-doped g-C<sub>3</sub>N<sub>4</sub> (KBCN) by the thermal polymerization approach to degrade rhodamine B (RhB) and Congo red (CR) via in situ generated H<sub>2</sub>O<sub>2</sub> under visible light irradiation (Figure 8d) [117]. Since benzene and K<sup>+</sup> co-doping increased the photo-generated charge separation rate and promoted the in situ formation of H<sub>2</sub>O<sub>2</sub> in KBCN, the H<sub>2</sub>O<sub>2</sub> yield of KBCN was 57.5 mM in pure water after 60 min of visible irradiation (Figure 8e). As shown in Figure 8f,g, KBCN for the degradation of RhB and CR rate was 93.3% and 96.6%, respectively, after 60 min with H<sub>2</sub>O<sub>2</sub>-derived •OH radicals under the condition of natural pH and no Fe<sup>2+</sup> ions added.

It must also be mentioned that a single modification strategy may have some limitations in optimizing the photocatalytic activity, and it is an effective method to improve the self-Fenton performance of photocatalysis by integrating different modification strategies to maximize the synergistic effect. Theoretically, the combination of morphology regulation and element doping is a feasible method because the morphology regulation can solve the shortcomings of low specific surface area and slow carrier propagation efficiency, while element doping has great benefits in solving the light absorption capacity. For instance, Xu's research group constructed a photocatalytic self-Fenton system based on oxygen-doped porous g- $C_3N_4$  nanosheets (OPCN) [24]. The well-developed porosity and high specific surface area of OPCN effectively promote the reduction of double electrons to  $O_2$ , while the doping of oxygen containing groups enhances the water oxidation capacity, leading to

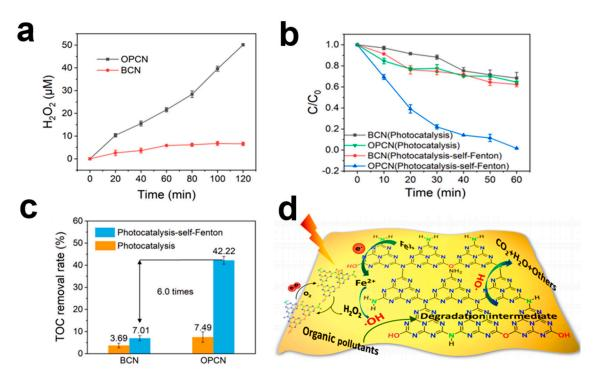
Molecules **2023**, 28, 5916 17 of 28

the efficient generation of  $H_2O_2$  (Figure 9a). Due to the efficient in situ formation of  $H_2O_2$  by OPCN and the introduction of the FeCl<sub>3</sub>.6H<sub>2</sub>O reaction reagent containing Fe<sup>3+</sup>, the degradation rate of 2,4-DCP (Figure 9b) is 11.5 and 9.9 times higher than that of the g-C<sub>3</sub>N<sub>4</sub> photocatalytic and Fenton system, while the mineralization rate (Figure 9c) is 11.4 and 4.2 times higher than that of g-C<sub>3</sub>N<sub>4</sub> photocatalytic system, respectively. To sum up, the morphology of the porous nanosheets and the introduction of oxygen-containing groups promote the carrier transfer efficiency, strengthen the oxidation capacity of water, and lead to the highly selective generation of  $H_2O_2$  on the surface of OPCN under visible light. At the same time, some electrons reduce Fe<sup>3+</sup> to Fe<sup>2+</sup>, react with  $H_2O_2$  to generate ·OH radicals, and degrade organic pollutants into water and  $CO_2$  (Figure 9d).



**Figure 8.** (a) TEM image of coral-B-CN. (b)  $H_2O_2$  yield curves for different catalysts. (c) The k-value and TOC removal rate for different systems [122]. Copyright 2023, Elsevier. (d) Schematic of Fenton-like degradation of RhB and CR with in situ-generated  $H_2O_2$  over KBCN. (e) Photocatalytic production of  $H_2O_2$  in pure water. Results of the degradation efficiencies (f) for RhB and CR (g) over KBCN [117]. Copyright 2022, Elsevier.

Molecules **2023**, 28, 5916 18 of 28



**Figure 9.** (a) The photocatalytic  $H_2O_2$  generation curves of BCN and OPCN. (b) The 2,4-DCP degradation activity. (c) The TOC removal rate between photocatalysis-self-Fenton and photocatalysis based on OPCN and BCN. (d) Schematic illustration of the photocatalysis-self-Fenton system based on OPCN [24]. Copyright 2022, Elsevier.

### 4.5. Others

# 4.5.1. Heterojunction of g-C<sub>3</sub>N<sub>4</sub> with Other Materials

The heterostructures formed between g- $C_3N_4$  and other materials (such as MOFs, metal oxides, single atom catalysts, etc.) can further enhance the photocatalytic reaction activity by improving the light absorption, optimizing the interfacial transport path between photogenerated carriers and enhancing the interfacial reaction characteristics. MOFs (metalorganic frameworks), as new porous nanomaterials with high porosity and low density that are constructed by metal ions and organic ligands, are widely favored in the field of photocatalysis [164–167]. For example, V. Muelas-Ramos et al. synthesized a g- $C_3N_4/NH_2-MIL-125$  composite material where the presence of MOF (NH2-MIL-125) not only inhibited the recombination rate of the g- $C_3N_4$  photogenerated electron–hole pairs, but also increased the g- $C_3N_4$  specific surface area and pore volume, demonstrating an excellent photocatalytic degradation diclofenac rate [164].

However, compared with the conventional MOF materials, since metal oxides (e.g.,  $TiO_2$ , WO<sub>3</sub>, ZnO, etc.) have the advantages of stable structure, good biocompatibility, and convenient preparation, they are also widely used to form heterojunctions with g- $C_3N_4$  to improve the optical absorption of composite materials, photocarrier separation, and the adsorption activity of reactants [168,169]. Wang et al. synthesized in situ a compact and uniform core-shell  $TiO_2@g$ - $C_3N_4$  quantum heterojunction using urea and surface titanium dioxide as precursors [170]. Due to the unique structural advantages of the g- $C_3N_4$  shell and the compact and uniform contact interface with  $TiO_2$ , it promoted photo-generated electron transfer and  $\cdot OH$  surface adsorption, thus significantly improving the degradation activity of photocatalytic tetracycline.

Moreover, it is worth noting that single-atom catalysts are widely used in the field of photocatalysis because of their advantages such as atomic-level active sites, high catalytic performance, low metal consumption, and stable structure [171]. Therefore, the heterojunctions formed by the hybridization of a single atomic catalyst and g- $C_3N_4$  creates new opportunities for improving the photocatalytic degradation performance. For

Molecules **2023**, 28, 5916 19 of 28

instance, Wang et al. synthesized single-atom dispersed Ag modified mesoporous graphite carbon nitride (Ag/mpg- $C_3N_4$ ) by the co-condensation method [172]. The introduction of single-atom Ag enhanced the absorption and utilization of light and the Ag/mpg- $C_3N_4$  photocatalyst could degradation 100% bisphenol A (BPA) and mineralization of 80% TOC within 60 min.

# 4.5.2. g-C<sub>3</sub>N<sub>4</sub>-Based Magnetic Photocatalysts

In addition, although g-C<sub>3</sub>N<sub>4</sub> has the advantages of high thermodynamic and chemical stability and condonable energy band structure, it still suffers from the disadvantages of limited light absorption, low charge separation efficiency, and difficulty in recycling, which limit the photocatalytic performance of the material in practical applications [173]. Based on the advantages of g-C<sub>3</sub>N<sub>4</sub>-based magnetic photocatalysts such as excellent optical properties, thermal stability, and easy recycling, they have good prospects for the photocatalytic self-Fenton system. In 2021, Xiong et al. synthesized g-C<sub>3</sub>N<sub>4</sub>/diatomaceous earth/Fe<sub>3</sub>O<sub>4</sub> composites by electrostatic self-assembly and added H<sub>2</sub>O<sub>2</sub> to the system for the efficient degradation of rhodamine by the photocatalytic self-Fenton [174]. The incorporation of diatomaceous earth and magnetic material (Fe<sub>3</sub>O<sub>4</sub>) narrowed the band gap of the material, increased the light utilization rate, and improved the degradation ability of the g-C<sub>3</sub>N<sub>4</sub>based photocatalyst. In addition, the composites had good recyclability. In 2022, Wang et al. synthesized magnetic Fe<sub>3</sub>O<sub>4</sub>/CeO<sub>2</sub>/g-C<sub>3</sub>N<sub>4</sub> composites used for the efficient photocatalytic degradation of tetracycline hydrochloride (TCH) by the hydrothermal method [175]. The optimal material could remove 96.63% of TCH after 180 min of reaction. In addition, the composite had a lower leaching rate of Fe ions. Therefore, the g-C<sub>3</sub>N<sub>4</sub>-based magnetic photocatalyst can efficiently utilize photo-Fenton properties through the synergistic effect of semiconductors and magnetic materials as well as reduce environmental hazards by recycling materials.

# 5. Conclusions and Prospects

To conclude, this review summarizes the practical applications of g-C<sub>3</sub>N<sub>4</sub>-based photocatalysts in the photocatalytic self-Fenton system based on the existing literature and discusses in detail the mechanisms of photocatalytic self-Fenton in the degradation of emerging pollutants and the key factors affecting the degradation activity. In addition, according to the inherent defects of g-C<sub>3</sub>N<sub>4</sub>-based photocatalysts such as low light absorption utilization, few active sites, photogenerated electron-hole recombination, etc., different modification strategies to improve the performance of photocatalytic self-Fenton degradation were discussed in detail including morphological modulation, construction heterojunctions, defect engineering, and element doping strategies. Although the existing research on g-C<sub>3</sub>N<sub>4</sub>-based photocatalytic self-Fenton systems has made considerable progress from the perspective of adding additional Fe ions, the pH application range of the reaction system is narrow (pH  $\leq$  3), and Fe<sup>3+</sup> is difficult to separate and recycle after the reaction, which cannot meet the actual needs of an efficient, green, and safe deep treatment technology that can be applied to the degradation and mineralization of emerging pollutants in the environment. In order to better improve the activity of a photocatalytic self-Fenton system, some insights and prospects are provided, as follows:

(1) In the photocatalytic self-Fenton process, the catalyst generates H<sub>2</sub>O<sub>2</sub> by external interaction with Fe<sup>2+</sup> in the photocatalytic phase, generating active species such as ●OH by in situ activation, and promotes Fe<sup>2+</sup>/Fe<sup>3+</sup> cycling for the efficient degradation of pollutants. However, most self-Fenton systems have problems such as metal leaching or agglomeration and difficult separation and recovery of Fe<sup>3+</sup> after the reaction, leading to low material utilization and environmental pollution, so it is important to design and synthesize environmentally stable catalysts. Secondary contamination is avoided by constructing metal atom dispersion to hinder the leaching of iron atoms as well as the rational use of iron materials such as adding spinel ferrite materials to the system to form heterojunctions with the catalyst. The preparation

Molecules **2023**, 28, 5916 20 of 28

- of catalysts that are easy to synthesize, stable, easy to separate, and prevent metal ion leaching plays an important role in improving the performance of photocatalytic self-Fenton systems.
- (2) As a photocatalytic system, the photocatalytic self-Fenton system is based on three basic processes of photocatalysis, whose photogenerated carrier separation and migration efficiency and photo-response range affect its activity. Currently, most g-C<sub>3</sub>N<sub>4</sub>-based photocatalysts are limited to the visible light region, and the near-infrared light, which accounts for 50% of the solar spectrum, is not effectively utilized, resulting in low overall light utilization of the catalyst. Although coupling with semiconductors and heteroatom doping can adjust the band gap to improve light absorption, the improvement in the light absorption range is limited based on the inherent nature of semiconductors. Therefore, it is a good strategy to achieve a broad-spectrum photo-response range by combining with near-infrared response materials containing metal elements such as Ag and Cu to generate a local plasmon resonance effect or up-conversion process.
- (3) In addition to the catalyst properties themselves, external factors such as the pH of the reaction system and reaction solvent have significant effects on the catalyst activity. The conventional Fenton and Fenton-like reaction systems mainly generate active species such as hydroxyl groups via  $H_2O_2$  and  $Fe^{2+}$  under acidic conditions, which limit the scope of catalyst applications, thus, it is important to design and synthesize catalysts with a wide pH response. Strategies such as the formation of iron complexes and the use of Fenton-like systems with a wide pH range can be used to prepare photocatalytic self-Fenton systems for the efficient degradation of pollutants.
- (4) Sacrificial agents play an important role in the photocatalytic Fenton system, acting as electron acceptors or donors, trapping photogenerated electrons or holes and promoting photogenerated carrier separation efficiency. However, the widespread use of sacrificial agents lacks economic benefits, so the reaction performance can be improved by adding some functional small molecules that are not sacrificial agents. For example, when ethylenediaminetetraacetic acid (EDTA) is added to the reaction system, the electron-rich carboxyl groups in EDTA form hydrogen bonds with O<sub>2</sub>, which increases the electron density and bond length of O<sub>2</sub> molecules, thus facilitating O<sub>2</sub> activation and significantly increasing the H<sub>2</sub>O<sub>2</sub> yield of the reaction system. In addition, functional small molecules such as oxalic acid and furfuryl alcohol were applied in the photocatalytic H<sub>2</sub>O<sub>2</sub> production system, which significantly improved the H<sub>2</sub>O<sub>2</sub> yield. Therefore, it is a direction worth exploring to effectively utilize the synergy between functional molecules and catalysts to improve the H<sub>2</sub>O<sub>2</sub> yield and thus promote the subsequent Fenton reaction for the efficient degradation of pollutants.

**Author Contributions:** Conceptualization, W.S. and F.G.; resources, C.L. and Z.F.; writing—original draft preparation, Z.C.; writing—review and editing, W.S. and F.G.; visualization, Z.C. and Y.Y.; supervision, W.S.; project administration, F.G.; funding acquisition, X.L. All authors have read and agreed to the published version of the manuscript.

Funding: The authors would like to acknowledge the funding support from the National Natural Science Foundation of China (22006057, 21906072, and 21906039), Hebei Province 333 Talents Project (A202101020), Science and Technology Project of Hebei Education Department (BJ2021010), Basic scientific research funds of colleges and universities in Hebei Province (QN202301), Science and Technology Development Project of Jilin Province (20220101237JC, 20230203010SF), Innovation and Entrepreneurship Talent Funding Project of Jilin Province (2023QN36), and the Science and Technology Innovation Development Plan of Jilin City (20190104120).

Conflicts of Interest: The authors declare no conflict of interest.

Molecules **2023**, 28, 5916 21 of 28

### References

1. Alexander, J.A.N.; Worrall, L.J.; Hu, J.; Vuckovic, M.; Satishkumar, N.; Poon, R.; Sobhanifar, S.; Rosell, F.I.; Jenkins, J.; Chiang, D.; et al. Structural basis of broad-spectrum beta-lactam resistance in Staphylococcus aureus. *Nature* **2023**, *613*, 375–382. [CrossRef]

- 2. Mojica, M.F.; Rossi, M.A.; Vila, A.J.; Bonomo, R.A. The urgent need for metallo-beta-lactamase inhibitors: An unattended global threat. *Lancet Infect. Dis.* **2022**, 22, e28–e34. [CrossRef]
- 3. Cubillos-Ruiz, A.; Alcantar, M.A.; Donghia, N.M.; Cardenas, P.; Avila-Pacheco, J.; Collins, J.J. An engineered live biotherapeutic for the prevention of antibiotic-induced dysbiosis. *Nat. Biomed. Eng.* **2022**, *6*, 910–921. [CrossRef] [PubMed]
- 4. Qiu, G.; Chen, H.; Srinivasa Raghavan, D.S.; Ting, Y.-P. Removal behaviors of antibiotics in a hybrid microfiltration-forward osmotic membrane bioreactor for real municipal wastewater treatment. *Chem. Eng. J.* **2021**, *417*, 129146. [CrossRef]
- 5. Ye, L.; Liu, J.; Gong, C.; Tian, L.; Peng, T.; Zan, L. Two Different Roles of Metallic Ag on Ag/AgX/BiOX (X = Cl, Br) Visible Light Photocatalysts: Surface Plasmon Resonance and Z-Scheme Bridge. ACS Catal. 2012, 2, 1677–1683. [CrossRef]
- 6. Lops, C.; Ancona, A.; Di Cesare, K.; Dumontel, B.; Garino, N.; Canavese, G.; Hernandez, S.; Cauda, V. Sonophotocatalytic degradation mechanisms of Rhodamine B dye via radicals generation by micro- and nano-particles of ZnO. *Appl. Catal. B* **2019**, 243, 629–640. [CrossRef] [PubMed]
- 7. Kümmerer, K.; Dionysiou, D.D.; Olsson, O.; Fatta-Kassinos, D. A path to clean water. *Science* **2018**, *361*, 222–224. [CrossRef] [PubMed]
- 8. Mahmoodi, N.M.; Arami, M.; Limaee, N.Y.; Gharanjig, K. Photocatalytic degradation of agricultural N-heterocyclic organic pollutants using immobilized nanoparticles of titania. *J. Hazard. Mater.* **2007**, *145*, 65–71. [CrossRef]
- 9. Wei, T.; Fan, Z.; Zhao, G. Enhanced adsorption and degradation of nonylphenol on electron-deficient centers of photocatalytic surfaces. *Chem. Eng. J.* **2020**, *388*, 124168. [CrossRef]
- 10. Guo, X.; Zhang, Q.; He, H.; Cai, A.; Xi, S.; Du, J.; Zhang, F.; Fan, X.; Peng, W.; Li, Y. Wastewater flocculation substrate derived three-dimensional ordered macroporous Co single-atom catalyst for singlet oxygen-dominated peroxymonosulfate activation. *Appl. Catal. B Environ.* 2023, 335, 122886. [CrossRef]
- 11. Wang, K.; Han, C.; Shao, Z.; Qiu, J.; Wang, S.; Liu, S. Perovskite Oxide Catalysts for Advanced Oxidation Reactions. *Adv. Funct. Mater.* **2021**, *31*, 2102089. [CrossRef]
- 12. Shah, S.S.A.; Jery, A.E.; Najam, T.; Nazir, M.A.; Wei, L.; Hussain, E.; Hussain, S.; Rebah, F.B.; Javed, M.S. Surface engineering of MOF-derived FeCo/NC core-shell nanostructures to enhance alkaline water-splitting. *Int. J. Hydrog. Energy* **2022**, *47*, 5036–5043. [CrossRef]
- 13. Nazir, M.A.; Najam, T.; Shahzad, K.; Wattoo, M.A.; Hussain, T.; Tufail, M.K.; Shah, S.S.A.; Rehman, A.u. Heterointerface engineering of water stable ZIF-8@ZIF-67: Adsorption of rhodamine B from water. *Surf. Interfaces* **2022**, *34*, 102324. [CrossRef]
- Malik, M.; Ibrahim, S.M.; Nazir, M.A.; Tahir, A.A.; Tufail, M.K.; Shah, S.S.A.; Anum, A.; Wattoo, M.A.; Rehman, A.u. Engineering of a Hybrid g-C<sub>3</sub>N<sub>4</sub>/ZnO-W/Cox Heterojunction Photocatalyst for the Removal of Methylene Blue Dye. *Catalysts* 2023, 13, 813. [CrossRef]
- 15. Nazir, M.A.; Najam, T.; Bashir, M.S.; Javed, M.S.; Bashir, M.A.; Imran, M.; Azhar, U.; Shah, S.S.A.; Rehman, A.u. Kinetics, isothermal and mechanistic insight into the adsorption of eosin yellow and malachite green from water via tri-metallic layered double hydroxide nanosheets. *Korean J. Chem. Eng.* 2022, 39, 216–226. [CrossRef]
- 16. Miklos, D.B.; Remy, C.; Jekel, M.; Linden, K.G.; Drewes, J.E.; Hubner, U. Evaluation of advanced oxidation processes for water and wastewater treatment—A critical review. *Water Res.* **2018**, *139*, 118–131. [CrossRef] [PubMed]
- 17. Sun, B.; Zheng, Y.; Shang, C.; Yin, R. Concentration-dependent chloride effect on radical distribution and micropollutant degradation in the sulfate radical-based AOPs. *J. Hazard. Mater.* **2022**, *430*, 128450. [CrossRef]
- 18. Barb, W.G.; Baxendale, J.H.; George, P.; Hargrave, K.R. Reactions of ferrous and ferric ions with hydrogen peroxide. Part I.—The ferrous ion reaction. *Trans. Faraday Soc.* **1951**, *47*, 462–500. [CrossRef]
- 19. Fenton, H.J.H. LXXIII.—Oxidation of tartaric acid in presence of iron. J. Chem. Soc. Trans. 1894, 65, 899–910. [CrossRef]
- Sun, H.; Wang, L.; Guo, F.; Shi, Y.; Li, L.; Xu, Z.; Yan, X.; Shi, W. Fe-doped g-C<sub>3</sub>N<sub>4</sub> derived from biowaste material with Fe-N bonds for enhanced synergistic effect between photocatalysis and Fenton degradation activity in a broad pH range. *J. Alloys Compd.* 2022, 900, 163410. [CrossRef]
- 21. Shi, W.; Fu, Y.; Hao, C.; Guo, F.; Tang, Y. Heterogeneous photo-Fenton process over magnetically recoverable MnFe<sub>2</sub>O<sub>4</sub>/MXene hierarchical heterostructure for boosted degradation of tetracycline. *Mater. Today Commun.* **2022**, *33*, 104449. [CrossRef]
- 22. Lu, C.; Wang, J.; Cao, D.; Guo, F.; Hao, X.; Li, D.; Shi, W. Synthesis of magnetically recyclable g-C<sub>3</sub>N<sub>4</sub>/NiFe<sub>2</sub>O<sub>4</sub> S-scheme heterojunction photocatalyst with promoted visible-light-response photo-Fenton degradation of tetracycline. *Mater. Res. Bull.* **2023**, *158*, 112064. [CrossRef]
- 23. Shi, W.; Wang, L.; Wang, J.; Sun, H.; Shi, Y.; Guo, F.; Lu, C. Magnetically retrievable CdS/reduced graphene oxide/ZnFe<sub>2</sub>O<sub>4</sub> ternary nanocomposite for self-generated H<sub>2</sub>O<sub>2</sub> towards photo-Fenton removal of tetracycline under visible light irradiation. *Sep. Purif. Technol.* **2022**, 292, 120987. [CrossRef]
- 24. Wang, F.; Xu, J.; Wang, Z.; Lou, Y.; Pan, C.; Zhu, Y. Unprecedentedly efficient mineralization performance of photocatalysis-self-Fenton system towards organic pollutants over oxygen-doped porous g-C<sub>3</sub>N<sub>4</sub> nanosheets. *Appl. Catal. B Environ.* **2022**, 312, 121438. [CrossRef]

Molecules **2023**, 28, 5916 22 of 28

25. Li, X.; Cui, K.; Guo, Z.; Yang, T.; Cao, Y.; Xiang, Y.; Chen, H.; Xi, M. Heterogeneous Fenton-like degradation of tetracyclines using porous magnetic chitosan microspheres as an efficient catalyst compared with two preparation methods. *Chem. Eng. J.* **2020**, 379, 122324. [CrossRef]

- 26. Yang, Z.; Wang, Z.; Wang, J.; Li, Y.; Zhang, G. Facet-Dependent Activation of Oxalic Acid over Magnetic Recyclable Fe<sub>2</sub>O<sub>4</sub> for Efficient Pollutant Removal under Visible Light Irradiation: Enhanced Catalytic Activity, DFT Calculations, and Mechanism Insight. *Environ. Sci. Technol.* **2022**, *56*, 18008–18017. [CrossRef]
- 27. Yan, Q.; Lian, C.; Huang, K.; Liang, L.; Yu, H.; Yin, P.; Zhang, J.; Xing, M. Constructing an Acidic Microenvironment by MoS<sub>2</sub> in Heterogeneous Fenton Reaction for Pollutant Control. *Angew. Chem. Int. Ed. Engl.* **2021**, *60*, 17155–17163. [CrossRef]
- 28. Yang, Z.; Yu, A.; Shan, C.; Gao, G.; Pan, B. Enhanced Fe(III)-mediated Fenton oxidation of atrazine in the presence of functionalized multi-walled carbon nanotubes. *Water Res.* **2018**, *137*, 37–46. [CrossRef]
- 29. Yuan, D.; Zhang, C.; Tang, S.; Sun, M.; Zhang, Y.; Rao, Y.; Wang, Z.; Ke, J. Fe<sup>(3+)</sup>-sulfite complexation enhanced persulfate Fenton-like process for antibiotic degradation based on response surface optimization. *Sci. Total Environ.* **2020**, 727, 138773. [CrossRef]
- 30. Dong, C.; Yang, Y.; Hu, X.; Cho, Y.; Jang, G.; Ao, Y.; Wang, L.; Shen, J.; Park, J.H.; Zhang, K. Self-cycled photo-Fenton-like system based on an artificial leaf with a solar-to-H<sub>2</sub>O<sub>2</sub> conversion efficiency of 1.46. *Nat. Commun.* **2022**, *13*, 4982. [CrossRef] [PubMed]
- 31. Li, X.; Du, Y.; Wang, H.; Ma, H.; Wu, D.; Ren, X.; Wei, Q.; Xu, J.J. Self-Supply of H<sub>2</sub>O<sub>2</sub> and O<sub>2</sub> by Hydrolyzing CaO<sub>2</sub> to Enhance the Electrochemiluminescence of Luminol Based on a Closed Bipolar Electrode. *Anal. Chem.* **2020**, 92, 12693–12699. [CrossRef]
- 32. Lin, J.; Tian, W.; Guan, Z.; Zhang, H.; Duan, X.; Wang, H.; Sun, H.; Fang, Y.; Huang, Y.; Wang, S. Functional Carbon Nitride Materials in Photo-Fenton-Like Catalysis for Environmental Remediation. *Adv. Funct. Mater.* 2022, 32, 2201743. [CrossRef]
- 33. Sun, X.; He, K.; Chen, Z.; Yuan, H.; Guo, F.; Shi, W. Construction of visible-light-response photocatalysis-self-Fenton system for the efficient degradation of amoxicillin based on industrial waste red mud/CdS S-scheme heterojunction. *Sep. Purif. Technol.* **2023**, *324*, 124600. [CrossRef]
- 34. Lotfi, S.; Fischer, K.; Schulze, A.; Schafer, A.I. Photocatalytic degradation of steroid hormone micropollutants by TiO<sub>2</sub>-coated polyethersulfone membranes in a continuous flow-through process. *Nat. Nanotechnol.* **2022**, *17*, 417–423. [CrossRef]
- 35. Zhang, M.; Nie, S.; Cheng, T.; Feng, Y.; Zhang, C.; Zheng, L.; Wu, L.; Hao, W.; Ding, Y. Enhancing the macroscopic polarization of CdS for piezo-photocatalytic water splitting. *Nano Energy* **2021**, *90*, 106635. [CrossRef]
- 36. Chu, C.; Miao, W.; Li, Q.; Wang, D.; Liu, Y.; Mao, S. Highly efficient photocatalytic H<sub>2</sub>O<sub>2</sub> production with cyano and SnO<sub>2</sub> co-modified g-C<sub>3</sub>N<sub>4</sub>. *Chem. Eng. J.* **2022**, 428, 132531. [CrossRef]
- 37. Shi, W.; Li, M.; Huang, X.; Ren, H.; Yan, C.; Guo, F. Facile synthesis of 2D/2D Co<sub>3</sub>(PO<sub>4</sub>)<sub>2</sub>/g-C<sub>3</sub>N<sub>4</sub> heterojunction for highly photocatalytic overall water splitting under visible light. *Chem. Eng. J.* **2020**, *382*, 122960. [CrossRef]
- 38. Shi, W.; Ren, H.; Huang, X.; Li, M.; Tang, Y.; Guo, F. Low cost red mud modified graphitic carbon nitride for the removal of organic pollutants in wastewater by the synergistic effect of adsorption and photocatalysis. *Sep. Purif. Technol.* **2020**, 237, 116477.
- 39. Ren, W.; Chang, Q.; Li, N.; Yang, J.; Hu, S. Carbon dots-modulated covalent triazine frameworks with exceptionally rapid hydrogen peroxide production in water. *Chem. Eng. J.* **2023**, 451, 139035. [CrossRef]
- 40. Feng, C.; Tang, L.; Deng, Y.; Wang, J.; Luo, J.; Liu, Y.; Ouyang, X.; Yang, H.; Yu, J.; Wang, J. Synthesis of Leaf-Vein-Like g-C<sub>3</sub>N<sub>4</sub> with Tunable Band Structures and Charge Transfer Properties for Selective Photocatalytic H<sub>2</sub>O<sub>2</sub> Evolution. *Adv. Funct. Mater.* **2020**, *30*, 2001922. [CrossRef]
- 41. Liu, L.-L.; Chen, F.; Wu, J.-H.; Ke, M.-K.; Cui, C.; Chen, J.-J.; Yu, H.-Q. Edge electronic vacancy on ultrathin carbon nitride nanosheets anchoring O2 to boost H<sub>2</sub>O<sub>2</sub> photoproduction. *Appl. Catal. B Environ.* **2022**, 302, 120845. [CrossRef]
- 42. Zhang, P.; Zhang, J.; Wang, D.; Zhang, F.; Zhao, Y.; Yan, M.; Zheng, C.; Wang, Q.; Long, M.; Chen, C. Modification of g-C<sub>3</sub>N<sub>4</sub> with hydroxyethyl cellulose as solid proton donor via hydrogen bond to enhance H<sub>2</sub>O<sub>2</sub> production. *Appl. Catal. B Environ.* **2022**, *318*, 121749. [CrossRef]
- 43. Wang, X.; Maeda, K.; Thomas, A.; Takanabe, K.; Xin, G.; Carlsson, J.M.; Domen, K.; Antonietti, M. A metal-free polymeric photocatalyst for hydrogen production from water under visible light. *Nat. Mater.* **2009**, *8*, 76–80. [CrossRef] [PubMed]
- 44. Teter, D.M.; Hemley, R.J. Low-Compressibility Carbon Nitrides. Science 1996, 271, 53–55. [CrossRef]
- 45. Lin, L.; Lin, Z.; Zhang, J.; Cai, X.; Lin, W.; Yu, Z.; Wang, X. Molecular-level insights on the reactive facet of carbon nitride single crystals photocatalysing overall water splitting. *Nat. Catal.* **2020**, *3*, 649–655. [CrossRef]
- 46. Ma, J.; Wang, K.; Wang, C.; Chen, X.; Zhu, W.; Zhu, G.; Yao, W.; Zhu, Y. Photocatalysis-self-Fenton system with high-fluent degradation and high mineralization ability. *Appl. Catal. B Environ.* **2020**, 276, 119150. [CrossRef]
- 47. Wu, Y.; Che, H.; Liu, B.; Ao, Y. Promising Materials for Photocatalysis-Self-Fenton System: Properties, Modifications, and Applications. *Small Struct.* **2023**, *4*, 2200371. [CrossRef]
- 48. Lee, J.H.; Cho, H.; Park, S.O.; Hwang, J.M.; Hong, Y.; Sharma, P.; Jeon, W.C.; Cho, Y.; Yang, C.; Kwak, S.K.; et al. High performance H<sub>2</sub>O<sub>2</sub> production achieved by sulfur-doped carbon on CdS photocatalyst via inhibiting reverse H<sub>2</sub>O<sub>2</sub> decomposition. *Appl. Catal. B Environ.* **2021**, 284, 119690. [CrossRef]
- 49. Yu, H.; Li, J.; Zhang, Y.; Yang, S.; Han, K.; Dong, F.; Ma, T.; Huang, H. Three-in-One Oxygen Vacancies: Whole Visible-Spectrum Absorption, Efficient Charge Separation, and Surface Site Activation for Robust CO<sub>2</sub> Photoreduction. *Angew. Chem. Int. Ed. Engl.* **2019**, *58*, 3880–3884. [CrossRef]

Molecules **2023**, 28, 5916 23 of 28

50. Zhao, Y.; Liu, Y.; Cao, J.; Wang, H.; Shao, M.; Huang, H.; Liu, Y.; Kang, Z. Efficient production of H<sub>2</sub>O<sub>2</sub> via two-channel pathway over ZIF-8/C<sub>3</sub>N<sub>4</sub> composite photocatalyst without any sacrificial agent. *Appl. Catal. B Environ.* **2020**, *278*, 119289. [CrossRef]

- 51. Baran, T.; Wojtyła, S.; Minguzzi, A.; Rondinini, S.; Vertova, A. Achieving efficient H<sub>2</sub>O<sub>2</sub> production by a visible-light absorbing, highly stable photosensitized TiO<sub>2</sub>. *Appl. Catal. B Environ.* **2019**, 244, 303–312. [CrossRef]
- 52. Chen, L.; Wang, L.; Wan, Y.; Zhang, Y.; Qi, Z.; Wu, X.; Xu, H. Acetylene and Diacetylene Functionalized Covalent Triazine Frameworks as Metal-Free Photocatalysts for Hydrogen Peroxide Production: A New Two-Electron Water Oxidation Pathway. *Adv. Mater.* 2020, 32, 1904433. [CrossRef]
- 53. Kofuji, Y.; Ohkita, S.; Shiraishi, Y.; Sakamoto, H.; Tanaka, S.; Ichikawa, S.; Hirai, T. Graphitic Carbon Nitride Doped with Biphenyl Diimide: Efficient Photocatalyst for Hydrogen Peroxide Production from Water and Molecular Oxygen by Sunlight. *ACS Catal.* **2016**, *6*, 7021–7029. [CrossRef]
- 54. Pan, Y.; Liu, X.; Zhang, W.; Shao, B.; Liu, Z.; Liang, Q.; Wu, T.; He, Q.; Huang, J.; Peng, Z.; et al. Bifunctional template-mediated synthesis of porous ordered g-C<sub>3</sub>N<sub>4</sub> decorated with potassium and cyano groups for effective photocatalytic H<sub>2</sub>O<sub>2</sub> evolution from dual-electron O<sub>2</sub> reduction. *Chem. Eng. J.* **2022**, 427, 132032. [CrossRef]
- 55. Clarizia, L.; Russo, D.; Di Somma, I.; Marotta, R.; Andreozzi, R. Homogeneous photo-Fenton processes at near neutral pH: A review. *Appl. Catal. B Environ.* **2017**, 209, 358–371. [CrossRef]
- 56. Kehrer, J.P. The Haber–Weiss reaction and mechanisms of toxicity. Toxicology 2000, 149, 43–50. [CrossRef] [PubMed]
- 57. Sharma, P.; Slater, T.J.A.; Sharma, M.; Bowker, M.; Catlow, C.R.A. Enhanced H<sub>2</sub>O<sub>2</sub> Production via Photocatalytic O<sub>2</sub> Reduction over Structurally-Modified Poly(heptazine imide). *Chem. Mater.* **2022**, *34*, 5511–5521. [CrossRef] [PubMed]
- 58. Wang, J.; Liu, W.; Luo, G.; Li, Z.; Zhao, C.; Zhang, H.; Zhu, M.; Xu, Q.; Wang, X.; Zhao, C.; et al. Synergistic effect of well-defined dual sites boosting the oxygen reduction reaction. *Energy Environ. Sci.* **2018**, *11*, 3375–3379. [CrossRef]
- 59. Wu, S.; Yu, H.; Chen, S.; Quan, X. Enhanced Photocatalytic H<sub>2</sub>O<sub>2</sub> Production over Carbon Nitride by Doping and Defect Engineering. *ACS Catal.* **2020**, *10*, 14380–14389. [CrossRef]
- 60. Luo, J.; Fan, C.; Tang, L.; Liu, Y.; Gong, Z.; Wu, T.; Zhen, X.; Feng, C.; Feng, H.; Wang, L.; et al. Reveal Brønsted–Evans–Polanyi relation and attack mechanisms of reactive oxygen species for photocatalytic H<sub>2</sub>O<sub>2</sub> production. *Appl. Catal. B Environ.* **2022**, 301, 120757. [CrossRef]
- 61. Wei, Z.; Liu, M.; Zhang, Z.; Yao, W.; Tan, H.; Zhu, Y. Efficient visible-light-driven selective oxygen reduction to hydrogen peroxide by oxygen-enriched graphitic carbon nitride polymers. *Energy Environ. Sci.* **2018**, *11*, 2581–2589. [CrossRef]
- 62. Wang, J.; Yang, L.; Zhang, L. Constructed 3D hierarchical micro-flowers CoWO<sub>4</sub>@Bi<sub>2</sub>WO<sub>6</sub> Z-scheme heterojunction catalyzer: Two-channel photocatalytic H<sub>2</sub>O<sub>2</sub> production and antibiotics degradation. *Chem. Eng. J.* **2021**, 420, 127639. [CrossRef]
- 63. Isaka, Y.; Kawase, Y.; Kuwahara, Y.; Mori, K.; Yamashita, H. Two-Phase System Utilizing Hydrophobic Metal-Organic Frameworks (MOFs) for Photocatalytic Synthesis of Hydrogen Peroxide. *Angew. Chem. Int. Ed. Engl.* **2019**, *58*, 5402–5406. [CrossRef] [PubMed]
- 64. Wang, G.; Jiang, Y.; Tang, K.; Zhang, Y.; Andersen, H.R. Efficient recovery of dissolved Fe(II) from near neutral pH Fenton via microbial electrolysis. *J. Hazard. Mater.* **2022**, 436, 129196. [CrossRef] [PubMed]
- 65. Zhang, J.; Zhang, G.; Ji, Q.; Lan, H.; Qu, J.; Liu, H. Carbon nanodot-modified FeOCl for photo-assisted Fenton reaction featuring synergistic in-situ H<sub>2</sub>O<sub>2</sub> production and activation. *Appl. Catal. B Environ.* **2020**, 266, 118665. [CrossRef]
- 66. Xu, J.; Long, Y.; Shen, D.; Feng, H.; Chen, T. Optimization of Fenton treatment process for degradation of refractory organics in pre-coagulated leachate membrane concentrates. *J. Hazard. Mater.* **2017**, 323, 674–680. [CrossRef]
- 67. Wang, Y.; Liu, Y.; Liu, Y. Elimination of nitric oxide using new Fenton process based on synergistic catalysis: Optimization and mechanism. *Chem. Eng. J.* **2019**, *372*, 92–98. [CrossRef]
- 68. Xiao, C.; Hu, Y.; Li, Q.; Liu, J.; Li, X.; Shi, Y.; Chen, Y.; Cheng, J.; Zhu, X.; Wang, G.; et al. Degradation of sulfamethoxazole by super-hydrophilic MoS<sub>2</sub> sponge co-catalytic Fenton: Enhancing Fe<sup>(2+)</sup>/Fe<sup>(3+)</sup> cycle and mass transfer. *J. Hazard. Mater.* **2023**, 458, 131878. [CrossRef]
- 69. Dou, X.; Li, Q.; Shi, H. Ag nanoparticle-decorated 2D/2D S-scheme g-C<sub>3</sub>N<sub>4</sub>/Bi2WO6 heterostructures for an efficient photocatalytic degradation of tetracycline. *CrystEngComm* **2021**, 23, 4638–4647. [CrossRef]
- 70. Liu, W.; Iwasa, N.; Fujita, S.; Koizumi, H.; Yamaguchi, M.; Shimada, T. Porous graphitic carbon nitride nanoplates obtained by a combined exfoliation strategy for enhanced visible light photocatalytic activity. *Appl. Surf. Sci.* **2020**, 499, 143901. [CrossRef]
- 71. Chen, L.; Maigbay, M.A.; Li, M.; Qiu, X. Synthesis and modification strategies of g-C<sub>3</sub>N<sub>4</sub> nanosheets for photocatalytic applications. *Adv. Powder Mater.* **2023**, 100150, *in press*. [CrossRef]
- 72. Xu, C.Q.; Li, K.; Zhang, W.D. Enhancing visible light photocatalytic activity of nitrogen-deficient g-C<sub>3</sub>N<sub>4</sub> via thermal polymerization of acetic acid-treated melamine. *J. Colloid. Interface Sci.* **2017**, 495, 27–36. [CrossRef] [PubMed]
- 73. Sun, H.; Guo, F.; Pan, J.; Huang, W.; Wang, K.; Shi, W. One-pot thermal polymerization route to prepare N-deficient modified g-C<sub>3</sub>N<sub>4</sub> for the degradation of tetracycline by the synergistic effect of photocatalysis and persulfate-based advanced oxidation process. *Chem. Eng. J.* **2021**, *406*, 126844. [CrossRef]
- 74. Guo, F.; Wang, L.; Sun, H.; Li, M.; Shi, W. High-efficiency photocatalytic water splitting by a N-doped porous g-C<sub>3</sub>N<sub>4</sub> nanosheet polymer photocatalyst derived from urea and N,N-dimethylformamide. *Inorg. Chem. Front.* **2020**, *7*, 1770–1779. [CrossRef]
- 75. Shi, W.; Shu, K.; Sun, H.; Ren, H.; Li, M.; Chen, F.; Guo, F. Dual enhancement of capturing photogenerated electrons by loading CoP nanoparticles on N-deficient graphitic carbon nitride for efficient photocatalytic degradation of tetracycline under visible light. *Sep. Purif. Technol.* **2020**, 246, 116930. [CrossRef]

Molecules **2023**, 28, 5916 24 of 28

76. Li, X.; Zhang, J.; Shen, L.; Ma, Y.; Lei, W.; Cui, Q.; Zou, G. Preparation and characterization of graphitic carbon nitride through pyrolysis of melamine. *Appl. Phys. A* **2008**, *94*, 387–392. [CrossRef]

- 77. Su, Z.; Zhang, B.; Cheng, X.; Zhang, F.; Wan, Q.; Liu, L.; Tan, X.; Tan, D.; Zheng, L.; Zhang, J. Ultra-small UiO-66-NH2 nanoparticles immobilized on g-C<sub>3</sub>N<sub>4</sub> nanosheets for enhanced catalytic activity. *Green. Energy Environ.* **2022**, *7*, 512–518. [CrossRef]
- 78. Fang, W.; Liu, J.; Yu, L.; Jiang, Z.; Shangguan, W. Novel (Na, O) co-doped g-C<sub>3</sub>N<sub>4</sub> with simultaneously enhanced absorption and narrowed bandgap for highly efficient hydrogen evolution. *Appl. Catal. B Environ.* **2017**, 209, 631–636. [CrossRef]
- 79. Zhou, L.; Tian, Y.; Lei, J.; Wang, L.; Liu, Y.; Zhang, J. Self-modification of g-C<sub>3</sub>N<sub>4</sub> with its quantum dots for enhanced photocatalytic activity. *Catal. Sci. Technol.* **2018**, *8*, 2617–2623. [CrossRef]
- 80. Luo, L.; Li, K.; Zhang, A.; Shi, H.; Zhang, G.; Ma, J.; Zhang, W.; Tang, J.; Song, C.; Guo, X. Controllable assembly of single/double-thin-shell g-C<sub>3</sub>N<sub>4</sub> vesicles via a shape-selective solid-state templating method for efficient photocatalysis. *J. Mater. Chem. A* **2019**, 7, 17815–17822. [CrossRef]
- 81. Zhang, H.; Bao, C.; Hu, X.; Wen, Y.; Li, K.; Zhang, H. Synthesis of tunnel structured g-C<sub>3</sub>N<sub>4</sub> through a facile vapor deposition method using SBA-15 and KIT-6 as templates and their photocatalytic degradation of tetracycline hydrochloride and phenol. *J. Environ. Chem. Eng.* **2022**, *10*, 107871. [CrossRef]
- 82. Goettmann, F.; Fischer, A.; Antonietti, M.; Thomas, A. Chemical synthesis of mesoporous carbon nitrides using hard templates and their use as a metal-free catalyst for Friedel-Crafts reaction of benzene. *Angew. Chem. Int. Ed. Engl.* **2006**, 45, 4467–4471. [CrossRef] [PubMed]
- 83. Diaz de Grenu, B.; Torres, J.; Garcia-Gonzalez, J.; Munoz-Pina, S.; de Los Reyes, R.; Costero, A.M.; Amoros, P.; Ros-Lis, J.V. Microwave-Assisted Synthesis of Covalent Organic Frameworks: A Review. *ChemSusChem* **2021**, *14*, 208–233. [CrossRef] [PubMed]
- 84. Liu, X.; Chen, X.; Li, Y.; Wu, B.; Luo, X.; Ouyang, S.; Luo, S.; Al Kheraif, A.A.; Lin, J. A g-C<sub>3</sub>N<sub>4</sub>@Au@SrAl<sub>2</sub>O<sub>4</sub>:Eu<sup>2+</sup>,Dy<sup>3+</sup>composite as an efficient plasmonic photocatalyst for round-the-clock environmental purification and hydrogen evolution. *J. Mater. Chem. A* **2019**, 7, 19173–19186. [CrossRef]
- Li, K.; Sun, C.; Chen, Z.; Qu, H.; Xie, H.; Zhong, Q. Fe-carbon dots enhance the photocatalytic nitrogen fixation activity of TiO2@CN heterojunction. Chem. Eng. J. 2022, 429, 132440. [CrossRef]
- 86. Xiong, J.; Li, X.; Huang, J.; Gao, X.; Chen, Z.; Liu, J.; Li, H.; Kang, B.; Yao, W.; Zhu, Y. CN/rGO@BPQDs high-low junctions with stretching spatial charge separation ability for photocatalytic degradation and H<sub>2</sub>O<sub>2</sub> production. *Appl. Catal. B Environ.* **2020**, 266, 118602. [CrossRef]
- Shi, W.; Shu, K.; Huang, X.; Ren, H.; Li, M.; Chen, F.; Guo, F. Enhancement of visible-light photocatalytic degradation performance over nitrogen-deficient g-C<sub>3</sub>N<sub>4</sub>/KNbO<sub>3</sub> heterojunction photocatalyst. J. Chem. Technol. Biotechnol. 2020, 95, 1476–1486. [CrossRef]
- 88. Guo, F.; Sun, H.; Huang, X.; Shi, W.; Yan, C. Fabrication of TiO<sub>2</sub>/high-crystalline g-C<sub>3</sub>N<sub>4</sub> composite with enhanced visible-light photocatalytic performance for tetracycline degradation. *J. Chem. Technol. Biotechnol.* **2020**, *95*, 2684–2693. [CrossRef]
- 89. Chen, Q.; Lu, C.; Ping, B.; Li, G.; Chen, J.; Sun, Z.; Zhang, Y.; Ruan, Q.; Tao, L. A hydroxyl-induced carbon nitride homojunction with functional surface for efficient photocatalytic production of H<sub>2</sub>O<sub>2</sub>. *Appl. Catal. B Environ.* **2023**, 324, 122216. [CrossRef]
- 90. Ye, Q.; Zhou, Y.; Xu, Y.; Zhang, Q.; Shi, X.; Li, D.; Tian, D.; Jiang, D. Improved charge transfer in polymeric carbon nitride synergistically induced by the aromatic rings modification and Schottky junctions for efficient photocatalytic CO<sub>2</sub> reduction. *Chem. Eng. J.* 2023, 463, 142395. [CrossRef]
- 91. Guo, F.; Huang, X.; Chen, Z.; Sun, H.; Chen, L. Prominent co-catalytic effect of CoP nanoparticles anchored on high-crystalline g-C<sub>3</sub>N<sub>4</sub> nanosheets for enhanced visible-light photocatalytic degradation of tetracycline in wastewater. *Chem. Eng. J.* **2020**, 395, 125118. [CrossRef]
- 92. Guo, F.; Wang, L.; Sun, H.; Li, M.; Shi, W.; Lin, X. A one-pot sealed ammonia self-etching strategy to synthesis of N-defective g-C<sub>3</sub>N<sub>4</sub> for enhanced visible-light photocatalytic hydrogen. *Int. J. Hydrog. Energy* **2020**, *45*, 30521–30532. [CrossRef]
- 93. Wang, Y.; Song, H.; Chen, J.; Chai, S.; Shi, L.; Chen, C.; Wang, Y.; He, C. A novel solar photo-Fenton system with self-synthesizing H<sub>2</sub>O<sub>2</sub>: Enhanced photo-induced catalytic performances and mechanism insights. *Appl. Surf. Sci.* **2020**, *512*, 145650. [CrossRef]
- 94. Shi, W.; Yang, S.; Sun, H.; Wang, J.; Lin, X.; Guo, F.; Shi, J. Carbon dots anchored high-crystalline g-C<sub>3</sub>N<sub>4</sub> as a metal-free composite photocatalyst for boosted photocatalytic degradation of tetracycline under visible light. *J. Mater. Sci.* **2020**, *56*, 2226–2240. [CrossRef]
- 95. Zhu, X.; Guo, F.; Pan, J.; Sun, H.; Gao, L.; Deng, J.; Zhu, X.; Shi, W. Fabrication of visible-light-response face-contact ZnSnO<sub>3</sub>@g-C<sub>3</sub>N<sub>4</sub> core–shell heterojunction for highly efficient photocatalytic degradation of tetracycline contaminant and mechanism insight. *J. Mater. Sci.* **2020**, *56*, 4366–4379. [CrossRef]
- 96. Zhang, W.; Zhang, Z.; Kwon, S.; Zhang, F.; Stephen, B.; Kim, K.K.; Jung, R.; Kwon, S.; Chung, K.-B.; Yang, W. Photocatalytic improvement of Mn-adsorbed g-C<sub>3</sub>N<sub>4</sub>. *Appl. Catal. B Environ.* **2017**, 206, 271–281. [CrossRef]
- 97. Zhu, Q.; Xu, Z.; Qiu, B.; Xing, M.; Zhang, J. Emerging Cocatalysts on g-C<sub>3</sub>N<sub>4</sub> for Photocatalytic Hydrogen Evolution. *Small* **2021**, 17, 2101070. [CrossRef] [PubMed]
- 98. Guo, F.; Huang, X.; Chen, Z.; Cao, L.; Cheng, X.; Chen, L.; Shi, W. Construction of Cu<sub>3</sub>P-ZnSnO<sub>3</sub>-g-C<sub>3</sub>N<sub>4</sub> p-n-n heterojunction with multiple built-in electric fields for effectively boosting visible-light photocatalytic degradation of broad-spectrum antibiotics. *Sep. Purif. Technol.* **2021**, 265, 118477. [CrossRef]

Molecules **2023**, 28, 5916 25 of 28

99. Zhang, W.; Shi, W.; Sun, H.; Shi, Y.; Luo, H.; Jing, S.; Fan, Y.; Guo, F.; Lu, C. Fabrication of ternary CoO/g-C<sub>3</sub>N<sub>4</sub>/Co<sub>3</sub>O<sub>4</sub> nanocomposite with p-n-p type heterojunction for boosted visible-light photocatalytic performance. *J. Chem. Technol. Biotechnol.* **2021**, *96*, 1854–1863. [CrossRef]

- 100. Wang, N.; Cheng, L.; Liao, Y.; Xiang, Q. Effect of Functional Group Modifications on the Photocatalytic Performance of g-C<sub>3</sub>N<sub>4</sub>. *Small* **2023**, *19*, 2300109. [CrossRef] [PubMed]
- 101. Pan, Z.; Ding, W.; Chen, H.; Ji, H. A review on g-C<sub>3</sub>N<sub>4</sub> decorated with silver for photocatalytic energy conversion. *Chin. Chem. Lett.* **2023**, 108567, *in press*. [CrossRef]
- 102. Guo, F.; Chen, Z.; Huang, X.; Cao, L.; Cheng, X.; Shi, W.; Chen, L. Cu<sub>3</sub>P nanoparticles decorated hollow tubular carbon nitride as a superior photocatalyst for photodegradation of tetracycline under visible light. *Sep. Purif. Technol.* **2021**, 275, 119223. [CrossRef]
- 103. Shi, Y.; Li, L.; Xu, Z.; Sun, H.; Guo, F.; Shi, W. One-step simple green method to prepare carbon-doped graphitic carbon nitride nanosheets for boosting visible-light photocatalytic degradation of tetracycline. *J. Chem. Technol. Biotechnol.* **2021**, *96*, 3122–3133. [CrossRef]
- 104. Guo, F.; Chen, Z.; Huang, X.; Cao, L.; Cheng, X.; Shi, W.; Chen, L. Ternary Ni<sub>2</sub>P/Bi<sub>2</sub>MoO<sub>6</sub>/g-C<sub>3</sub>N<sub>4</sub> composite with Z-scheme electron transfer path for enhanced removal broad-spectrum antibiotics by the synergistic effect of adsorption and photocatalysis. *Chin. J. Chem. Eng.* **2022**, *44*, 157–168. [CrossRef]
- 105. Xu, J.; Dai, G.; Chen, B.; He, D.; Situ, Y.; Huang, H. Construction of Ti<sup>(3+)</sup>-TiO<sub>2</sub>-C<sub>3</sub>N<sub>4</sub>por compound coupling photocatalysis and Fenton-like process: Self-driven Fenton-like process without extra H<sub>2</sub>O<sub>2</sub> addition. *Chemosphere* **2020**, 241, 125022. [CrossRef]
- 106. Su, S.; Xing, Z.; Zhang, S.; Du, M.; Wang, Y.; Li, Z.; Chen, P.; Zhu, Q.; Zhou, W. Ultrathin mesoporous g-C<sub>3</sub>N<sub>4</sub>/NH<sub>2</sub>-MIL-101(Fe) octahedron heterojunctions as efficient photo-Fenton-like system for enhanced photo-thermal effect and promoted visible-light-driven photocatalytic performance. *Appl. Surf. Sci.* **2021**, 537, 147890. [CrossRef]
- 107. Li, Y.; Luo, N.; Tian, Z.; Li, H.; Yang, M.; Shang, W.; Yifeng, S.; Qu, M.; Zhou, A. H<sub>2</sub>O<sub>2</sub>-free photo-Fenton degradation of organic pollutants on thermally exfoliated g-C<sub>3</sub>N<sub>4</sub>. *Colloids Surf. Physicochem. Eng. Asp.* **2020**, *586*, 124190. [CrossRef]
- 108. Chen, Y.; Yang, Z.; Liu, Y.; Liu, Y. Fenton-like degradation of sulfamerazine at nearly neutral pH using Fe-Cu-CNTs and Al0-CNTs for in-situ generation of H<sub>2</sub>O<sub>2</sub>/OH/O<sub>2</sub><sup>-</sup>. *Chem. Eng. J.* **2020**, *396*, 125329. [CrossRef]
- 109. Torres-Pinto, A.; Sampaio, M.J.; Teixo, J.; Silva, C.G.; Faria, J.L.; Silva, A.M.T. Photo-Fenton degradation assisted by in situ generation of hydrogen peroxide using a carbon nitride photocatalyst. *J. Water Process Eng.* **2020**, *37*, 101467. [CrossRef]
- 110. Geng, X.; Wang, L.; Zhang, L.; Wang, H.; Peng, Y.; Bian, Z. H<sub>2</sub>O<sub>2</sub> production and in situ sterilization over a ZnO/g-C<sub>3</sub>N<sub>4</sub> heterojunction photocatalyst. *Chem. Eng. J.* **2021**, 420, 129722. [CrossRef]
- 111. Li, C.; Tan, X.; Ma, J. Concerted high innergenerated-H<sub>2</sub>O<sub>2</sub> photocatalysis and Photo-Fenton degradation of organic pollutants over SCNO@CdS. *J. Photochem. Photobiol. A Chem.* **2021**, 420, 113477. [CrossRef]
- 112. Li, J.; Mei, Y.; Ma, S.; Yang, Q.; Jiang, B.; Xin, B.; Yao, T.; Wu, J. Internal-electric-field induced high efficient type-I heterojunction in photocatalysis-self-Fenton reaction: Enhanced H<sub>2</sub>O<sub>2</sub> yield, utilization efficiency and degradation performance. *J. Colloid Interface Sci.* 2022, 608, 2075–2087. [CrossRef] [PubMed]
- 113. Wang, W.; Xie, H.; Li, G.; Li, J.; Wong, P.K.; An, T. Visible Light-Induced Marine Bacterial Inactivation in Seawater by an In Situ Photo-Fenton System without Additional Oxidants: Implications for Ballast Water Sterilization. *ACS EST Water* **2021**, *1*, 1483–1494. [CrossRef]
- 114. Wu, Y.; Chen, J.; Che, H.; Gao, X.; Ao, Y.; Wang, P. Boosting 2e—oxygen reduction reaction in garland carbon nitride with carbon defects for high-efficient photocatalysis-self-Fenton degradation of 2,4-dichlorophenol. *Appl. Catal. B Environ.* **2022**, 307, 121185. [CrossRef]
- 115. Shi, W.; Sun, W.; Liu, Y.; Zhang, K.; Sun, H.; Lin, X.; Hong, Y.; Guo, F. A self-sufficient photo-Fenton system with coupling in-situ production H<sub>2</sub>O<sub>2</sub> of ultrathin porous g-C<sub>3</sub>N<sub>4</sub> nanosheets and amorphous FeOOH quantum dots. *J. Hazard Mater.* **2022**, 436, 129141. [CrossRef]
- 116. Jian, L.; Zhao, H.; Dong, Y.; Xu, J.; Mao, Q.; Ji, R.; Yan, Z.; Pan, C.; Wang, G.; Zhu, Y. Graphite carbon ring modified carbon nitride with a strong built-in electric field for high photocatalysis-self-Fenton performance. *Catal. Sci. Technol.* **2022**, *12*, 7379–7388. [CrossRef]
- 117. Chen, Y.; Yan, X.; Lin, H.; Wang, C.; Xu, J. Enhanced Fenton-like degradation of Rhodamine B and Congo red by benzene and K<sup>+</sup> co-doped carbon nitride with in situ-generated H<sub>2</sub>O<sub>2</sub>. *J. Taiwan Inst. Chem. Eng.* **2022**, *131*, 104179. [CrossRef]
- 118. Chen, L.; He, X.-X.; Gong, Z.-H.; Li, J.-L.; Liao, Y.; Li, X.-T.; Ma, J. Significantly improved photocatalysis-self-Fenton degradation performance over g-C<sub>3</sub>N<sub>4</sub> via promoting Fe(III)/Fe(II) cycle. *Rare Met.* **2022**, *41*, 2429–2438. [CrossRef]
- 119. Chen, B.; Xu, J.; Dai, G.; Sun, X.; Situ, Y.; Huang, H. Accelerated Fe(III)/Fe(II) cycle couples with in-situ generated H<sub>2</sub>O<sub>2</sub> boosting visible light-induced Fenton-like oxidation. *Sep. Purif. Technol.* **2022**, 299, 121688. [CrossRef]
- 120. Jiang, G.; You, X.; An, B.; Zhu, B.; Liu, F.; Duan, X.; Wang, Y.; Zhao, R. Constructing direct Z-scheme heterojunctions of defective MoS<sub>2</sub>-v on carbon nitride nanotubes for high-performance hydrogen peroxide production and iron-free photo-Fenton-like reactions over a wide pH range. *Appl. Surf. Sci.* **2023**, *618*, 156656. [CrossRef]
- 121. Mao, Y.; Lin, L.; Chen, Y.; Yang, M.; Zhang, L.; Dai, X.; He, Q.; Jiang, Y.; Chen, H.; Liao, J.; et al. Preparation of site-specific Z-scheme g-C<sub>3</sub>N<sub>4</sub>/PAN/PANI@LaFeO<sub>3</sub> cable nanofiber membranes by coaxial electrospinning: Enhancing filtration and photocatalysis performance. *Chemosphere* 2023, 328, 138553. [CrossRef] [PubMed]
- 122. Jing, M.; Zhao, H.; Jian, L.; Pan, C.; Dong, Y.; Zhu, Y. Coral-like B-doped g-C<sub>3</sub>N<sub>4</sub> with enhanced molecular dipole to boost photocatalysis-self-Fenton removal of persistent organic pollutants. *J. Hazard. Mater.* **2023**, 449, 131017. [CrossRef] [PubMed]

Molecules **2023**, 28, 5916 26 of 28

123. Li, R.; Zheng, M.; Zhou, X.; Zhang, D.; Shi, Y.; Li, C.; Yang, M. Carbon vacancies in porous g-C<sub>3</sub>N<sub>4</sub> nanosheets induced robust H<sub>2</sub>O<sub>2</sub> production for highly efficient photocatalysis-self-Fenton system for metronidazole degradation. *Chem. Eng. J.* **2023**, 464, 142584. [CrossRef]

- 124. Lu, T.; Zhao, H.; Jian, L.; Ji, R.; Pan, C.; Wang, G.; Dong, Y.; Zhu, Y. Photocatalysis-self-Fenton system over edge covalently modified g-C<sub>3</sub>N<sub>4</sub> with high mineralization of persistent organic pollutants. *Environ. Res.* **2023**, 222, 115361. [CrossRef]
- 125. Yue, J.; Yang, H.; Liu, C.; Zhang, Q.; Ao, Y. Constructing photocatalysis-self-Fenton system over a defective twin C<sub>3</sub>N<sub>4</sub>: In-situ producing H<sub>2</sub>O<sub>2</sub> and mineralizing organic pollutants. *Appl. Catal. B Environ.* **2023**, *331*, 122716. [CrossRef]
- 126. Xu, J.; Cao, S.; Brenner, T.; Yang, X.; Yu, J.; Antonietti, M.; Shalom, M. Supramolecular Chemistry in Molten Sulfur: Preorganization Effects Leading to Marked Enhancement of Carbon Nitride Photoelectrochemistry. *Adv. Funct. Mater.* **2015**, 25, 6265–6271. [CrossRef]
- 127. Yang, L.; Li, X.; Zhang, G.; Cui, P.; Wang, X.; Jiang, X.; Zhao, J.; Luo, Y.; Jiang, J. Combining photocatalytic hydrogen generation and capsule storage in graphene based sandwich structures. *Nat. Commun.* **2017**, *8*, 16049. [CrossRef] [PubMed]
- 128. Xu, Z.; Shi, Y.; Li, L.; Sun, H.; Amin, M.D.S.; Guo, F.; Wen, H.; Shi, W. Fabrication of 2D/2D Z-scheme highly crystalline carbon nitride/δ-Bi<sub>2</sub>O<sub>3</sub> heterojunction photocatalyst with enhanced photocatalytic degradation of tetracycline. *J. Alloys Compd.* **2022**, 895, 162667. [CrossRef]
- 129. Li, Y.; Jin, R.; Xing, Y.; Li, J.; Song, S.; Liu, X.; Li, M.; Jin, R. Macroscopic Foam-Like Holey Ultrathin g-C<sub>3</sub>N<sub>4</sub>Nanosheets for Drastic Improvement of Visible-Light Photocatalytic Activity. *Adv. Energy Mater.* **2016**, *6*, 1601273. [CrossRef]
- 130. Guo, F.; Chen, Z.; Shi, Y.; Cao, L.; Cheng, X.; Shi, W.; Chen, L.; Lin, X. A ragged porous hollow tubular carbon nitride towards boosting visible-light photocatalytic hydrogen production in water and seawater. *Renew. Energy* **2022**, *188*, 1–10. [CrossRef]
- 131. Shi, Y.; Li, L.; Xu, Z.; Sun, H.; Amin, S.; Guo, F.; Shi, W.; Li, Y. Engineering of 2D/3D architectures type II heterojunction with high-crystalline g-C<sub>3</sub>N<sub>4</sub> nanosheets on yolk-shell ZnFe<sub>2</sub>O<sub>4</sub> for enhanced photocatalytic tetracycline degradation. *Mater. Res. Bull.* **2022**, *150*, 111789. [CrossRef]
- 132. Qin, L.; Maciejewska, B.M.; Subroto, T.; Morton, J.A.; Porfyrakis, K.; Tzanakis, I.; Eskin, D.G.; Grobert, N.; Fezzaa, K.; Mi, J. Ultrafast synchrotron X-ray imaging and multiphysics modelling of liquid phase fatigue exfoliation of graphite under ultrasound. *Carbon* 2022, 186, 227–237. [CrossRef]
- 133. Yang, J.L.; Ma, G.P.; Yang, R.; Yang, S.Q.; Fu, L.Z.; Cheng, A.C.; Wang, M.S.; Zhang, S.H.; Shen, K.F.; Jia, R.Y.; et al. Simple and rapid detection of Salmonella serovar Enteritidis under field conditions by loop-mediated isothermal amplification. *J. Appl. Microbiol.* 2010, 109, 1715–1723. [CrossRef]
- 134. Bousek, J.; Scroccaro, D.; Sima, J.; Weissenbacher, N.; Fuchs, W. Influence of the gas composition on the efficiency of ammonia stripping of biogas digestate. *Bioresour. Technol.* **2016**, 203, 259–266. [CrossRef]
- 135. Cui, Y.; Huang, J.; Fu, X.; Wang, X. Metal-free photocatalytic degradation of 4-chlorophenol in water by mesoporous carbon nitride semiconductors. *Catal. Sci. Technol.* **2012**, *2*, 1396–1402. [CrossRef]
- 136. Xu, H.; Yan, J.; She, X.; Xu, L.; Xia, J.; Xu, Y.; Song, Y.; Huang, L.; Li, H. Graphene-analogue carbon nitride: Novel exfoliation synthesis and its application in photocatalysis and photoelectrochemical selective detection of trace amount of Cu<sup>2+</sup>. *Nanoscale* **2014**, *6*, 1406–1415. [CrossRef] [PubMed]
- 137. Wang, Y.; Xia, Q.; Bai, X.; Ge, Z.; Yang, Q.; Yin, C.; Kang, S.; Dong, M.; Li, X. Carbothermal activation synthesis of 3D porous g-C<sub>3</sub>N<sub>4</sub>/carbon nanosheets composite with superior performance for CO<sub>2</sub> photoreduction. *Appl. Catal. B Environ.* **2018**, 239, 196–203. [CrossRef]
- 138. Dang, X.; Yang, R.; Wang, Z.; Wu, S.; Zhao, H. Efficient visible-light activation of molecular oxygen to produce hydrogen peroxide using P doped g-C<sub>3</sub>N<sub>4</sub> hollow spheres. *J. Mater. Chem. A* **2020**, *8*, 22720–22727. [CrossRef]
- 139. Yu, Z.Y.; Duan, Y.; Liu, J.D.; Chen, Y.; Liu, X.K.; Liu, W.; Ma, T.; Li, Y.; Zheng, X.S.; Yao, T.; et al. Unconventional CN vacancies suppress iron-leaching in Prussian blue analogue pre-catalyst for boosted oxygen evolution catalysis. *Nat. Commun.* **2019**, *10*, 2799. [CrossRef]
- 140. Li, X.; Huang, Y.; Ho, W.; Han, S.; Wang, P.; Lee, S.; Zhang, Z. Modulation of Sulfur Vacancies at ZnIn2S4-δ/g-C<sub>3</sub>N<sub>4</sub> Heterojunction Interface for Successive C-H Secession in Photocatalytic Gaseous Formaldehyde Complete Oxidation. *Appl. Catal. B Environ.* **2023**, 338, 123048. [CrossRef]
- 141. Gu, Z.; Cui, Z.; Wang, Z.; Qin, K.S.; Asakura, Y.; Hasegawa, T.; Tsukuda, S.; Hongo, K.; Maezono, R.; Yin, S. Carbon vacancies and hydroxyls in graphitic carbon nitride: Promoted photocatalytic NO removal activity and mechanism. *Appl. Catal. B Environ.* **2020**, 279, 119376. [CrossRef]
- 142. Chi, H.; Liu, J.; Zhang, X.; Xue, X.; Zhang, D.; Lin, X.; Huang, P.; Sun, L.; Xiong, J.; Cai, P.; et al. Synergetic defects boost charge separation in CN for enhanced photocatalytic water splitting. *J. Mater. Chem. C* **2020**, *8*, 9366–9372. [CrossRef]
- 143. Zheng, Y.; Luo, Y.; Ruan, Q.; Wang, S.; Yu, J.; Guo, X.; Zhang, W.; Xie, H.; Zhang, Z.; Huang, Y. Plasma-induced hierarchical amorphous carbon nitride nanostructure with two N2 C-site vacancies for photocatalytic H<sub>2</sub>O<sub>2</sub> production. *Appl. Catal. B Environ.* **2022**, *311*, 121372. [CrossRef]
- 144. Zhang, X.; Ma, P.; Wang, C.; Gan, L.; Chen, X.; Zhang, P.; Wang, Y.; Li, H.; Wang, L.; Zhou, X.; et al. Unraveling the dual defect sites in graphite carbon nitride for ultra-high photocatalytic H<sub>2</sub>O<sub>2</sub> evolution. *Energy Environ. Sci.* **2022**, *15*, 830–842. [CrossRef]
- 145. Yang, Q.; Yang, W.; He, F.; Liu, K.; Cao, H.; Yan, H. One-step synthesis of nitrogen-defective graphitic carbon nitride for improving photocatalytic hydrogen evolution. *J. Hazard. Mater.* **2021**, *410*, 124594. [CrossRef] [PubMed]
- 146. Bai, S.; Zhang, N.; Gao, C.; Xiong, Y. Defect engineering in photocatalytic materials. Nano Energy 2018, 53, 296–336. [CrossRef]

Molecules **2023**, 28, 5916 27 of 28

147. Lin, F.; Zhou, S.; Wang, G.; Wang, J.; Gao, T.; Su, Y.; Wong, C.-P. Electrostatic self-assembly combined with microwave hydrothermal strategy: Construction of 1D/1D carbon nanofibers/crystalline g-C<sub>3</sub>N<sub>4</sub> heterojunction for boosting photocatalytic hydrogen production. *Nano Energy* **2022**, *99*, 107432. [CrossRef]

- 148. Sun, H.; Shi, Y.; Shi, W.; Guo, F. High-crystalline/amorphous g-C<sub>3</sub>N<sub>4</sub> S-scheme homojunction for boosted photocatalytic H2 production in water/simulated seawater: Interfacial charge transfer and mechanism insight. *Appl. Surf. Sci.* **2022**, *593*, 153281. [CrossRef]
- 149. Sun, X.; Shi, Y.; Lu, J.; Shi, W.; Guo, F. Template-free self-assembly of three-dimensional porous graphitic carbon nitride nanovesicles with size-dependent photocatalytic activity for hydrogen evolution. *Appl. Surf. Sci.* **2022**, *606*, 154841. [CrossRef]
- 150. Zhou, H.; Wang, M.; Wang, F. Oxygen-controlled photo-reforming of biopolyols to CO over Z-scheme CdS@g-C<sub>3</sub>N<sub>4</sub>. *Chem.* **2022**, *8*, 465–479. [CrossRef]
- 151. Su, Y.; Yu, X.; Fu, X.; Zhu, Q.; Liu, L.; Zhu, Y.; Zhang, Y. Embedding Ag nanoparticles to construct BiOI/Ag/PANI with enhanced photoelectrocatalytic activity: A demonstration of the switch from type-II to Z-scheme. *Electrochim. Acta* **2020**, 344, 136144. [CrossRef]
- 152. Xu, Q.; Zhang, L.; Cheng, B.; Fan, J.; Yu, J. S-Scheme Heterojunction Photocatalyst. Chem 2020, 6, 1543–1559. [CrossRef]
- 153. Xu, Z.; Shi, W.; Shi, Y.; Sun, H.; Li, L.; Guo, F.; Wen, H. Carbon dots as solid-state electron mediator and electron acceptor in S-scheme heterojunction for boosted photocatalytic hydrogen evolution. *Appl. Surf. Sci.* **2022**, *595*, 153482. [CrossRef]
- 154. Pham, V.V.; Truong, T.K.; Hai, L.V.; La, H.P.P.; Nguyen, H.T.; Lam, V.Q.; Tong, H.D.; Nguyen, T.Q.; Sabbah, A.; Chen, K.-H.; et al. S-Scheme  $\alpha$ -Fe<sub>2</sub>O<sub>3</sub>/g-C<sub>3</sub>N<sub>4</sub> Nanocomposites as Heterojunction Photocatalysts for Antibiotic Degradation. *ACS Appl. Nano Mater.* **2022**, *5*, 4506–4514. [CrossRef]
- 155. Wei, H.; Meng, F.; Yu, W.; Li, J.; Zhang, H. Highly efficient photocatalytic degradation of levofloxacin by novel S-scheme heterojunction Co3O4/Bi2MoO6@g-C<sub>3</sub>N<sub>4</sub> hollow microspheres: Performance, degradation pathway and mechanism. *Sep. Purif. Technol.* **2023**, *318*, 123940. [CrossRef]
- 156. Xia, Y.; Zhu, B.; Qin, X.; Ho, W.; Yu, J. Zinc porphyrin/g-C<sub>3</sub>N<sub>4</sub> S-scheme photocatalyst for efficient H<sub>2</sub>O<sub>2</sub> production. *Chem. Eng. J.* **2023**, *467*, 143528. [CrossRef]
- 157. Liu, X.; Wang, P.; Zhai, H.; Zhang, Q.; Huang, B.; Wang, Z.; Liu, Y.; Dai, Y.; Qin, X.; Zhang, X. Synthesis of synergetic phosphorus and cyano groups (CN) modified g-C<sub>3</sub>N<sub>4</sub> for enhanced photocatalytic H<sub>2</sub> production and CO<sub>2</sub> reduction under visible light irradiation. *Appl. Catal. B Environ.* **2018**, 232, 521–530. [CrossRef]
- 158. Shi, W.; Cao, L.; Shi, Y.; Chen, Z.; Cai, Y.; Guo, F.; Du, X. Environmentally friendly supermolecule self-assembly preparation of S-doped hollow porous tubular g-C<sub>3</sub>N<sub>4</sub> for boosted photocatalytic H<sub>2</sub> production. *Ceram. Int.* **2023**, 49, 11989–11998. [CrossRef]
- 159. Shi, Y.; Li, L.; Xu, Z.; Guo, F.; Li, Y.; Shi, W. Synergistic coupling of piezoelectric and plasmonic effects regulates the Schottky barrier in Ag nanoparticles/ultrathin g-C<sub>3</sub>N<sub>4</sub> nanosheets heterostructure to enhance the photocatalytic activity. *Appl. Surf. Sci.* **2023**, *616*, 156466. [CrossRef]
- 160. Shi, W.; Cao, L.; Shi, Y.; Zhong, W.; Chen, Z.; Wei, Y.; Guo, F.; Chen, L.; Du, X. Boosted built-in electric field and active sites based on Ni-doped heptazine/triazine crystalline carbon nitride for achieving high-efficient photocatalytic H<sub>2</sub> evolution. *J. Mol. Struct.* **2023**, *1280*, 135076. [CrossRef]
- 161. Xing, Z.; Shi, K.; Parsons, Z.S.; Feng, X. Interplay of Active Sites and Microenvironment in High-Rate Electrosynthesis of H<sub>2</sub>O<sub>2</sub> on Doped Carbon. *ACS Catal.* **2023**, *13*, 2780–2789. [CrossRef]
- 162. Hu, S.; Qu, X.; Li, P.; Wang, F.; Li, Q.; Song, L.; Zhao, Y.; Kang, X. Photocatalytic oxygen reduction to hydrogen peroxide over copper doped graphitic carbon nitride hollow microsphere: The effect of Cu(I)-N active sites. *Chem. Eng. J.* 2018, 334, 410–418. [CrossRef]
- 163. Shi, X.; Zhang, Q.; Zhou, Y.; Ye, Q.; Jiang, D.; Tian, D.; Li, D. Boosting charge transfer in Au-decorated B/K co-doped CN nanosheets towards enhanced photocatalytic CO<sub>2</sub> reduction. *Mater. Chem. Front.* **2023**, *7*, 2049–2058. [CrossRef]
- 164. Muelas-Ramos, V.; Sampaio, M.J.; Silva, C.G.; Bedia, J.; Rodriguez, J.J.; Faria, J.L.; Belver, C. Degradation of diclofenac in water under LED irradiation using combined g-C<sub>3</sub>N<sub>4</sub>/NH<sub>2</sub>-MIL-125 photocatalysts. *J. Hazard. Mater.* **2021**, 416, 126199. [CrossRef] [PubMed]
- 165. Guo, F.; Li, L.; Shi, Y.; Shi, W.; Yang, X.; Li, H. Achieving superior anticorrosion and antibiofouling performance of polyaniline/graphitic carbon nitride composite coating. *Prog. Org. Coat.* **2023**, *179*, 107512. [CrossRef]
- 166. Li, L.; Zhang, Y.; Shi, Y.; Guo, F.; Yang, X.; Shi, W. A hydrophobic high-crystalline g-C<sub>3</sub>N<sub>4</sub>/epoxy resin composite coating with excellent durability and stability for long-term corrosion resistance. *Mater. Today Commun.* **2023**, *35*, 105692. [CrossRef]
- 167. Zhang, X.; Maddock, J.; Nenoff, T.M.; Denecke, M.A.; Yang, S.; Schroder, M. Adsorption of iodine in metal-organic framework materials. *Chem. Soc. Rev.* **2022**, *51*, 3243–3262. [CrossRef]
- 168. Nemiwal, M.; Zhang, T.C.; Kumar, D. Recent progress in g-C<sub>3</sub>N<sub>4</sub>, TiO<sub>2</sub> and ZnO based photocatalysts for dye degradation: Strategies to improve photocatalytic activity. *Sci. Total Environ.* **2021**, 767, 144896. [CrossRef]
- 169. Manikandan, V.S.; Harish, S.; Archana, J.; Navaneethan, M. Fabrication of novel hybrid Z-Scheme WO<sub>3</sub>@g-C<sub>3</sub>N<sub>4</sub>@MWCNT nanostructure for photocatalytic degradation of tetracycline and the evaluation of antimicrobial activity. *Chemosphere* **2022**, 287, 132050. [CrossRef]
- 170. Wang, W.; Fang, J.; Shao, S.; Lai, M.; Lu, C. Compact and uniform TiO<sub>2</sub>@g-C<sub>3</sub>N<sub>4</sub> core-shell quantum heterojunction for photocatalytic degradation of tetracycline antibiotics. *Appl. Catal. B Environ.* **2017**, 217, 57–64. [CrossRef]

Molecules **2023**, 28, 5916 28 of 28

171. Yin, H.; Li, S.-L.; Gan, L.-Y.; Wang, P. Pt-embedded in monolayer g-C<sub>3</sub>N<sub>4</sub> as a promising single-atom electrocatalyst for ammonia synthesis. *J. Mater. Chem. A* **2019**, *7*, 11908–11914. [CrossRef]

- 172. Wang, Y.; Zhao, X.; Cao, D.; Wang, Y.; Zhu, Y. Peroxymonosulfate enhanced visible light photocatalytic degradation bisphenol A by single-atom dispersed Ag mesoporous g-C<sub>3</sub>N<sub>4</sub> hybrid. *Appl. Catal. B Environ.* **2017**, 211, 79–88. [CrossRef]
- 173. Das, S.; Chowdhury, A. Recent advancements of g-C<sub>3</sub>N<sub>4</sub>-based magnetic photocatalysts towards the degradation of organic pollutants: A review. *Nanotechnology* **2021**, *33*, 072004. [CrossRef] [PubMed]
- 174. Xiong, C.; Ren, Q.; Liu, X.; Jin, Z.; Ding, Y.; Zhu, H.; Li, J.; Chen, R. Fenton activity on RhB degradation of magnetic g-C<sub>3</sub>N<sub>4</sub>/diatomite/Fe<sub>3</sub>O<sub>4</sub> composites. *Appl. Surf. Sci.* **2021**, 543, 148844. [CrossRef]
- 175. Wang, S.; Long, J.; Jiang, T.; Shao, L.; Li, D.; Xie, X.; Xu, F. Magnetic Fe<sub>3</sub>O<sub>4</sub>/CeO<sub>2</sub>/g-C<sub>3</sub>N<sub>4</sub> composites with a visible-light response as a high efficiency Fenton photocatalyst to synergistically degrade tetracycline. *Sep. Purif. Technol.* **2021**, 278, 119609. [CrossRef]

**Disclaimer/Publisher's Note:** The statements, opinions and data contained in all publications are solely those of the individual author(s) and contributor(s) and not of MDPI and/or the editor(s). MDPI and/or the editor(s) disclaim responsibility for any injury to people or property resulting from any ideas, methods, instructions or products referred to in the content.