



Advances in the Synthesis of Ferrierite Zeolite

Hao Xu¹, Jie Zhu², Longfeng Zhu^{2,*}, Enmu Zhou¹ and Chao Shen^{1,*}

- ¹ College of Biology and Environmental Engineering, Zhejiang Shuren University, Hangzhou 310015, China; xuhao@zju.edu.cn (H.X.); geormochou@outlook.com (E.Z.)
- ² College of Biological, Chemical Science and Engineering, Jiaxing University, Jiaxing 314001, China; zhuyaojie1113@163.com
- * Correspondence: zhulf1988@mail.zjxu.edu.cn (L.Z.); shenchaozju@zjsru.edu.cn (C.S.); Tel.: +86-573-8364-0131 (L.Z.); +86-571-8829-7172 (C.S.)

Academic Editor: Hyuma Masu

Received: 20 July 2020; Accepted: 13 August 2020; Published: 14 August 2020



Abstract: As one of the most important porous materials, zeolites with intricate micropores have been widely employed as catalysts for decades due to their large pore volume, high surface area, and good thermal and hydrothermal stabilities. Among them, ferrierite (FER) zeolite with a two-dimensional micropore structure is an excellent heterogeneous catalyst for isomerization, carbonylation, cracking, and so on. In the past years, considering the important industrial application of FER zeolite, great efforts have been made to improve the synthesis of FER zeolite and thus decrease the synthesis cost and enhance catalytic performance. In this review, we briefly summarize the advances in the synthesis of FER zeolite including the development of synthesis routes, the use of organic templates, organotemplate-free synthesis, the strategies of morphology control, and the creation of intra-crystalline mesopores. Furthermore, the synthesis of hetero-atomic FER zeolites such as Fe-FER and Ti-FER has been discussed.

Keywords: ferrierite zeolite; synthesis route; organic template; organotemplate-free synthesis; morphology control; mesopore; heteroatom

1. Introduction

Zeolites are crystalline microporous materials which have been widely applied on an industrial scale in heterogeneous catalysis, adsorption, separation and ion exchange in the past decades [1–5]. Among them, Ferrierite (FER) zeolite is one of the industrialized types, which has excellent catalytic properties in skeletal isomerization of n-alkene, methanol to olefin, N₂O decomposition, CO₂ hydrogenation, dehydration of methanol or ethanol, dimethyl ether carbonylation, and so on [6–16].

FER is a medium-pore-size zeolite containing two perpendicular intersecting channels. One is 8-membered ring (MR) channel (3.4×5.4 Å) along the [010] direction, and the other one is the 10 MR channel (4.3×5.5 Å) along the [001] direction [17–19]. Since the first synthetic preparation of FER zeolites in the 1960s, many efforts have been made in the synthesis and modification of FER zeolites in the past decades considering the important industrial application of FER zeolite in skeletal isomerization of n-butene. Therefore, FER zeolites with different elementary composition, morphology, hierarchical structure, acid strength, and catalytic properties have been successfully prepared using different synthesis methods [12,19–25].

In this review, we briefly summarize the synthesis advances of FER zeolite including the development of synthesis routes, the use of organic templates, organotemplate-free synthesis, the strategies of morphology control, the creation of intra-crystalline mesopores and the isomorphous substitution of skeleton Si and Al atoms with heteroatoms.

2. The Routes for the Synthesis of Aluminosilicate FER Zeolite

Up to now, many routes for synthesizing aluminosilicate FER zeolite (namely ZSM-35) have been developed, including hydrothermal synthesis, solvothermal synthesis, vapor phase transport (VPT) synthesis, transformation synthesis, solid-state synthesis, microwave-assisted synthesis and topotactic condensation of a layered precursor [12,25–31]. The distinct features of each synthesis routes have been listed in Table 1.

Entry	Synthesis Routes	Features	Ref.
1	Hydrothermal synthesis	water as a solvent	[20,32–35]
2	Solvothermal synthesis	organic molecules as the solvents	[22,27]
3	Vapor-phase transport (VPT)	vapor containing a small amount of OSDA and water in the dry aluminosilicate gel	[28,36]
4	Transformation synthesis	recrystallization of zeolites with different topologies	[29,37]
5	Solid-transformation synthesis	low water content and relatively high OSDA content	[30]
6	Microwave-assisted synthesis	rapid synthesis with microwave as the energy source	[31]
7	Topotactic conversion	condensation of layered precursors	[38-41]

Table 1. Distinguishable features of synthesis routes for the preparation of aluminosilicate ferrierite(FER) zeolite.

As with many other important zeolites, the earliest and most common synthesis route for aluminosilicate FER zeolites is hydrothermal synthesis, which is performed at very high temperature (above 300 °C) in the presence of Na⁺-Ca²⁺, Ca²⁺-Sr²⁺-Na⁺ or Na⁺-tetramethylammonium (TMA) composite [25,32]. Then, with the employment of new organic templates such as cetyltrimethylammonium, diethanolamine, pyrrolidine (THP) or ethylenediamine (EDA), the synthesis temperature could be reduced to around 150 °C [20,33–35]. Obviously, the synthesis process at a relatively low temperature condition effectively reduces the energy consumption and also improves the production safety.

Instead of the conventional water solvent used in the hydrothermal synthesis process, organic solvents could also be employed in the synthesis of zeolites, which is known as solvothermal synthesis. In order to grow large aluminosilicate FER zeolite single crystals, Kuperman et al. replaced the H₂O solvent with non-aqueous solvent to control the solubility of the reagent gel particles. This so-called non-aqueous synthesis system included triethylamine (Et₃N) as solvent, HF as mineralizer and tetrapropylammonium bromide (TPABr) as an organic template. Giant single crystals of aluminosilicate FER zeolite with the size of around 700 μ m were successfully obtained [22]. Moreover, Pang et al. performed the synthesis of aluminosilicate FER zeolites in the alcoholic system in 1995. In ethanol solvent, aluminosilicate FER zeolites could be synthesized using a serious of amine including piperidine (Pi), dibutylamine (DBA), ethylenediamine (EDA) and cinchonine as the organic templates [27].

Later, Matsukata et al. reported a vapor-phase transport (VPT) synthesis route for the preparation of aluminosilicate FER zeolite. In this process, dry aluminosilicate gel was prepared by mixing aging, and drying silica and alumina source. Then, the vapor containing EDA, Et_3N and H_2O was supplied to the dry-gel at 180 °C for several days (Figure 1). The roles of water and amines in this synthesis system were investigated in detail, giving the result that EDA acted as OSDA while Et_3N and H_2O promoted crystallization. As a result, the dry-gel could be fully converted into zeolite and thus enhanced both the solid yield and the Si/Al ratio (14.5–15.5) of the product [28]. Long et al. reported a novel VPT synthesis of high-silica FER zeolite (Si/Al = 9.8). In this report, they used the mixture of tetrahydrofuran (THF)

and water as a vapor phase for the first time. THF in the vapor phase played the template role, while FER zeolite seeds in the dry-gel and H_2O in the vapor phase promoted the crystallization [36].

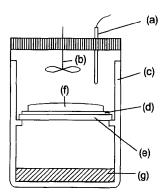


Figure 1. Schematic diagram of special autoclave for the vapor-phase transport synthesis: (a) thermocouple, (b) agitator, (c) Teflon vessel, (d) support, (e) perforated plate, (f) amorphous gel and (g) liquid phase. Reprinted with permission from ref. [28]. Copyright 1996, Elsevier.

Transformation synthesis, which is another synthesis route for synthesizing aluminosilicate FER zeolite, was performed in 1998 by Beyer et al. In this work, high-silica FER zeolite (Si/Al = 15–18) could be synthesized by recrystallization of magadiite in the dry state (H₂O/SiO₂ = 8.7 in the starting mixture) and aqueous suspension (H₂O/SiO₂ = 40 in the starting mixture) with the piperidine as an organic template. It is worth noting that the crystallization time of aluminosilicate FER zeolite in dry state system was much shorter than that in aqueous suspension. Moreover, the crystal morphology of the two products was different. However, the reasons for the above phenomena were not clarified [29].

From the viewpoint of green chemistry, the use of a solvent in the above synthesis of aluminosilicate FER zeolites would produce a large amount of polluted water, which is not a sustainable manner [42–45]. Encouragingly, the solvent content in the crystallization of aluminosilicate FER zeolites was significantly reduced using VPT route and transformation synthesis route [28,29,36]. However, in the VPT synthesis route, the preparation of dry-gel still needs a large amount of water as a solvent [28,36]. It is worth noting that the H₂O/SiO₂ in the above-mentioned dry state transformation synthesis system is still not low enough (8.7) [29]. In 2000, Beyer et al. reported a novel synthesis route for high-silica FER zeolite (Si/Al = 12–35) by solid-state recrystallization of aluminum-containing kanemite varieties using piperidine as an organic template. This work was progressive that water solvent was not necessary in the crystallization of FER zeolite. However, similar to the VPT route, the preparation of kanemite could not avoid the use of a large amount of water solvent [37]. Moreover, Dou et al. reported a solid-transformation synthesis route of aluminosilicate FER zeolite using conventional silica and aluminum source (fumed silica and aluminum sulfate). In this synthesis route, although the H₂O/SiO₂ ratio was successfully reduced to 2.6, the amount of ethylene diamine (EDA) as an organic template added in the synthesis system was relatively high (EDA/SiO₂ = 0.95) [30].

In addition, since the first successful application of microwave-assisted synthesis of ZSM-5 zeolite reported by Mobil researchers in 1988, this synthesis method has attracted a lot of attention because of its unique advantages such as fast crystallization, high efficiency, and simple preparation [46–49]. Recently, Xu et al. reported a rapid synthesis of aluminosilicate FER zeolites through microwave-assisted route. Comparing to the conventional crystallization time (several days), the crystallization rate was greatly enhanced in this preparation and the aluminosilicate FER zeolite could be obtained within only 2–3 h in the absence of OSDA [31].

Furthermore, considering the bottom-up synthesis concept, FER zeolite could also be obtained by topotactic conversion from its layered precursors. The first layered precursor named as PREFER was synthesized by Marler et al. in fluoride media with the use of a bulky template, 4-amino-2,2,6,6-tetramethylpiperidine. After calcination at around 500 °C, the PREFER layers would link together through condensation reactions and thus transform to 3-dimentional (3D) FER topology [38]. Since then, many other layered precursors of FER zeolite, such as PLS-3 and ICP-2 were gradually obtained by the different synthesis routes [39–41].

3. Synthesis of Aluminosilicate FER Zeolite with the Use of the Different Organic Templates

In the zeolite synthesis, the application of organic templates has many advantages such as reducing the crystallization temperature and time, increasing the Si/Al ratio of the products, adjusting the properties of the products and so on. So far, a variety of organic templates, including alkylamines, cyclic amines, and alcohols have been reported to be used in the synthesis of aluminosilicate FER zeolites [6,18,20,26,27,29,32,36,37,50–69]. The detailed information of organic templates for synthesizing FER zeolite is shown in Table 2.

Entry	Organic Templates	Structures	Synthesis Method ¹	Ref
1	tetramethylammonium (TMA)	CH3 CH3CH3 I CH3	HT	[32]
2	ethylenediamine (EDA)	NH ₂ NH ₂	HT, VPT, SS	[30,34,50]
3	pyrrolidine (THP)	NH	HT	[35,50–53]
4	dibutylamine (DBA)	NH	ST	[27]
5	n-butylamine (n-BA)	NH ₂	HT	[54]
6	1,8-diaminooctane (DAO)	NH2 NH2	HT	[55]
7	isopropylamine (IPA)	NH ₂	HT	[56]
8	pyridine (Py)		HT	[57,58]
9	piperidine (Pi)	NH	HT, SS,	[6,29,37,59]
10	tetrahydrofuran (THF)	0	HT, VPT	[26,36,60]
11	N, N-diethyl-cis-2,6-dimethyl piperidinium (DMPi)		HT	[18,61]
12	1,3-dimethyimidazolium (DMI)	CH3 N CH3 CH3	SS	[62,63]
13	ethylene glycol (EG)	он	HT	[64,65]
14	benzylmethylpyrrolidinium (BMP)	CH3	HT (combined with TMA)	[66]
15	hexamethyleneimine (HMI)	NH	HT (combined with TMA)	[68]
16	1,4-diazabicyclo [2.2.2] octane (DAB)	$\langle \rangle$	HT (combined with TMA)	[68]
17	1,6-bis (N-methylpyrrolidinium)hexane (MPH)		HT (combined with TMA)	[69]

Table 2. Overview of the reported organic templates, their molecular structures and the corresponding synthesis methods.

¹ HT: hydrothermal synthesis, SS: solid-state synthesis, VPT: vapor-phase transport synthesis, ST: solvothermal synthesis.

Since the 1970s, tetramethylammonium (TMA), ethylenediamine (EDA), and pyrrolidine (THP) were the earliest organic templates used in the synthesis of aluminosilicate FER zeolite [20,32]. For instance, Mobil researchers reported the hydrothermal synthesis of aluminosilicate FER zeolite with the use of EDA or THP [20].

Except for the TMA and EDA as the organic templates for synthesizing FER zeolites, some other alkylamines could also be used as the organic templates in the preparation of aluminosilicate FER zeolites. Examples include the solvothermal synthesis using dibutylamine (DBA) [27], the hydrothermal synthesis with the use of *n*-butylamine (*n*-BA) [54], 1,8-diaminooctane (DAO) [55], and isopropylamine (IPA) [56].

Other than the THP as an organic template for synthesizing FER zeolites, some other cyclic molecules, which have the similar molecular structure to THP, such as pyridine (Py) [57,58], piperidine (Pi) [6,29,37], tetrahydrofuran (THF) [26,36,60], N,N-diethyl-cis-2,6-dimethyl piperidinium (DMPi) [18,61] and 1,3-dimethyimidazolium (DMI) [62,63] could also be used as the organic templates in the synthesis of aluminosilicate FER zeolites. For example, in 1989, Smith et al. reported the hydrothermal synthesis of aluminosilicate FER zeolite with the range of Si/Al ratios at 15.1–19.3 using Py as an organic template [57]. Later, in 1999, Martínez et al. successfully synthesized high silica FER zeolite (Si/Al = 59) with the use of Py as an organic template under rotation condition. The obtained high silica FER zeolite exhibited high selectivity as well as high stability during the skeletal isomerization reaction of *n*-butenes [58]. Moreover, in 1997, a mixture of MOR and FER zeolites were synthesized with the use of Pi as an organic template for the first time [59]. Later, Beyer et al. obtained a pure phase of aluminosilicate FER zeolite by solid-state recrystallization of magadiite or kanemite using Pi as an organic template [29,37]. Recently, a pure phase of aluminosilicate FER zeolite with high crystallinity could be directly synthesized with the use of Pi as an organic template by carefully adjusting the ratio of the starting gel. The obtained product exhibited good catalytic performance in the skeletal isomerization reaction of 1-butene [6]. Meanwhile, Long's group reported the successful synthesis of FER zeolite with the use of THF as an organic template under the hydrothermal and VPT condition [36]. More recently, we proved that the DMPi molecules could also be used as an organic template for the synthesis of aluminosilicate FER zeolite and thus obtained the nanosheet-like FER zeolite with the thickness at 6–8 nm [61].

Moreover, aluminosilicate FER zeolites could be successfully synthesized using the alcohol molecules as the organic templates as well. For examples, Candamano et al. reported the hydrothermal synthesis of (Fe, Al) FER zeolite with the use of ethylene glycol (EG) [64]. Meng et al. performed the hydrothermal synthesis of aluminosilicate FER zeolite in the presence of a large amount of EG (EG/SiO₂ = 7) [65].

In general, it is well-known that the use of different organic templates would affect the properties of the obtained zeolites including Al distribution, acidic strength, morphology and so on, and thus further influence its catalytic performance. In this case, the use of cooperative structure-directing agents (co-SDAs) would attract much attention because the different combinations of the organic templates used in the synthesis could influence the zeolite properties [22,66,70–74]. For example, Perez-Pariente et al. designed a novel synthesis strategy in fluoride medium based on the combination of the small molecules (TMA) with the bulkier molecules (benzylmethylpyrrolidinium, BMP) as the organic templates. Molecular mechanics calculations revealed that TMA molecules sat in the FER cages, while BMP molecules positioned in the 10-MR channels (Figure 2). Following this synthesis strategy, aluminosilicate FER zeolites with the Si/Al ratio in the range of 10–16 were successfully prepared, although the crystallization time was relatively long (at least 10 days) [66]. In 2011, Komarneni et al. prepared the large single crystals of aluminosilicate FER zeolite using the mixed organic molecules (triethylamine (Et₃N), TPABr, Py, and propylamine (PA)), while the structure-directing effect of these organic molecules was not mentioned [67]. Meanwhile, Davis et al. reported the synthesis of aluminosilicate FER zeolites using a combination of organic templates including TMA and one of the cyclic amines (THP, hexamethyleneimine (HMI), and 1,4-diazabicyclo [2.2.2] octane (DAB)). In this synthesis process, the structure-function relations between the organic template molecules and aluminum distribution within the FER products were carefully studied, giving a result that the location of acidic sites could be adjusted by the use of different organic templates [68]. Later, Wang et al. also used a combination of TMA and a cyclic amine (Pi) as the cooperative organic templates, resulting in the hierarchical aluminosilicate FER zeolite aggregated by nanosheets morphology [75]. Almeida et al. combined a bulky dicationic ion, 1,6-bis(*N*-methylpyrrolidinium) hexane (MPH), and a smaller species, TMA as co-SDAs to control the Al distribution in the synthesis of aluminosilicate FER zeolites [69]. Recently, Rima et al. studied the synthesis of FER zeolites through the combined use of TMA and THP as co-SDAs. The result showed that THP plays an important role in the initial nucleation while TMA⁺ provided both space-filling and basicity capacities in the synthesis of aluminosilicate FER zeolite [71].

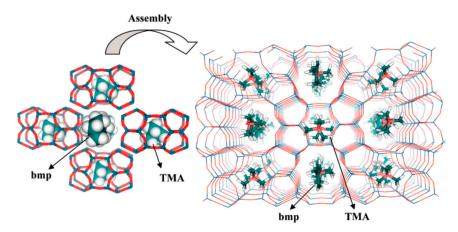


Figure 2. Schematic representation of the self-assembly of tetramethylammonium (TMA)-filled cavities around benzylmethylpyrrolidinium (BMP) molecules to give the final FER structure. Reprinted with permission from ref. [66]. Copyright 2007, American Chemical Society.

4. Organotemplate-Free Synthesis of Aluminosilicate FER Zeolite

Even though the aforementioned works are inspiring, considering the industrial production cost and environmental protection, there is no doubt that the idea of complete avoidance of organic templates in the synthesis is particularly attractive [43,76–79].

The first example for the organic template-free synthesis of aluminosilicate FER zeolite was achieved by Weitkamp et al. with the addition of FER zeolite seeds. The obtained products possessed good crystallinity, typical blocky morphology and a large number of accessible acid sites. However, the range of Si/Al ratio of the products was narrow (6.6–7.8) [80]. Later, Okubo et al. further optimized the synthesis condition of aluminosilicate FER zeolite without the use of organic template or zeolite seeds. In addition, the cooperative effect of sodium and potassium ions was studied in detail. However, the Si/Al ratio of the obtained products was not mentioned in the article. Considering the Si/Al ratio in the starting gel no more than 10, it is reasonable to assume that the Si/Al ratio of the products would not be higher than 10 [81]. Okubo et al. also mentioned the synthesis of aluminosilicate FER zeolite using itself as seeds without the help of an organic template. In this report, the FER product showed a relatively low Si/Al ratio (7.6) and solid yield (22%) [82].

Despite the great progress for the organic template-free synthesis of aluminosilicate FER zeolite, the obtained product is always Al-rich (Si/Al ratio no more than 10). Normally, high-silica aluminosilicate FER zeolites could be achieved with the assistance of organic templates [83–86]. In recent years, it was found that aluminosilicate FER zeolites with relatively high Si/Al ratio could be synthesized by adding zeolite seeds with different topologies from FER, which is regarded as a breakthrough for the synthesis of high silica FER zeolite [21,87]. For examples, Xiao et al. reported the first successful synthesis of high-silica aluminosilicate FER zeolite (Si/Al ratio as high as 14.5, designated as ZJM-2) by inducing CDO-structure zeolite building units in the synthesis system in

the absence of any organic template. It is well-known that FER and CDO zeolites have the same building units, and UV-Raman spectra demonstrated the possibility that CDO crystals dissolved into smaller building units under hydrothermal treatment. Therefore, by carefully adjusting the chemical composition in the starting gel and crystallization conditions, aluminosilicate FER zeolite with high silica feature was successfully obtained [21]. Later, Liu et al. reported the organotemplate-free and seed-assisted synthesis of high silica aluminosilicate FER (Si/Al = 14.5) with MCM-49 seeds without the common composite building units with FER structure. Furthermore, the solid yield in this synthesis is relatively high (65–85%). The product exhibits good catalytic performance in DME carbonylation to MA reaction. In addition, a possible growth mechanism is proposed based on the hyperpolarized ¹²⁹Xe Nuclear Magnetic Resonance (NMR) technique (as shown in Figure 3). In this hypothesis, MCM-49 was first dissolved into small fragments in the alkaline gel, then FER framework started to form over MCM-49 through intergrowth connection on the active growth surface (possibly similar 5MR between the two zeolites). This work suggested a new seed-assisted synthesis strategy using the similarity between the seeds and target zeolite [87].

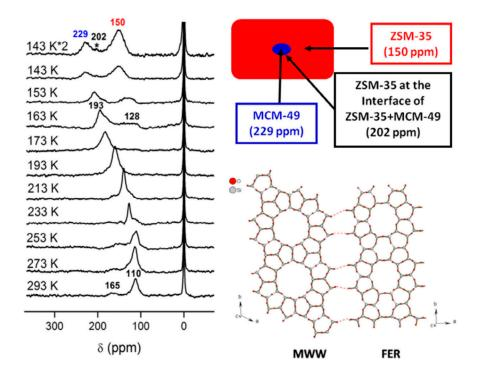


Figure 3. Temperature-dependent hyperpolarized ¹²⁹Xe Nuclear Magnetic Resonance (NMR) spectra of Xe adsorbed in the obtained FER zeolite sample and the possible linkage between the structures of MCM-49 and FER. Reprinted with permission from ref. [87]. Copyright 2014, Elsevier.

5. Morphology Control Strategies of Aluminosilicate FER Zeolite

As mentioned above, aluminosilicate FER zeolite shows excellent catalytic performances in many reactions because of the abundant acidic sites within its uniform micropores. However, the relatively small (below 1 nm) and sole micropores in aluminosilicate FER zeolite often cause diffusion limitations and thus strongly influence the mass transfer in catalysis. Therefore, the synthesis of aluminosilicate FER zeolite nanocrystals is one of the numerous efforts that have been made to overcome the above drawbacks. The access of smaller crystals not only shortens the diffusion paths for reagent and product molecules, but also enlarges the external surface area and thus provides more accessible acidic sites [73,88–90].

The most common strategy for preparing zeolite nanocrystals is introducing organic surfactants [91,92]. In order to synthesize aluminosilicate FER nanocrystals, Corma et al. used

Pi and a modified surfactant (cetylmethylpiperidinium bromide) as the organic templates. The long carbon chain in the surfactant limited the crystal growth of FER zeolites along three dimensions, and thus produced the aluminosilicate FER nanocrystals with sizes in the range of 10–20 nm (Figure 4A). Because of the reduction of crystal size along the [001] direction, the access to Brønsted acid sites increased, which enhanced its catalytic activity as well as lifetime in oligomerization of 1-pentene to liquid fuels reaction (Figure 4B) [7]. Very similarly, Xu et al. reported a successful size control strategy of aluminosilicate FER zeolite by adding cetyltrimethyl ammonium bromide (CTAB) into the synthesis system containing Pi as the organic template. In their report, the crystal size could be adjusted from 100 nm to 2 μ m [17]. Later, Hensen et al. reported the transformation synthesis of hierarchically porous aluminosilicate FER zeolite consisted of the agglomerated sheets (~9–15 nm thickness) by using the *N*-methylpyrrolidine and C₁₆H₃₃-[1,2-dimethyl-3-imidazolium] bromide as the organic templates [12]. Moreover, Limtrakul et al. reported the synthesis of hierarchical aluminosilicate FER nanosheet assemblies with a ball-shaped morphology using the THP and 3-(trimethoxysilyl) propyl octadecyl dimethyl ammonium chloride (TPOAC) as the organic templates [93].

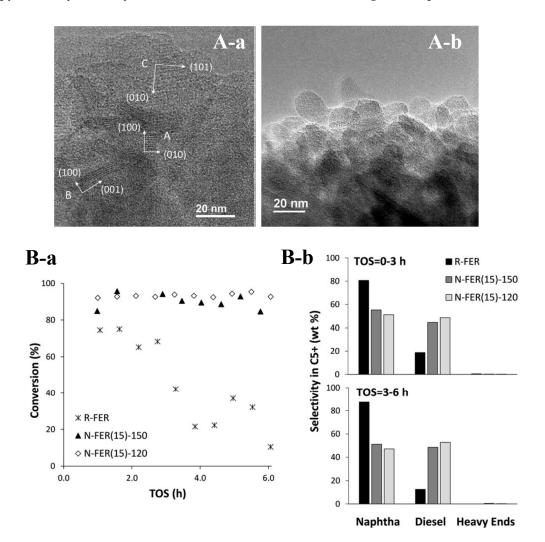


Figure 4. (A) TEM images of aluminosilicate FER zeolite nanocrystals synthesized with Si/Al molar ratios of 15 at (a) 150 °C and (b) 120 °C, respectively. (B) Catalytic performance including (a) 1-pentene conversion versus time on stream (TOS) and (b) selectivity within the C_{5+} liquid fraction in oligomerization of 1-pentene to liquid fuels reactions over aluminosilicate FER zeolite: R-FER (reference FER zeolite synthesized using Pi as a single OSDA), N-FER(15)-150 and N-FER(15)-120 (FER zeolite nanocrystals synthesized with Si/Al molar ratios of 15 at 150 °C and 120 °C). Reprinted with permission from ref. [7]. Copyright 2018, Wiley.

Notably, the use of surfactants in the synthesis is costly and would cause inconvenience in the product washing process. Thus, it is highly desirable to design a simple and inexpensive synthesis strategy for the nanosized aluminosilicate FER zeolite using the sole and low-cost small OSDAs. Hong et al. reported a synthesis method for aluminosilicate FER nanoneedles with the use of choline as a sole organic template. However, the morphology control mechanism of this synthesis was not mentioned [94]. Recently, we designed a sole small organic ammonium molecule (N,N-diethyl-cis-2,6-dimethyl piperidinium, DMPi) as both structure-directing agent and crystal growth inhibitor (Figure 5a,b). A theoretical calculation showed that when the concentration of DMPi is relatively high, the DMPi molecules would gather on the {100} surface to reduce the adsorption energy, and thus inhibit the growth of FER framework along the [100] direction. With the employment of DMPi, aluminosilicate FER nanosheets with uniform thickness (6–8 nm) could be successfully synthesized (Figure 5c–h). Furthermore, the thickness of the aluminosilicate FER nanosheets could be easily controlled from 6 to 200 nm by just adjusting the DMP concentration in the starting gel. Very importantly, the above-mentioned aluminosilicate FER nanosheets were proven to have the excellent catalytic performance in skeletal isomerization of *n*-butene to isobutene, which might be potentially important for industrial application of this ultrathin nanosheet FER zeolite as a catalyst candidate in the near future [18,61].

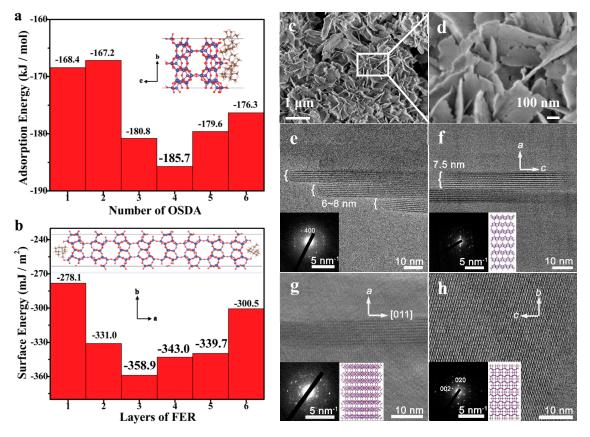


Figure 5. (**a**) Dependence of adsorption energy on FER {100} surfaces on the number of DMPi molecules and its schematic diagram, (**b**) dependence of surface energy on FER {100} on the number of layers of the FER structure and its schematic diagram, (**c**,**d**) SEM images, (**e**–**h**) TEM images of the nanosheets of aluminosilicate FER zeolites and corresponding projections of the FER framework along (**f**) [010], (**g**) [0–11] and (**h**) [100], respectively. Reprinted with permission from ref. [61]. Copyright 2019, The Royal Society of Chemistry.

Another morphology control strategy of aluminosilicate FER zeolite without the help of organic template was presented by Xu et al. using microwave-assisted synthesis process. In this report,

the crystal size of aluminosilicate FER zeolites could be controlled in the range of $0.4-3.0 \mu m$ by just adjusting the particle size of the seeds ($0.1-1.3 \mu m$). At the same time, the morphology of the products was similar to that of the seed zeolites [31]. This synthesis strategy is very efficient and environmentally friendly. However, high pressure would be produced in the closed vessels under hydrothermal and microwave-assisted condition, which should be especially careful.

On the other hand, large crystals of zeolites also attract a lot of interest because of their unique applications in refining structures and elucidating the intrinsic adsorption and diffusion properties. For instance, Weitkamp et al. reported the solvothermal synthesis of large-crystal all-silica, aluminosilicate, and borosilicate FER zeolites (100–600 μ m) in fluoride medium using Py as the solvent. The morphology and crystal size of FER zeolites were monitored by the use of the different alkylamines as the organic templates and chemical composition of the starting gels [95]. Komarneni et al. reported the synthesis of aluminosilicate FER large single crystals by hydrothermal method using the mixed organic structure-directing agents (Et₃N, THP, PA and TPABr). Notably, the average size of the FER zeolite single crystals would reach to 280 μ m, which was very suitable for crystallographic research. However, in this synthesis, ZSM-5 phase could always be found together with FER zeolite, which deserves further investigation [67].

6. Creation of Intracrystalline Mesopores in Aluminosilicate FER Zeolite

Another strategy to overcome the diffusion limitation problem of zeolite catalysts is to create intracrystalline mesopores. The introduction of mesopores (2–50 nm) is beneficial to the mass transfer and thus improves the ability of catalytic conversion of bulky molecules [96–98].

Creation of the disordered mesopores in zeolite crystals by post-treatments such as steaming and chemical etching has been reported for a long time [99,100]. As for aluminosilicate FER zeolites, Valtchev et al. mixed aluminosilicate FER crystals with HF-NH₄F solutions at the different HF concentration, which led to the formation of mesopores and macropores. After such treatment, the obtained hierarchical aluminosilicate FER zeolite had similar chemical composition and acid properties to its original one [50]. Recently, Catizzone et al. reported the post-synthesis of hierarchical aluminosilicate FER zeolite by sequential treatments with NaAlO₂, HCl, and NaOH solutions. The obtained materials exhibit high mesoporous volume, and no significant change on acidity. More importantly, the hierarchical aluminosilicate FER zeolite displayed superiority on methanol conversion in methanol dehydration to dimethyl ether reaction, despite of the formation of by-products at high temperatures [101].

In addition, it is widely accepted that organic surfactants could also be used to create intracrystalline mesopores in zeolites. Typically, Cheng et al. and Khitev et al. both reported the recrystallization of FER zeolite in alkaline solution in the presence of CATB (Figure 6). In these processes, parent aluminosilicate FER was partially dissolved in alkaline medium. Then, the FER fragments reassembled and thus the CTAB molecules insert between the layers. The mesopores could be successfully formed using this method [102,103].

Compared with the above-mentioned recrystallization process, direct synthesis of zeolites with intracrystalline mesopores is more convenient and cost-effective. To date, direct synthesis of mesoporous zeolites with many topologies such as EUO, BEA, AEI, and CHA were successfully achieved [97,104–106]. However, despite much progress in the synthesis of hierarchical aluminosilicate FER with intercrystal mesopores formed by crystal aggregation, there is no report for the direct synthesis of aluminosilicate FER zeolite with intracrystalline mesopores, which needs further investigation.




Figure 6. (**a1–c1**) low-magnification and (**a2–c2**) high-magnification TEM images of FER zeolite samples synthesized with CTAB in NaOH solution with different NaOH concentration of (**a**) 0.05, (**b**) 0.25, and (**c**) 0.5 mol/L at 130 °C for 72 h, respectively. Reprinted with permission from ref. [102]. Copyright 2018, Elsevier.

7. Synthesis of Heteroatomic FER Zeolite

In the catalytic application of zeolites, it is desirable to modify the acidity of the zeolite in order to enhance the performance of the zeolite catalysts. Isomorphous substitution of skeleton Si and Al atoms by other elements such as Ge, B, Ga, Fe, Ti and V is one of many good methods to achieve this goal. In that case, heteroatomic FER zeolites with the different elementary composition should be prepared [8,19,107–113]. The heteroatom contents of heteroatomic FER zeolites are listed in Table 3.

In the late 1980s, an aluminium-free FER zeolite was synthesized hydrothermally in the presence of EDA and boric acid by Gunawardane et al. [19]. The researchers refer to boric acid as a template, and claim the substitution of Si by B in T-positions might occur at that time, which is now widely recognized as a fact. Later, Ga^{3+} had been successfully incorporated in FER zeolite using the THP as an organic template, resulting in a gallosilicate with FER structure (Si, Ga)-FER [107]. After that, the first synthesis of Fe-FER was also hydrothermally synthesized with the use of THP [108]. Moreover, Kotasthane et al. prepared Fe-FER zeolites with the different Fe/Al ratios and Si/Al ratios. Very interestingly, the Fe-FER samples were found to be active in n-hexane oxidation reactions. Meanwhile, the impacts of synthesis routes and chemical composition of Fe-FER catalysts on the catalytic performance were briefly investigated [109]. Recently, because of the severe NO_x pollution, Fe-substituted zeolites were employed as the efficient catalysts in the direct N₂O decomposition reaction. Among all the Fe-substituted zeolites, Fe-FER was referred to as the best direct N₂O decomposition catalyst [8]. Furthermore, Stockenhuber et al. compared the activity and selectivity for partial oxidation of methane using N₂O as oxidant over Fe-ZSM-5, Fe-Beta, and Fe-FER catalysts with similar iron concentrations. The catalytic activity studies showed that Fe-FER was the most active catalyst based on methane and N₂O conversion (Figure 7) [110]. However, the concentration of framework Al atoms in the zeolite catalysts was different, which led to the different concentration of acid sites in the catalysts and thus influence the catalytic results.

Entry	Heteroatomic FER Zeolites	Si/Heteroatom Ratio	Ref.
1	B-FER	Not mentioned	[19]
2	Si, Ga-FER	Si/Ga = 6.6	[107]
		Si/Fe = 16	[8]
3	Fe-FER	Si/Fe = 11	[108]
U		Si/Fe = 15–100	[109]
		Si/Fe = 38	[110]
4	Ti-FER	Si/Ti = 83–182	[111]
1	II I EK	Not mentioned	[113]
5	V-FER	Si/V = 120, 180	[112]

 Table 3. Detailed information of heteroatomic FER zeolites.

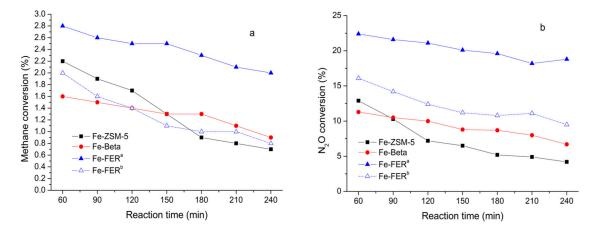


Figure 7. (a) Methane conversion and (b) N_2O conversion over the different catalysts at 350 °C (Fe-ZSM-5, Fe-Beta, Fe-FER^a, 200 mg of catalysts; Fe-FER^b, 100 mg of catalyst). Reprinted with permission from ref. [110]. Copyright 2019, American Chemical Society.

In 1998, Kotasthane et al. prepared a new family of titanium silicate FER (Ti-FER) zeolite using solvothermal synthesis method in the presence of silica-FER seeds [111]. Very similarly, the first successful synthesis of vanadium silicates with FER structure (V-FER) was obtained using a similar solvothermal synthesis route. Electron Paramagnetic Resonance (EPR) spectroscopy confirmed that some of the V⁴⁺ was in distorted octahedral positions, while Ultraviolet and visible spectrophotometry (UV-vis) and NMR spectroscopy confirmed the presence of tetrahedral V⁵⁺ species in the frameworks. Moreover, the V-FER exhibited good catalytic properties in toluene oxidation reaction [112].

In addition, another novel synthesis of Ti-FER zeolite was performed by Corma et al. In this report, the titanium-containing laminar analogue TiPREFER was directly synthesized with the use of 4-amino-2,2,6,6-tetramethylpiperidine and HF. After calcination of TiPREFER, the Ti-FER was successfully obtained [113]. However, the obtained Ti-FER presented the low catalytic activity and epoxide selectivity in hex-1-ene epoxidation, which should be further investigated.

8. Summary and Future Prospects

In this review, the synthesis of FER zeolite with different methods is discussed in detail. The synthesis routes such as hydrothermal synthesis, solvothermal synthesis, vapor-phase transport, transformation synthesis, solid-transformation synthesis, microwave-assisted synthesis and topotactic conversion are summarized. In addition, the use of different organic templates including alkylamines, cyclic amines, alcohol molecules, and cooperative structure-directing agents are listed separately. Moreover, the development of environmentally friendly organotemplate-free synthesis routes is discussed. Furthermore, the comparisons of different morphology control strategies such as introducing organic surfactants, designing organic template molecules and adjusting the particle size of the zeolite seeds are made. The creation of intracrystalline mesopores through post-treatment or recrystallization with organic surfactant is introduced. Finally, the isomorphous substitution of skeleton atoms of FER zeolite with B, Ga, Fe, Ti, or V atoms is presented.

Despite that, much progress has been made in the synthesis and application of FER zeolites these years, more sustainable synthesis routes, such as the combined strategy of both organotemplate-free and solvent-free routes, and the combined strategy of microwave-assisted synthesis with solvent-free synthesis could be considered. Moreover, the sustainable and effective morphology control strategy and mesopore introduction strategy should be developed. More efforts for preparation of FER zeolite in both fundamental research and industrial production should be made in the future.

Author Contributions: Conceptualization, H.X. and L.Z.; investigation, J.Z. and E.Z.; writing—original draft preparation, H.X.; writing—review and editing, L.Z. and C.S. All authors have read and agreed to the published version of the manuscript.

Funding: This research was funded by Zhejiang Shuren University Basic Scientific Research Special Funds (2020XZ011), National Natural Science Foundation of China (21802053 and 21773094), and Talent Introduction Project of Zhejiang Shuren University (2019R022).

Conflicts of Interest: The authors declare no conflict of interest.

References

- Davis, M.E. Ordered Porous Materials for Emerging Applications. *Nature* 2002, 417, 813–821. [CrossRef] [PubMed]
- 2. Shi, J.; Wang, Y.; Yang, W.; Tang, Y.; Xie, Z. Recent Advances of Pore System Construction in Zeolite-Catalyzed Chemical Industry Processes. *Chem. Soc. Rev.* **2015**, *44*, 8877–8903. [CrossRef] [PubMed]
- 3. Moliner, M.; Martínez, C.; Corma, A. Synthesis Strategies for Preparing Useful Small Pore Zeolites and Zeotypes for Gas Separations and Catalysis. *Chem. Mater.* **2014**, *26*, 246–258. [CrossRef]
- 4. Xiao, F.-S.; Meng, X. (Eds.) Green chemistry and sustainable technology. In *Zeolites in Sustainable Chemistry: Synthesis, Characterization and Catalytic Applications;* Springer: Berlin/Heidelberg, Germany, 2016.
- 5. Davis, M.E.; Lobo, R.F. Zeolite and Molecular Sieve Synthesis. Chem. Mater. 1992, 4, 756–768. [CrossRef]
- Chu, W.; Chen, F.; Guo, C.; Li, X.; Zhu, X.; Gao, Y.; Xie, S.; Liu, S.; Jiang, N.; Xu, L. Synthesis of FER Zeolite with Piperidine as Structure-Directing Agent and Its Catalytic Application. *Chin. J. Catal.* 2017, *38*, 1880–1887. [CrossRef]
- Margarit, V.J.; Díaz-Rey, M.R.; Navarro, M.T.; Martínez, C.; Corma, A. Direct Synthesis of Nano-Ferrierite along the 10-Ring-Channel Direction Boosts Their Catalytic Behavior. *Angew. Chem.* 2018, 130, 3517–3521. [CrossRef]
- Lim, J.B.; Cha, S.H.; Hong, S.B. Direct N₂O Decomposition over Iron-Substituted Small-Pore Zeolites with Different Pore Topologies. *Appl. Catal. B Environ.* 2019, 243, 750–759. [CrossRef]
- 9. Roth, W.J.; Nachtigall, P.; Morris, R.E.; Čejka, J. Two-Dimensional Zeolites: Current Status and Perspectives. *Chem. Rev.* **2014**, *114*, 4807–4837. [CrossRef]
- Sulikowski, B.; Janas, J.; Haber, J.; Kubacka, A.; Wloch, E.; Olejniczak, Z. The Synergetic Effect of Cobalt and Indium in Ferrierite Catalysts for Selective Catalytic Reduction of Nitric Oxide with Methane. *Chem. Commun.* 1998, 2755–2756. [CrossRef]

- 11. Park, S.Y.; Shin, C.-H.; Bae, J.W. Selective Carbonylation of Dimethyl Ether to Methyl Acetate on Ferrierite. *Catal. Commun.* **2016**, *75*, 28–31. [CrossRef]
- Bolshakov, A.; van de Poll, R.; van Bergen-Brenkman, T.; Wiedemann, S.C.C.; Kosinov, N.; Hensen, E.J.M. Hierarchically Porous FER Zeolite Obtained via FAU Transformation for Fatty Acid Isomerization. *Appl. Catal. B Environ.* 2020, 263, 118356. [CrossRef]
- 13. Park, S.J.; Jang, H.-G.; Lee, K.-Y.; Cho, S.J. Improved Methanol-to-Olefin Reaction Selectivity and Catalyst Life by CeO₂ Coating of Ferrierite Zeolite. *Microporous Mesoporous. Mater.* **2018**, 256, 155–164. [CrossRef]
- 14. Arora, S.S.; Shi, Z.; Bhan, A. Mechanistic Basis for Effects of High-Pressure H₂ Cofeeds on Methanol-to-Hydrocarbons Catalysis over Zeolites. *ACS Catal.* **2019**, *9*, 6407–6414. [CrossRef]
- Frusteri, F.; Migliori, M.; Cannilla, C.; Frusteri, L.; Catizzone, E.; Aloise, A.; Giordano, G.; Bonura, G. Direct CO₂-to-DME Hydrogenation Reaction: New Evidences of a Superior Behaviour of FER-Based Hybrid Systems to Obtain High DME Yield. *J. CO₂ Util.* 2017, *18*, 353–361. [CrossRef]
- Catizzone, E.; Daele, S.V.; Bianco, M.; Di Michele, A.; Aloise, A.; Migliori, M.; Valtchev, V.; Giordano, G. Catalytic Application of Ferrierite Nanocrystals in Vapour-Phase Dehydration of Methanol to Dimethyl Ether. *Appl. Catal. B Environ.* 2019, 243, 273–282. [CrossRef]
- 17. Wang, Y.; Gao, Y.; Chu, W.; Zhao, D.; Chen, F.; Zhu, X.; Li, X.; Liu, S.; Xie, S.; Xu, L. Synthesis and Catalytic Application of FER Zeolites with Controllable Size. *J. Mater. Chem. A* **2019**, *7*, 7573–7580. [CrossRef]
- Xu, H.; Yu, Y.; Zhu, L.; Bian, C.; Zhai, H.; Tong, J.; Wu, H.; Shen, C. Preparation of Aluminosilicate Ferrierite Zeolite Nanosheets with Controllable Thickness in the Presence of a Sole Organic Structure Directing Agent. *Molecules* 2020, 25, 771. [CrossRef]
- 19. Gies, H.; Gunawardane, R.P. One-Step Synthesis, Properties and Crystal Structure of Aluminium-Free Ferrierite. *Zeolites* **1987**, *7*, 442–445. [CrossRef]
- 20. Plank, C.J.; Rosinski, E.J. Crystalline Zeolite and Method of Preparing Same. U.S. Patent 4016245, 5 April 1977.
- Zhang, H.; Guo, Q.; Ren, L.; Yang, C.; Zhu, L.; Meng, X.; Li, C.; Xiao, F.-S. Organotemplate-Free Synthesis of High-Silica Ferrierite Zeolite Induced by CDO-Structure Zeolite Building Units. *J. Mater. Chem.* 2011, 21, 9494. [CrossRef]
- 22. Kuperman, A. Non-Aqueous Synthesis of Giant Crystals of Zeolites and Molecular Sieves. *Nature* **1993**, *365*, 239–242. [CrossRef]
- 23. He, M.; Zhang, J.; Liu, R.; Sun, X.; Chen, B. The Distribution and Strength of Brönsted Acid Sites on the Multi-Aluminum Model of FER Zeolite: A Theoretical Study. *Catalysts* **2017**, *7*, 11. [CrossRef]
- 24. Liu, B.; García-Pérez, E.; Dubbeldam, D.; Smit, B.; Calero, S. Understanding Aluminum Location and Non-Framework Ions Effects on Alkane Adsorption in Aluminosilicates: A Molecular Simulation Study. *J. Phys. Chem. C* 2007, *111*, 10419–10426. [CrossRef]
- 25. Hawkins, D.B. Zeolite Studies, I. Synthesis of Some Alkaline Earth Zeolites. *Mater. Res. Bull.* **1967**, *2*, 951–958. [CrossRef]
- Guo, G.; Long, Y.; Sun, Y. Synthesis of FER Type Zeolite with Tetrahydrofuran as the Template. *Chem. Commun.* 2000, 1893–1894. [CrossRef]
- 27. Du, H.; Qiu, S.; Pang, W. Syntheses of Ferrierite and Mordenite Zeolites from Dried Gel in Alcoholic System. *Chem. Res. Chin. Univ.* **1995**, *11*, 364–366.
- 28. Matsukata, M.; Nishiyama, N.; Ueyama, K. Crystallization of FER and MFI Zeolites by a Vapor-Phase Transport Method. *Microporous Mater.* **1996**, *7*, 109–117. [CrossRef]
- Pál-Borbély, G.; Beyer, H.K.; Kiyozumi, Y.; Mizukami, F. Synthesis and Characterization of a Ferrierite Made by Recrystallization of an Aluminium-Containing Hydrated Magadiite. *Microporous Mesoporous Mater.* 1998, 22, 57–68. [CrossRef]
- 30. Pan, R.; Jia, M.; Li, Y.; Li, X.; Dou, T. In Situ Delamination of Ferrierite Zeolite and Its Performance in the Catalytic Cracking of C₄ Hydrocarbons. *Chin. J. Chem. Eng.* **2014**, *22*, 1237–1242. [CrossRef]
- Wei, P.; Zhu, X.; Wang, Y.; Chu, W.; Xie, S.; Yang, Z.; Liu, X.; Li, X.; Xu, L. Rapid Synthesis of Ferrierite Zeolite through Microwave Assisted Organic Template Free Route. *Microporous Mesoporous Mater.* 2019, 279, 220–227. [CrossRef]
- 32. Kibby, C. Composition and Catalytic Properties of Synthetic Ferrierite. J. Catal. 1974, 35, 256–272. [CrossRef]
- Borade, R.B.; Clearfield, A. Synthesis of ZSM-35 Using Trimethylcetylammonium Hydroxide as a Template. Zeolites 1994, 14, 458–461. [CrossRef]

- 34. Forbes, N.R.; Rees, L.V.C. The Synthesis of Ferrierite, ZSM-5, and Theta-1 in the Presence of Diethanolamine: Experimental. *Zeolites* **1995**, *15*, 444–451. [CrossRef]
- 35. Xu, W.-Q.; Yin, Y.-G.; Suib, S.L.; Edwards, J.C.; OYoung, C.-L. n-Butene Skeletal Isomerization to Isobutylene on Shape Selective Catalysts: Ferrierite/ZSM-35. *J. Phys. Chem.* **1995**, *99*, 9443–9451. [CrossRef]
- 36. Cheng, X.; Wang, J.; Guo, J.; Sun, J.; Long, Y. High-Silica Ferrierite Zeolite Self-Transformed from Aluminosilicate Gel. *ChemPhysChem* **2006**, *7*, 1198–1202. [CrossRef] [PubMed]
- 37. Pál-Borbély, G.; Szegedi, Á.; Beyer, H.K. Solid-State Recrystallization of Aluminum-Containing Kanemite Varieties to Ferrierite. *Microporous Mesoporous Mater.* **2000**, *35*–*36*, 573–584. [CrossRef]
- 38. Schreyeck, L.; Caullet, P.; Mougenel, J.C.; Guth, J.L.; Marler, B. PREFER: A New Layered (Alumino) Silicate Precursor of FER-Type Zeolite. *Microporous Mater.* **1996**, *6*, 259–271. [CrossRef]
- 39. Yang, B.; Jiang, J.; Xu, H.; Liu, Y.; Peng, H.; Wu, P. Selective Skeletal Isomerization of 1-Butene over FER-Type Zeolites Derived from PLS-3 Lamellar Precursors. *Appl. Catal. A Gen.* **2013**, 455, 107–113. [CrossRef]
- Gálvez, P.; Bernardo-Maestro, B.; Vos, E.; Díaz, I.; López-Arbeloa, F.; Pérez-Pariente, J.; Gómez-Hortigüela, L. ICP-2: A New Hybrid Organo-Inorganic Ferrierite Precursor with Expanded Layers Stabilized by π–π Stacking Interactions. J. Phys. Chem. C 2017, 121, 24114–24127. [CrossRef]
- Roth, W.J.; Gil, B.; Makowski, W.; Sławek, A.; Grzybek, J.; Kubu, M.; Čejka, J. Interconversion of the CDO Layered Precursor ZSM-55 between FER and CDO Frameworks by Controlled Deswelling and Reassembly. *Chem. Mater.* 2016, 28, 3616–3619. [CrossRef]
- 42. Meng, X.; Xiao, F.-S. Green Routes for Synthesis of Zeolites. Chem. Rev. 2014, 114, 1521–1543. [CrossRef]
- 43. Wu, Q.; Wang, X.; Qi, G.; Guo, Q.; Pan, S.; Meng, X.; Xu, J.; Deng, F.; Fan, F.; Feng, Z.; et al. Sustainable Synthesis of Zeolites without Addition of Both Organotemplates and Solvents. *J. Am. Chem. Soc.* **2014**, *136*, 4019–4025. [CrossRef] [PubMed]
- Meng, X.; Wu, Q.; Chen, F.; Xiao, F.-S. Solvent-Free Synthesis of Zeolite Catalysts. *Sci. China Chem.* 2015, 58, 6–13. [CrossRef]
- 45. Wu, Q.; Ma, Y.; Wang, S.; Meng, X.; Xiao, F.-S. *110th Anniversary:* Sustainable Synthesis of Zeolites: From Fundamental Research to Industrial Production. *Ind. Eng. Chem. Res.* **2019**, *58*, 11653–11658. [CrossRef]
- 46. Chu, P.; Dwyer, F.G.; Vartuli, J.C. Crystallization Method Employing Microwave Radiation. U.S. Patent 4778666, 18 October 1988.
- 47. Nasser, G.A.; Muraza, O.; Nishitoba, T.; Malaibari, Z.; Yamani, Z.H.; Al-Shammari, T.K.; Yokoi, T. Microwave-Assisted Hydrothermal Synthesis of CHA Zeolite for Methanol-to-Olefins Reaction. *Ind. Eng. Chem. Res.* **2019**, *58*, 60–68. [CrossRef]
- Shalmani, F.M.; Askari, S.; Halladj, R. Microwave Synthesis of SAPO Molecular Sieves. *Rev. Chem. Eng.* 2013, 29. [CrossRef]
- 49. Rao, K.J.; Vaidhyanathan, B.; Ganguli, M.; Ramakrishnan, P.A. Synthesis of Inorganic Solids Using Microwaves. *Chem. Mater.* **1999**, *11*, 882–895. [CrossRef]
- Chen, X.; Todorova, T.; Vimont, A.; Ruaux, V.; Qin, Z.; Gilson, J.-P.; Valtchev, V. In Situ and Post-Synthesis Control of Physicochemical Properties of FER-Type Crystals. *Microporous Mesoporous Mater.* 2014, 200, 334–342. [CrossRef]
- 51. Ahedi, R.K.; Kotasthane, A.N. Studies in the Crystallization of Ferrierite (FER) Type Zeolites in Presence of Promoting Medium. *J. Porous Mater.* **1997**, 9. [CrossRef]
- 52. Ahedi, R.K.; Kotasthane, A.N.; Rao, B.S.; Manna, A.; Kulkarni, B.D. Synthesis of Ferrierite-Type Zeolite in the Presence of a Catalytic Amount of Pyrrolidine and Sodium Bis(2-Ethyhlhexyl) Sulfosuccinate. *J. Colloid Interface Sci.* 2001, 236, 47–51. [CrossRef]
- 53. Khomane, R.B.; Kulkarni, B.D.; Ahedi, R.K. Synthesis and Characterization of Ferrierite-Type Zeolite in the Presence of Nonionic Surfactants. *J. Colloid Interface Sci.* **2001**, 236, 208–213. [CrossRef]
- 54. Zhang, S.; Liu, X.; Zhang, Y.; Lv, T.; Zheng, J.; Gao, W.; Liu, X.; Cui, M.; Meng, C. Study on the Synthesis of MFI and FER in the Presence of N-Butylamine and the Property of n-Butylamine in a Confined Region of Zeolites. *RSC Adv.* **2016**, *6*, 114808–114817. [CrossRef]
- Catizzone, E.; Migliori, M.; Mineva, T.; van Daele, S.; Valtchev, V.; Giordano, G. New Synthesis Routes and Catalytic Applications of Ferrierite Crystals. Part 1: 1,8-Diaminooctane as a New OSDA. *Microporous Mesoporous Mater.* 2020, 296, 109987. [CrossRef]

- Shen, K.; Huang, X.; Wang, J.; Chen, Z.; Yu, Y.; Tang, Z.; Liu, Y. Synthesis of FER/MFI Composite Zeolite Using Isopropylamine as a Structure-Directing Agent. *Microporous Mesoporous Mater.* 2020, 297, 110027. [CrossRef]
- 57. Smith, W.J.; Dewing, J.; Dwyer, J. Zeolite Synthesis in the SiO₂-Al₂O₃-Na₂O-Pyridine-H₂O System. *J. Chem. Soc. Faraday Trans.* **1989**, *85*, 3623–3628. [CrossRef]
- Asensi, M.A.; Martínez, A. Selective Isomerization of n-Butenes to Isobutene on High Si/Al Ratio Ferrierite in the Absence of Coke Deposits: Implications on the Reaction Mechanism. *Appl. Catal. A Gen.* 1999, 183, 155–165. [CrossRef]
- Jongkind, H.; Datema, K.P.; Nabuurs, S.; Seive, A.; Stork, W.H.J. Synthesis and Characterisation of Zeolites Using Saturated Cyclic Amines as Structure-Directing Agents. *Microporous Mater.* 1997, 10, 149–161. [CrossRef]
- 60. Qian, B.; Guo, G.; Wang, X.; Zeng, Y.; Sun, Y.; Long, Y. Templating of High-Silica Zeolites by Tetrahydrofuran in the Na₂O–SiO₂–Al₂O₃–H₂O System. *Phys. Chem. Chem. Phys.* **2001**, *3*, 4164–4169. [CrossRef]
- 61. Xu, H.; Chen, W.; Zhang, G.; Wei, P.; Wu, Q.; Zhu, L.; Meng, X.; Li, X.; Fei, J.; Han, S.; et al. Ultrathin Nanosheets of Aluminosilicate FER Zeolites Synthesized in the Presence of a Sole Small Organic Ammonium. *J. Mater. Chem. A* **2019**, *7*, 16671–16676. [CrossRef]
- 62. Vinaches, P.; Bernardo-Gusmão, K.; Pergher, S. An Introduction to Zeolite Synthesis Using Imidazolium-Based Cations as Organic Structure-Directing Agents. *Molecules* **2017**, *22*, 1307. [CrossRef]
- 63. Schmidt, J.E.; Deimund, M.A.; Xie, D.; Davis, M.E. Synthesis of RTH-Type Zeolites Using a Diverse Library of Imidazolium Cations. *Chem. Mater.* **2015**, *27*, 3756–3762. [CrossRef]
- Candamano, S.; Frontera, P.; Kora´nyi, T.I.; Macario, A.; Crea, F.; Nagy, J.B. Characterization of (Fe, Al) FER Synthesized in Presence of Ethylene Glycol and Ethylene Diamine. *Microporous Mesoporous Mater.* 2010, 127, 9–16. [CrossRef]
- 65. Zhang, S.; Cui, M.; Zhang, Y.; Zheng, J.; Lv, T.; Gao, W.; Liu, X.; Meng, C. Study on the Synthesis of FER and SOD in the Presence of Ethylene Glycol and the Oxidation Transformation of Ethylene Glycol in a Confined Region of Zeolites. *J. Alloys Compd.* **2017**, *696*, 788–794. [CrossRef]
- 66. Pinar, A.B.; Gomez-Hortiguela, L.; Perez-Pariente, J. Cooperative Structure Directing Role of the Cage-Forming Tetramethylammonium Cation and the Bulkier Benzylmethylpyrrolidinium in the Synthesis of Zeolite Ferrierite. *Chem. Mater.* **2007**, *19*, 5617–5626. [CrossRef]
- 67. Kim, S.H.; Komarneni, S.; Heo, N.H. ZSM-5 and Ferrierite Single Crystals with Lower Si/Al Ratios: Synthesis and Single-Crystal Synchrotron X-ray Diffraction Studies. *Microporous Mesoporous Mater.* **2011**, *143*, 243–248. [CrossRef]
- 68. Román-Leshkov, Y.; Moliner, M.; Davis, M.E. Impact of Controlling the Site Distribution of Al Atoms on Catalytic Properties in Ferrierite-Type Zeolites. *J. Phys. Chem. C* **2011**, *115*, 1096–1102. [CrossRef]
- 69. Almeida, R.K.S.; Gómez-Hortigüela, L.; Pinar, A.B.; Peréz-Pariente, J. Synthesis of Ferrierite by a New Combination of Co-Structure-Directing Agents: 1,6-Bis(n-methylpyrrolidinium)hexane and Tetramethylammonium. *Microporous Mesoporous Mater.* **2016**, *232*, 218–226. [CrossRef]
- Martínez-Franco, R.; Moliner, M.; Thogersen, J.R.; Corma, A. Efficient One-Pot Preparation of Cu-SSZ-13 Materials Using Cooperative OSDAs for Their Catalytic Application in the SCR of NO_x. *ChemCatChem* 2013, 5, 3316–3323. [CrossRef]
- 71. Rima, D.; Djamal, D.; Fatiha, D. Synthesis of High Silica Zeolites Using a Combination of Pyrrolidine and Tetramethylammonium as Template. *Mater. Res. Express* **2018**, *6*, 035017. [CrossRef]
- Jiang, J.; Jorda, J.L.; Yu, J.; Baumes, L.A.; Mugnaioli, E.; Diaz-Cabanas, M.J.; Kolb, U.; Corma, A. Synthesis and Structure Determination of the Hierarchical Meso-Microporous Zeolite ITQ-43. *Science* 2011, 333, 1131–1134. [CrossRef]
- 73. Choi, M.; Na, K.; Kim, J.; Sakamoto, Y.; Terasaki, O.; Ryoo, R. Stable Single-Unit-Cell Nanosheets of Zeolite MFI as Active and Long-Lived Catalysts. *Nature* **2009**, *461*, 246–249. [CrossRef]
- 74. Zhu, X.; Hofmann, J.P.; Mezari, B.; Kosinov, N.; Wu, L.; Qian, Q.; Weckhuysen, B.M.; Asahina, S.; Ruiz-Martínez, J.; Hensen, E.J.M. Trimodal Porous Hierarchical SSZ-13 Zeolite with Improved Catalytic Performance in the Methanol-to-Olefins Reaction. *ACS Catal.* **2016**, *6*, 2163–2177. [CrossRef]
- 75. Xue, T.; Liu, H.; Wang, Y.M. Synthesis of Hierarchical Ferrierite Using Piperidine and Tetramethylammonium Hydroxide as Cooperative Structure-Directing Agents. *RSC Adv.* **2015**, *5*, 12131–12138. [CrossRef]

- 76. Ng, E.-P.; Chateigner, D.; Bein, T.; Valtchev, V.; Mintova, S. Capturing Ultrasmall EMT Zeolite from Template-Free Systems. *Science* 2012, *335*, 70–73. [CrossRef] [PubMed]
- 77. Goel, S.; Zones, S.I.; Iglesia, E. Synthesis of Zeolites via Interzeolite Transformations without Organic Structure-Directing Agents. *Chem. Mater.* **2015**, *27*, 2056–2066. [CrossRef]
- 78. Awala, H.; Gilson, J.-P.; Retoux, R.; Boullay, P.; Goupil, J.-M.; Valtchev, V.; Mintova, S. Template-Free Nanosized Faujasite-Type Zeolites. *Nat. Mater.* **2015**, *14*, 447–451. [CrossRef] [PubMed]
- 79. Xie, B.; Song, J.; Ren, L.; Ji, Y.; Li, J.; Xiao, F.-S. Organotemplate-Free and Fast Route for Synthesizing Beta Zeolite. *Chem. Mater.* **2008**, *20*, 4533–4535. [CrossRef]
- 80. Rakoczy, R.A.; Breuninger, M.; Hunger, M.; Traa, Y.; Weitkamp, J. Template-Free Synthesis of Zeolite Ferrierite and Characterization of Its Acid Sites. *Chem. Eng. Technol.* **2002**, *25*, 273–275. [CrossRef]
- 81. Suzuki, Y.; Wakihara, T.; Itabashi, K.; Ogura, M.; Okubo, T. Cooperative Effect of Sodium and Potassium Cations on Synthesis of Ferrierite. *Top. Catal.* **2009**, *52*, 67–74. [CrossRef]
- 82. Itabashi, K.; Kamimura, Y.; Iyoki, K.; Shimojima, A.; Okubo, T. A Working Hypothesis for Broadening Framework Types of Zeolites in Seed-Assisted Synthesis without Organic Structure-Directing Agent. *J. Am. Chem. Soc.* **2012**, *134*, 11542–11549. [CrossRef]
- Jo, D.; Ryu, T.; Park, G.T.; Kim, P.S.; Kim, C.H.; Nam, I.-S.; Hong, S.B. Synthesis of High-Silica LTA and UFI Zeolites and NH₃–SCR Performance of Their Copper-Exchanged Form. *ACS Catal.* 2016, *6*, 2443–2447. [CrossRef]
- Boal, B.W.; Schmidt, J.E.; Deimund, M.A.; Deem, M.W.; Henling, L.M.; Brand, S.K.; Zones, S.I.; Davis, M.E. Facile Synthesis and Catalysis of Pure-Silica and Heteroatom LTA. *Chem. Mater.* 2015, 27, 7774–7779. [CrossRef]
- Sasaki, H.; Oumi, Y.; Itabashi, K.; Lu, B.; Teranishi, T.; Sano, T. Direct Hydrothermal Synthesis and Stabilization of High-Silica Mordenite (Si:Al = 25) Using Tetraethylammonium and Fluoride Ions. *J. Mater. Chem.* 2003, 13, 1173–1179. [CrossRef]
- 86. Sonoda, T.; Maruo, T.; Yamasaki, Y.; Tsunoji, N.; Takamitsu, Y.; Sadakane, M.; Sano, T. Synthesis of High-Silica AEI Zeolites with Enhanced Thermal Stability by Hydrothermal Conversion of FAU Zeolites, and Their Activity in the Selective Catalytic Reduction of NO_x with NH₃. J. Mater. Chem. A 2015, 3, 857–865. [CrossRef]
- Wang, L.; Tian, P.; Yuan, Y.; Yang, M.; Fan, D.; Zhou, H.; Zhu, W.; Xu, S.; Liu, Z. Seed-Assisted Synthesis of High Silica ZSM-35 through Interface-Induced Growth over MCM-49 Seeds. *Microporous Mesoporous Mater.* 2014, 196, 89–96. [CrossRef]
- 88. Na, K.; Choi, M.; Park, W.; Sakamoto, Y.; Terasaki, O.; Ryoo, R. Pillared MFI Zeolite Nanosheets of a Single-Unit-Cell Thickness. J. Am. Chem. Soc. 2010, 132, 4169–4177. [CrossRef]
- Li, R.; Linares, N.; Sutjianto, J.G.; Chawla, A.; Garcia-Martinez, J.; Rimer, J.D. Ultrasmall Zeolite L Crystals Prepared from Highly Interdispersed Alkali-Silicate Precursors. *Angew. Chem. Int. Ed.* 2018, 57, 11283–11288. [CrossRef]
- Valtchev, V.; Tosheva, L. Porous Nanosized Particles: Preparation, Properties, and Applications. *Chem. Rev.* 2013, 113, 6734–6760. [CrossRef]
- Park, W.; Yu, D.; Na, K.; Jelfs, K.E.; Slater, B.; Sakamoto, Y.; Ryoo, R. Hierarchically Structure-Directing Effect of Multi-Ammonium Surfactants for the Generation of MFI Zeolite Nanosheets. *Chem. Mater.* 2011, 23, 5131–5137. [CrossRef]
- Emdadi, L.; Wu, Y.; Zhu, G.; Chang, C.-C.; Fan, W.; Pham, T.; Lobo, R.F.; Liu, D. Dual Template Synthesis of Meso- and Microporous MFI Zeolite Nanosheet Assemblies with Tailored Activity in Catalytic Reactions. *Chem. Mater.* 2014, 26, 1345–1355. [CrossRef]
- 93. Wuamprakhon, P.; Wattanakit, C.; Warakulwit, C.; Yutthalekha, T.; Wannapakdee, W.; Ittisanronnachai, S.; Limtrakul, J. Direct Synthesis of Hierarchical Ferrierite Nanosheet Assemblies via an Organosilane Template Approach and Determination of Their Catalytic Activity. *Microporous Mesoporous Mater.* **2016**, *219*, 1–9. [CrossRef]
- 94. Lee, Y.; Park, M.B.; Kim, P.S.; Vicente, A.; Fernandez, C.; Nam, I.-S.; Hong, S.B. Synthesis and Catalytic Behavior of Ferrierite Zeolite Nanoneedles. *ACS Catal.* **2013**, *3*, 617–621. [CrossRef]
- 95. Marthala, V.R.R.; Hunger, M.; Kettner, F.; Krautscheid, H.; Chmelik, C.; Kärger, J.; Weitkamp, J. Solvothermal Synthesis and Characterization of Large-Crystal All-Silica, Aluminum-, and Boron-Containing Ferrierite Zeolites. *Chem. Mater.* **2011**, *23*, 2521–2528. [CrossRef]

- 96. Meng, X.; Nawaz, F.; Xiao, F.-S. Templating Route for Synthesizing Mesoporous Zeolites with Improved Catalytic Properties. *Nano Today* **2009**, *4*, 292–301. [CrossRef]
- 97. Zhu, J.; Zhu, Y.; Zhu, L.; Rigutto, M.; van der Made, A.; Yang, C.; Pan, S.; Wang, L.; Zhu, L.; Jin, Y.; et al. Highly Mesoporous Single-Crystalline Zeolite Beta Synthesized Using a Nonsurfactant Cationic Polymer as a Dual-Function Template. *J. Am. Chem. Soc.* **2014**, *136*, 2503–2510. [CrossRef] [PubMed]
- Gu, F.N.; Wei, F.; Yang, J.Y.; Lin, N.; Lin, W.G.; Wang, Y.; Zhu, J.H. New Strategy to Synthesis of Hierarchical Mesoporous Zeolites. *Chem. Mater.* 2010, 22, 2442–2450. [CrossRef]
- Corma, A. From Microporous to Mesoporous Molecular Sieve Materials and Their Use in Catalysis. *Chem. Rev.* 1997, 97, 2373–2420. [CrossRef] [PubMed]
- 100. Kresge, C.T.; Leonowicz, M.E.; Roth, W.J.; Vartuli, J.C.; Beck, J.S. Ordered Mesoporous Molecular Sieves Synthesized by a Liquid-Crystal Template Mechanism. *Nature* **1992**, *359*, 710–712. [CrossRef]
- 101. Catizzone, E.; Migliori, M.; Aloise, A.; Lamberti, R.; Giordano, G. Hierarchical Low Si/Al Ratio Ferrierite Zeolite by Sequential Postsynthesis Treatment: Catalytic Assessment in Dehydration Reaction of Methanol. *J. Chem.* 2019, 2019, 3084356. [CrossRef]
- 102. Cheng, X.; Cacciaguerra, T.; Minoux, D.; Dath, J.-P.; Fajula, F.; Gérardin, C. Generation of Parallelepiped-Shaped Mesopores and Structure Transformation in Highly Stable Ferrierite Zeolite Crystals by Framework Desilication in NaOH Solution. *Microporous Mesoporous Mater.* 2018, 260, 132–145. [CrossRef]
- 103. Khitev Yu, P.; Kolyagin Yu, G.; Ivanova, I.I.; Ponomareva, O.A.; Thibault-Starzyk, F.; Gilson, J.-P.; Fernandez, C.; Fajula, F. Synthesis and Catalytic Properties of Hierarchical Micro/Mesoporous Materials Based on FER Zeolite. *Microporous Mesoporous Mater.* 2011, 146, 201–207. [CrossRef]
- 104. Pan, S.; Wu, Q.; Wang, X.; Chen, F.; Meng, X.; Xiao, F.-S. Mesoporous EU-1 Zeolite Synthesized in the Presence of Cationic Polymer. *Microporous Mesoporous Mater.* **2016**, 235, 246–252. [CrossRef]
- 105. Xu, H.; Lei, C.; Wu, Q.; Zhu, Q.; Meng, X.; Dai, D.; Maurer, S.; Parvulescu, A.-N.; Müller, U.; Xiao, F. Organosilane Surfactant-Assisted Synthesis of Mesoporous SSZ-39 Zeolite with Enhanced Catalytic Performance in the Methanol-to-Olefins Reaction. *Front. Chem. Sci. Eng.* 2020, 14, 267–274. [CrossRef]
- 106. Wu, L.; Degirmenci, V.; Magusin, P.C.M.M.; Szyja, B.M.; Hensen, E.J.M. Dual Template Synthesis of a Highly Mesoporous SSZ-13 Zeolite with Improved Stability in the Methanol-to-Olefins Reaction. *Chem. Commun.* 2012, 48, 9492. [CrossRef] [PubMed]
- 107. Sulikowski, B.; Klinowski, J. Synthesis of a Novel Gallosilicate with the Ferrierite Structure. J. Chem. Soc. Chem. Commun. 1989, 1289. [CrossRef]
- 108. Borade, R.B.; Clearfield, A. Synthesis of an Iron Silicate with the Ferrierite Structure. *Chem. Commun.* **1996**, 2267. [CrossRef]
- Shevade, S.; Ahedi, R.K.; Kotasthane, A.N. Synthesis and Characterization of Ferrisilicate Analogs of Ferrierite (Fe-FER) Zeolites. *Catal. Lett.* 1997, 49, 69–75. [CrossRef]
- Zhao, G.; Benhelal, E.; Adesina, A.; Kennedy, E.; Stockenhuber, M. Comparison of Direct, Selective Oxidation of Methane by N₂O over Fe-ZSM-5, Fe-Beta, and Fe-FER Catalysts. *J. Phys. Chem. C* 2019, 123, 27436–27447. [CrossRef]
- 111. Ahedi, R.K.; Kotasthane, A.N. Synthesis of FER Titanosilicates from a Non-Aqueous Alkali-Free Seeded System. *J. Mater. Chem.* **1998**, *8*, 1685–1686. [CrossRef]
- 112. Shevade, S.S.; Rao, B.S. Synthesis of a Vanadium Analog of Siliceous FER. J. Mater. Chem. 1999, 9, 2459–2462. [CrossRef]
- Corma, A.; Diaz, U.; Domine, M.E.; Fornés, V. Ti-Ferrierite and TiITQ-6: Synthesis and Catalytic Activity for the Epoxidation of Olefins with H₂O₂. *Chem. Commun.* 2000, 137–138. [CrossRef]



© 2020 by the authors. Licensee MDPI, Basel, Switzerland. This article is an open access article distributed under the terms and conditions of the Creative Commons Attribution (CC BY) license (http://creativecommons.org/licenses/by/4.0/).