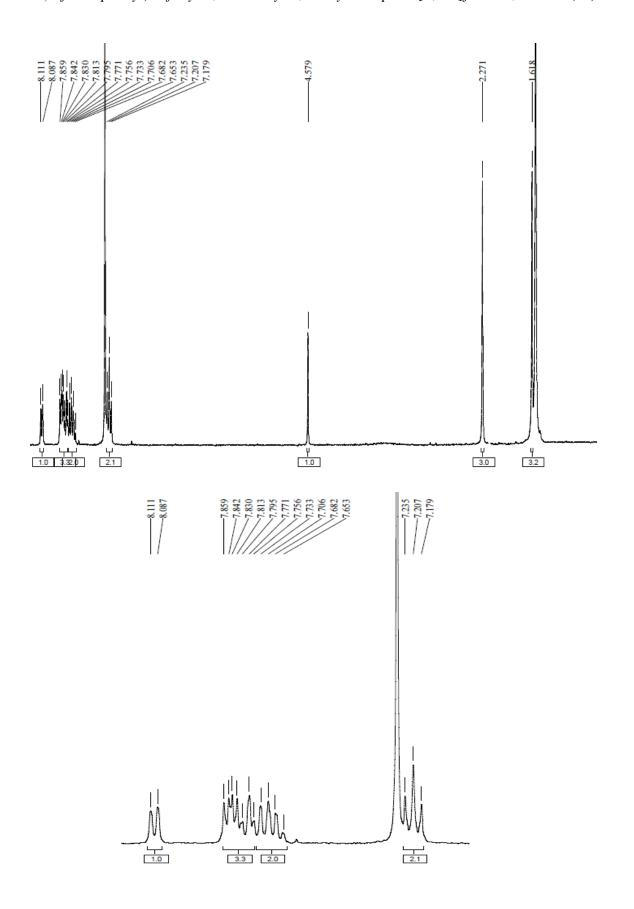
Supplementary Materials

Efficient Catalytic Oxidation of 3-Arylthio- and 3-Cyclohexylthio-lapachone Derivatives to New Sulfonyl Derivatives and Evaluation of Their Antibacterial Activities

Mariana F. do C. Cardoso, Ana T. P. C. Gomes, Caroline dos S. Moreira, Mário M. Q. Simões, Maria G. P. M. S. Neves, David R. da Rocha, Fernando de C. da Silva, Catarina Moreirinha, Adelaide Almeida, Vitor F. Ferreira and José A. S. Cavaleiro

Figure 0	1: NMR	and mass spe	ectral data of t	he compound	7a	Pages	2 and 3
Figure 02	2: NMR	and mass spe	ectral data of t	he compound	7b	Pages	s 4 and 5
Figure 03	3: NMR	and mass spe	ectral data of t	he compound	7c	Pages	6 and 7
Figure 0	4: NMR	and mass spe	ectral data of t	he compound	7d	Pages	8 and 9
Figure 0	5: NMR	and mass spe	ectral data of	the compound	7e	Pages1	0 and 11
Figure 0	6: NMR	and mass spe	ectral data of t	he compound	7f	Pages 1	2 and 13
Figure 0'	7: NMR	and mass spe	ectral data of t	he compound	7g	Pages 14	4 and 15
Figure 0	8: NMR	and mass spe	ectral data of t	he compound	4g	-Pages 16, 1	7 and 18



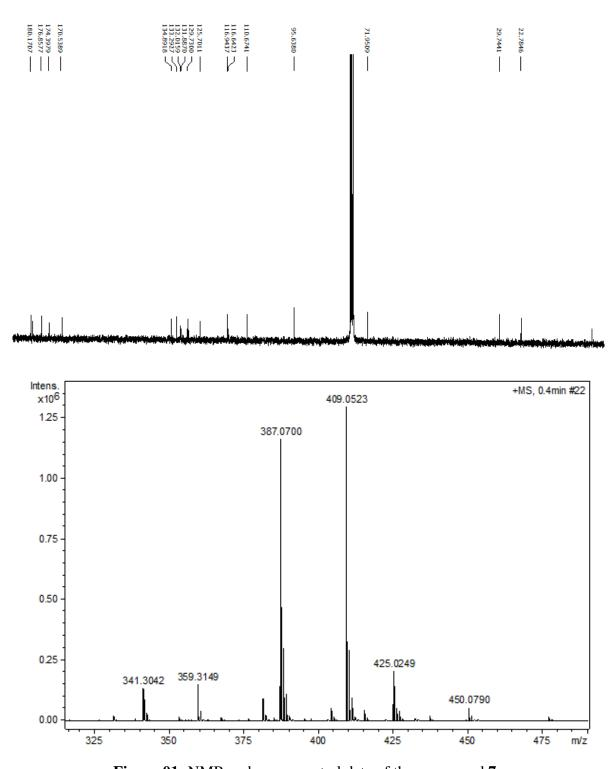
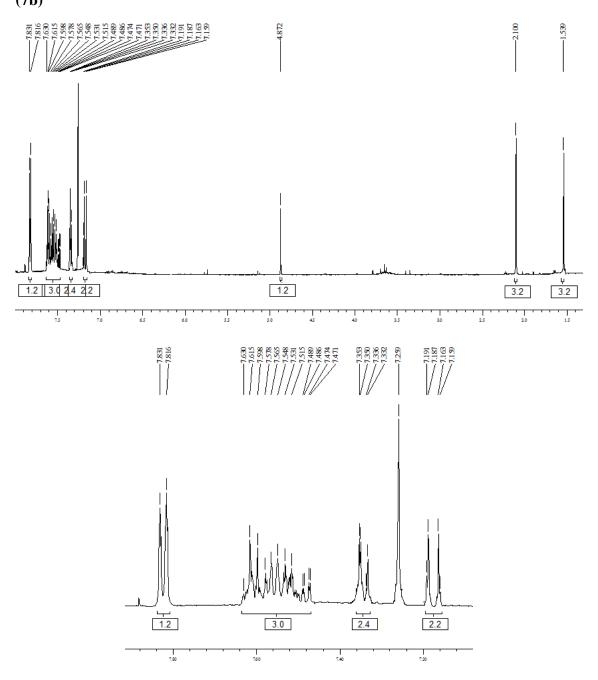


Figure 01: NMR and mass spectral data of the compound 7a.

 $3\hbox{-}(4\hbox{-}chlorophenyl) sulfonyl\hbox{-}2,2\hbox{-}dimethyl\hbox{-}2,3\hbox{-}dihydronaphtho[1,2-b] furan-4,5\hbox{-}dione \\ \textbf{(7b)}$



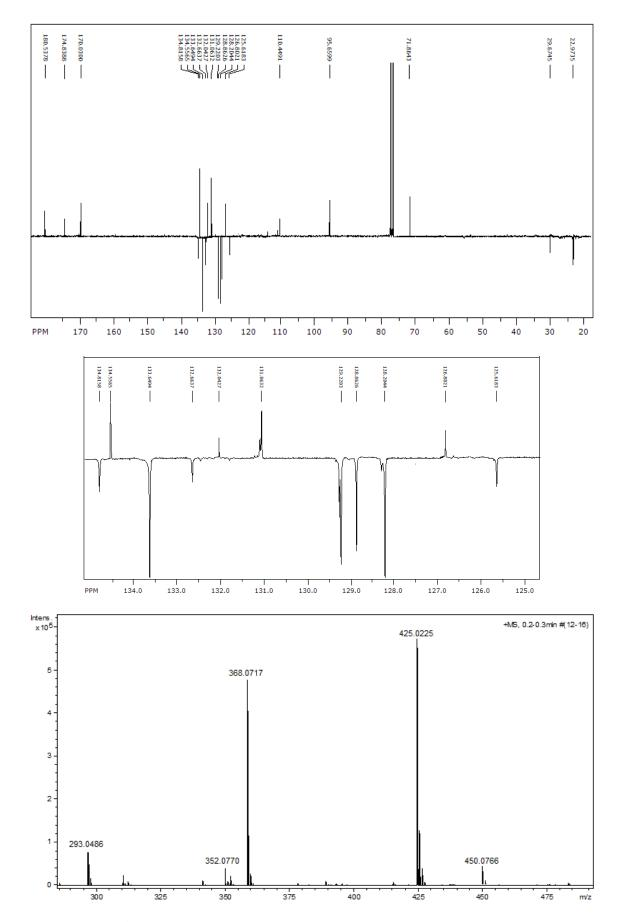



Figure 02: NMR and mass spectral data of the compound 7b

$2, 2-dimethyl-3-tosyl sulfonil-2, 3-dihydrona phtho [1,2-b] furan-4, 5-dione~ {\bf (7c)}$



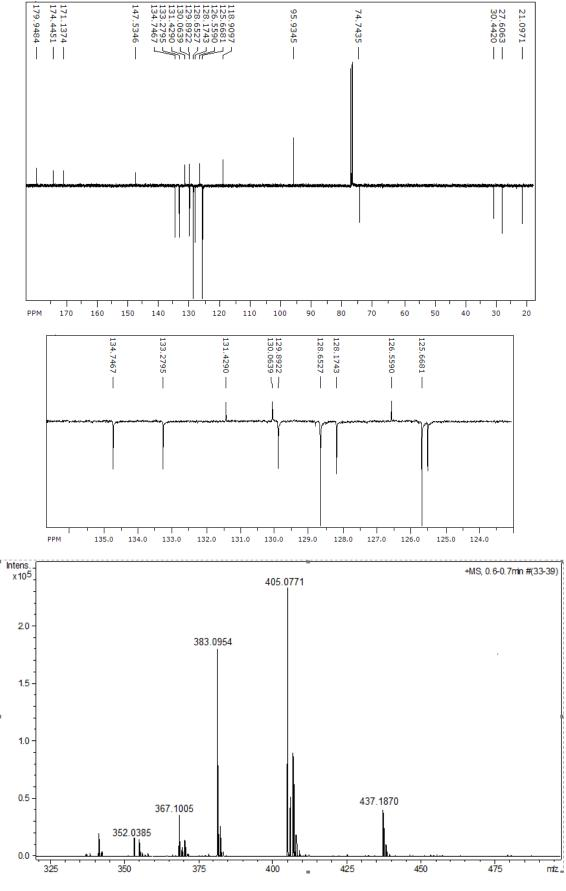
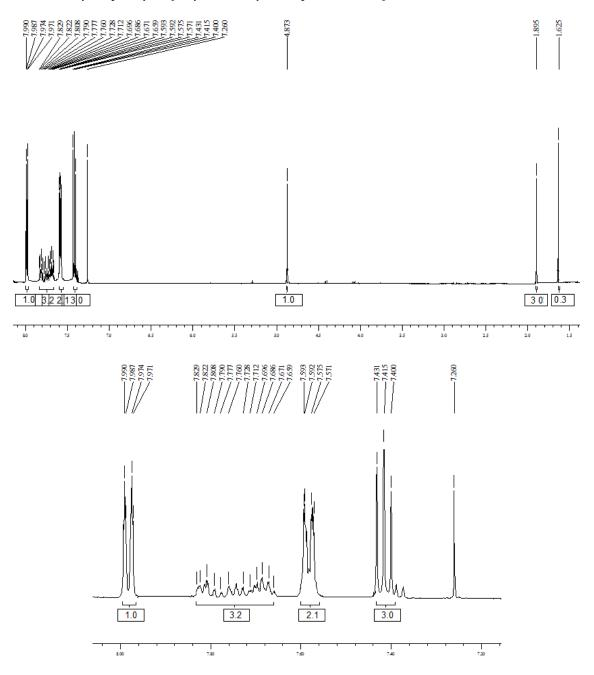


Figure 03: NMR and mass spectral data of the compound 7c

2, 2-dimethyl-3-phenylsulfonyl-2, 3-dihydronaphtho [1,2-b] furan-4, 5-dione~ (7d)



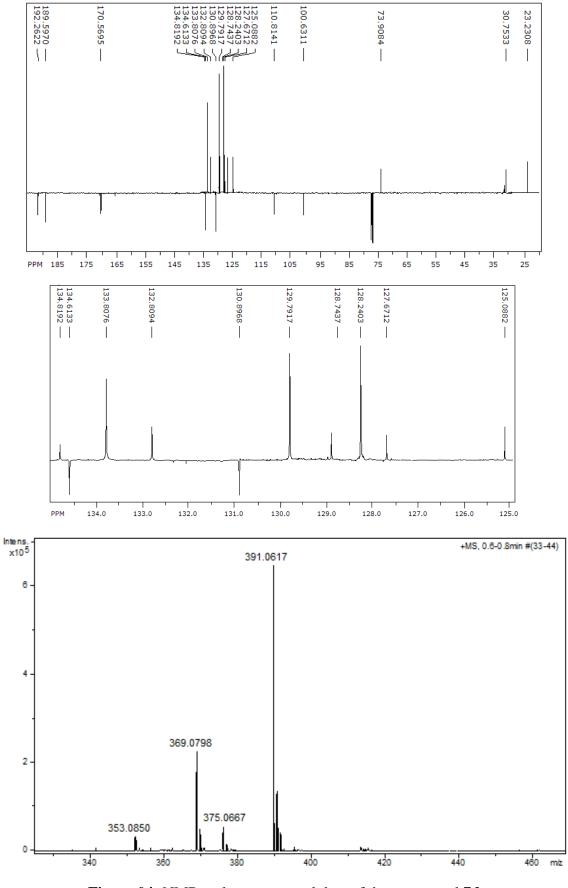
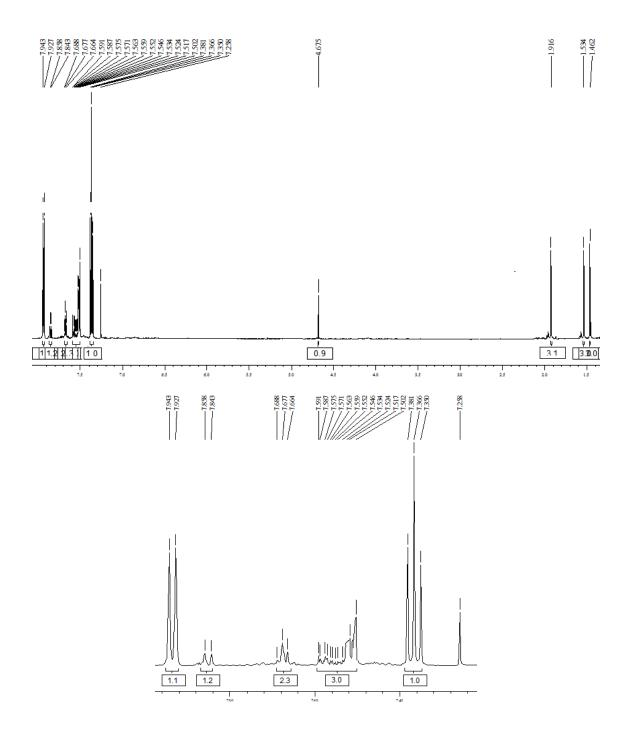


Figure 04: NMR and mass spectral data of the compound 7d

2, 2-dimethyl-3-m-tolyl sulfonyl-2, 3-dihydron aphtho [1,2-b] furan-4, 5-dione~(7e)



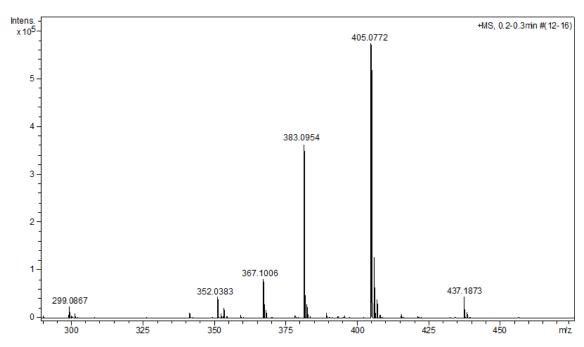
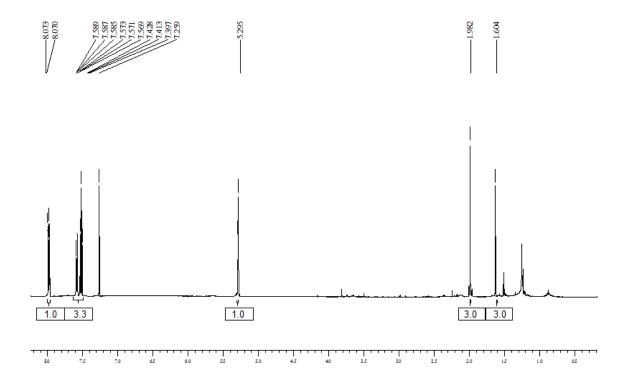
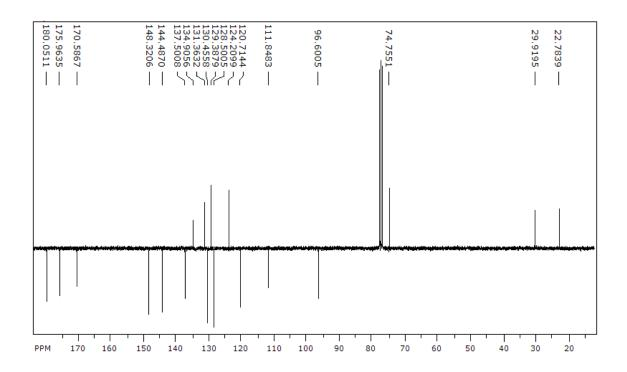


Figure 05: NMR and mass spectral data of the compound 7e

 ${\it 3-pentafluorophenyl sulfonyl-2,2-dimethyl-2,3-dihydronaphtho[1,2-b] furan-4,5-dione} \end{constraint} \begin{subarray}{c} \textbf{(7f)} \end{subarray}$





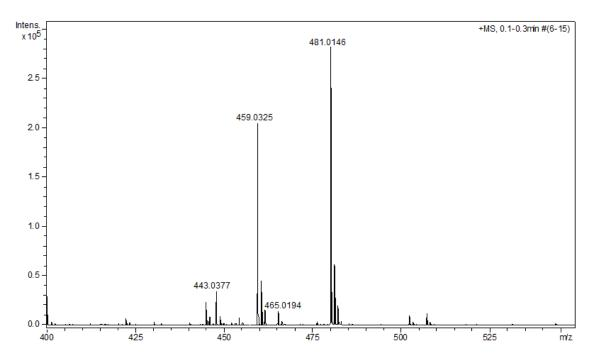
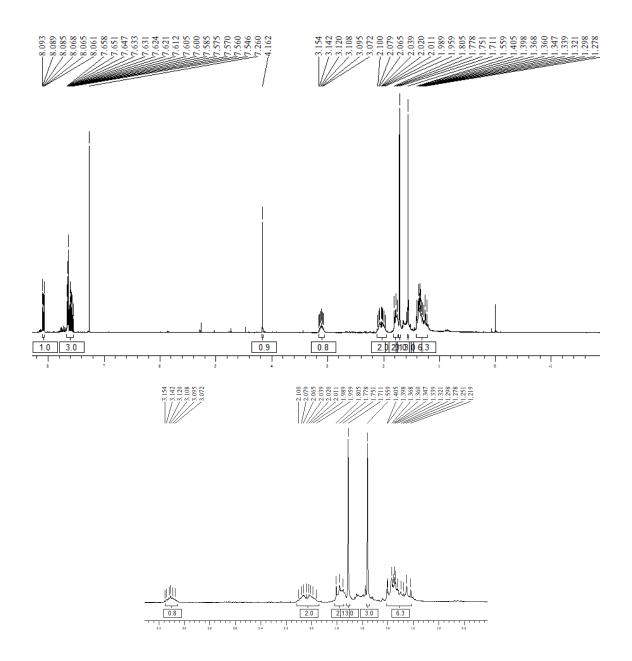


Figure 06: NMR and mass spectral data of the compound 7f

3-cyclohexylsulfonyl-2,2-dimethyl-2,3-dihydronaphtho[1,2-b]furan-4,5-dione (**7g**)



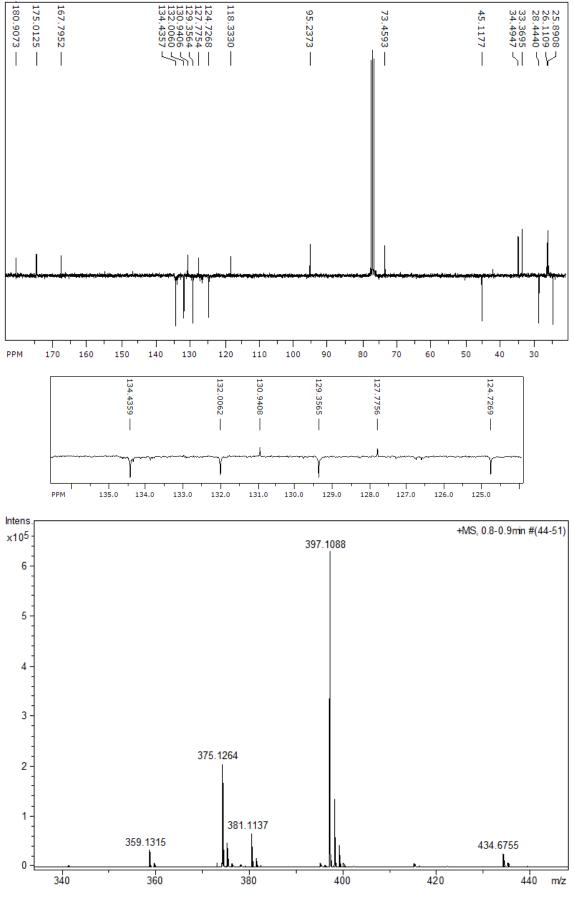
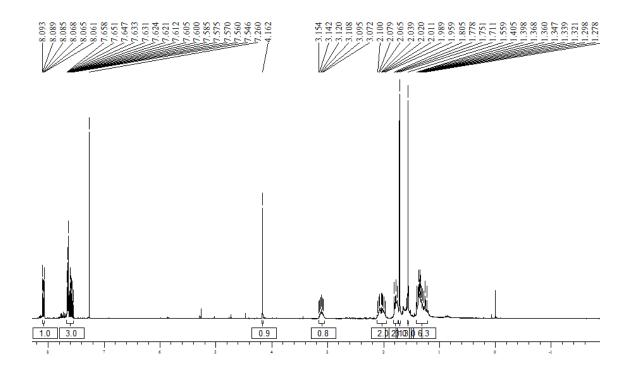
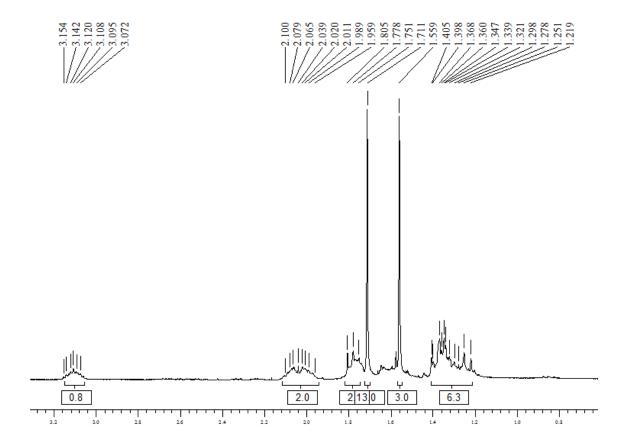
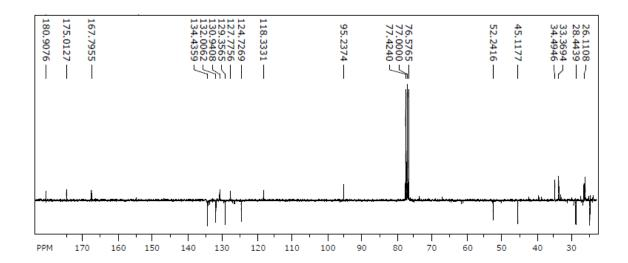
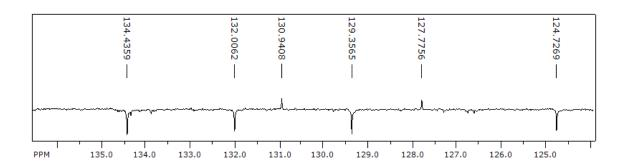


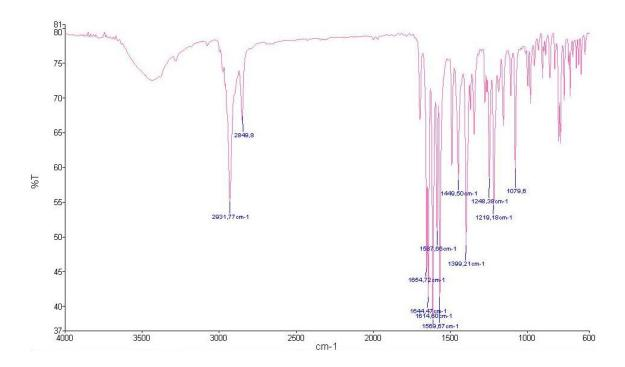
Figure 07: NMR and mass spectral data of the compound 7g











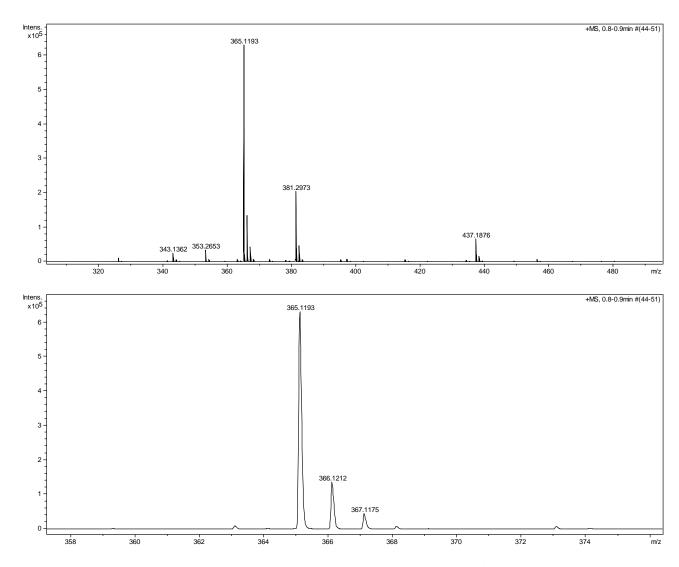


Figure 08: NMR and mass spectral data of the compound 4g