## **Supplementary File**

Figure S1. Calibration curve for Capsaicin.

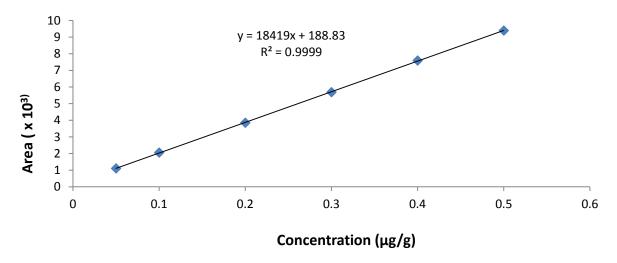


Figure S2. Calibration curve for Dihydrocapsaicin.

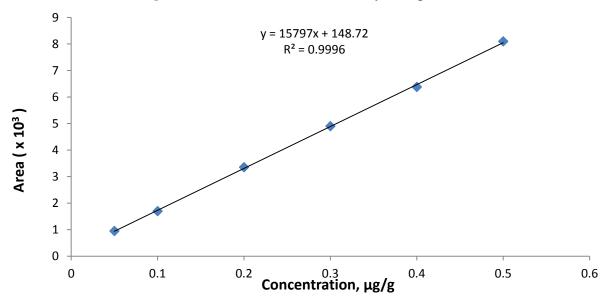
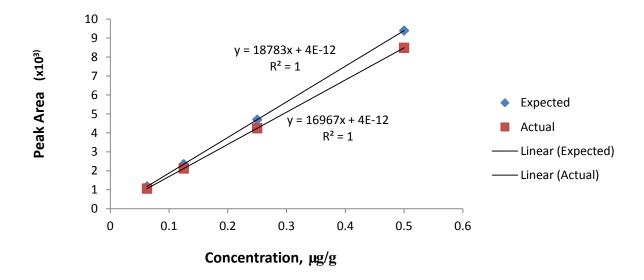
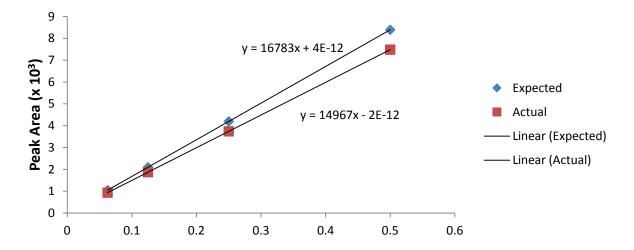


Figure S3. Expected and actual response plotted against expected concentrations for capsaicin.

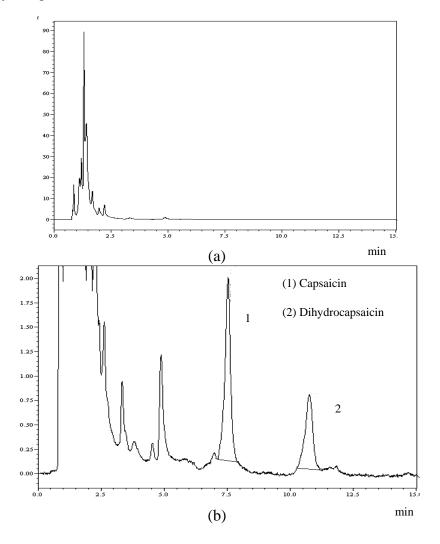


*Molecules* **2014**, *19* 

Figure S4. Expected and actual response plotted against expected concentrations for dihydrocapsaicin.



**Figure S5.** The chromatogram of an extracted solution of some genotypes. (a) Blank Sample (AVPP0803) – Non pungent; (b) AVPP0514 (Highly Pungent); and (c) C05573 (Very Highly Pungent).



Molecules **2014**, 19

