

Review

The Pharmacological Activities of (-)-Anonaine

Hsing-Tan Li, Hui-Ming Wu, Hsin-Liang Chen, Chi-Ming Liu * and Chung-Yi Chen *

School of Medical and Health Sciences, Fooyin University, Kaohsiung 83102, Taiwan; E-Mails: htli9796@ms16.hinet.net (H.-T.L.); mt019@fy.edu.tw (H.-M.W.); percy283@yahoo.com.tw (H.-L.C.)

* Authors to whom correspondence should be addressed; E-Mails: beagleliu@gmail.com (C.-M.L.); xx377@fy.edu.tw (C.-Y.C.); Tel.: +886-7-781-1151 (ext. 6200) (C.-M.L. & C.-Y.C.); Fax: +886-7-783-4548 (C.-M.L. & C.-Y.C.).

Received: 13 May 2013; in revised form: 28 June 2013 / Accepted: 3 July 2013 / Published: 12 July 2013

Abstract: Several species of Magnoliaceae and Annonaceae are used in Traditional Chinese Medicine. (–)-Anonaine, isolated from several species of Magnoliaceae and Annonaceae, presents antiplasmodial, antibacterial, antifungal, antioxidation, anticancer, antidepression, and vasorelaxant activity. This article provides an overview of the pharmacological functions of (–)-anonaine.

Keywords: (-)-anonaine; magnoliaceae; annonaceae

1. Introduction

Various constituents of *Michelia alba* (Magnoliaceae) are used for medical purposes. In our research, we have identified a series of compounds from *Michelia alba*, including (–)-anonaine (Figure 1A) [1], an aporphine (isoquinoline) alkaloid also isolated from other plants (Table 1) with interesting and varied biological and pharmacological activities, including vasorelaxant, antibacterial, antifungal, antioxidative, anticancer and antidepressant effects, as summarized in Table 1 [1–32]. In this article, we will focus on describing the pharmacological mechanisms of action of (–)-anonaine.

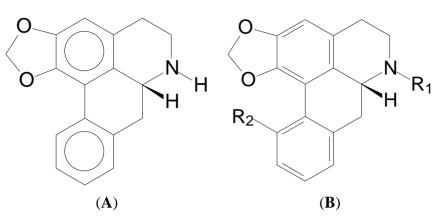
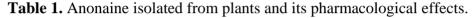


Figure 1. Chemical structure of (–)-anonaine (A) and anonaine derivative (B).



Source		Pharmacological effects	
1.	Goniothalamus australis	1.	antoxidant activity
2.	aerial parts of Annona cherimola	2.	antidepression
3.	bark of Annona salzmannii	3.	anticancer activity
4.	Michelia champaca	4.	vasorelaxant activity
5.	Liriodendron tulipifera	5.	antiplasmodial activity
6.	leaves of Michlia alba	6.	antibacterial activity
7.	Magnolia grandiflora	7.	antifungal activity
8.	Stephania yunnanensis		
9.	bark of Guatteria hispida		
10.	Fissistigma latifolium		
11.	Polyalthia longifolia		
12.	Rollinia leptopetala		
13.	fruit of Annona muricata		
14.	Annona cherimolia		
15.	Annona squamosa		
16.	Artabotrys maingayi		
17.	Chamanthera dependens		
18.	Nelumbo lutea		

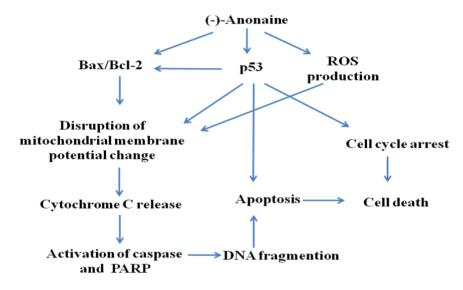
2. Anticancer Activity

There are three different mechanisms by which a cell commits suicide by apoptosis. One is initiated by signals arising within the cells. The second is triggered by death activators binding to receptors at the cell surface. The third is triggered by reactive oxygen species (ROS).

Studies have demonstrated that (–)-anonaine has anticancer activity and cytotoxic effects in different cancer cell lines [6,7,15]. The viability of cells treated with (–)-anonaine decreased in a dose-dependent manner on different cell lines including HeLa, HepG2, rat hepatocytes, and H1299 [6,7,15]. In human cervical cancer cell (HeLa), (–)-anonaine caused DNA damage associated with increased intracellular nitric oxide, ROS, glutathione (GSH) depletion, disruptive mitochondrial transmembrane potential, activation caspase 3, 7, 8 & 9 activation and poly ADP ribose polymerase cleavage [15]. Moreover, (–)-anonaine also up-regulates the protein expression of p53 and Bax [15]. (–)-Anonaine is a potential

anticancer agent against HepG2 (human liver carcinoma cell), rat hepatocyte with IC_{50} values of 33.5, 70.3 µg/mL [7]. This compound also exhibits antiproliferation, antimigratory effects, DNA damage and cell cycle arrest in human lung cancer cell (H1299) [6]. The above-mentioned results indicate that (–)-anonaine has cytotoxic activity (Scheme 1).

Scheme 1. The possible mechanism of action of (–)-anonaine-induced apoptosis and cell cycle arrest in cancer cells.



3. Vasorelaxation Activity

Reports have shown that aporphine alkaloids display a variety of different pharmacological activites in cardiovascular system [16,20,26]. (–)-Anonaine has Ca²⁺ channel blocking activity through voltage-operated channel and α_1 -adrenoceptor blocking activity in isolated rat thoracic aorta [20]. Recently, a study has shown that the affinities of (–)-anonaine for α_1 -adrenoceptor subtypes are in the order $\alpha_{1A} > \alpha_{1D} > \alpha_{1B}$ without inhibition phosphodiesterase enzymatic activity [16]. Further, this study confirms that α_1 -adrenoceptor subtypes selectivity of aporphine alkaloids can be modulated by the position of free hydroxyl (R2) and N-methyl (R1) substituents on the aporphine structure (Figure 1B) [16].

4. Antioxidative Activity

Oxidative stress is an imbalance of prooxidants and antioxidants in the organism. The oxidative stress can contribute to inflammation, heart disease, hypertension, various neurodegenerative diseases, and cancers. Anti-oxidative capacity of anonaine has been studied as a potential inhibitor of lipid peroxidation stimulated by $Fe^{2+}/cysteine$ in rat liver microsomal fractions [25]. The antioxidation activity of anonaine was also evaluated monitoring inhibition of microsomal lipid peroxidation induced by $Fe^{2+}/ascorbate$, $CCl_4/NADPH$ or Fe^{3+} ADP/NADPH [21]. However, one study demonstrated that anonaine increased deoxyribose degradation by generated hydroxyl radical. This effect was determined by thiobarbituric acid method in the incubation medium Fe^{3+} -EDTA and H_2O_2 [22].

5. Central Nervous System (CNS) Activity

Depression is a common mental disorder all over the World. Several species of Annonaceae are used in traditional medicine because of their anti-anxiety, anticonvulsant, and tranquilizing properties [2]. Previous study has shown that (–)-anonaine has good selectivity for ³H-dopamine uptake. The affinity of (–)-anonaine at dopamine D₁ ³H-SCH 23390 and D₂ ³H-raclopride binding sites was low [19]. (–)-Anonaine displays dopamine uptake inhibitory properties. 5-HT_{1A} receptor plays an important role in depressive disorders. One study has shown that 1,2-dimethoxy-5,6,6a,7-tetrahydro-4H-dibenzoquinoline-3,8,9,10-tetraol, (–)-anonaine, liriodenine, and nornuciferine are the main constituents of the aerial parts of *Annona cherimola* [2]. These main constituents produced antidepression-like effects due to the 5-HT_{1A} receptor agonistic activity of (–)-anonaine and nornuciferine [2]. These results indicate that (–)-anonaine displays dopamine uptake inhibitory and 5-HT_{1A} agonistic activity with anti-depressant activity.

Another study reported that (–)-anonaine at 0.05 μ M reduced tyrosine hydroxylase (TH) and aromatic L-amino acid decarboxylase (AADC) activity [13]. In addition, (–)-anonaine at 0.05 μ M reduced L-DOPA (50 μ M and 100 μ M)-induced increase in dopamine content without enhancing L-DOPA-induced cell death in PC12 cells at 24 h [13].

6. Antiparasitic Activity and Antimicrobial Activity

Plasmodium falciparum is the cause of malaria, a life-threatening disease for thousands of years all around the World, particularly in Africa. The drug resistance is reducing the therapeutic efficiency for the treatment malarial and parasite. The *in vitro* antiplasmodial activity of (–)-anonaine was examined [5,32]. One study has reported that (–)-anonaine has antiplasmodial activity against both chloroquine sensitive D10 strain (IC₅₀ values of 25.9 ± 0.2 μ M) and chloroquine resistant D12 strain of *Plasmodium falciparum* (IC₅₀ values of 19.6 ± 1.1 μ M) with low cytotoxicity in a Chinese Hamster Ovarian cell line (CHO) [5]. Another study indicated that (–)-anonaine has antiplasmodial activity by *in vitro* radiometric *Plasmodium falciparum* growth inhibition assay (IC₅₀ values of 7 ± 2 μ M) [32].

The antimicrobial effects of (+)-anonaine have been described in several studies, however, the exact mechanism of action remains unclear [24,27,28]. Studies have shown that (+)-anonaine has strong inhibitory activities against *Bacillus cereus*, *Escherichia coli*, *Micrococcus* sp., *Staphylococcus aureus* and *S. epidermidis* and displays anti-fungus activities against *Trichophyton rubrum* and *Microsporum gypseum* growth [24,27,28].

7. Conclusions

With the current information, it is evident that anonaine has interesting pharmacological functions, including vasorelaxant, antbacterial, antifungal, antioxidative, anticancer and antidepressant effects. In addition, one approved U.S. patent reports that anonaine also has utility in the prevention and treatment of gastrointestinal dyskinetic diseases (US patent number US7198804) [33]. However, there is lack of correlation between *in vitro* and *in vivo* studies on the effects of anonaine Toxicity studies are missing too. For this reason, extensive pharmacological, chemical experiments and metabolism studies should be undertaken. Last but not least, this article aims to provide useful information about anonaine for researchers in this field.

Acknowledgments

This investigation was supported by a grant from the Fooyin University.

Conflict of Interest

The authors declare no conflict of interest.

References

- 1. Wang, H.M.; Lo, W.L.; Huang, L.Y.; Wang, Y.D.; Chen, C.Y. Chemical constituents from the leaves of Michelia alba. *Nat. Prod. Res.* **2010**, *24*, 398–406.
- 2. Martinez-Vazquez, M.; Estrada-Reyes, R.; Araujo Escalona, A.G.; Ledesma Velazquez, I.; Martinez-Mota, L.; Moreno, J.; Heinze, G. Antidepressant-like effects of an alkaloid extract of the aerial parts of Annona cherimolia in mice. *J. Ethnopharmacol.* **2012**, *139*, 164–170.
- Costa, E.V.; da Cruz, P.E.; de Lourenco, C.C.; de Souza Moraes, V.R.; de Lima Nogueira, P.C.; Salvador, M.J. Antioxidant and antimicrobial activities of aporphinoids and other alkaloids from the bark of Annona salzmannii A. DC. (Annonaceae). *Nat. Prod. Res.* 2012, 27, 1002–1006.
- 4. Yeh, Y.T.; Huang, J.C.; Kuo, P.L.; Chen, C.Y. Bioactive constituents from Michelia champaca. *Nat. Prod. Commun.* **2011**, *6*, 1251–1252.
- Graziose, R.; Rathinasabapathy, T.; Lategan, C.; Poulev, A.; Smith, P.J.; Grace, M.; Lila, M.A.; Raskin, I. Antiplasmodial activity of aporphine alkaloids and sesquiterpene lactones from Liriodendron tulipifera L. *J. Ethnopharmacol.* 2011, *133*, 26–30.
- Chen, B.H.; Chang, H.W.; Huang, H.M.; Chong, I.W.; Chen, J.S.; Chen, C.Y.; Wang, H.M. (-)-Anonaine induces DNA damage and inhibits growth and migration of human lung carcinoma h1299 cells. *J. Agric. Food Chem.* 2011, 59, 2284–2290.
- 7. Mohamed, S.M.; Hassan, E.M.; Ibrahim, N.A. Cytotoxic and antiviral activities of aporphine alkaloids of Magnolia grandiflora L. *Nat. Prod. Res.* **2010**, *24*, 1395–1402.
- 8. Hu, R.; Dai, X.; Lu, Y.; Pan, Y. Preparative separation of isoquinoline alkaloids from Stephania yunnanensis by pH-zone-refining counter-current chromatography. *J. Chromatogr. B* **2010**, *878*, 1881–1884.
- Garro, H.A.; Juri Ayub, M.; Nieto, M.; Lucero Estrada, C.; Pungitore, C.R.; Tonn, C.E. The trypanocidal activity of the alkaloid oliverine involves inhibition of DNA synthesis. *Cell Mol. Biol. (Noisy-le-grand)* 2010, 56, OL1318–OL1323.
- Costa, E.V.; Pinheiro, M.L.; Barison, A.; Campos, F.R.; Salvador, M.J.; Maia, B.H.; Cabral, E.C.; Eberlin, M.N. Alkaloids from the bark of Guatteria hispida and their evaluation as antioxidant and antimicrobial agents. *J. Nat. Prod.* 2010, *73*, 1180–1183.
- Alias, A.; Hazni, H.; Jaafar, F.M.; Awang, K.; Ismail, N.H. Alkaloids from Fissistigma latifolium (Dunal) Merr. *Molecules* 2010, *15*, 4583–4588.
- 12. Sashidhara, K.V.; Singh, S.P.; Shukla, P.K. Antimicrobial evaluation of clerodane diterpenes from Polyalthia longifolia var. pendula. *Nat. Prod. Commun.* **2009**, *4*, 327–330.
- 13. Lee, J.J.; Jin, C.M.; Kim, Y.K.; Ryu, S.Y.; Lim, S.C.; Lee, M.K. Effects of anonaine on dopamine biosynthesis and L-DOPA-induced cytotoxicity in PC12 cells. *Molecules* **2008**, *13*, 475–487.

- Correche, E.R.; Andujar, S.A.; Kurdelas, R.R.; Gomez Lechon, M.J.; Freile, M.L.; Enriz, R.D. Antioxidant and cytotoxic activities of canadine: Biological effects and structural aspects. *Bioorg. Med. Chem.* 2008, 16, 3641–3651.
- 15. Chen, C.Y.; Liu, T.Z.; Tseng, W.C.; Lu, F.J.; Hung, R.P.; Chen, C.H.; Chen, C.H. (–)-Anonaine induces apoptosis through Bax- and caspase-dependent pathways in human cervical cancer (HeLa) cells. *Food Chem. Toxicol.* **2008**, *46*, 2694–2702.
- 16. Valiente, M.; D'Ocon, P.; Noguera, M.A.; Cassels, B.K.; Lugnier, C.; Ivorra, M.D. Vascular activity of (–)-anonaine, (–)-roemerine and (–)-pukateine, three natural 6a(R)-1,2-methylenedioxyaporphines with different affinities for alpha1-adrenoceptor subtypes. *Planta Med.* **2004**, *70*, 603–609.
- 17. Sette, I.M.; da-Cunha, E.V.; Barbosa-Filho, J.M.; da-Silva, M.S. Tetrahydroprotoberberine and aporphine alkaloids from rollinia leptopetala. *Pharm. Biol.* **2000**, *38*, 318–320.
- 18. Hasrat, J.A.; De Bruyne, T.; De Backer, J.P.; Vauquelin, G.; Vlietinck, A.J. Isoquinoline derivatives isolated from the fruit of Annona muricata as 5-HTergic 5-HT1A receptor agonists in rats: unexploited antidepressive (lead) products. *J. Pharm. Pharmacol.* **1997**, *49*, 1145–1149.
- Protais, P.; Arbaoui, J.; Bakkali, E.H.; Bermejo, A.; Cortes, D. Effects of various isoquinoline alkaloids on *in vitro* 3H-dopamine uptake by rat striatal synaptosomes. *J. Nat. Prod.* 1995, 58, 1475–1484.
- Chulia, S.; Ivorra, M.D.; Cave, A.; Cortes, D.; Noguera, M.A.; D'Ocon, M.P. Relaxant activity of three aporphine alkaloids from Annona cherimolia on isolated aorta of rat. *J. Pharm. Pharmacol.* 1995, 47, 647–650.
- 21. Ubeda, A.; Montesinos, C.; Paya, M.; Terencio, C.; Alcaraz, M.J. Antioxidant action of benzylisoquinoline alkaloids. *Free Radic. Res. Commun.* **1993**, *18*, 167–175.
- 22. Ubeda, A.; Montesinos, C.; Paya, M.; Alcaraz, M.J. Iron-reducing and free-radical-scavenging properties of apomorphine and some related benzylisoquinolines. *Free Radic. Biol. Med.* **1993**, *15*, 159–167.
- 23. Yang, X.J.; Xu, L.Z.; Sun, N.J.; Wang, S.C. Studies on the chemical constituents of Annona squamosa. *Yao Xue Xue Bao* **1992**, *27*, 185–190.
- Paulo Mde, Q.; Barbosa-Filho, J.M.; Lima, E.O.; Maia, R.F.; Barbosa Rde, C.; Kaplan, M.A. Antimicrobial activity of benzylisoquinoline alkaloids from Annona salzmanii D.C. *J. Ethnopharmacol.* 1992, *36*, 39–41.
- 25. Martinez, L.A.; Rios, J.L.; Paya, M.; Alcaraz, M.J. Inhibition of nonenzymic lipid peroxidation by benzylisoquinoline alkaloids. *Free Radic. Biol. Med.* **1992**, *12*, 287–292.
- 26. Cortes, D.; Torrero, M.Y.; Pilar D'Ocon, M.; Luz Candenas, M.; Cave, A.; Hadi, A.H. Norstephalagine and atherospermidine: Two smooth muscle relaxant aporphines from Artabotrys maingayi. *J. Nat. Prod.* **1990**, *53*, 503–508.
- 27. Tsai, I.L.; Liou, Y.F.; Lu, S.T. Screening of isoquinoline alkaloids and their derivatives for antibacterial and antifungal activities. *Gaoxiong Yi Xue Ke Xue Za Zhi* **1989**, *5*, 132–145.
- 28. Villar, A.; Mares, M.; Rios, J.L.; Canton, E.; Gobernado, M. Antimicrobial activity of benzylisoquinoline alkaloids. *Pharmazie* **1987**, *42*, 248–250.
- 29. Ohiri, F.C.; Verpoorte, R.; Baerheim Svendsen, A. Alkaloids from Chasmanthera dependens. *Planta Med.* **1982**, *46*, 228–230.

- 30. Zelenski, S.G. Alkaloids of Nelumbo lutea (Wild.) pers. (Nymphaeaceae). J. Pharm. Sci. 1977, 66, 1627–1628.
- Barton, D.H.; Bhakuni, D.S.; Chapman, G.M.; Kirby, G.W. Phenol oxidation and biosynthesis. XV. The biosynthesis of roemerine, anonaine, and mecambrine. *J. Chem. Soc. Perkin Trans.* 1 1967, 21, 2134–2140.
- Levrier, C.; Balastrier, M.; Beattie, K.D.; Carroll, A.R.; Martin, F.; Choomuenwai, V.; Davis, R.A. Pyridocoumarin, aristolactam and aporphine alkaloids from the Australian rainforest plant Goniothalamus australis. *Phytochemistry* 2013, *86*, 121–126.
- 33. Cho, B.W.; Jin, M.; Jun, H.J.; Kim, S. Crude drug composition for preventing and treating gastrointestinal dyskinetic diseases. U.S. Patent 7198804, 2007.

© 2013 by the authors; licensee MDPI, Basel, Switzerland. This article is an open access article distributed under the terms and conditions of the Creative Commons Attribution license (http://creativecommons.org/licenses/by/3.0/).