

Article

Total Synthesis of Six 3,4-Unsubstituted Coumarins

Wenqing Gao¹, Qingyong Li^{1,2,*}, Jian Chen¹, Zhichao Wang¹ and Changlong Hua¹

- Key Laboratory of Forest Plant Ecology, Ministry of Education, Northeast Forestry University, Harbin 150040, China; E-Mails: gaowenqing1314@126.com (W.G.); 18042486759@189.com (J.C.); wzc870715@163.com (Z.W.); ghe521@163.com (C.H.)
- ² College of Pharmaceutical Science, Zhejiang University of Technology, Hangzhou 310014, China
- * Author to whom correspondence should be addressed; E-Mails: liqy@zjut.edu.cn or li_qingyong@126.com; Tel.: +86-571-8832-0984.

Received: 28 October 2013; in revised form: 8 December 2013 / Accepted: 10 December 2013 / Published: 13 December 2013

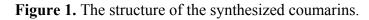
Abstract: In this article we describe a new methodology for the total synthesis of 3,4-unsubstituted coumarins from commercially available starting materials. Six examples were prepared, including five naturally occurring coumarins—7-hydroxy-6,8-dimethoxy-coumarin (isofraxidin), 7-hydroxy-6-methoxycoumarin (scopoletin), 6,7,8-trimethoxy-coumarin, 6,7-dimethoxycoumarin (scoparone), and 7,8-dihydroxycoumarin (daphnetin) and one synthetic coumarin, 7-hydroxy-6-ethoxycoumarin. Moreover, five important *o*-hydroxybenzaldehyde intermediates were also obtained, namely 2,4-dihydroxy-3,5-dimethoxybenzaldehyde, 2,4-dihydroxy-5-methoxybenzaldehyde, 5-ethoxy-2,4-dihydroxybenzaldehyde, 2-hydroxy-3,4,5-trimethoxybenzaldehyde, and 2-hydroxy-4,5-dimethoxybenzaldehyde. The method developed herein involves just three or four steps and allows for the rapid synthesis of these important molecules in excellent yields. This is the first synthesis of 6,7,8-trimethoxycoumarin and 7-hydroxy-6-ethoxycoumarin.

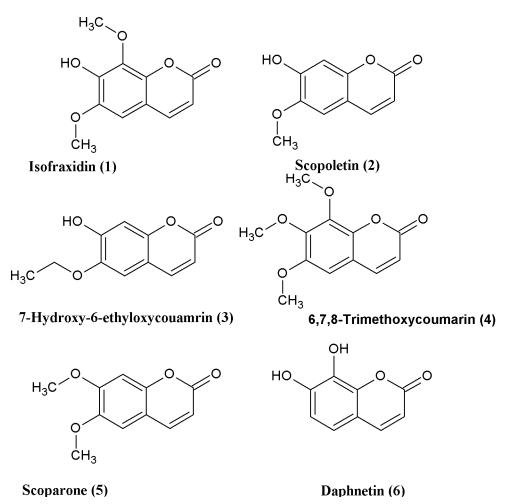
Keywords: 3,4-unsubstituted coumarins; *o*-hydroxybenzaldehyde derivatives; 6,7,8-trimethoxycoumarin; 7-hydroxy-6-ethoxycoumarin

1. Introduction

Coumarins (2*H*-1-chromene-2-ones) are abundant in Nature and are common motifs found in drugs, dyes, spices, and agricultural chemicals. In particular, 3,4-unsubstituted coumarins are the most

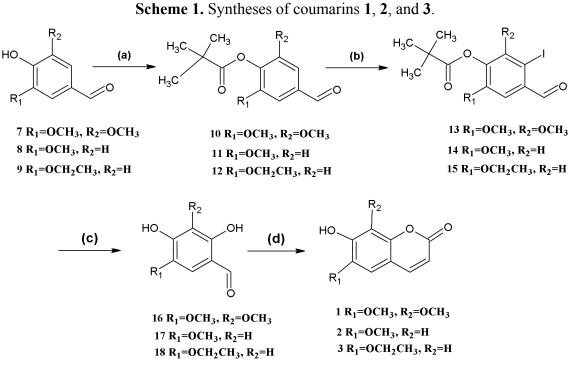
common naturally occurring coumarins, which show potential antimalarial [1], antioxidant [2–6], antimicrobial [7], anti-inflammatory [8], and antitumor [9–11] activity, however, their abundance in plants is very low and the purification processes are complex. Therefore, various methods have been developed for the total synthesis of coumarins [11–22], including the Perkin [23], Pechmann [24], and Knoevenagel reactions [25]. These reactions mostly lead to coumarins with substituents at the 3- or 4-position. A one-pot Wittig reaction/cyclization has been adopted by de Kimpe for the synthesis of 3,4-unsubstituted coumarins [26]. Herein, we report the highly efficient total synthesis of five naturally occurring coumarins, as well as a synthetic 3,4-unsubstituted coumarin (Figure 1). To the best of our knowledge, this is the first report on the total synthesis of coumarins **3** and **4**.





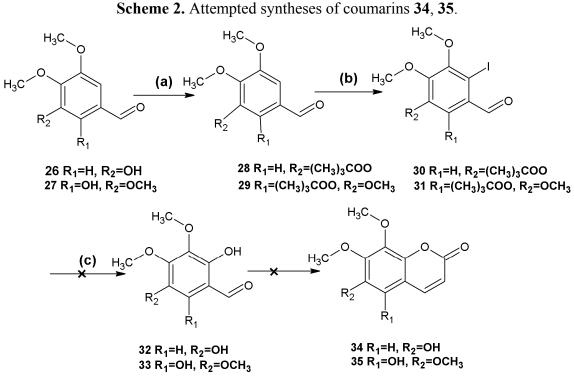
2. Results and Discussion

Coumarins 1, 2, and 3 were synthesized from simple starting materials (Scheme 1). The hydroxyl group was protected using pivaloyl chloride [27] to give the corresponding products in 100% yield. These compounds were then iodinated in 80%, 77%, 80% yields, respectively, using *N*-iodo-succinimide [28,29], followed by hydrolysis using cuprous oxide, pyridine-2-aldoxime, tetrabutylammonium bromide, and cesium hydroxide [30]. The resulting *o*-hydroxybenzaldehydes were finally reacted with ethyl (triphenylphosphoranylidene) acetate in *N*,*N*-diethylaniline, forming coumarins 1, 2, and 3 as described above [26].



Reagents and conditions: (a) (CH₃)₃COCl, DMAP, Et₃N, CH₂Cl₂; (b) **10** NIS, CF₃COOH, CH₃CN, reflux; **11,12** *N*-iodosuccinimide (NIS), CF₃SO₃H, MeOH; (c) CsOH, *syn*-2-pyridinealdoxime, Cu₂O, Bu₄NBr, N₂, H₂O; (d) (C₆H₅)₃P=CHCOOCH₂CH₃, Et₂NPh, N₂, reflux.

It was envisaged that this method could be applied to the synthesis of 6,7-dimethoxy-8-hydroxycoumarin (**34**) and 5,6,7,8-tetrahydroxycoumarin (**35**) (Scheme 2).

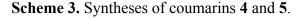


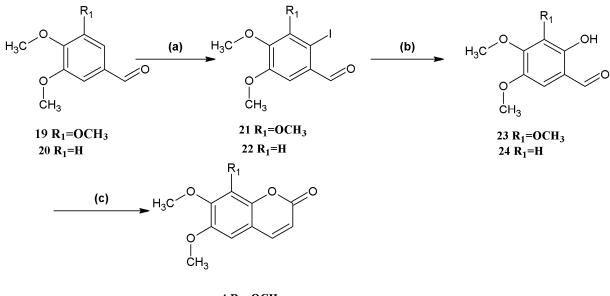
Reagents and conditions: (a) **26** (CH₃)₃COCl, DMAP, Et₃N, CH₂Cl₂; **27** MeSO₄, K₂CO₃, CH₃CN; (b) **28** NIS, CF₃COOH, CH₃CN, reflux; **29** NIS, CF₃SO₃H, MeOH; (c) CsOH, *syn*-2-pyridinealdoxime, Cu₂O, Bu₄NBr, N₂, H₂O.

15615

Protection of the hydroxyl groups using pivaloyl chloride and iodination of the resulting compounds proceeded as expected, but hydrolysis of the iodo-compounds **30** and **31** failed to afford the desired products **32** and **33**. It was presumed that both electronic effects and steric hindrance of the three methoxy groups and the hydroxyl group at the *ortho* position of **30** and **31** affected the success of these reactions.

Synthesis of coumarins 4 and 5 (Scheme 3) began with the iodination of 3,4,5-trimethoxybenzaldehyde (19) and veratraldehyde (20), respectively, both in 99% yield. Hydrolysis of 2-iodo-3,4,5-trimethoxybenzaldehyde (21) and 2-iodo-4,5-dimethoxybenzaldehyde (22) afforded 2-hydroxy-3,4,5-trimethoxybenzaldehyde (23) and 2-hydroxy-4,5-dimethoxybenzaldehyde (24) in 83% and 85% yield, respectively. Finally, the *o*-hydroxybenzaldehydes 23 and 24 were converted to the corresponding coumarins 4 and 5. The overall yield of 4 and 5 was higher compared to that of compounds 1–3.



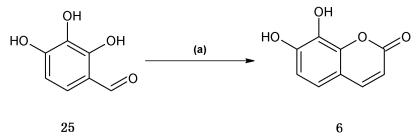


4 R₁=OCH₃ 5 R₁=H

Reagents and conditions: (a) **19** NIS, CF₃COOH, CH₃CN, reflux; **20** NIS, CF₃SO₃H, MeOH; (b) CsOH, *syn*-2-pyridinealdoxime, Cu₂O, Bu₄NBr, N₂, H₂O; (c) (C₆H₅)₃P=CHCOOCH₂CH₃, Et₂NPh, N₂, reflux.

Finally, daphnetin (6) was synthesized using the one-pot Wittig/cyclization reaction from commercially available 2,3,4-trihydroxybenzaldhyde in 65% yield (Scheme 4).

Scheme 4. Synthetic procedures of coumarin 6.



Reagents and conditions: (a) (C₆H₅)₃P=CHCOOCH₂CH₃, Et₂NPh, N₂, reflux.

This result for daphnetin (6) was identical compared to the previously reported synthesis [26]. Similarly for scopoletin (2), the overall yield of 50.4% (for four steps) is comparable to that of the previously reported synthesis (52.8%) [24]. However, for isofraxidin (1) and scoparone (5), the yields of 57.6% and 77.4% are significantly higher compared to those obtained previously [23,25]. The key step in this novel method is the hydrolysis of the iodinated compound, as substituents on the phenyl group have a great influence on this reaction. Activating groups can reduce the probability of hydrolysis and steric hindrance at the *ortho* position also influences the reaction.

3. Experimental

All solvents and commercially available reagents were purchased from the suppliers and used without further purification. ¹H-NMR and ¹³C-NMR spectra were recorded using Bruker DPX 500 (Bruker, Billerica, MA, USA) and 300 spectrometers, respectively. Spectra were recorded in CDCl₃ and DMSO solutions and chemical shifts are reported in parts per million (ppm) relative to tetramethylsilane (TMS) as the standard. IR spectra were recorded on an Infinity Spectrum One spectrophotometer (Shimadzu, Kyoto, Japan). Mass spectra (Applied Biosystems, Toronto, Canada) were recorded on an Agilent 1100 Series VS (ES, 4000 V) mass spectrometer. Melting points were measured using a Büchi B-450 apparatus (Shanghaishenguang, Shanghai, China). Flash chromatography was performed with ACROS silica gel (particle size 0.030–0.040 mm, pore diameter ca. 6 nm) using a glass column.

3.1. General Procedure for the Synthesis of Coumarins 1-6

The appropriate *o*-hydroxybenzaldehyde (1 mmol) and ethyl(triphenylphosphoranylidene) acetate (1.2 mmol) were dissolved in *N*,*N*-diethylaniline (1.5 mL) and the resulting mixture was stirred under a N₂ atmosphere and reflux for 15 min. The solvent was removed under reduced pressure (1 mmHg, 52 °C) and the resulting brown oil was purified by column chromatography (petroleum ether-ethyl acetate, 3:1).

7-*Hydroxy*-6,8-*dimethoxy*-2*H*-*chromen*-2-*one* (*Isofraxidin*, **1**). Yellow solid. Yield: 80%. mp (°C): 147–148.5 (lit. 148–149) [13]. ¹H-NMR (500 MHz, CDCl₃): 3.95 (s, 3H, OCH₃), 4.10 (s, 3H, OCH₃), 6.16 (s, 1H, Ar), 6.29 (d, J = 9.5 Hz, 1H, 3-CH), 6.66 (s, 1H, OH), 7.60 (d, J = 9.5 Hz, 1H, 4-CH); ¹³C-NMR (75 MHz, CDCl₃) 56.6 (OCH₃), 61.2 (OCH₃), 105.0 (C-5), 110.7 (C-4a), 112.5 (C-3), 135.2 (C-8), 143.5 (C-7), 144.5 (C-8a), 145.3 (C-4), 146.1 (C-6), 160.6 (C-2); IR (KBr, cm⁻¹) 1699 (C=O), 1570 (C=C), 3327 (br, OH); HRMS (EI): *m/z* 223 [M+H⁺].

7-*Hydroxy-6-methoxy-2H-chromen-2-one* (*Scopoletin*, **2**). Yellow solid. Yield: 85%. mp (°C): 202.7–204.4 (lit. 204) [15]. ¹H-NMR (500 MHz, CDCl₃): 3.82 (s, 3H, OCH₃), 6.23 (d, J = 9.5 Hz, 1H, 3-CH), 6.79 (s, 1H, Ar), 7.23 (s, 1H, Ar), 7.92 (d, J = 9.5 Hz, 1H, 4-CH), 10.33 (s, 1H, OH); ¹³C-NMR (75 MHz, CDCl₃) 56.4 (OCH₃), 103.2 (C-8), 110.0 (C-5), 111.0 (C-3), 112.1 (C-4a), 144.9 (C-4), 145.7 (C-6), 150.0 (C-7), 151.6 (C-8a), 161.1 (C-2); IR (KBr, cm⁻¹) 1558 (C=C), 1683 (C=O), 3334 (br, OH). HRMS (EI): *m/z* 193 [M+H⁺].

7-*Hydroxy-6-ethoxy-2H-chromen-2-one* (**3**). Yellow solid. Yield: 80%. mp (°C): 138.5–142.0. ¹H-NMR (500 MHz, CDCl₃): 1.37 (t, J = 7.0 Hz, 3H, CH₃), 4.06 (q, J = 7.0 Hz, 2H, OCH₂-), 6.23 (d, J 9.5 Hz, 1H, 3-CH), 6.81 (s, 1H, Ar), 7.90 (d, J = 9.5 Hz, 1H, 4-CH), 10.27 (s, 1H, CHO); ¹³C-NMR (75 MHz, CDCl₃) 15.1 (CH₃), 64.8 (-CH₂O-), 103.2 (C-8), 111.0 (C-5), 111.2 (C-3), 112.1 (C-4a), 144.8 (C-4), 144.9 (C-6), 149.9 (C-7), 151.9 (C-8a), 161.1 (C-2); IR (KBr, cm⁻¹) 1558 (C=C), 1699 (C=O), 1716, 3383 (br, OH); HRMS (EI): *m/z* 207 [M+H⁺].

6,7,8-Trimethoxy-2H-chromen-2-one (Dimethylfraxetin, 4). Yellow solid. Yield: 81%. mp (°C): 103.8–104.5 (lit. 104–105) [31]. ¹H-NMR (500 MHz, CDCl₃): 3.91 (s, 3H, OCH₃), 4.00 (s, 3H, OCH₃), 4.04 (s, 3H, OCH₃), 6.35 (d, J = 9.5 Hz,1H, 3-CH), 6.69 (s, 1H, Ar), 7.63 (d, J = 9.5 Hz, 1H, 4-CH); ¹³C-NMR (75 MHz, CDCl₃) 56.3 (OCH₃), 61.5 (OCH₃), 61.8 (OCH₃), 103.7 (C-5), 114.3 (C-4a), 115.2 (C-8), 141.2 (C-6), 143.1 (C-7), 143.5 (C-4), 145.9 (C-8), 150.1 (C-8a), 160.5 (C-2); IR (KBr, cm⁻¹) 1566 (C=C), 1716 (C=O). HRMS (EI): *m/z* 237 [M+H⁺].

6,7-Dimethoxy-2H-chromen-2-one (Scoparone, **5**). Yellow solid. Yield: 91%. mp (°C): 142.6–148.4 (lit. 145–146) [18]. ¹H-NMR (500 MHz, CDCl₃): 3.81 (s, 3H, OCH₃), 3.87 (s, 3H, OCH₃), 6.30 (d, J = 9.5 Hz, 1H, 3-CH), 7.07 (s, 1H, Ar), 7.25 (s, 1H, Ar), 7.955 (d, J = 9.5 Hz, 1H, 4-CH); ¹³C-NMR (75 MHz, CDCl₃) 56.3 (OCH₃), 56.6 (OCH₃), 100.5 (C-8) 109.3 (C-5), 111.6 (C-4a), 113.1 (C-3), 144.8 (C-6), 146.3 (C-4), 149.9 (C-8a), 153.0 (C-7), 161.0 (C-2); IR (KBr, cm⁻¹) 1516 (C=C), 1558, 1708 (C=O), 1616, 3566 (br, OH). HRMS (EI): *m/z* 207 [M+H⁺].

7,8-Dihydroxy-2H-chromen-2-one (Daphnetin, **6**). Yellow solid. Yield: 65%. mp (°C): 265.7–267.2 (lit. 265–268) [21]. ¹H-NMR (500 MHz, CDCl₃): 6.20 (d, J = 6.5 Hz, 1H, 3-CH), 6.81 (s, 1H, Ar), 7.03 (s, 1H, Ar), 7.91 (d, J = 7.0 Hz, 1H, 4-CH), 9.79 (d, J = 7.0 Hz, 1H, OH), 9.80 (d, J = 7.0Hz, 1H, OH); ¹³C-NMR (75 MHz, CDCl₃) 111.7 (C-3), 112.5 (C-4a), 112.9 (C-6), 119.3 (C-5), 132.6 (C-8), 144.2 (C-8a), 145.6 (C-4), 150.1 (C-7), 160.9 (C-2); IR (KBr, cm⁻¹) 1674 (C=O), 1508 (C=C), 1589. HRMS (EI): m/z 179 [M+H⁺].

3.2. General Procedure for the Synthesis of Compounds 10–12

The corresponding phenol (3 mmol) was dissolved in dichloromethane (5 mL) and 4-dimethylamiopyridine (0.1 mmol) was added. The reaction was stirred for 0.5 h before addition of pivaloyl chloride (6 mmol) followed by dropwise addition of triethylamine (6 mmol). The reaction mixture was stirred at room temperature for 2 h. The reaction solution was poured into dichloromethane (100 mL) and washed with saturated sodium chloride solution (2×100 mL) and saturated sodium bicarbonate solution (2×100 mL). The organic phase was collected, dried over anhydrous magnesium sulfate, and filtered, and then the solvent was removed *in vacuo* to obtain compounds **10–12**.

4-Formyl-2,6-dimethoxyphenyl-2,2-dimethylpropanoate (**10**, C₁₄H₁₈O₅). Yellow solid. Yield 100%. mp (°C): 108–110.9. ¹H-NMR (CDCl₃, 500 MHz): 1.39 (s, 9H, C(CH₃)₃), 3.88 (s, 6H, OCH₃), 7.14 (s, 2H, Ar), 9.91 (s, 1H, CHO); ¹³C-NMR (75 MHz, CDCl₃) 27.2 (CH₃), 29.7 (CH₃),

39.2 (CC=O), 56.37 (2 × OCH₃), 106.2 (C-3,5) 134.1 (C-1), 134.4 (C-4), 153.0 (C-2,6), 175.8 (C=O), 191.2 (CHO); IR (KBr, cm⁻¹) 1751 (C=O), 1691, 1608; MS (EI): *m/z* 267 [M+H⁺].

4-Formyl-2-methoxyphenyl-2,2-dimethylpropanoate (**11**, C₁₃H₁₆O₄). White solid. Yield: 100%. mp (°C): 83.8–95.0. ¹H-NMR (500 MHz, CDCl₃): 1.38 (s, 9H, C(CH₃)), 3.88 (s, 3H, OCH₃), 7.19 (d, J = 7.5Hz, 1H, Ar), 7.46 (s, 1H, Ar), 7.48 (d, J = 7.5 Hz, 1H, Ar), 9.95 (s, 1H, CHO); ¹³C-NMR (75 MHz, CDCl₃) 27.2 (3 × CH₃), 39.2(CC=O), 56.1 (OCH₃), 110.8 (C-2), 123.4 (C-6), 124.8 (C-5), 135.1 (C-1), 145.6 (C-4), 152.1 (C-3), 176.1 (-COO-), 191.2 (CHO); IR (KBr, cm⁻¹) 1689 (C=O), 1749. MS (EI): *m/z* 237 [M+H⁺].

2-*Ethoxy-4-formylphenyl-2,2-dimethylpropanoate* (**12**, $C_{14}H_{18}O_4$). White solid. Yield: 100%. mp (°C): 83.8–85.3. ¹H-NMR (500 MHz, CDCl₃): 1.38 (s, 9H, C(CH₃)₃), 1.41 (d, *J* = 7.0 Hz, 3H, CH₃), 4.10 (t, *J* = 7.0 Hz, 2H, OCH₂-), 7.19 (d, *J* = 8.5 Hz, 1H, Ar), 7.46 (s, 1H, Ar), 7.46 (d, *J* = 7.0 Hz, 1H, Ar), 9.93 (s, 1H, CHO); ¹³C-NMR (75 MHz, CDCl₃) 14.6 (CH₃), 27.2 (CH₃), 39.2 (CC=O), 64.5 (-OCH₂-), 111.4 (C-2), 123.3 (C-6), 124.6 (C-5), 135.0 (C-1), 145.6 (C-4), 151.4 (C-3), 176.0 (C=O), 191.2 (CHO); IR (KBr, cm⁻¹) 1699 (C=O), 1602; MS (EI): *m/z* 251 [M+H⁺].

3.3. General Procedure for the Synthesis of 13, 21, 22.

The appropriate benzaldehyde (3 mmol) was dissolved in acetonitrile (5 mL) and *N*-iodosuccinimide (6 mmol) was added. Trifluoroacetic acid (0.3 μ mol) was then added dropwise and the reaction mixture was heated under reflux for 6 h. After cooling to room temperature, the reaction solution was quenched by the addition of sodium sulfite (3 mmol) and stirred for five minutes. Subsequently, CH₂Cl₂ (100 mL) was added and the solution was extracted with saturated sodium chloride solution (3 × 100 mL). The organic phase was collected, dried over anhydrous magnesium sulfate, and filtered, and the solvent was removed *in vacuo*. Column chromatography (petroleum ether-ethyl acetate, 40:1) afforded the corresponding iodinated compound.

4-Formyl-3-iodo-2,6-dimethoxyphenyl-2,2-dimethylpropanoate (**13**, C₁₄H₁₇O₅). Yellow solid. Yield: 80%. mp (°C): 100.7–102.5. ¹H-NMR (500 MHz, CDCl₃): 1.40 (s, 9H, C(CH₃)₃), 3.86 (s, 3H, OCH₃), 3.85 (s, 3H, OCH₃), 7.37 (s, 1H, Ar), 10.08 (s, 1H, CHO); ¹³C-NMR (75 MHz, CDCl₃) 27.1 (CH₃), 39.3 (CC=O), 56.5 (OCH₃), 61.5 (OCH₃), 90.3 (C-2), 108.6 (C-6), 133.0 (C-4), 139.0 (C-1), 153.0 (C-5), 152.3 (C-3), 175.3 (C=O), 191.0 (C=O), 195.2 (C=O); IR (KBr, cm⁻¹) 1691 (C=O), 1759; MS (EI): *m/z* 393 [M+H⁺].

2-*Iodo-3,4,5-trimethoxybenzaldehyde* (**21**, C₁₀H₁₁O₃). Yellow solid. Yield: 99%. mp (°C): 67.6–68.1. ¹H-NMR (500 MHz, CDCl₃): 3.97 (s, 3H, OCH₃), 3.92 (s, 3H, OCH₃), 3.91 (s, 3H, OCH₃), 7.35 (s, 1H, OCH₃), 10.05 (s, 1H, CHO); ¹³C-NMR (75 MHz, CDCl₃) 61.2 (OCH₃), 61.0 (OCH₃), 56.3 (OCH₃), 91.6 (C-2), 108.6 (C-6), 130.6 (C-1), 147.8 (C-4), 153.0 (C-5), 154.1 (C-3), 195.3 (CHO); IR (KBr, cm⁻¹) 1687 (C=O); MS (EI): *m/z* 323 [M+H⁺].

2-Iodo-4,5-dimethoxybenzaldehyde (**22**, C₉H₉O₂). Yellow solid. Yield: 99%. mp (°C):: 145.1–145.5. ¹H-NMR (500 MHz, CDCl₃): 3.92 (s, 3H, OCH₃), 3.96 (s, 3H, OCH₃), 7.31 (s, 1H, Ar), 7.42 (s, 1H, Ar), 9.87 (s, 1H, Ar); ¹³C-NMR (75 MHz, CDCl₃) 56.1 (OCH₃), 56.5 (OCH₃), 92.8 (C-4), 111.1 (C-5),

121.8 (C-1), 128.4 (C-6), 149.8 (C-3), 154.5 (C-2), 194.9 (CHO); IR (KBr, cm⁻¹) 1672 (C=O); MS (EI): *m/z* 293 [M+H⁺].

3.4. General Procedure for the Synthesis of 14 and 15

The appropriate benzaldehyde (3 mmol) was dissolved in methanol (20 mL) and *N*-iodosuccinimide (6 mmol) was added. Trifluoromethanesulfonic acid (6 mmol) was then added dropwise and the reaction mixture was stirred at room temperature for 6 h. The reaction was quenched by the addition of sodium sulfite and the reaction mixture was stirred for five minutes. Subsequently, dichloromethane (100 mL) was added and the solution was extracted with saturated sodium chloride solution (3×100 mL). The organic phase was collected, dried over anhydrous magnesium sulfate, and filtered; then, the solvent was removed *in vacuo*. Column chromatography (petroleum ether-ethyl acetate, 40:1) afforded the corresponding iodinated compound.

4-Formyl-5-iodo-2-methoxyphenyl-2,2-dimethylpropanoate (**14**, C₁₃H₁₅O₄). Yellow solid. Yield: 77%. mp (°C): 98.4. ¹H-NMR (500 MHz, CDCl₃): 1.36 (s, 9H, C(CH₃)₃), 3.86 (s, 3H, OCH₃), 7.50 (s, 1H, Ar), 7.58 (s, 1H, Ar), 9.96 (s, 1H, CHO); ¹³C-NMR (75 MHz, CDCl₃) 27.1 (3 × CH₃), 39.2 (CC=O), 56.2 (OCH₃), 89.6 (C-2), 112.7 (C-6), 133.2 (C-3), 134.1 (C-1), 145.7 (C-4), 152.3 (C-5), 175.7 (-COO-), 194.9 (CHO); IR (KBr, cm⁻¹) 1693 (C=O), 1751; MS (EI): *m/z* 363 [M+H⁺].

2-*Ethoxy*-4-formyl-5-iodophenyl-2,2-dimethylpropanoate (**15**, C₁₄H₁₇O₄). Yellow solid. Yield: 80%. mp (°C): 81.7–83.8. ¹H-NMR (500 MHz, CDCl₃): 1.37 (s, 9H, C(CH₃)₃), 1.39 (t, J = 7.0 Hz, 3H, -CH₃), 4.08 (q, J = 7.0 Hz, 2H, OCH₂-), 7.47 (s, 1H, Ar), 7.58 (s, 1H, Ar), 9.95 (s, 1H, CHO); ¹³C-NMR (75 MHz, CDCl₃) 14.5 (CH₃), 27.1 (CH₃), 39.2 (CC=O), 64.7 (-OCH₂-), 89.4 (C-2), 113.3 (C-6), 133.1 (C-3), 134.0 (C-1), 145.8 (C-4), 151.6 (C-5), 175.7 (C=O), 195.0 (CHO); IR (KBr, cm⁻¹) 1685 (C=O), 1759; MS (EI): m/z 377 [M+H⁺].

3.5. General Procedure for the Synthesis of 16–18, 23 and 24

To the appropriate iodinated compound (2 mmol) was added Cu₂O (0.1 mmol), pyridine-2-aldoxime (0.2 mmol), tetrabutylammonium bromide (0.4 mmol), cesium hydroxide monohydrate (10 mmol), and water (2 mL) and the mixture was stirred under N₂ atmosphere for 10 h. The reaction mixture was acidified to pH 5–7 with 1 M hydrochloric acid. The aqueous layer was extracted with dichloromethane (3×100 mL). The organic phases were combined, dried over anhydrous magnesium sulfate, and filtered; the solvent was then removed *in vacuo*. Column chromatography (petroleum ether-ethyl acetate: 20:1) afforded the corresponding phenol.

2,4-Dihydroxy-3,5-dimethoxybenzaldehyde (**16**, C₉H₁₀O₅). Yellow solid. Yield: 90%. mp (°C): 87.5–89.8. ¹H-NMR (500 MHz, CDCl₃): 3.91 (s, 3H, OCH₃), 4.01 (s, 3H, OCH₃), 6.41 (s, 1H, Ar), 6.75 (s, 1H, OH), 9.70 (s, 1H, OH), 11.30 (s, 1H, CHO); ¹³C-NMR (75 MHz, CDCl₃) 56.6 (OCH₃), 60.9 (OCH₃), 108.9 (C-6), 112.9 (C-1), 134.6 (C-3), 141.2 (C-4), 146.9 (C-2), 151.6 (C-5), 194.6 (CHO); IR (KBr, cm⁻¹) 3350 (br, OH), 1650 (C=O); MS (EI): *m/z* 199 [M+H⁺]. *2,4-Dihydroxy-5-methoxybenzaldehyde* (**17**, C₈H₈O₄). Yellow solid. Yield: 77%. mp (°C): 152.1–153.2. ¹H-NMR (500 MHz, CDCl₃): 3.92 (s, 3H, OCH₃), 6.41 (s, 1H, Ar), 6.53 (s, 1H, Ar), 6.89 (s, 1H, OH), 9.68 (s, 1H, OH), 11.34 (s, 1H, CHO); ¹³C-NMR (75 MHz, CDCl₃) 56.5 (OCH₃), 103.2 (C-3), 112.9 (C-1), 113.3 (C-6), 140.7 (C-5), 154.4 (C-4), 159.6 (C-2), 193.8 (CHO); IR (KBr, cm⁻¹) 3292 (br, OH), 1635 (C=O); MS (EI): *m/z* 169 [M+H⁺].

5-*Ethoxy-2,4-dihydroxybenzaldehyde* (**18**, C₉H₁₀O₄). Yellow solid. Yield: 77%. mp (°C): 131.8–134.4. ¹H-NMR (500 MHz, CDCl₃): 1.47 (t, J = 7.0 Hz, 3H, CH₃), 4.12 (q, J = 7.0 Hz, 2H, OCH₂-), 6.49 (s, 1H, Ar), 6.53 (s, 1H, Ar), 6.88 (s, 1H, OH), 9.65 (s, 1H, OH), 11.33 (s, 1H, CHO); ¹³C-NMR (75 MHz, CDCl₃) 14.8 (CH₃), 65.3 (-CH₂O), 103.1 (C-3), 113.3 (C-1), 113.9 (C-6), 139.9 (C-5), 154.6 (C-4), 159.5 (C-2), 193.8 (CHO); IR (KBr, cm⁻¹) 1627 (C=O), 1699, 3367 (br, OH); MS (EI): *m/z* 183 [M+H⁺].

2-Hydroxy-3,4,5-trimethoxybenzaldehyde (**23**, C₁₀H₁₂O₄). Yellow solid. Yield: 83%. mp (°C): 46.0–46.6. ¹H-NMR (500 MHz, CDCl₃): 3.87 (s, 3H, OCH₃), 3.94 (s, 3H, OCH₃), 4.05 (s, 3H, OCH₃), 6.78 (s, 1H), 9.78 (s, 1H, OH), 11.01 (s, 1H, CHO); ¹³C-NMR (75 MHz, CDCl₃) 61.4 (OCH₃), 61.1 (OCH₃), 56.5 (OCH₃), 109.2 (C-6), 115.2 (C-1), 141.0 (C-3), 146.3 (C-4), 150.3 (C-2), 151.8 (C-5), 194.9 (CHO); IR (KBr, cm⁻¹) 1641 (C=O), 3240 (br, OH); MS (EI): *m/z* 213 [M+H⁺].

2-Hydroxy-4,5-dimethoxybenzaldehyde (**24**, C₉H₁₀O₃). Yellow solid. Yield: 85%. mp (°C): 105.5–112.8. ¹H-NMR (500 MHz, CDCl₃): 3.88 (s, 3H, OCH₃), 3.94 (s, 3H, OCH₃), 6.48 (s, 1H, Ar), 6.91 (s, 1H, Ar), 9.71 (s, 1H, OH), 11.40 (s, 1H, CHO); ¹³C-NMR (75 MHz, CDCl₃) 56.4 (OCH₃), 56.4 (OCH₃), 100.1 (C-3), 112.9 (C-1), 113.2 (C-6), 143.0 (C-5), 157.2 (C-2), 159.4 (C-4), 194.0 (CHO); IR (KBr, cm⁻¹) 1624 (C=O), 3446 (br, OH); MS (EI): *m/z* 183 [M+H⁺].

4. Conclusions

A novel method for the total synthesis of six coumarins and five important intermediates has been developed. In most cases, the overall yields of these products are higher than those previously reported. Furthermore, this is the first reported total synthesis of 7-hydroxy-6-ethoxycoumarin (3) and 6,7,8-trimethoxycoumarin (4). All of these coumarins and advanced intermediates will be evaluated for their activity, and the results will be reported in due course.

Acknowledgments

This work was financially supported by Fundamental Research Funds for the Central Universities (DL12EA01) and the Heilongjiang Postdoctoral Scientific Research Fund (LBH-Q11182).

Conflicts of Interest

The authors declare no conflict of interest.

References

- Cubukcu, B.; Bray, D.H.; Warhurst, D.C.; Mericli, A.H.; Ozhatay, N.; Sariyar, G. In vitro antimarlarial activity of crude extracts and compounds from Artemisia abrotanum L. Phytother. Res. 1990, 4, 203–204.
- Huang, H.-Y.; Ko, H.-H.; Jin, Y.-J.; Yang, S.-Z.; Shih, Y.-A.; Chen, I.-S. Dihydrochalcone glucosides and antioxidant activity from the roots of *Anneslea fragrans* var. *lanceolata*. *Phytochemistry* 2012, 78, 120–125.
- 3. Shafiullah, K.; Naheed, R.; Nighat, A.; Abdul, M.; Aziz-ur-Rehmana; Lubna, I.; Mehreen, L. Antixoidant constituent from Cotoneaster racemiflora. *J. Asian Nat. Prod. Res.* **2009**, *11*, 44–48.
- 4. Shaw, C.-Y.; Chen, C.-H.; Hsu, C.-C.; Chen, C.-C.; Tsai, Y.-C. Antioxidant properties of scopoletin isolated from *Sinomonium acutum*. *Phytother. Res.* **2003**, *17*, 823–825.
- Thuong, P.T.; Hung, T.M.; Ngoc, T.M.; Ha, D.T.; Min, B.S.; Kwack, S.J.; Kang, T.S.; Choi, J.S.; Bae, K. Antioxidant activity of coumarins from Korean medicinal plants and their structure-activity relationships. *Phytother. Res.* 2010, *24*, 101–106.
- Deianaa, M.; Rosaa, A.; Casua, V.; Cottigliab, F.; Bonsignoreb, L.; Dessia, M.A. Chemical composition and antioxidant activity of extracts from *Daphne gnidium* L. J. Am. Oil Chem. Soc. 2003, 80, 65–70.
- 7. Smyth, T.; Ramachandran, V.N.; Smyth, W.F. A study of the antimicrobial activity of selected naturally occurring and synthetic coumarins. *Int. J. Antimicrob. Ag.* **2009**, *33*, 421–426.
- Niu, X.; Xing, W.; Li, W.; Fan, T.; Hu, H.; Li, Y. Isofraxidin exhibited anti-inflammatory effects *in vivo* and inhibited TNF-α production in LPS-induced mouse peritoneal macrophages *in vitro* via the MAPK pathway. *Int. Immunopharmacol.* 2012, *14*, 164–171.
- Jiménez-Orozco, F.A.; Rosales, A.A.R.; Vega-López, A.; Domínguez-López, M.L.; García-Mondragón, M.J.; Maldonado-Espinoza, A.; Lemini, C.; Mendoza-Patiño, N.; Mandoki, J.J. Differential effects of esculetin and daphnetin on *in vitro* cell proliferation and *in vivo* estrogenicity. *Eur. J. Pharmacol.* 2011, 668, 35–41.
- 10. Liu, H.; Li, Z.; Yu, L.; Zhang, Y. Antitumor activity and mechanisms of scoparone. J. Zhong Guo Yao Li Tong Xun 2005, 22, 40–41.
- 11. Liu, W.; Hua, J.; Zhou, J.; Zhang, H.; Zhu, H.; Cheng, Y.; Gust, R. Synthesis and *in vitro* antitumor activity of novel scopoletin derivatives. *Bioorg. Med. Chem. Lett.* **2012**, *22*, 5008–5012.
- 12. Rouesac, F.; Leclerc, A. An efficient synthesis of isofraxidin. Synth. Commun. 1993, 23, 1147-1153.
- 13. Chen, W. Total synthesis of isofraxidin. Chin. J. Med. Chem. 1996, 6, 269-271.
- 14. Chen, W.A. Convenient total synthesis of isofraxidin, a natural coumarin. *Indian J. Chem. Sect. B* Org. Chem. Incl. Med. Chem. **1996**, *35*, 1085–1087.
- Demyttenaere, J.; Syngel, K.V.; Markusse, A.P.; Vervisch, S.; Debenedetti, S.; de Kimpe, N. Synthesis of 6-methoxy-4*H*-1-benzopyran-7-ol, a character donating component of the fragrance of *Wisteria sinensis*. *Tetrahedron* 2002, *58*, 2163–2166.
- 16. Crosby, D.G. Improved synthesis of scopoletin. J. Org. Chem. 1961, 26, 1215–1217.
- 17. Hauer, H.; Ritter, T.; Grotemeier, G. An improved and large scale synthesis of the natural coumarin scopoletin. *Arch. Pharm.* **1995**, *328*, 737–738.

- Hao, S.; Zong, G.; Wei, Y.; Meng, Z. Synthesis and pesticidal activity of 6,7-dimethoxy coumarin. *J. Qingdao Agric. Univ.* 2007, *24*, 241–244.
- 19. Zhang, S.; Ma, J.; Chen, S.; Li, H.; Xin, J. Improved synthesis techniques of 6,7-dimethoxy coumarin. J. Hebei Univ. Sci. Technol. 2007, 28, 24–28.
- Tanaka, H.; Kato, I.; Ito, K. Total synthesis of daphnetin, a coumarin lignold. *Chem. Pharm. Bull.* 1986, *34*, 628–632.
- 21. Ahmed, B.; Khan, S.A.; Alam, T. Synthesis and antihepatotoxic activity of some heterocyclic compounds containing the 1,4-dioxane ring system. *Pharmazie* **2003**, *58*, 173–176.
- 22. Curini, M.; Epifano, F.; Maltese, F.; Marcotullio, M.C.; Gonzales, S.P.; Rodriguez, C. Synthesis of collinin an antiviral coumarin. *Aust. J. Chem.* **2003**, *56*, 59–60.
- 23. Aslam, K.; Khosa, M.K.; Jahan, N.; Nosheen, S. Synthesis and application of coumarin. *Pak. J. Pharm.* **2010**, *23*, 449–454.
- 24. Mahesh, K.P.; Swapnil, S.M.; Manikrao, M.S. Coumarin synthesises via Pechmann condensation in Lewis acidic chloroaluminate ionic liquid. *Tetrahedron Lett.* **2001**, *42*, 9285–9287.
- Shaabani, A.; Ghadari, R.; Rahmati, A.; Rezayan, A.H. Coumarin synthesis via Knoevenagel Condensation Reation in 1,1,3,3-*N*,*N*,*N*'*N*'-tetramethylguanidinium trifluoroacetate ionic liquid. *J. Iran Chem. Soc.* 2009, *6*, 710–714.
- 26. Harayama, T. Synthtic studies on aromatic heterocyclic compounds. *Pharm. Soc. Japan* **2006**, *126*, 543–564.
- 27. Kraus, G.A.; Cui, W.; Seo, Y.H. The reaction of Aryl triflates and Aryl pivalates with electrophiles. The triflate as a meta-directing group. *Tetrahedron Lett.* **2002**, *43*, 7077–7078.
- 28. Castanet, A.-S.; Colobert, F.; Broutin, P.-E. Mild and regioselective iodination of electron-rich aromatics with *N*-iodosuccinimide and catalytic trifluoroacetic acid. *Tetrahedron Lett.* **2002**, *43*, 5047–5048.
- 29. Olah, G.A.; Wang, Q.; Sandford, G.; Surya, P.G.K. Iodination of deactivated aromatics with *N*-iodosuccinimide in trifluoromethanesulfonic acid (NIS-CF₃SO₃H) via *in situ* generated superelectrophilic iodine (I) trifluoromethanesulfonate. *J. Org. Chem.* **1993**, *58*, 3194–3195.
- 30. Yang, D.; Fu, H. A simple and practical copper-catalyzed approach to substituted phenols from Aryl halides by using water as the solvent. *Chem. Eur. J.* **2010**, *16*, 2366–2370.
- 31. Qi, S.; Wu, D.; Luo, X. Coumarins and ellagic acids from sapium chihsinianum S. Lee. *Nat. Prod. Res. Dev.* **2004**, *16*, 297–299.

Sample Availability: Samples of the compounds 1–6 are available from the authors.

© 2013 by the authors; licensee MDPI, Basel, Switzerland. This article is an open access article distributed under the terms and conditions of the Creative Commons Attribution license (http://creativecommons.org/licenses/by/3.0/).