open access molecules

ISSN 1420-3049 www.mdpi.com/journal/molecules

Article

Microwave Assisted Synthesis of 2,2'-Arylene-substituted Bis(4*H*-3,1-Benzoxazin-4-one) Derivatives Using the Complex Cyanuric Chloride/*N*,*N*-Dimethylformamide

Mehdi Shariat^{1,2,*}, Mohd Wahid Samsudin¹ and Zuriati Zakaria³

- ¹ School of Chemical Science and Food Technology, Faculty of Science and Technology, University Kebangsaan Malaysia (UKM), Kuala Lumpur 43600, Malaysia
- ² Department of Chemistry, Payame Noor University of Golpayegan, Isfahan 19395-4697, I. R., Iran
- ³ Malaysia-Japan international institute of Technology, University Technology Malaysia (UTM), Kuala Lumpur 54100, Malaysia
- * Author to whom correspondence should be addressed; E-Mail: sm.shariat@yahoo.com.

Received: 13 June 2012; in revised form: 13 September 2012 / Accepted: 24 September 2012 / Published: 28 September 2012

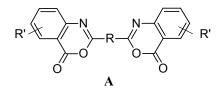
Abstract: A new and efficient method has been designed to prepare 2,2'-arylenesubstituted bis(4H-3,1-benzoxazin-4-one) derivatives by using the mixture of cyanuric chloride and N,N-dimethylformamide in a microwave-assisted reaction. The method used and presented here has good rate enhancement and excellent yields.

Keywords: bis(4H-3,1-benzoxazin-4-one); OLED; microwave; UV

1. Introduction

Due to their interesting characteristics, 2,2'-arylene-bis(4*H*-3,1-benzoxazin-4-one) derivatives are an important class of condensed heterocyclic compounds. They are used as starting materials for preparation of different industrial products. Some are used for producing organic light emitting devices (OLEDs) [1–4].

An OLED is an organic electroluminescent device in which light emission is produced in response to an electric current. OLED is the main part of notebooks, flat-panel displays, television screens, instrumentation panels and computer displays [3,4]. Some of these devices have a layer of organic compounds, as shown in formula **A** (Figure 1), situated between two electrodes (R: phenylene, naphthylene or biphenylene, R': aryl or alkyl). Figure 1. 2,2'-arylene-bis(4H-3,1-benzoxazin-4-one) derivatives.

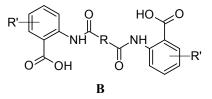


For example, 2,2'-(1,3-phenylene)bis(4H-3,1-benzoxazin-4-one) and 2,2'-(4,4'-biphenylene)bis(4H-3,1-benzoxazin-4-one) are used as an organic layer in OLEDs [4]. In addition, some of these compounds are strong broadband UV absorbers. They are used as additives in polymer chemistry. For instance, 2,2'-(1,4-phenylene)bis(4H-3,1-benzoxazin-4-one) was used in high-temperature processing of polycarbonate and polyethylene terephthalate because of its heat stability and low interaction with metals and also because of its UV absorption properties [5].

The most reported methods for synthesis of 2-substituted-4H-3,1-benzoxazin-4-one derivatives are those based on preparation of an acid-amide intermediate that is cyclized by various cyclizing agents such as acetic anhydride [6,7], polyphosphoric acid [8] triphenyl phosphite, pyridine [9], and cyanuric chloride [10,11]. Formation of the acid-amide intermediate is a key step of these methods.

The reported methods for producing 2,2'-arylene-bis(4H-3,1-benzoxazin-4-one) compounds **A** are based on the preparation of molecules **B** (Figure 2) as an intermediate from anthranilic acid derivatives and a dichloride of a dicarboxylic acid [1–4].

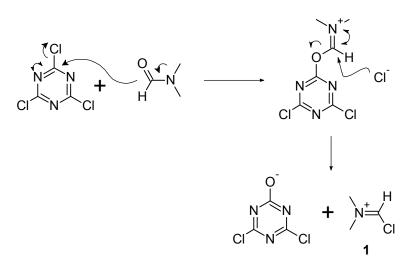
Figure 2. Acid-amide intermediate from anthranilic acid derivatives and a dichloride of a dicarboxylic acid.



Because of the individual structure of molecules \mathbf{B} , they can react with organic or inorganic Lewis acids in addition-substitution reactions. The result is the conversion of COOH group to an active ester. In other words, the OH group becomes a better leaving group.

The reaction product of cyanuric chloride (CC) and *N*,*N*-dimethylformamide (DMF) acts as an organic Lewis acid in a number of common reactions. For example, it is used for conversion of a wide series of secondary and primary alcohols to the matching alkyl chlorides and iodides [12,13]. Further more, CC/DMF is used for the conversion of β -amino alcohols into the corresponding chlorides [13]. In addition, a variety of ketoximes prepared from the related ketones, undergo the Beckmann rearrangement upon reaction with a mixture of CC/DMF [14].

Cyanuric chloride reacts with N,N-dimethylformamide and iminium cation **1** is the result. During the reaction, cyanuric chloride is changed into hydroxydichloro-[1,3,5]-triazine [13]. The supposed mechanism is drawn below (Scheme 1).



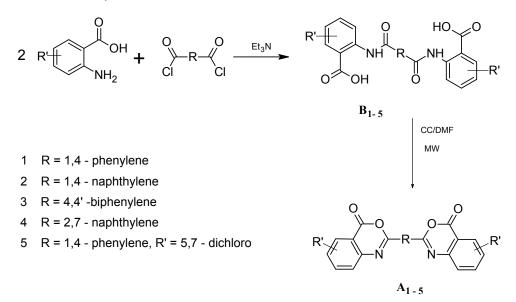
Scheme 1. Preparation of iminium cation 1 from CC and DMF.

Due to the nature of the mixture of cyanuric chloride and *N*,*N*-dimethylformamide, it should be an excellent reagent for microwave assisted reactions because of the ionic solution of the mixture and good dielectric constant of DMF. The electric constituent of an electromagnetic wave at microwave frequency causes heating by two main mechanisms: ionic conduction and dipolar polarization [15].

2. Results and Discussion

The intermediates B_{1-5} can be prepared from anthranilic acid derivatives and dihalides of an aromatic dicarboxylic acid, in refluxing neutral organic solvent in the presence of triethylamine, which produces more than 85% yield (Scheme 2).

Scheme 2. The reaction pathway from anthranilic acid derivatives to 2,2'-arylene-bis(4*H*-3,1-benzoxazin-4-one) derivatives.



In the second step, by using the mixture of cyanuric chloride and *N*,*N*-dimethylformamide in a microwave-assisted cyclodehydration reaction, 2,2'-arylene-bis(4*H*-3,1-benzoxazin-4-one) derivatives A_{1-5} were prepared in more than 70% yield (Table 1).

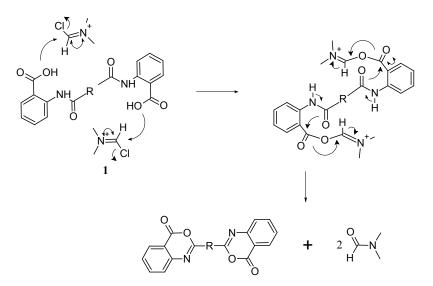
Table 1. Yield, Time of Reaction (Power 350 W) and Melting Point.								
Name and Structure	Product	Yield (%)	Time (min)	M.p. (°C)				
	A ₁	88	1	314-316				
2,2'-(1,4 -phenylene)bis(4H -3,1-benzoxazin -4-one)								
	A_2	85	1.5	268–270				
2,2'-(1,4-naphthylene)bis(4H-3,1-benzoxazin-4-one)								
2,2'-(4,4'-biphenylene)bis(4 <i>H</i> -3,1-benzoxazin-4-one)	A ₃	85	1.5	376–378				

Table

2,2'-(4,4'-biphenylene)bis(4H-3,1-benzoxazin-4-one)				
	A_4	79	2	278–280
2,2'-(2,7-naphthtylene)bis(4H-3,1-benzoxazin-4-one				
	A_5	77	2	325-327
2,2'-(1,4-phenylene)bis(5,7-dichloro-4 H-3,1-benzoxazin-4-one)				

In view of the structural characteristics of intermediates formula B, the iminium cation 1 from CC/DMF can act as a cyclizing agent by conversion of the carboxylic group into an active ester. The proposed mechanism is drawn in Scheme 3. DMF catalyzes the reaction and acts as a solvent too.

Scheme 3. Benzoxazinone ring formation from acid-amid intermediate and iminium cation.



In this case the temperature was increased unexpectedly because of the ionic nature of the mixture. In this method, the reaction time is shorter than in previous methods and the reaction is very clean. In addition, the product can be isolated with high purity by a very simple workup.

3. Experimental

3.1. General

The structures of products A_{1-5} and B_{1-5} were confirmed by analysis using spectra data (FT-IR, ¹H-NMR, ¹³C-NMR, UV and MS). All machines, equipments and instruments were used at analytical laboratories of faculty of science and technology (PPSKTM, FST), University Kebangsaan Malaysia (UKM). The FT-IR spectra were measured on a Perkin Elmer Model GX spectrometer, using KBr pellets. The NMR spectra were recorded on a Bruker/AVANCE III 600 MHz spectrometer and chemical shifts are reported relative to TMS. The mass spectra (MS-MS) were recorded using a Dionex/Bruker micro TOF-Q instrument. The elemental analysis (CHN) was recorded by Thermo Finngan instrument. The melting points were measured in open capillary tubes. The UV absorption was measured by a Shimadzu UV-2400PC series instrument. All commercial reagents were used as received without additional purification. The procedures for preparation and purification of reported products are the same.

3.2. Preparation of 2,2'-(1,4-Phenylene)bis(4H-3,1-benzoxazin-4-one) (A1)

3.2.1. Step 1: Preparation of 2,2'-[1,4-Phenylene-bis(carbonylimino)]dibenzoic Acid

A solution of terephthaloyl chloride (0.609 g, 3 mmol) in chloroform (5 mL) was added to a stirred solution of anthranilic acid (0.823 g, 6 mmol) and triethylamine (0.85 mL, 6.1 mmol) in chloroform (15 mL). The mixture was stirred at rt. for 4 h, then, the solvent was evaporated under vacuum, and the precipitate was washed with dilute acid (HCl 1%, 10 mL) and distilled water (two times, 15 mL each). After drying the product, it was recrystallized from a 1:3 *N*-methylpyrrolidone/ethanol mixture to give 2,2'-[1,4-phenylene-bis(carbonylimino)]dibenzoic acid (**B**₁, 1.19 g, 98%). M.p. 324–326 °C. IR (KBr): v_{max}/cm^{-1} 2468–3113, 1701, 1663, 1610, 1546. ¹H-NMR (DMSO): δ ppm 12.54 (s, 2H, COOH), 8.17 (s, 2H, NHCO), 8.05 (s, 4H, Ar–H), 7.19–8.14 (m, 8H, Ar–H). HRMS (MS-MS): *m/z* 403.0934 [M–H]⁻, Calcd. for C₂₂H₁₆N₂O₆. Anal. Calcd. for C₂₂H₁₆N₂O₆ (404.3722): C, 65.34; H, 3.99; N, 6.93. Found: C, 65.37; H, 3.93; N, 6.89.

3.2.2. Step 2: Reaction of 2,2'-[1,4-Phenylene-bis(carbonylimino)]dibenzoic Acid with CC/DMF

Cyanuric chloride (0.552 g, 3 mmol) in DMF (5 mL) was added to a stirred mixture of intermediate **B**₁ (0.607 g, 1.5 mmol) in DMF (10 mL) in a 25 mL vial. Then, microwave irradiation (350 W power) was applied for 1 min. The mixture was poured in distilled water (20 mL) and ice. Then, the solids were washed with a saturated solution of NaHCO₃ (10 mL) and distilled water (two times, 15 mL each). The yellowish precipitate was recrystallized from a 2:3 NMP/ethanol mixture to give the product **A**₁ (0.486 g 88%). M.p. 315–316 °C; lit. 315 °C [16]; IR (KBr): v_{max}/cm^{-1} 1759, 1620, 1596. ¹H-NMR (DMSO): δ ppm 7.65–8.40 (m, 8H, Ar–H), 8.23 (s, 4H, Ar–H). ¹³C-NMR (DMSO): 159.4

(C=O); 156.9 (C₂, C₂'); 146.7 (C_{8a}, C_{8a}'); 137.3 (C₇, C₇'); 133.2 (C₁, C₄ phenyl ring); 130.5 (C₅, C₅'); 129.5 (C₂, C₃, C₅, C₆ phenyl ring); 128.30 (C₆, C₆'); 127.4 (C₈, C₈'); 117.5 (4_a, 4_a'). HRMS (MS-MS): m/z 369.0711 [M+H]⁺, Calcd. for C₂₂H₁₂N₂O₄. Anal. Calcd. for C₂₂H₁₂N₂O₄ (368.3416): C, 71.74; H, 3.28; N, 7.61. Found: C, 71.77; H, 3.26; N, 7.59. UV: λ (nm) 305, 261.

3.3. Preparation of 2,2'-(1,4-Naphthylene)bis(4H-3,1-benzoxazin-4-one) (A₂)

3.3.1. Step 1: Preparation of 2,2'-[1,4-Naphthylene-bis (carbonylimino)] Dibenzoic Acid

Naphthalene-1,4-dicarbonyl dichloride and anthranilic acid were used for preparation of 2,2'-[1,4-naphthylene-bis (carbonylimino)] dibenzoic acid **B**₂ using the same procedure as for **B**₁ (yield: 95%; m.p. 256–258 °C). IR (KBr): v_{max} /cm⁻¹ 2560–3198, 1656, 1604, 1526. ¹H-NMR (DMSO): δ ppm 11.84 (s, 2H, COOH), 8.05 (s, 2H, NHCO), 7.98 (s, 2H, Ar–H), 7.28–8.65 (m, 12H, Ar–H). HRMS (MS-MS): *m/z* 453.1146 [M–H]⁻, Calcd. for C₂₆H₁₈N₂O₆. Anal. Calcd. for C₂₆H₁₈N₂O₆ (454.4309): C, 68.73; H, 3.99; N, 6.16. Found: C, 68.76; H, 3.98; N, 6.19.

3.3.2. Step 2: Reaction of 2,2'-[1,4-Naphthylene-bis (carbonylimino)] Dibenzoic Acid with CC/DMF

2,2'-(1,4-Naphthylene)-bis-(4*H*-3,1-benzoxazin-4-one) A_2 was prepared by using MW (350 W) for 1.5 min. The procedure was the same as procedure A_1 (yield: 85%). M.p. 268–270 °C; IR (KBr): v_{max}/cm^{-1} 1774, 1766, 1604; ¹H-NMR (DMSO): δ ppm 8.31 (s, 2H, Ar–H), 7.36–8.63 (m, 12H, Ar–H). ¹³C-NMR (DMSO):159.6 (C=O); 157.2 (C₂, C₂'); 146.5 (C_{8a}, C_{8a}'); 137.3 (C₇, C₇'); 131.8 (C_{4a}, C_{8a} naphthalene ring); 130.9 (C₁, C₄ naphthalene ring); 129.7 (C₅, C₅'); 128.8 (C₈, C₅ naphthalene ring); 128.5 (C₆, C₆'); 128.3 (C₆, C₇ naphthalene ring); 127.7 (C₂, C₃ naphthalene ring); 126.8 (C₈, C₈'); 117.8 (C_{4a}, C_{4a}'). HRMS (MS-MS): *m/z* 419.1029 [M+H]⁺, Calcd. for C₂₆H₁₄N₂O₄. Anal. Calcd. for C₂₆H₁₄N₂O₄ (418.0953): C, 74.64; H, 3.37; N, 6.70. Found: C, 74.76; H, 3.34; N, 6.73. UV: λ (nm) 305, 261.

3.4. Preparation of 2,2'-(4,4'-Biphenylene)bis(4H-3,1-benzoxazin-4-one) (A₃)

3.4.1. Step 1: Preparation of 2,2'-[4,4'-Biphenylene-bis(carbonylimino)]dibenzoic Acid

2,2'-[4,4'-Biphenylene-bis(carbonylimino)]dibenzoic acid **B**₃ was prepared by using the method of **B**₁ (yield: 97%). M.p. 286–288 °C. IR (KBr): v_{max}/cm^{-1} 2768–3129, 1652, 1606, 1537, 1509. ¹H-NMR (DMSO): δ ppm 12.25 (s, 2H, COOH), 8.08 (s, 2H, NHCO), 7.85–8.73 (m, 16H, Ar–H). HRMS (MS-MS): m/z 479.1235 [M–H]⁻, Calcd. for C₂₈H₂₀N₂O₆. Anal. Calcd. for C₂₈H₂₀N₂O₆ (480.4682): C, 69.99; H, 4.20; N, 5.83. Found: C, 70.03; H, 4.28; N, 5.79.

3.4.2. Step 2: Reaction of 2,2'-[4,4'-Biphenylene-bis(carbonylimino)]dibenzoic Acid with CC/DMF

The procedure was the same as for A₂, and 2,2'-(4,4'-biphenylene)-bis-(4*H*-3,1-benzoxazin-4-one) A₃ was prepared in 85% yield. M.p. 376–378 °C. IR (KBr): v_{max}/cm^{-1} 1741, 1679, 1553. ¹H-NMR (DMSO): δ ppm 7.26–8.45 (m, 16H, Ar–H). ¹³C-NMR (DMSO): 159.4 (C=O); 156.6 (C₂, C₂'); 146.8 (C_{8a}, C_{8a}'); 137.4 (C₁, C₁' biphenylene ring); 131.8 (C₇, C₇'); 130.2 (C₅, C₅'); 129.2 (C₅, C₅' biphenylene ring); 128.6 (C₄, C₄' biphenylene ring); 128.0 (C₂, C₆, C₂', C₆' biphenylene ring); 127.9 (C₆, C₆'); 127.5

(C₈, C₈'); 117.6 (C_{4a}, C_{4a}'). HRMS (MS-MS): m/z 445.1015 [M+H]⁺, Calcd. for C₂₈H₁₆N₂O₄. Anal. Calcd. for C₂₈H₁₆N₂O₄ (444.4376): C, 75.63; H, 3.63; N, 6.30. Found: C, 75.71; H, 3.68; N, 6.33. UV: λ (nm) 340.

3.5. Preparation of 2,2'-(2,7-Naphthylene)bis(4H-3,1-benzoxazin-4-one) (A4)

3.5.1. Step1: Preparation of 2,2'-[2,7-Naphthylene-bis(carbonylimino)]dibenzoic Acid

For 2,2'-[2,7-naphthylene-bis(carbonylimino)]dibenzoic acid **B**₄, naphthylene-2,7-dicarbonyl dichloride and anthranilic acid were used (Yield: 96%; m.p. 274–276 °C). IR (KBr): v_{max}/cm^{-1} 2875–3119, 1665, 1608, 1589, 1537. ¹H-NMR (DMSO): δ ppm 12.36 (s, 2H, COOH), 8.24 (s, 2H, NHCO), 7.25–8.74 (m, 14H, Ar–H). HRMS (MS-MS): *m/z* 453.1087 [M–H]⁻, Calcd. for C₂₆H₁₈N₂O₆. Anal. Calcd. for C₂₆H₁₈N₂O₆ (454.4309): C, 68.73; H, 3.99; N, 6.16. Found: C, 68.80; H, 3.93; N, 6.20.

3.5.2. Step 2: Reaction of 2,2'-[2,7-Naphthylene-bis(carbonylimino)]dibenzoic Acid with CC/DMF

The procedure of the second step was the same as for A₁. Microwave irradiation was used for 2 min to give 2,2'-(2,7-naphthylene)-bis-(4*H*-3,1-benzoxazin-4-one) (A₄, yield: 79%; m.p. 278–280 °C). IR (KBr): v_{max}/cm^{-1} 1767, 1720, 1569. ¹H-NMR (DMSO): δ ppm 7.27–8.50 (m, 14H, Ar–H). ¹³C-NMR (DMSO): 159.7 (C=O); 156.8 (C₂, C₂'); 146.3 (C_{8a}, C_{8a}'); 137.8 (C_{4a} naphthalene ring); 136.7 (C₇, C₇'); 133.8 (C_{8a} naphthalene ring); 131.5 (C₅, C₅'); 128.8 (C₂, C₇ naphthalene ring); 128.2 (C₄, C₅ naphthalene ring); 127.9 (C₁, C₈ naphthalene ring); 127.3 (C₆, C₆'); 127.1 (C₃, C₆ naphthalene ring); 121.8 (C₈, C₈'); 116.8 (C_{4a}, C_{4a}'). HRMS (MS-MS): *m/z* 419.1000 [M+H]⁺, Calcd. for C₂₆H₁₄N₂O₄. Anal. Calcd. for C₂₆H₁₄N₂O₄ (418.4003): C, 74.64; H, 3.37; N, 6.70. Found: C, 74.57; H, 3.36; N, 6.76. UV: λ (nm) 307, 394.

3.6. Preparation of 2,2'-(1,4-Phenylene)bis(5,7-dichloro-4H-3,1-benzoxazin-4-one) (A₅)

3.6.1. Step 1: Preparation of 2,2'-[1,4-Phenylene-bis (carbonylimino)]bis(4,6-dichlorobenzoic acid)

The reaction between terephthaloyl chloride and 2-amino-4,6-dichlorobenzoic acid was used to give 2,2'-[1,4-phenylene-bis (carbonylimino)]bis(4,6-dichlorobenzoic acid) (**B**₅) using the same procedure as for **B**₁; yield: 95%; m.p. 298–300 °C). IR (KBr): v_{max}/cm^{-1} 2668–3157, 1739, 1690, 1565. ¹H-NMR (DMSO): δ ppm 10.69 (s, 2H, COOH), 8.05 (s, 2H, NHCO), 8.02 (s, 4H, Ar–H), 7.90 (d, 2H; H₃, H_{3'}, J = 1.80 Hz), 7.80 (d, 2H; H₅, H_{5'}, J = 1.82 Hz). HRMS (MS-MS): m/z 538.9382 [M–H]⁻, Calcd. for C₂₂H₁₂Cl₄N₂O₆. Anal. Calcd. for C₂₂H₁₂Cl₄N₂O₆ (542.1524): C, 48.74; H, 2.23; N, 5.17. Found: C, 48.81; H, 2.20; N, 5.11.

3.6.2. Step 2: Reaction of 2,2'-[1,4-Phenylene-bis (carbonylimino)]bis(4,6-dichlorobenzoic acid) with CC/DMF

The procedure was the same as for A₄ (yield: 77%). M.p. 325–327 °C. IR (KBr): v_{max}/cm^{-1} 1766, 1619, 1582. ¹H-NMR (DMSO): δ ppm 8.03 (s, 4H, Ar–H), 7.82 (d, 2H; H₆, H₆' *J* = 1.81 Hz), 7.84 (d, 2H; H₈, H₈' *J* = 1.78 Hz). ¹³C-NMR (DMSO): 159.5 (C=O); 156.3 (C₂, C₂'); 146.6 (C_{8a}, C_{8a}'); 139.4 (C₇, C₇'); 135.7(C₅, C₅'); 131.9 (C₁, C₄ phenyl ring); 128.6 (C₂, C₃, C₅, C₆ phenyl ring); 128.2 (C₆, C₆');

120.6 (C_{4a}, C_{4a}'); 119.43 (C₈, C₈'). HRMS (MS-MS): m/z 526.5189 [M+Na]⁺, Calcd. for C₂₂H₈Cl₄N₂O₄. Anal. Calcd. for C₂₂H₈Cl₄N₂O₄ (506.1219): C, 52.21; H, 1.59; N, 5.53. Found: C, 52.24; H, 1.58; N, 5.51. UV: λ (nm) 311, 262.

4. Conclusions

We have found that a mixture of CC/DMF is an effective reagent in the microwave-assisted synthesis of 2,2'-(arylene)bis(4*H*-3,1-benzoxazin-4-one) derivatives. Furthermore, in this method, the role of solvent is interesting because the solvent also catalyzed the reaction. The method should be applicable for the synthesis of other 2,2'-arylene-substituted bis(4*H*-3,1-benzoxazin-4-one) derivatives. The short reaction times, the availability and simplicity of the starting materials, simple workup and the experimental procedure make this new path more efficient than previous methods.

Acknowledgments

The authors would like to thank the technical staffs and coordinators of NMR, FT-IR, UV and MS laboratory at PPSKTM, FST, University Kebangsaan Malaysia (UKM).

References

- 1. Pang, H.; Zhang, W.G.; Zhao, S.M. The Electroluminescent Devices Based on Benzoxazinone as Strong Fluorescent Material. *Adv. Mater. Res.* **2011**, *380*, 339–343.
- Pang, H.; Zhang, W.G.; Zhao, S.M. Non-Dopant Electroluminescent Devices Based on Benzoxazinone Derivative as Strong Fluorescence in Solid Film. *Adv. Mater. Res.* 2011, 399–401, 1151–1155.
- 3. Magno, J.N.; Khayrullin, I. Method and System for Fabricating an OLED. U.S. Patent 0132228 A1, 2004.
- 4. Potrawa, T.; Magno, J.; Khayrullin, I.; Hoyer, S. Benzoxazinone and Quinazolinone Derivatives. U.S. Patent 0219390 A1, 2004.
- 5. Sarkar, A.K. Low Color, Low Sodium Benzoxazinone UV Absorbers and Process for Making Same. U.S. Patent 6,774,232 B2, 2004.
- 6. Rad-Moghadam, K.; Montazeri, N. Efficient synthesis of 2-substituted 4*H*-3,1-benzoxazin-4-ones under microwave irradiation. *Asian J. Chem.* **2007**, *19*, 2467–2469.
- Dandia, A.; Singh, R.; Sarawgi, P. Green chemical multi-component one-pot synthesis of fluorinated 2,3-disubstituted quinazolin-4(3*H*)-ones under solvent-free conditions and their anti-fungal activity. *J. Fluor. Chem.* 2005, *126*, 307–312.
- Kurihara, M.; Saito, H.; Nukada, K.; Yoda, N. Cyclopolycondensation. XII. Polymerization mechanism of polybenzoxazinones in polyphosphoric acid medium. J. Polym. Sci. Part A-1 1969, 7, 2897–2914.
- Rabilloud, G.; Sillion, B. Synthesis of 4H-3,1-benzoxazin-4-ones and 4-(3H)quinazolinones from anthranilic acids and their derivatives by the use of triphenyl phosphite and pyridine. *J. Heterocycl. Chem.* 1980, 17, 1065–1068.

- Khajavi Mohammad, S.; Shariat Seyed, M. A New Synthesis of 2-Substituted 4H-3,1-Benzoxazin-4-ones by Cyanuric Chloride Cyclodehydration of N-Benzoyl- and N-Acylanthranilic Acids. *Heterocycles* 2005, 65, 1159–1165.
- 11. Shariat, M.; Abdollahi, S. Synthesis of Benzoxazinone Derivatives: A New Route to 2 (*N* Phthaloylmethyl)-4*H*-3,1-benzoxazin-4-one. *Molecules* **2004**, *9*, 705–712.
- 12. Hullio, A.A.; Mastoi, G.M. Application of multipurpose dimethyl formamide-like task specific ionic liquid as a recyclable reagent for direct iodination of alcohols. *Iran. J. Catal.* **2011**, *1*, 79–86.
- 13. De Luca, L.; Giacomelli, G.; Porcheddu, A. An Efficient Route to Alkyl Chlorides from Alcohols Using the Complex TCT/DMF. *Org. Lett.* **2002**, *4*, 553–555.
- 14. De Luca, L.; Giacomelli, G.; Porcheddu, A. Beckmann Rearrangement of Oximes under Very Mild Conditions. *J. Org. Chem.* **2002**, *67*, 6272–6274.
- 15. Kappe, C.O. Controlled Microwave Heating in Modern Organic Synthesis. *Angew. Chem. Int. Ed. Engl.* **2004**, *43*, 6250–6284.
- 16. Fink, J.K. *Handbook of Engineering and Specialty Thermoplastics*. *Polyolefins and Styrenics*; John Wiley & Sons, Inc: Hoboken, NJ, USA, 2010; p. 311.

Sample Availability: Samples of the compounds A_{1-5} and B_{1-5} are available from the authors.

© 2012 by the authors; licensee MDPI, Basel, Switzerland. This article is an open access article distributed under the terms and conditions of the Creative Commons Attribution license (http://creativecommons.org/licenses/by/3.0/).