

Article



Energy and Magnetic Moment of a Quantum Charged Particle in Time-Dependent Magnetic and Electric Fields of Circular and Plane Solenoids

Viktor V. Dodonov ^{1,2,*} and Matheus B. Horovits ^{1,3}

- ¹ Institute of Physics, University of Brasilia, P.O. Box 04455, Brasília 70919-970, Brazil; matheus.horovits@ifb.edu.br
- ² International Center for Physics, University of Brasilia, P.O. Box 04455, Brasília 70919-970, Brazil
- ³ Instituto Federal de Brasília, Campus Estrutural, Brasília 71255-200, Brazil
- * Correspondence: vdodonov@unb.br

Abstract: We consider a quantum spinless nonrelativistic charged particle moving in the xy plane under the action of a time-dependent magnetic field, described by means of the linear vector potential $\mathbf{A} = B(t)[-y(1+\alpha), x(1-\alpha)]/2$, with two fixed values of the gauge parameter α : $\alpha = 0$ (the circular gauge) and $\alpha = 1$ (the Landau gauge). While the magnetic field is the same in all the cases, the systems with different values of the gauge parameter are not equivalent for nonstationary magnetic fields due to different structures of induced electric fields, whose lines of force are circles for $\alpha = 0$ and straight lines for $\alpha = 1$. We derive general formulas for the time-dependent mean values of the energy and magnetic moment, as well as for their variances, for an arbitrary function B(t). They are expressed in terms of solutions to the classical equation of motion $\ddot{\varepsilon} + \omega_a^2(t)\varepsilon = 0$, with $\omega_1 = 2\omega_0$. Explicit results are found in the cases of the sudden jump of magnetic field, the parametric resonance, the adiabatic evolution, and for several specific functions B(t), when solutions can be expressed in terms of elementary or hypergeometric functions. These examples show that the evolution of the mentioned mean values can be rather different for the two gauges, if the evolution is not adiabatic. It appears that the adiabatic approximation fails when the magnetic field goes to zero. Moreover, the sudden jump approximation can fail in this case as well. The case of a slowly varying field changing its sign seems especially interesting. In all the cases, fluctuations of the magnetic moment are very strong, frequently exceeding the square of the mean value.

Keywords: circular versus Landau gauge of the vector potential; relative and guiding center coordinates; adiabatic versus non-adiabatic evolution; the Epstein–Eckart profiles of magnetic field; canonical versus kinetic angular momentum; strong fluctuations of magnetic moment

1. Introduction

The motion of a quantum charged particle in a uniform stationary magnetic field has attracted the attention of many authors since the first years of quantum mechanics [1–6]. For a nonrelativistic spinless particle of mass *m* and charge *e*, moving in the *xy* plane perpendicular to the magnetic field $\mathbf{B} = (0, 0, B) = \text{rot}\mathbf{A}$, the problem is reduced to solving the Schrödinger equation with Hamiltonian (in the Gauss system of units)

$$\hat{H} = \hat{\pi}^2 / (2m), \qquad \pi = p - eA/c. \tag{1}$$

It is well known that the same vector **B** can be obtained from the whole family of linear vector potentials of the form

$$A = B[-y(1+\alpha), x(1-\alpha)]/2.$$
 (2)



Citation: Dodonov, V.V.; Horovits, M.B. Energy and Magnetic Moment of a Quantum Charged Particle in Time-Dependent Magnetic and Electric Fields of Circular and Plane Solenoids. *Entropy* **2021**, *23*, 1579. https://doi.org/10.3390/e23121579

Academic Editor: Vladimir Man'ko

Received: 16 October 2021 Accepted: 20 November 2021 Published: 26 November 2021

Publisher's Note: MDPI stays neutral with regard to jurisdictional claims in published maps and institutional affiliations.



Copyright: © 2021 by the authors. Licensee MDPI, Basel, Switzerland. This article is an open access article distributed under the terms and conditions of the Creative Commons Attribution (CC BY) license (https:// creativecommons.org/licenses/by/ 4.0/). Two choices of the gauge parameter α are frequently considered in the literature: $\alpha = 0$ (the so called circular or symmetric gauge) and $\alpha = 1$ (the Landau gauge). The solutions to the stationary Schrödinger equation (with B = const) have different forms for the two gauges: They are expressed in terms of the Laguerre polynomials for $\alpha = 0$ [3] and in terms of the Hermite polynomials for $|\alpha| = 1$ [4]. Nonetheless, the physical consequences, such as the mean energy in the thermodynamic equilibrium state or equilibrium magnetization, are identical. Therefore, one could think that the concrete choice of the gauge is mainly a matter of taste. However, this is true for *time-independent* magnetic fields only.

The Schrödinger equation with Hamiltonian (1) and a general function B(t) was solved exactly for the first time in papers [7–9] for the circular gauge and [10] for the Landau gauge. It was shown that quantum solutions are determined completely by the solution of the *classical equation of motion* for the oscillator with a time-dependent frequency,

$$\ddot{\varepsilon} + \omega_{\alpha}^2(t)\varepsilon = 0. \tag{3}$$

In the case of circular gauge, one should put in (3) the Larmor frequency $\omega_0(t) \equiv \omega(t) =$ eB(t)/(2mc), whereas the cyclotron frequency $\omega_1(t) \equiv \Omega(t) = eB(t)/(mc)$ should be used in the case of the Landau gauge. In particular, the authors of papers [7-10] constructed generalizations of the energy eigenstates (as eigenstates of the quadratic operators - integrals of motion), which look similar to the time-independent eigenstates, with the functions $\varepsilon(t)$ in the arguments of the Laguerre or Hermite polynomials. In papers [8–10], generalized coherent states were constructed as eigenstates of the *linear* integrals of motion. These states were used to calculate the propagators, transition amplitudes and transition probabilities between energy levels corresponding to the initial and final asymptotic magnetic fields. Several other aspects of the problem, where solutions to Equation (3) were used, were considered later, e.g., in papers [11–26] for $\alpha = 0$. In particular, the problem of squeezing in the time dependent magnetic field with $\alpha = 0$ was considered in [14,16,17,19,26] with respect to the canonical pairs of variables. The tomographic approach was used in papers [23,24]. Informational aspects of the problem motivated the authors of [26]. A few papers [27,28] were devoted to the case of $\alpha = 1$. Note, however, that no *explicit* solutions to Equation (3) with $\omega_{\alpha}(t) \neq const$ were considered in all the cited papers.

It was mentioned already in paper [10], that the physical consequences are *different* for the two gauges in the time-dependent magnetic fields. The difference can be clearly seen, if one compares explicit expressions for the propagators and transition amplitudes for the two gauges given in [9,10]. Other manifestations of the gauge nonequivalence in the case of time-dependent magnetic fields were observed in studies [29,30], devoted to the problem of generation of squeezed states of charged particles in magnetic fields, with respect to relative and guiding center coordinates. Clearly, the origin of the gauge nonequivalence is in *different spatial distributions of the induced electric field* $E(\mathbf{r}, t) = -\partial A(\mathbf{r}, t)/\partial(ct)$, whose lines of force are circles for $\alpha = 0$ (the circular solenoid) and straight lines for $\alpha = 1$ (the plane solenoid).

The goal of our paper is to compare the *explicit evolution* of such physical quantities as the mean energy and mean magnetic moment, as well as their variances, for two different physical systems, characterized by two different gauge parameters of the time-dependent vector potential with the same magnetic field B(t). It appears that none of these two quantities were calculated for time-dependent magnetic fields in all known papers [7–28]. We consider several concrete functions B(t) admitting exact explicit solutions of Equation (3). No one of these functions was considered in connection with the problem under study until now (except for the obvious case of the constant magnetic field). Using the explicit solutions, we can establish, in particular, conditions of validity of two frequently used approximations: adiabatic and "sudden jump" ones. While two physical situations are different, we believe that their treatment in the frames of a single paper is justified, because the starting point for the analysis of the two cases is the same Equation (3) (although with scaled frequencies). However, the final results are different. Why? It seems that the circular gauge is so symmetric that it "hides" in some sense the presence of the circular induced

electric field, as soon as all final expressions contain the functions $\varepsilon(t)$ and $\dot{\varepsilon}(t)$ only. On the other hand, this symmetry is broken for the Landau gauge, where an additional solution, satisfying an inhomogenious oscillator equation, appears necessary. The inhomogeneous term is proportional to the additional constant of the motion which, in turn, exists due to the unidirectional structure of the induced electric field. Explicit examples considered in this paper demonstrate how this difference in the geometry of induced electric fields influences the energy and magnetic moment.

Our plan is as follows. In Section 2, we remind the definitions of the main quantities characterizing the motion of a charged particle in the magnetic field, such as energy, angular momentum and magnetic moment, emphasizing the role of the relative and the center of orbit coordinates. Moreover, we analyze the dynamical equations for the canonical and "geometrical" variables and discuss the choice of initial conditions. The details of evolution are considered separately in Sections 3–6 for the circular gauge and Sections 7 and 8 for the Landau gauge. In particular, in Section 3 we provide general expressions for the mean values and fluctuations of the energy and magnetic moment in terms of solutions to Equation (3). Three simple approximate solutions are considered in that section: the adiabatic evolution, the sudden jump of the magnetic field, and the parametric resonance. In Section 4, we analyze three concrete functions B(t), which permit us to find explicit exact solutions to Equation (3) in terms of elementary functions. Four other examples, when exact solutions can be written in terms of the confluent hypergeometric, Gauss hypergeometric, cylindrical and Legendre functions, are analyzed in Sections 5 and 6. Section 7 is devoted to general relations for the Landau gauge, with the same special cases as in Section 3. Two special cases, when explicit exact solutions can be written in terms of elementary functions, are considered in Section 8. Section 9 contains a discussion of results. Some details of calculations are given in Appendices A-F. Appendices G and H are devoted to the interesting questions arising in connection with our study: the existence (and sense) of the Landau levels in the time-dependent magnetic field and the non-equivalence of different time-dependent gauges.

2. Basic Definitions and Equations

2.1. Main Physical Quantities

The energy operator coincides with Hamiltonian (1) in the stationary case. However, it is useful to write it in a different form, using the concept of relative and center of orbit coordinates. For this purpose, we remember that Hamiltonian (1) admits two linear integrals of motion,

$$\hat{x}_{c} = \hat{x} + \hat{\pi}_{y}/(m\Omega) = (1+\alpha)x/2 + \hat{p}_{y}/(m\Omega), \qquad \hat{y}_{c} = \hat{y} - \hat{\pi}_{x}/(m\Omega) = (1-\alpha)y/2 - \hat{p}_{x}/(m\Omega), \tag{4}$$

provided the magnetic field *B* does not depend on time. Operators (4) describe nothing but the coordinates of the center of a circle, which the particle rotates around with the cyclotron frequency $\Omega = eB/(mc)$. The importance of these integrals of motion was emphasized by many authors during decades [4,31–45]. Equivalent integrals of motion, obtained by the multiplication of x_c and y_c by $m\Omega$, were considered under the name "pseudomomentum" in papers [36,46].

The second pair of physical observables consists of two relative coordinates,

$$\hat{x}_r = \hat{x} - \hat{x}_c = -\hat{\pi}_y / (m\Omega) = (1 - \alpha)x/2 - \hat{p}_y / (m\Omega),$$
$$\hat{y}_r = \hat{y} - \hat{y}_c = \hat{\pi}_x / (m\Omega) = (1 + \alpha)y/2 + \hat{p}_x / (m\Omega).$$

Then, Hamiltonian (1) with B = const can be written as

$$\hat{H} = m\Omega^2 \left(\hat{x}_r^2 + \hat{y}_r^2 \right) / 2.$$
(5)

Due to the commutation relations

 $\left[\hat{\pi}_{x},\hat{\pi}_{y}\right] = -im\Omega\hbar, \quad \left[\hat{x}_{r},\hat{y}_{r}\right] = \left[\hat{y}_{c},\hat{x}_{c}\right] = i\hbar/(m\Omega), \quad \left[\hat{x}_{r},\hat{x}_{c}\right] = \left[\hat{y}_{r},\hat{y}_{c}\right] = \left[\hat{y}_{r},\hat{y}_{c}\right] = 0, \tag{6}$

the eigenvalues of operator (5) assume discrete values $\hbar\Omega(n + 1/2)$. Moreover, these eigenvalues have infinite degeneracy [4], because they do not depend on the mean values of operators \hat{x}_c and \hat{y}_c (or their functions). These results are well known, of course.

In addition to the energy, there exists another quadratic integral of motion, which can be considered as the generalized angular momentum (the same formulas hold for the classical variables and quantum operators):

$$L = x\pi_y - y\pi_x + \frac{m\Omega}{2}\left(x^2 + y^2\right) = xp_y - yp_x + \frac{m\Omega}{2}\alpha\left(x^2 - y^2\right) = \frac{m\Omega}{2}\left(x_c^2 + y_c^2 - x_r^2 - y_r^2\right).$$
 (7)

It coincides formally with the canonical angular momentum $L_{can} = xp_y - yp_x$ in the only case of "circular" gauge of the vector potential. It follows from (7) that the "kinetic" angular momentum, defined as

$$L_{kin} \equiv x\pi_y - y\pi_x = -m\Omega \Big(x_r^2 + y_r^2 + x_c x_r + y_c y_r \Big),$$
(8)

is not a conserved quantity, and it can vary with time in the generic case [31,47–51], except for the special cases of energy eigenstates or their statistical mixtures. On the other hand, the "intrinsic" angular momentum

$$J = x_r \pi_y - y_r \pi_x = -m\Omega\left(x_r^2 + y_r^2\right) = -2H/\Omega$$
⁽⁹⁾

is conserved for the constant magnetic field. While operators (5) and (7) commute, one cannot expect that the mean value of *L* can be preserved for *time-dependent* functions $\Omega(t)$, unless $\alpha = 0$, because $d\langle \hat{L} \rangle / dt = \frac{1}{2}m\alpha \langle x^2 - y^2 \rangle d\Omega / dt$.

To introduce the magnetic moment operator, we use the definition of the classical magnetic moment [52,53]

$$\mathbf{M} = \frac{1}{2c} \int dV[\mathbf{r} \times \mathbf{j}]. \tag{10}$$

Then, using the expression for the quantum probability current density,

$$\mathbf{j} = \frac{ie\hbar}{2m}(\psi\nabla\psi^* - \psi^*\nabla\psi) - \frac{e^2}{mc}\mathbf{A}\psi^*\psi,$$
(11)

one can write the right-hand side of (10) as the mean value of operator

$$\hat{\mathcal{M}} = \frac{e}{2mc} \hat{L}_{kin}.$$
(12)

A formula equivalent to (12) was justified (for $\alpha = 0$) in [54,55], using the thermodynamical approach. Another proof of the definition (12) for an arbitrary gauge was given in [56] (see also [57–61]).

2.2. Equations Describing the Time Evolution

As soon as we are interested in the evolution of the mean energy and mean magnetic moment, we have to calculate the mean values of various products of operators $\hat{x}_{r,c}$ and $\hat{y}_{r,c}$ as functions of time. At first glance, one could use the simplest form of the Ehrenfest equation for the mean values of some operator, $d\langle \hat{O} \rangle / dt = (i/\hbar) \langle [\hat{H}, \hat{O}] \rangle$. Then, the commutator (6) yields $d\langle \hat{\pi}_x \rangle / dt = -\Omega \langle \hat{\pi}_y \rangle$ and $d\langle \hat{\pi}_y \rangle / dt = \Omega \langle \hat{\pi}_x \rangle$, without any dependence on the gauge parameter α . However, this is true only for the time-independent frequency Ω . In the general case, one has to use the complete Ehrenfest equation, $d\langle \hat{O} \rangle / dt = (i/\hbar) \langle [\hat{H}, \hat{O}] \rangle + \langle \partial \hat{O} / \partial t \rangle$, taking into account that the operator $\hat{\pi}$ in (1) contains the explicit time dependence through the vector potential (2) with a time-dependent function B(t). However, the equation for $d\langle \hat{\pi} \rangle / dt$ contains the derivative $d\Omega / dt$ in addition to $\Omega(t)$. For this reason, we prefer to start from the equations for the mean values of the *canonical operators*, since these operators do not contain time-dependent functions in their definitions. Omitting the symbol of quantum mechanical averaging $\langle \cdots \rangle$,

we obtain the following equations (formally coinciding with the equations for classical variables due to the linearity):

$$\dot{x} = p_x/m + \omega(t)(1+\alpha)y, \qquad \dot{y} = p_y/m - \omega(t)(1-\alpha)x, \tag{13}$$

$$\dot{p}_x = \omega(t)(1-\alpha)p_y - m\omega^2(t)(1-\alpha)^2 x, \qquad \dot{p}_y = -\omega(t)(1+\alpha)p_x - m\omega^2(t)(1+\alpha)^2 y, \quad (14)$$

where $\omega(t) = eB(t)/(2mc)$ is the Larmor frequency. It is convenient to introduce the vector $\mathbf{Q} = (x, y, p_x, p_y)$ (whose components are either mean values of quantum operators or classical variables). Then, solutions to the system (13) and (14) can be written in the compact form as

$$\mathbf{Q}(t) = \mathbf{\Lambda}_{O}(t)\mathbf{Q}(0),\tag{15}$$

where $\Lambda_Q(t)$ is some 4×4 matrix. Moreover, it is convenient to introduce the 4×4 symmetrical matrix $\sigma = \|\sigma_{ij}\|$, consisting of all symmetrical second order moments $\sigma_{ij} = \langle \hat{Q}_i \hat{Q}_j + \hat{Q}_j \hat{Q}_i \rangle / 2$. Then, it is known (see, e.g., [62]) that the linear transformation (15) results in the following relation between the matrices $\sigma(t)$ and $\sigma(0)$:

$$\boldsymbol{\sigma}(t) = \boldsymbol{\Lambda}_Q(t)\boldsymbol{\sigma}(0)\tilde{\boldsymbol{\Lambda}}_Q(t),\tag{16}$$

where $\tilde{\Lambda}_Q$ means the transposed matrix. From the physical point of view, it is convenient to use the matrices corresponding to the "geometrical" coordinates, combined in the vector $\mathbf{q} = (x_r, y_r, x_c, y_c)$, instead of vector $\mathbf{Q}(t)$. Knowing the transformation $\mathbf{q} = U\mathbf{Q}$ with

$$U = \frac{1}{2} \left| \begin{array}{cccc} 1 - \alpha & 0 & 0 & -r^{-1} \\ 0 & 1 + \alpha & r^{-1} & 0 \\ 1 + \alpha & 0 & 0 & r^{-1} \\ 0 & 1 - \alpha & -r^{-1} & 0 \end{array} \right|, \quad U^{-1} = \left| \begin{array}{cccc} 1 & 0 & 1 & 0 \\ 0 & 1 & 0 & 1 \\ 0 & r(1 - \alpha) & 0 & -r(1 + \alpha) \\ -r(1 + \alpha) & 0 & r(1 - \alpha) & 0 \end{array} \right|,$$

where $r = m\omega$, we arrive at the final expression

$$\sigma_q(t) = \Lambda_q(t)\sigma_q(0)\tilde{\Lambda}_q(t), \tag{17}$$

where

$$\mathbf{\Lambda}_{q}(t) = U(t)\mathbf{\Lambda}_{O}(t)U^{-1}(0).$$
(18)

Here, matrix U(t) contains the current Larmor frequency $\omega(t)$, whereas U(0) contains the initial frequency $\omega(0)$.

In general, the 4 × 4 symmetric matrix $\sigma_q(0)$ can have 10 independent elements (obeying some restrictions due to the uncertainty relations). Therefore, it is difficult to analyze the problem for the most general initial states. We consider the most natural situation, when the initial state is the thermodynamic equilibrium state, corresponding to the inverse temperature β . Then we have the matrix with four non-negative parameters [63],

$$\sigma_q(0) = G \begin{vmatrix} 1 & 0 & -\rho & 0 \\ 0 & 1 & 0 & -\rho \\ -\rho & 0 & sY & 0 \\ 0 & -\rho & 0 & Y/s \end{vmatrix},$$
(19)

$$G = \frac{\hbar C}{4m\omega_i}, \quad C = \coth(\hbar\omega_i\beta) \ge 1, \quad \rho = \frac{\tanh(\hbar\omega_i\beta)}{\hbar\omega_i\beta} \le 1, \quad Y = \frac{\tanh(\hbar\omega_i\beta)}{\tanh(\hbar\beta\nu)} \ge 1.$$
(20)

Actually, matrix (19) corresponds to the equilibrium state of the charged particle, confined by means of a weak parabolic potential, so that ν is some effective frequency of this potential, satisfying the restriction $\nu \ll \omega$. The real coefficient *s* characterizes the degree

of anisotropy of the potential (s = 1 in the isotropic case). The initial mean values of the energy and magnetic moment are as follows,

$$\mathcal{E}_{i} = \hbar \omega_{i} \mathcal{C}, \qquad \mathcal{M}_{i} = \mu_{B} \mathcal{C}(\rho - 1) = \mu_{B} \Big[(\hbar \omega_{i} \beta)^{-1} - \coth(\hbar \omega_{i} \beta) \Big], \tag{21}$$

where $\mu_B = e\hbar/(2mc)$ is the Bohr magneton. We see that the nonzero value of parameter ρ is necessary to ensure the famous Landau–Darwin formula (21) for the diamagnetism of a free charged particle [4,6] in all temperature regimes. We shall pay especial attention to two limit cases. In the high temperature limit, $\hbar\beta\omega_i \ll 1$, we have $\rho \approx 1$ and $Y \gg 1$. On the other hand, in the extreme low temperature limit, $\hbar\beta\nu \gg 1$, we have Y = 1, $\rho = 0$, and $G = \hbar/(2m\Omega_i)$. We assume that the direction of the initial magnetic field (or the *z*-axis) is chosen in such a way that $\omega_i > 0$.

Under real conditions, the particle moves inside some container with an effective radius *R*. Hence, the approximations and results of this study have sense under the restrictions

$$\operatorname{Tr}(\sigma_q) \ll R^2$$
, $2G(1+s_0Y) \ll R^2$, $2s_0 = s + s^{-1}$. (22)

At zero temperature, we have the restriction on the magnetic field $B \gg \hbar c/(|e|R^2)$. Note that the particle mass does not enter this inequality. For $R \sim 1$ cm, the restriction is very weak: $B \gg 10^{-7}$ G. Remember that $\Omega \approx 10^{11} \text{ s}^{-1}$ for electrons in the field $B \approx 6 \times 10^3$ G. Then, the low-temperature limit means that $T \ll 1$ K. On the other hand, the high-temperature limit is more adequate for ions, whose cyclotron frequency Ω is several (3 to 5) orders of magnitude smaller than the electron frequency.

It is convenient to split the 4 × 4 matrices $\sigma_q(t)$ and $\Lambda_q(t)$ into 2 × 2 blocks:

$$\sigma_q(t) = G \left\| \begin{array}{cc} \sigma_r & \sigma_{rc} \\ \tilde{\sigma}_{rc} & \sigma_c \end{array} \right\|, \qquad \mathbf{\Lambda}_q(t) = \left\| \begin{array}{cc} \lambda_1 & \lambda_2 \\ \lambda_3 & \lambda_4 \end{array} \right\|.$$
(23)

Matrices $G\sigma_r$ and $G\sigma_c$ describe fluctuations of the relative and guiding center coordinates, respectively. Matrix $G\sigma_{rc}$ describes correlations between these two subsystems. Note that initial fluctuations of the guiding center coordinates are stronger than those of relative coordinates, especially if $Y \gg 1$.

Using formula (19), we can write the blocks of $\sigma_q(t)$ as follows,

$$\sigma_r = \lambda_1 \tilde{\lambda}_1 + Y \lambda_2 S \tilde{\lambda}_2 - \rho \left(\lambda_2 \tilde{\lambda}_1 + \lambda_1 \tilde{\lambda}_2 \right), \qquad \sigma_c = \lambda_3 \tilde{\lambda}_3 + Y \lambda_4 S \tilde{\lambda}_4 - \rho \left(\lambda_4 \tilde{\lambda}_3 + \lambda_3 \tilde{\lambda}_4 \right),$$
(24)

$$\sigma_{rc} = \lambda_1 \tilde{\lambda}_3 + Y \lambda_2 S \tilde{\lambda}_4 - \rho \left(\lambda_2 \tilde{\lambda}_3 + \lambda_1 \tilde{\lambda}_4 \right), \tag{25}$$

where $S = \text{diag}(s, s^{-1})$ is the diagonal matrix.

We suppose that the confining potential is removed at the time instant t = 0, and the system starts to evolve in accordance with Hamiltonian (1). Then, the main tool for calculating mean values of the energy and magnetic moment is the transformation matrix Λ_q . In turn, it is determined by the solutions to the set of four linear differential equations with time-dependent coefficients (13) and (14). This set can be reduced to a single second order differential equation in two special cases: $\alpha = 0$ and $\alpha = 1$ (or $\alpha = -1$). These cases are studied separately in Sections 3–8.

3. The Circular Gauge: General

For $\alpha = 0$, it is convenient to introduce the complex variables z = x + iy and $p = p_x + ip_y$ [7–9]. They obey the equations

$$\dot{z} = p/m - i\omega(t)z, \quad \dot{p} = -i\omega(t)p - m\omega^2(t)z.$$

Writing

$$z = \Phi \tilde{z}, \quad p = \Phi \tilde{p}, \quad \Phi = \exp\left[-i \int_0^t \omega(\tau) d\tau\right],$$

we get the equations

$$\dot{\tilde{z}} = \tilde{p}/m, \quad \dot{\tilde{p}} = -m\omega^2(t)\tilde{z},$$
(26)

whose consequence is (3) with $\alpha = 0$ for $\tilde{z}(t)$. We fix the pair of independent complex solutions $\varepsilon(t)$ and $\varepsilon^*(t)$, imposing the condition on the Wronskian [8,9]

$$\dot{\varepsilon}\varepsilon^* - \dot{\varepsilon}^*\varepsilon = 2i$$
 or $\operatorname{Im}(\dot{\varepsilon}\varepsilon^*) = 1.$ (27)

We assume that $\omega(t) = \omega_i = const > 0$ for $t \le 0$ and $\varepsilon(t) = \omega_i^{-1/2} \exp(i\omega_i t)$ for $t \le 0$. This means that we choose the initial conditions

$$\varepsilon(0) = \omega_i^{-1/2}, \quad \dot{\varepsilon}(0) = i\omega_i^{1/2}.$$
(28)

Solutions to Equation (26) are linear combinations,

$$\tilde{z}(t) = C_1 \varepsilon(t) + C_2 \varepsilon^*(t), \quad \tilde{p}(t) = m[C_1 \dot{\varepsilon}(t) + C_2 \dot{\varepsilon}^*(t)],$$

where constant coefficients $C_{1,2}$ are determined by the initial conditions. Thus we arrive at formulas

$$z(t) = \omega_i^{1/2} \Phi(t) [z(0) \operatorname{Re}(\varepsilon) + p(0) \operatorname{Im}(\varepsilon) / (m\omega_i)],$$

$$v(t) = m\omega_i^{1/2} \Phi(t) [z(0) \operatorname{Re}(\dot{\varepsilon}) + p(0) \operatorname{Im}(\dot{\varepsilon}) / (m\omega_i)].$$

Further details of calculations and explicit forms of blocks (24) and (25) of matrix $\Lambda_q(t)$ (23) are given in Appendix A.

Mean values of the energy and magnetic moment depend on traces of matrices σ_r and σ_{rc} . These traces have the following explicit forms:

$$\operatorname{Tr}(G\sigma_r) = \frac{G\omega_i}{2\omega^2(t)} \Big[|F_-|^2 + s_0 Y|F_+|^2 - 2\rho \operatorname{Re}(F_-F_+) \Big],$$
(29)

$$\operatorname{Tr}(G\sigma_{rc}) = \frac{G\omega_i}{2\omega^2(t)} \Big[(1+s_0 \mathbf{Y}) \operatorname{Re}(F_-F_+^*) - \rho \operatorname{Re}\Big(F_-^2 + F_+^2\Big) \Big],$$
(30)

where

$$F_{\pm}(t) = \omega(t)\varepsilon(t) \pm i\dot{\varepsilon}(t), \qquad 2s_0 = s + s^{-1}.$$
(31)

Note that the traces (29) and (30) are invariant with respect to the transformation $s \rightarrow s^{-1}$. Two important special cases will be analyzed in more details in the subsequent Sections.

(1) The adiabatic regime:

$$\varepsilon(t) \approx [\omega(t)]^{-1/2} \exp[i\varphi(t)], \quad \dot{\varepsilon}(t) \approx i[\omega(t)]^{1/2} \exp[i\varphi(t)], \qquad \varphi(t) = \int_0^t \omega(x) dx, \quad (32)$$

$$F_{-}(t) \approx 2[\omega(t)]^{1/2} \exp[i\varphi(t)], \quad F_{+}(t) \approx 0.$$
 (33)

In this case, matrix $\sigma_q(t)$ assumes the form

$$\sigma_q^{(ad)}(t) = \frac{G\omega_i}{\omega(t)} \begin{vmatrix} 1 & 0 & -\rho\cos(2\varphi) & 0 \\ 0 & 1 & 0 & -\rho\cos(2\varphi) \\ -\rho\cos(2\varphi) & 0 & Y & 0 \\ 0 & -\rho\cos(2\varphi) & 0 & Y \end{vmatrix} .$$
(34)

(2) The asymptotic regime, when the frequency $\omega(t)$ assumes a constant value ω_f after some time interval *T* (or asymptotically as $t \to \infty$). In this case, one can write the solution $\varepsilon(t)$ for t > T as

$$\varepsilon(t) = |\omega_f|^{-1/2} \Big[u_+ e^{i|\omega_f|t} + u_- e^{-i|\omega_f|t} \Big], \tag{35}$$

where constant complex coefficients u_{\pm} obey the condition

$$|u_{+}|^{2} - |u_{-}|^{2} = 1, (36)$$

which is the consequence of (27). Then, we have for t > T,

$$F_{\pm}(t) = 2|\omega_f|^{1/2} u_{\mp} e^{\mp i|\omega_f|t}.$$
(37)

3.1. Evolution of the Mean Energy

Equations (5) and (29) lead to the following expressions for the mean energy:

$$\mathcal{E}(t) = m\Omega^2(t)\mathrm{Tr}(G\sigma_r)/2 = \frac{\mathcal{E}_i}{4\omega_i} \Big[|F_-|^2 + s_0 \mathbf{Y}|F_+|^2 - 2\rho \mathrm{Re}(F_-F_+) \Big], \qquad \mathcal{E}_i = 4m\omega_i^2 G.$$
(38)

In the asymptotic regime (35), the ratio of the final energy to the initial one equals

$$\mathcal{E}_f / \mathcal{E}_i = \left(|\omega_f| / \omega_i \right) \left[|u_+|^2 + s_0 Y |u_-|^2 - 2\rho \operatorname{Re}(u_+ u_-) \right].$$
(39)

3.1.1. Adiabatic Regime

Taking the solution to Equation (3) in the form (32), we have

$$\dot{\varepsilon} = \left(i\omega^{1/2} - \frac{\dot{\omega}}{2\omega^{3/2}}\right)\exp(i\varphi), \qquad \dot{\varepsilon}\varepsilon^* = i - \frac{\dot{\omega}}{2\omega^2},$$

so the condition $\operatorname{Im}(\dot{\epsilon}\epsilon^*) = 1$ is satisfied automatically. In this case, $\mathcal{E}(t) \approx 4mG\omega_i\omega(t)$, meaning that the ratio $\mathcal{E}(t)/\omega(t)$ is the known adiabatic invariant, which does not depend on parameters ρ , Y, s. However, this invariant exists for $\omega(t) > 0$ only. Indeed, calculating the second derivative of $\varepsilon(t)$, one arrives at the equation

$$\ddot{\varepsilon} + \omega^2 \varepsilon = \left(\frac{3\dot{\omega}^2}{4\omega^{5/2}} - \frac{\ddot{\omega}}{2\omega^{3/2}}\right) \exp(i\varphi). \tag{40}$$

The right-hand side of (40) can be neglected under the conditions

$$|\ddot{\omega}/\omega^3| \ll 1, \quad |\dot{\omega}/\omega^2| \ll 1. \tag{41}$$

If the Larmor frequency $\omega(t)$ changes its sign, slowly passing through the value $\omega = 0$, the inequalities (41) cannot be guaranteed, and the situation can be quite different, as shown in Sections 5 and 6.

3.1.2. Sudden Jump of the Magnetic Field

A simple special case is an instantaneous jump of the frequency from the value ω_i at t < 0 to ω_f at t > 0. Then we have at t > 0 the solution (35) with

$$u_{\pm} = \frac{|\omega_f| \pm \omega_i}{2\sqrt{|\omega_f|\omega_i}},\tag{42}$$

so

$$\mathcal{E}_f/\mathcal{E}_i = \left[\left(\omega_f^2 + \omega_i^2 \right) (1 + s_0 \mathbf{Y}) - 2\omega_i |\omega_f| (s_0 \mathbf{Y} - 1) - 2\rho \left(\omega_f^2 - \omega_i^2 \right) \right] / \left(4\omega_i^2 \right).$$
(43)

Equation (43) is symmetric with respect to the inversion $\omega_f \to -\omega_f$. In particular, $\mathcal{E}_f / \mathcal{E}_i = 1$ if $\omega_f = -\omega_i$ (the instantaneous inversion of the magnetic field). Another interesting feature of Formula (43) is the non-analyticity of the sudden jump ratio $\mathcal{E}_f / \mathcal{E}_i$ as function of the final frequency ω_f at point $\omega_f = 0$ if $s_0 Y > 1$. This discontinuity of the derivative is clearly seen as a cusp in Figure 7.

Equation (43) predicts that the mean energy does not go to zero after the instantaneous jump of the frequency to $\omega_f = 0$ (contrary to the adiabatic evolution):

$$\mathcal{E}_f / \mathcal{E}_i = [1 + s_0 Y + 2\rho] / 4 \ge 1/2.$$
 (44)

One can question this result, because the limit $\omega_f \rightarrow 0$ is not justified in the initial Equations (35) and (42). However, the exact solution to Equation (3) with $\omega(t) = 0$ at t > 0, satisfying the initial conditions (28), has the form (this solution was used in reference [64] in connection with the concept of "quantum sling")

$$\varepsilon(t) = \omega_i^{-1/2} (1 + i\omega_i t). \tag{45}$$

Hence, $F_{\pm}(t) = \mp \omega_i^{1/2}$, so Equation (38) results in the same Formula (44). The minimal value 1/2 of the right-hand side of Equation (44) is achieved for zero temperature (Y = 1 and $\rho = 0$) in the isotropic trap ($s_0 = 1$). In this limit, $\mathcal{E}_f / \mathcal{E}_i = (\omega_i^2 + \omega_f^2) / (2\omega_i^2)$. However, the final energy can be much higher than the initial one after instantaneous switching off the magnetic field, if Y $\gg 1$ or $s_0 \gg 1$ (the high temperature initial state or a strongly anisotropic trap). The approximate formula in this case reads $\mathcal{E}_f / \mathcal{E}_i \approx s_0 \Upsilon(\omega_i - |\omega_f|)^2 / (4\omega_i^2)$ (provided the difference $1 - |\omega_f| / \omega_i$ is not very small).

The model of instantaneous jumps of parameters was used by many authors for the analysis of various physical processes [7,19,40,65–88]. Its validity is analyzed in the next sections. In particular, we show in Section 4.1 that the exact results for $\omega_f = 0$ in some cases can be quite different from (44).

3.1.3. Parametric Resonance

An approximate solution to Equation (3) in the form (35), with $\omega_f = \omega_i$ and *slowly time dependent coefficients*,

$$u_{+}(t) = \cosh(\omega_i \gamma t), \quad u_{-}(t) = -i \sinh(\omega_i \gamma t),$$
(46)

exists in the parametric resonance case, when the magnetic field is harmonically modulated at the *twice Larmor frequency* (see, e.g., [41,73,89,90]):

$$\omega(t) = \omega_i [1 + 2\gamma \cos(2\omega_i t)], \quad |\gamma| \ll 1.$$
(47)

Then,

$$\mathcal{E}(t)/\mathcal{E}(0) = \cosh^2(\omega_i \gamma t) + s_0 Y \sinh^2(\omega_i \gamma t).$$
(48)

Note that coefficient ρ does not enter Equation (48), because $\text{Re}(u_+u_-) = 0$ in the case involved.

3.2. Energy Fluctuations

The energy fluctuations can be characterized by the variance $\sigma_E = \langle \hat{H}^2 \rangle - \langle \hat{H} \rangle^2$, where

$$\langle \hat{H}^2 \rangle = (2m\omega^2)^2 \langle \hat{x}_r^4 + \hat{y}_r^4 + \hat{x}_r^2 \hat{y}_r^2 + \hat{y}_r^2 \hat{x}_r^2 \rangle.$$
(49)

The fourth order moments in the right-hand side of (49) can be easily calculated for the initial equilibrium state, because this state is *Gaussian*. Moreover, since the Hamiltonian (1) is *quadratic* with respect to the canonical variables, it transforms any Gaussian state to another Gaussian state. Therefore, we can use well known formulas of the classical probability theory (with some modifications due to the non-commutativity of the coordinate and momentum operators) for average values of the Gaussian distributions (see, e.g., [91]). Namely, the mean values of *symmetrical* (or Wigner–Weyl) products [92] of four operators,

 \hat{A} , \hat{B} , \hat{C} and \hat{D} (with zero mean values), can be expressed as sums of pair products of their second order central moments [91]:

$$\langle ABCD \rangle_W = \overline{AB} \cdot \overline{CD} + \overline{AC} \cdot \overline{BD} + \overline{AD} \cdot \overline{BC}.$$
 (50)

Here A, B, C, D can be any of variables x_r, y_r, x_c, y_c . The symbol $\langle ABCD \rangle_W$ means the quantum mechanical average value of the sum of all different products of operators $\hat{A}, \hat{B}, \hat{C}, \hat{D}$, taken in all possible orders, divided by the number of terms in the sum. The second order central moments are defined as $\overline{AB} \equiv \langle \hat{AB} + \hat{B}\hat{A} \rangle / 2$. Mean values of concrete products of operators in predefined orders can be expressed in terms of symmetrical mean values with the aid of commutation relations. The explicit expressions are given in Appendix B. Using that formulas, we obtain

$$\sigma_E = \left[2m\omega^2(t)\right]^2 \left(2\sigma_{11}^2 + 2\sigma_{22}^2 + [x_r, y_r]^2\right).$$

Comparing this expression with (A4) and (38) in the case of s = 1, we arrive at a surprisingly simple result

$$\sigma_E(t) = \mathcal{E}^2(t) - [\hbar\omega(t)]^2, \tag{51}$$

which holds for any values of parameters Y and ρ . If $s \neq 1$, then the formula for σ_E is much more involved (containing trigonometric functions of φ). For this reason, we do not consider here the case of $s \neq 1$ in connection with the dynamics of fluctuations. In view of Equation (21), the initial level of energy fluctuations is given by the formulas

$$\sigma_E(0) = (\hbar\omega_i)^2 \Big(\mathcal{C}^2 - 1 \Big), \qquad \sigma_E(0) / \mathcal{E}_i^2 = 1 - \tanh^2(\hbar\omega_i\beta).$$
(52)

3.3. Evolution of the Mean Magnetic Moment

Equations (8), (12), (29) and (30) result in the following explicit expression for the time dependent mean value of the magnetic moment:

$$\mathcal{M}(t) = -\frac{eG}{c}\omega(t)\mathrm{Tr}(\sigma_r + \sigma_{rc}) = -\frac{\mu_B \mathcal{C}}{2} \Big\{\omega(t)|\varepsilon|^2 + 1 + \mathrm{Ys}_0 \Big[\omega(t)|\varepsilon|^2 - 1\Big] - 2\rho\omega(t)\mathrm{Re}(\varepsilon^2)\Big\}.$$
 (53)

Note that the derivative $\dot{\varepsilon}(t)$ does not enter the formula for the mean magnetic moment, in contradistinction to the formula (38) for the mean energy. In particular, we have in the zero temperature case (C = Y = 1, $\rho = 0$)

$$\mathcal{M}^{(l)}(t) = -(\mu_B C/2) \Big[\omega(t) |\varepsilon|^2 (1+s_0) + 1 - s_0 \Big].$$
(54)

Parameter Y *almost* disappears from Equation (53) in the adiabatic case, when $\omega(t)|\varepsilon|^2 - 1 \approx 0$:

$$\mathcal{M}_{ad}(t) = \mu_B \mathcal{C}[\rho \cos(2\varphi) - 1], \qquad \varphi(t) = \int_0^t \omega(\tau) d\tau.$$
(55)

According to Equation (55), the mean value of the magnetic moment is the adiabatic invariant for $\rho = 0$ and C = 1 only (zero temperature initial state). If $\rho > 0$, $\mathcal{M}_{ad}(t)$ is an oscillating function of time (being always negative). Note that $|\mathcal{M}_{ad}(t)|$ can achieve very big values in the high temperature case, when $C \gg 1$. Moreover, the parameter Y will make a contribution when $Y \gg 1$, due to corrections to the adiabatic approximation. We return to this issue in Section 9.

In non-adiabatic regimes, when the difference $\omega(t)|\varepsilon|^2 - 1$ is not close to zero (including all situations with $\omega \leq 0$), Equation (53) shows that the contribution of terms containing parameter ρ can be neglected (because ρ is close to zero for low temperatures and $\rho \ll s_0 Y$ in the high-temperature case). This observation will help us to simplify many formulas. In the asymptotic regime (35) we obtain

$$|\omega_f||\varepsilon|^2 = |u_-|^2 + |u_+|^2 + 2\operatorname{Re}(u_-u_+^*)\cos(2|\omega_f|t) + 2\operatorname{Im}(u_-u_+^*)\sin(2|\omega_f|t), \quad (56)$$

$$|\omega_f|\operatorname{Re}(\varepsilon^2) = \operatorname{Re}(u_-^2 + u_+^2)\cos(2|\omega_f|t) + \operatorname{Im}(u_-^2 - u_+^2)\sin(2|\omega_f|t) + 2\operatorname{Re}(u_-u_+).$$
 (57)

Using the formula $a \cos(x) + b \sin(x) = \sqrt{a^2 + b^2} \sin(x + \phi)$ (where ϕ is some phase which is not interesting for our purposes), we can rewrite the right-hand side of Equation (53) as a sum of constant (averaged over temporal oscillations) and oscillating parts:

$$\mathcal{M}(t) = \langle \langle \mathcal{M} \rangle \rangle + \Delta \widetilde{\mathcal{M}} \sin(2|\omega_f|t + \phi), \tag{58}$$

$$\langle \langle \mathcal{M} \rangle \rangle = -\mu_B \mathcal{C}\sigma \Big[|u_\sigma|^2 + |u_{-\sigma}|^2 s_0 \mathbf{Y} - 2\rho \operatorname{Re}(u_- u_+) \Big], \qquad \sigma = \omega_f / |\omega_f|, \tag{59}$$

$$|\widetilde{\Delta \mathcal{M}}| = |\mu_B \mathcal{C}| \Big\{ (1+s_0 Y)^2 |u_+u_-|^2 - 2\rho (1+s_0 Y) \operatorname{Re}(u_+u_-) \Big(|u_+|^2 + |u_-|^2 \Big) \\ + \rho^2 \Big[|u_+|^2 + |u_-|^2 + 2\operatorname{Re}(u_+^2 u_-^2) \Big] \Big\}^{1/2}.$$
(60)

Note that the consequence of identity (36) is the relation

$$|u_{+}|^{2} + |u_{-}|^{2} = \sqrt{1 + 4|u_{+}u_{-}|^{2}}.$$
(61)

The most simple expressions can be written for $s_0 Y = 1$ and $\rho = 0$:

$$\langle\langle \mathcal{M} \rangle\rangle = -\mu_B \mathcal{C}\sigma \sqrt{1+4|u_+u_-|^2}, \qquad |\widetilde{\Delta \mathcal{M}}| = 2|\mu_B \mathcal{C}u_+u_-|.$$
(62)

Other simple formulas can be written in the high-temperature case $s_0 Y \gg 1$. If $\omega_f < 0$, then,

$$\langle \langle \mathcal{M} \rangle \rangle \approx \frac{1}{2} \mu_B \mathcal{C} s_0 Y \left(1 + \sqrt{1 + 4|u_+ u_-|^2} \right), \qquad |\widetilde{\Delta \mathcal{M}}| \approx |\mu_B \mathcal{C} s_0 Y u_+ u_-|. \tag{63}$$

We see that the amplitude of oscillations is close to the average value if $|u_+u_-| \gg 1$, being always smaller than the average value. Consequently, $\mathcal{M}(t)$ does not change the sign in the asymptotic regime in these two special cases.

In non-adiabatic regimes, the terms containing parameter ρ can be neglected in Equations (59) and (60). In these cases, we have to calculate the coefficient $|u_-|^2$ only. In particular, for $\omega_f < 0$ we can use the following approximate formulas:

$$\langle \langle \mathcal{M} \rangle \rangle \approx \mu_B \mathcal{C} \Big[|u_-|^2 (1+s_0 \mathbf{Y}) + s_0 \mathbf{Y} \Big], \qquad |\widetilde{\Delta \mathcal{M}}| = \mu_B \mathcal{C} (1+s_0 \mathbf{Y}) |u_-| \sqrt{1+|u_-|^2}.$$
(64)

3.3.1. The Case of Sudden Jump

Formulas (53), (56) and (57) can be simplified in the special case of the sudden jump of magnetic field, when coefficients u_{\pm} are real: see Equation (42). Then, for any sign of the final frequency ω_f , we obtain

$$\mathcal{M}(t) = -\mu_B \mathcal{C} \left\{ \frac{\omega_f + \omega_i}{2\omega_i} - \rho \frac{\omega_f}{\omega_i} + Ys_0 \frac{\omega_f - \omega_i}{2\omega_i} + \sin^2(\omega_f t) \left[\rho W_+ - \frac{W_-}{2} (1 + Ys_0) \right] \right\}, \tag{65}$$

where $W_{\pm} = (\omega_f^2 \pm \omega_i^2) / (\omega_i \omega_f)$. In particular, at zero temperature we have the ratio

$$R \equiv \frac{|\widetilde{\Delta \mathcal{M}}|}{|\langle\langle \mathcal{M} \rangle\rangle|} = \left|\frac{\omega_f^2 - \omega_i^2}{\omega_f^2 + \omega_i^2}\right|.$$
(66)

The magnetic moment changes its sign immediately after the jump (at t = 0+) if

$$\omega_f < \omega_* = \omega_i \frac{Ys_0 - 1}{Ys_0 + 1 - 2\rho}$$

Note that ω_* is only slightly smaller than ω_i in the high-temperature case (Y \gg 1 and $\rho \approx$ 1). However, even in the zero-temperature case (Y = 1 and ρ = 0), ω_* can be close to ω_i in strongly anisotropic initial traps wih $s_0 \gg$ 1. If ω_f = 0 exactly, then

$$\mathcal{M}_f/(\mu_B \mathcal{C}) = (Ys_0 - 1)/2 = const \ge 0 \tag{67}$$

after switching off the field. The same result follows from Equation (53) with $\omega(t) = 0$ and $\varepsilon(t) = \omega_i^{-1/2}(1 + i\omega_i t)$ at t > 0. However, if $\omega_f \neq 0$, then the magnetic moment oscillates with frequency $2|\omega_f|$, and the amplitude of oscillations can be rather high. For example, for $|\omega_f| \ll \omega_i$ we have

$$\mathcal{M}(t) = -\frac{\mu_B \mathcal{C}}{2} \left| 1 - Ys_0 + \frac{\omega_i}{\omega_f} \sin^2(\omega_f t) (1 + Ys_0 + 2\rho) \right|.$$
(68)

Due to the fraction ω_i/ω_f , the magnetic moment can attain periodically very high negative values (i.e., of the same sign as the initial value \mathcal{M}_i) for $\omega_f > 0$ (and positive values for $\omega_f < 0$). Moreover, $\mathcal{M}(t)$ changes its sign during the evolution if $\omega_f > 0$, because $1-Ys_0 < 0$.

Equations (67) and (68) show that the division of the mean magnetic moment in the constant and oscillating parts (58) is questionable for $\omega_f \to 0$, when the period of oscillations becomes extremely large. Indeed, Equation (68) yields the ratio $R = |\widetilde{\Delta M}|/|\langle \langle M \rangle \rangle| \approx 1$ if $|1-Ys_0| \ll |\omega_i/\omega_f|(1+Ys_0+2\rho)$, while Equation (67) yields $\widetilde{\Delta M} = 0$ if $\omega_f = 0$ exactly.

After the sudden inversion of magnetic field ($\omega_f = -\omega_i$) we have the positive function

$$\mathcal{M}(t)/(\mu_B \mathcal{C}) = Y s_0 - \rho + 2\rho \sin^2(\omega_i t), \tag{69}$$

which shows that the amplitude of oscillations is very small compared with the average value $\langle \langle \mathcal{M} \rangle \rangle$ for this specific choice of the final frequency.

3.3.2. Parametric Resonance

In the parametric resonance case (46) we have

$$\mathcal{M}_{res}(t) = -\mu_B \mathcal{C} \Big[\cosh^2(\omega_i \gamma t) + Y s_0 \sinh^2(\omega_i \gamma t) + (1 + Y s_0) \sinh(2\omega_i \gamma t) \sin(2\omega_i t) / 2 - \rho \cos(2\omega_i t) \Big].$$

This quantity grows with time by the absolute value, but it does not change its initial negative sign, despite strong oscillations with the frequency $2\omega_i$. In particular, when $\omega_i \gamma t \gg 1$, the ratio $[-\mathcal{M}_{res}(t)/(\mu_B C)]$ rapidly oscillates between the maximal value close to $\exp(2\omega_i \gamma t)(1 + Ys_0)/2$ and the minimal value which is close to zero.

3.4. Magnetic Moment Fluctuations

The magnetic moment fluctuations can be characterized by the variance $\sigma_M \equiv \langle \hat{\mathcal{M}}^2 \rangle - \langle \hat{\mathcal{M}} \rangle^2$. Using Equations (5), (8) and (12), we can write $\hat{\mathcal{M}}^2 = e^2 \hat{H}^2 / (mc\Omega)^2 + \hat{k}$, where

$$\hat{K} = \frac{(e\omega)^2}{c^2} \Big[\hat{x}_c^2 \hat{x}_r^2 + \hat{y}_c^2 \hat{y}_r^2 + \hat{x}_c \hat{y}_c \hat{x}_r \hat{y}_r + \hat{y}_c \hat{x}_c \hat{y}_r \hat{x}_r + \hat{x}_c \left(\hat{y}_r^2 \hat{x}_r + \hat{x}_r \hat{y}_r^2 \right) + \hat{y}_c \left(\hat{x}_r^2 \hat{y}_r + \hat{y}_r \hat{x}_r^2 \right) + 2 \left(\hat{x}_r^3 \hat{x}_c + \hat{y}_r^3 \hat{y}_c \right) \Big].$$

The average value of \hat{H}^2 was calculated in Section 3.2. Average values of other fourth-order products of operators can be calculated according to the rule (50), using explicit formulas given in Appendix B. However, explicit expressions in terms of all initial parameters are rather involved: see Equations (A4)–(A6). For this reason, we confine

ourselves here to the case of symmetric trap (s = 1), with $\overline{x_r y_r} = \overline{x_c y_c} = 0$. Then, taking into account formula (53) and the symmetries of matrices (A9)–(A11), we find

$$\sigma_M = \left[e\omega(t)/c\right]^2 \left\{ 2\left(2\sigma_{11}^2 - \sigma_{14}^2\right) + 8\sigma_{11}\sigma_{13} + 2\sigma_{13}^2 + 2\sigma_{11}\sigma_{33} + \left[\hat{x}_r, \hat{y}_r\right]/2 \right\}.$$
 (70)

Nonetheless, even this formula is still rather cumbersome, as soon as each term σ_{ij} is an inhomogeneous linear combination of parameters Y and ρ with different coefficients. Therefore, we confine ourselves here to the limit cases of low and high initial temperatures.

In the zero temperature case ($\rho = 0$, C = Y = 1), using Equations (A9) and (A11) together with the identity

$$|\varepsilon|^2 |\dot{\varepsilon}|^2 - \operatorname{Re}^2(\dot{\varepsilon}\varepsilon^*) = \operatorname{Im}^2(\dot{\varepsilon}\varepsilon^*) \equiv 1,$$

we obtain after some algebra an extremely simple formula

$$\sigma_M^{(l)}(t) = \mu_B^2 \left[\omega(t) |\varepsilon|^2 \right]^2 = \left[\mathcal{M}^{(l)}(t) \right]^2,\tag{71}$$

which shows that quantum fluctuations of the magnetic moment are always strong, even at zero temperature.

In the adiabatic case, matrix (34) leads to the formula

$$\sigma_M^{(ad)}(t) = (\mu_B C)^2 \Big[2 + Y + \rho^2 \cos^2(2\varphi) - 4\rho \cos(2\varphi) \Big] / 2 - \mu_B^2 / 2.$$
(72)

In contradistinction to Equation (55) for the mean magnetic moment, the magnetic moment variance contains the term proportional to Y in the adiabatic regime. Therefore, in the high temperature case we have $\sigma_M^{(ad)} \approx (\mu_B C)^2 Y/2 \gg M_{ad}^2$. Moreover, $\sigma_M^{(ad)}(t)$ is almost constant for Y \gg 1, since the amplitude of oscillations is much smaller than Y (remember that $\rho \leq 1$). On the other hand, in the non-adiabatic regime we obtain, taking into account only terms proportional to Y in matrices (A9)–(A11) and comparing the result with (53), the following formula in the high temperature case:

$$\sigma_M^{(h)} = (\mu_B \mathcal{C} \mathbf{Y})^2 \Big[\omega(t) |\varepsilon|^2 - 1 \Big]^2 = 4 \Big[\mathcal{M}^{(h)} \Big]^2.$$
(73)

It is valid provided $Y[\omega(t)|\varepsilon|^2 - 1] \gg 1$.

It was shown in paper [93] that quantum fluctuations of the magnetic moment are very strong in the high-temperature equilibrium state (when the *mean value* is small). The formulas of this section show that time-dependent magnetic fields amplify these fluctuations. Hence, in each concrete measurement one can obtain the values of the magnetic moment of any sign, with huge differences in outcomes of different experiments. The mean squared deviations can be much bigger than the mean values obtained after averaging over many tests.

4. Explicit Solutions of the Oscillator Equation in Terms of Elementary Functions

Exact solutions to Equation (3) are known for about a dozen of families of functions $\omega(t)$: see, e.g., a list in [62] (since we consider the circular gauge in this section, ω means the *Larmor frequency*). In the majority of cases, these solutions are expressed in terms of various special functions. Nonetheless, there exist at least three specific examples, when solutions can be expressed in terms of elementary functions. Two of them describe the inverse power law decrease of the magnetic field to zero value, while the third one corresponds to the exponential-like decrease to an arbitrary final value.

4.1. Inverse Linear Decrease of Magnetic Field

One can easily verify that Equation (3) with the function

$$\omega(t) = \begin{cases} \omega_0, & t \le 0\\ \omega_0 t_0 / (t+t_0) = \omega_0 / \tau, & t \ge 0 \end{cases}, \quad \tau = 1 + t / t_0$$
(74)

has solutions $\tau^{1/2\pm r}$, where $r = \sqrt{1/4 - u^2}$ and $u = \omega_0 t_0$ (see, e.g., papers [94,95]). Hence, the function $\varepsilon(t)$ satisfying the initial conditions (28) has the following form at $t \ge 0$ (or $\tau \ge 1$):

$$\varepsilon(t) = \frac{\sqrt{\tau}}{4r\sqrt{\omega_0}} \left[(2r + 2iu - 1)\tau^r + (2r - 2iu + 1)\tau^{-r} \right],$$
(75)
$$\dot{\varepsilon}(t) = \frac{i\sqrt{\omega_0}}{4r\sqrt{\tau}} \left[(2r + 2iu + 1)\tau^r + (2r - 2iu - 1)\tau^{-r} \right].$$

Note that the adiabaticity parameters, introduced in Equation (41), have very simple and time independent forms in the case involved: $|\dot{\omega}/\omega^2| = (\omega_0 t_0)^{-1} = u^{-1}$, $|\ddot{\omega}/\omega^3| = 2u^{-1}$. Consequently, the adiabatic regime corresponds to values $u \gg 1$, whereas the case of $u \ll 1$ can be considered as a smooth analog of sudden jump. Note that function (75) is close to (45) for $\tau \gg 1$ and $u \ll 1$. However, these functions do not coincide exactly. Important consequences of this difference are shown below.

4.1.1. Fast Field Variation

If u < 1/2, Equation (38) results in the formula

$$\mathcal{E}(t)/\mathcal{E}_{i} = \left[\left(\tau^{r} - \tau^{-r}\right)^{2} + 16r^{2} + s_{0}Y\left(\tau^{r} - \tau^{-r}\right)^{2} + 4\rho r\left(\tau^{2r} - \tau^{-2r}\right) \right] / (16\tau r^{2}).$$
(76)

If $u \ll 1$, then $t_0 \ll \omega_0^{-1}$. Consequently, practically for all values of time variable t, which are not extremely small, we have $\tau \gg 1$ (for example, if $t = \omega_0^{-1}$, then $\tau \approx u^{-1}$). Moreover, 2r is very close to unity in this case. Neglecting the terms τ^{-2r} and putting r = 1/2 in coefficients of Equation (76) (except for the exponent $r = (1 - \delta)/2$), we arrive at a simplified expression

$$\mathcal{E}(t)/\mathcal{E}_i \approx (1+s_0 \mathbf{Y}+2\rho)/(4\tau^{\delta}), \quad \delta = 1-2r \approx 2u^2 \ll 1.$$
(77)

Hence, the mean energy rapidly drops to the sudden jump value (44), and remains at this level for a long time interval, when $\tau^{\delta} \approx 1$. Note that the relative accuracy of approximation (77) is better than 0.01 already for $t > 10t_0$. Finally, the energy will drop to zero anyway, but this will happen for extremely big values of τ . For example, if $s_0 Y \gg 1$, then the inequality $\tau \gg \tau_* = (s_0 Y/4)^{1/\delta}$ must be fulfilled (in order to have $\mathcal{E}(\tau)/\mathcal{E}_i < 1$). If, for instance, u = 0.1, $s_0 = 1$ and Y = 40, then $\tau_* \approx 10^{50}$.

Equation (53) yields the following expression for the mean magnetic moment:

$$\mathcal{M}(\tau) = -\mu_B \mathcal{C} \left\{ 1 + \frac{1 + s_0 Y}{16r^2} \left[(1 - 2r)\tau^{2r} + (1 + 2r)\tau^{-2r} - 2 \right] + \frac{\rho}{4r} \left[(1 - 2r)\tau^{2r} - (1 + 2r)\tau^{-2r} \right] \right\}.$$

For $u \ll 1$ and $\tau \gg 1$, this expression can be simplified as

$$\mathcal{M}(\tau) = -\mu_B \mathcal{C} \bigg\{ \frac{1 - s_0 Y}{2} + \frac{\delta}{4} \tau^{1 - \delta} (1 + s_0 Y + 2\rho) \bigg\}.$$
(78)

Neglecting the term proportional to δ in (78), one arrives at the sudden jump approximation formula (67). However, this can be done provided $\tau \ll 1/\delta$ only. When $\tau \to \infty$, the magnetic moment grows unlimitedly (maintaining the initial sign).

In the intermediate case of u = 1/2 we have

$$\mathcal{E}(t)/\mathcal{E}_{i} = \frac{1}{\tau} \Big[1 + \ln^{2}(\tau)(1 + s_{0}Y)/4 + \rho \ln(\tau) \Big],$$
(79)

$$\mathcal{M} = \mu_B \mathcal{C} \Big\{ \rho - 1 - (1 + s_0 Y) [\ln^2(\tau) - 2\ln(\tau)] / 4 - \rho \ln(\tau) \Big\}.$$
(80)

The mean energy goes to zero value as $t \to \infty$, while the magnetic moment increases unlimitedly. The role of the asymmetry parameter s_0 is shown in Figure 1.

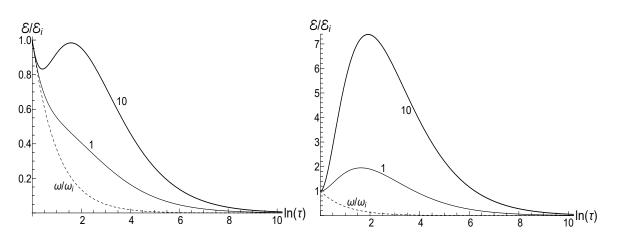


Figure 1. The ratio $\mathcal{E}(\tau)/\mathcal{E}_i$ for different values of the asymmetry parameter *s* (given nearby the curves) for the inverselinear decay of magnetic field (74) with $u = \omega_0 t_0 = 1/2$. (Left) the low temperature case, $\rho = 0$, Y = 1. (Right) the high temperature case, $\rho = 1$, Y = 10. The trace lines show the ratio $\omega(\tau)/\omega_i$.

4.1.2. Slow Field Variation

If
$$u > 1/2$$
, then,
 $\varepsilon(t) = [\omega(t)]^{-1/2} \Big[e^{i\nu} + \sin(\nu)(2i\delta_u - 1)/(2\gamma) \Big], \quad \dot{\varepsilon}(t) = i[\omega(t)]^{1/2} \Big[e^{i\nu} + \sin(\nu)(2i\delta_u + 1)/(2\gamma) \Big],$

where $\gamma = \sqrt{u^2 - 1/4} = |r|$, $\nu = \gamma \ln(\tau)$ and $\delta_u = u - \gamma$. Note that ν is close to the adiabatic phase $\int_0^t \omega(x) dx = u \ln(\tau)$ for $u \gg 1$, although these quantities do not coincide exactly. Now, Equation (38) assumes the form

$$\mathcal{E}(t)/\mathcal{E}_i = \frac{1}{\tau} \left[1 + \frac{\sin^2(\nu)(2+s_0\mathbf{Y})}{2(4u^2-1)} + \frac{\rho\sin(2\nu)}{\sqrt{4u^2-1}} \right].$$
(81)

This formula gives us the accuracy of the adiabatic invariant $\mathcal{E}(t)/\omega(t) = \mathcal{E}_i/\omega_i$ for $u \gg 1$. The peculiarity of the frequency dependence (74) is that the adiabatic regime is maintained even when $\omega(\tau) \to 0$, whereas the condition (41) fails for a generic function $\omega(t)$, if ω is close to zero: see examples in the following sections.

In all the cases, the mean energy tends, finally, to the zero value, although the necessary effective time depends on the parameter *u*. Paradoxically, this final effective time is much bigger in the "initial fast evolution" case (*almost* sudden jump, $u \ll 1$) than in the "slow evolution" case (almost adiabatic, $u \gg 1$). Examples of the evolution are shown in Figures 1 and 2. It is impressive that the mean energy is still very far from the asymptotic zero value even when the frequency is 100 times smaller than the initial value (when $\ln \tau \approx 4.6$), if $u \leq 1/2$. Moreover, no proportionality between $\mathcal{E}(t)$ and $\omega(t)$ is observed if $s_0 Y \gg 1$, even if u > 1/2.

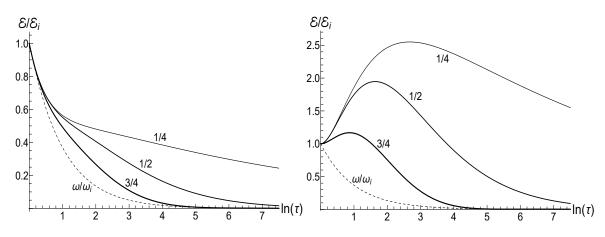


Figure 2. The ratio $\mathcal{E}(\tau)/\mathcal{E}_i$ for different values of the evolution speed parameter $u = \omega_0 t_0$ (given nearby the curves) for the inverse-linear decay of magnetic field (74) with the asymmetry parameter s = 1 (an isotropic trap). (Left) the low temperature case, $\rho = 0$, Y = 1. (**Right**) the high temperature case, $\rho = 1$, Y = 10. The trace lines show the ratio $\omega(\tau)/\omega_i$.

The mean magnetic moment equals

$$\mathcal{M} = \mu_B \mathcal{C}[\rho \cos(2\nu) - 1] - \frac{\mu_B \mathcal{C}}{4u^2 - 1} \Big\{ (1 + s_0 \mathbf{Y}) \Big[\sin^2(\nu) - |r| \sin(2\nu) \Big] + 2\rho |r| \sin(2\nu) \Big\}.$$
(82)

This formula gives corrections to the adiabatic Equation (55) (which corresponds to $u \gg 1$), demonstrating again the absence of the adiabatic invariance for the magnetic moment.

The mean magnetic moment oscillates with a logarithmically increasing frequency in the "adiabatic" case u > 1/2, while it increases unlimitedly if $u \le 1/2$. This behavior is shown in Figure 3. We see that neither adiabatic nor sudden jump approximations work in the whole time axis, although both approximations can have sense inside some limited time intervals.

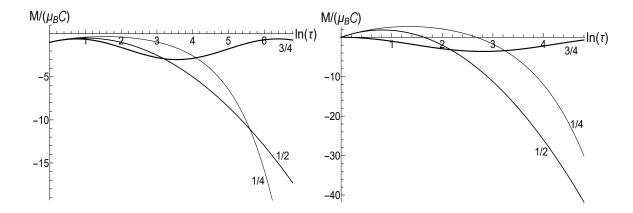


Figure 3. The mean magnetic moment $\mathcal{M}(\tau)$ for different values of the evolution speed parameter $u = \omega_0 t_0$ (given nearby the curves) for the inverse-linear decay of magnetic field (74) with the asymmetry parameter s = 1 (an isotropic trap). (**Left**) the low temperature case, $\rho = 0$, Y = 1. (**Right**) the high temperature case, $\rho = 1$, Y = 10.

4.2. Inverse Quadratic Decrease of Magnetic Field

It is interesting that there exists the function $\omega(t)$ for which the adiabatic form of solution (32) is *exact*. To find it, one has to solve the equation following from Formula (40): $2\omega\ddot{\omega} = 3\dot{\omega}^2$. Using the standard technique, one can transform it to the linear equation $dy/d\omega = 3y/\omega$ with respect to function $y = \dot{\omega}^2$. Finally, we arrive at the following function (assuming that $\omega = \omega_0 = const$ for $t \le 0$):

$$\omega(t) = \begin{cases} \omega_0, & \tau \le 1\\ \omega_0/\tau^2, & \tau \ge 1 \end{cases}, \quad \tau = 1 + t/t_0, \quad u = \omega_0 t_0.$$
(83)

Analytic solutions to Equation (3) with this function have the form $\tau \exp(\pm iu/\tau)$ (see also, e.g., reference [96]).

Now, the adiabatic parameters depend on time: $|\dot{\omega}|/\omega^2 = 2\tau/u$, $|\ddot{\omega}|/\omega^3 = 6(\tau/u)^2$. Note that $\tau/u = (t + t_0)/(\omega_0 t_0^2)$. The necessary condition for the adiabatic approximation is $u \gg 1$. However, even under this condition, the adiabatic approximation is expected to fail asymptotically, when $t \gg \omega_0^{-1} u^2$. On the other hand, one can expect that the sudden jump approximation can be quite good for $u \ll 1$ and any value of τ . However, what happens in reality?

One can verify that function $\varepsilon(t)$ satisfying the initial conditions (28) is the following superposition of functions $\tau \exp(\pm iu/\tau)$ at $t \ge 0$:

$$\varepsilon(t) = \frac{\tau}{u\sqrt{\omega_0}} [u \exp(i\varphi) - \sin(\varphi)] = [\omega(t)]^{-1/2} [\exp(i\varphi) - \sin(\varphi)/u], \tag{84}$$

$$\varphi = u(1 - 1/\tau) = \frac{u\omega_0 t}{u + \omega_0 t} \equiv \int_0^t \omega(x) dx.$$
(85)

The time derivative equals

$$\begin{split} \dot{\varepsilon}(t) &= \frac{\sqrt{\omega_0}}{u^2 \tau} [u(\tau + iu) \exp(i\varphi) - \tau \sin(\varphi) - u \cos(\varphi)] \\ &= [\omega(t)]^{1/2} \Big[i \exp(i\varphi) (1 - i\tau/u) - (\tau \sin\varphi + u \cos\varphi)/u^2 \Big]. \end{split}$$

This formula clearly shows that the condition $u \gg 1$ is not sufficient for the validity of the adiabatic approximation: an additional condition $\tau \ll u$ must be fulfilled. Other useful relations are

$$F_{+}(t) \equiv \omega(t)\varepsilon(t) + i\dot{\varepsilon}(t) = [\omega(t)]^{1/2} \Big\{ (i\tau/u) \exp(i\varphi) - [(u+i\tau)\sin\varphi + iu\cos\varphi]/u^2 \Big\},$$
(86)

$$F_{-}(t) \equiv \omega(t)\varepsilon(t) - i\dot{\varepsilon}(t) = [\omega(t)]^{1/2} \Big\{ 2\exp(i\varphi)[1 - i\tau/(2u)] + [(i\tau - u)\sin\varphi + iu\cos\varphi]/u^2 \Big\}.$$
(87)

The limit values at $\tau = \infty$,

$$F_{\pm}(\infty) = \pm i \sqrt{\omega_0} [u \exp(iu) - \sin(u)] / u^2, \qquad (88)$$

yield the following nonzero asymptotic value of the mean energy, according to Equation (38):

$$\mathcal{E}(\infty) = \frac{\mathcal{E}_i}{4u^4} \Big\{ \Big[u^2 + \sin^2(u) - u\sin(2u) \Big] (1 + s_0 Y) - 2\rho \Big[u^2\cos(2u) + \sin^2(u) - u\sin(2u) \Big] \Big\}.$$
(89)

In the limit $u \to 0$, Equation (89) goes to the sudden jump approximation Formula (44), up to terms of the order of u^2 . On the other hand, the Taylor expansions of functions (86) and (87) for $u \ll 1$,

$$F_{+} = -\sqrt{\omega_{0}} \left[1 - \tau^{-2} + i(u/3) \left(1 - \tau^{-1} \right)^{3} + \mathcal{O}(u^{2}) \right],$$

$$F_{-} = \sqrt{\omega_{0}} \left[1 + \tau^{-2} + i(u/3) \left(1 + 3\tau^{-1} - 3\tau^{-2} - \tau^{-3} \right) + \mathcal{O}(u^{2}) \right]$$

show that the accuracy of the sudden jump approximation is about 10% already for $t = 2t_0$ (or $\tau = 3$). For $t = 9t_0$ (or $\tau = 10$), the accuracy is about 1%.

Formula (53) for the mean magnetic moment assumes the form

$$\mathcal{M} = -\mu_B \mathcal{C} \left\{ 1 - \rho \cos(2\varphi) + \frac{1}{2} (1 + s_0 Y - 2\rho) \left[\frac{\sin^2(\varphi)}{u^2} - \frac{\sin(2\varphi)}{u} \right] \right\}.$$
 (90)

If $u \ll 1$ (the sudden jump regime), then,

$$\mathcal{M}(\tau) = \frac{1}{2}\mu_B \mathcal{C}\Big[s_0 Y - 1 - (1 + s_0 Y - 2\rho)/\tau^2 + \mathcal{O}(u^2)\Big],\tag{91}$$

in accordance with Equation (67). On the other hand, if $u \gg 1$ (the adiabatic regime), the asymptotic value

$$\mathcal{M}(\infty) = -\mu_B \mathcal{C} \Big[1 - \rho \cos(2u) + \mathcal{O}(u^{-1}) \Big], \tag{92}$$

appears to be very sensitive to the concrete value of parameter *u*. In this case, the mean magnetic moment is preserved for the zero-temperature initial state ($\rho = 0$), while it can be much higher than the initial one for high-temperature initial states ($\rho \approx 1$), for almost all values of *u*. Figures 4 and 5 show functions $\mathcal{E}(\tau)/\mathcal{E}_i$ and $\mathcal{M}(\tau)$ for different values of parameter *u* in the isotropic traps with s = 1.

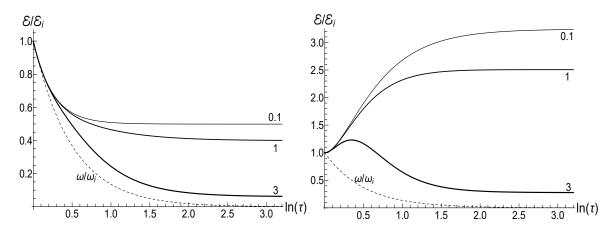


Figure 4. The ratio $\mathcal{E}(\tau)/\mathcal{E}_i$ for different values of the evolution speed parameter $u = \omega_0 t_0$ (given nearby the curves) for the inverse-quadratic decay of magnetic field (83) with the asymmetry parameter s = 1 (an isotropic trap). (Left) the low temperature case, $\rho = 0$, Y = 1. (**Right**) the high temperature case, $\rho = 1$, Y = 10. The trace lines show the ratio $\omega(\tau)/\omega_i$.

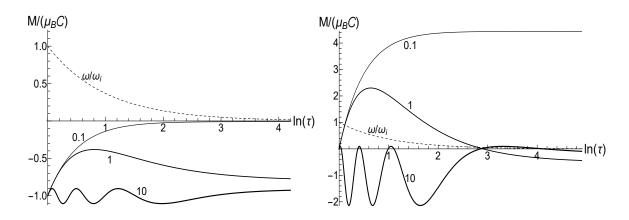


Figure 5. The mean magnetic moment $\mathcal{M}(\tau)$ for different values of the evolution speed parameter $u = \omega_0 t_0$ (given nearby the curves) for the inverse-quadratic decay of magnetic field (83) with the asymmetry parameter s = 1 (an isotropic trap). (**Left**) the low temperature case, $\rho = 0$, Y = 1. (**Right**) the high temperature case, $\rho = 1$, Y = 10. The trace lines show the ratio $\omega(\tau)/\omega_i$.

4.3. Exponential-Like Decrease of Frequency to a Final Value

Equation (3) can be solved in terms of trigonometric and hyperbolic functions for [97]

$$\omega^{2}(t) = \omega^{2} + \frac{2\omega_{0}^{2}}{\cosh^{2}(\omega_{0}t)}.$$
(93)

This example is interesting, because it describes the evolution which is neither adiabatic nor fast. In this case, we have $\omega_i^2 = \omega^2 + 2\omega_0^2$ and $\omega_f = \omega$. It is convenient to introduce the "intermediate" frequency $\omega_1^2 = \omega^2 + \omega_0^2$. Then, the solution satisfying the initial conditions (28) at t = 0 has the form

$$\varepsilon(t) = D_{+}e^{i\omega t} \left[1 + i\frac{\omega_{0}}{\omega} \tanh(\tau) \right] + D_{-}e^{-i\omega t} \left[1 - i\frac{\omega_{0}}{\omega} \tanh(\tau) \right], \quad D_{\pm} = \frac{\omega_{1}^{2} \pm \omega\omega_{i}}{2\omega_{1}^{2}\sqrt{\omega_{i}}}, \quad \tau = \omega_{0}t.$$
(94)

This function becomes very close to the asymptotic form (35) already for $\tau > 4$ (since tanh(4) ≈ 0.9993), unless the ratio ω/ω_0 is extremely small. The coefficients u_{\pm} in this case are given by the formula $u_{\pm} = \sqrt{\omega}D_{\pm}(1 \pm i\omega_0/\omega)$. Using Equation (39), we obtain the asymptotic mean energy

$$\mathcal{E}(\infty) = \frac{\mathcal{E}_i}{4\omega_1^2 \omega_i^2} \bigg[\left(\omega_1^2 + \omega \omega_i \right)^2 + s_0 Y \left(\omega_1^2 - \omega \omega_i \right)^2 - 2\rho \omega_0^4 \bigg].$$
(95)

If $\omega \gg \omega_0$, then the final frequency is very close to the initial one, so $\mathcal{E}(\infty) \approx \mathcal{E}_i$ for any values of parameters Y and ρ . On the other hand, if $\omega = 0$, then,

$$\mathcal{E}(\infty)/\mathcal{E}_i = (1 + s_0 Y - 2\rho)/8.$$
 (96)

The minimum 1/4 of this ratio is achieved for the initial zero temperature and isotropic trap, while it can be quite high in the high temperature case. The ratio $\mathcal{E}(\infty)/\mathcal{E}_i$ is monotonously increasing function of the final frequency ω in the low-temperature case (Y = 1). However, it shows a more interesting behavior as function of the ratio ω/ω_0 in the high-temperature case (Y \gg 1): see Figure 6. We do not bring here explicit formulas for the time-dependent function $\mathcal{E}(\tau)$, since they are rather cumbersome.

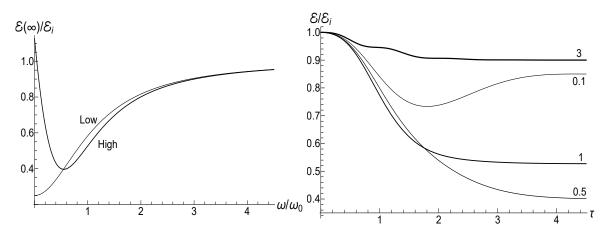


Figure 6. (Left) The asymptotic ratio $\mathcal{E}(\infty)/\mathcal{E}_i$ as function of the ratio ω/ω_0 for the exponential-like variation of magnetic field (93) in the low-temperature ($\rho = 0$, Y = 1) and high temperature ($\rho = 1$, Y = 10) cases. (**Right**) The time-dependent ratio $\mathcal{E}(\tau)/\mathcal{E}_i$ in the high-temperature case ($\rho = 1$, Y = 10), for different values of the ratio ω/ω_0 (shown nearby the related curves). The asymmetry parameter s = 1 (the isotropic trap).

4.3.1. A Decrease to Zero Final Frequency

Taking the limit $\omega \rightarrow 0$ in Equation (94), we obtain the solution

$$\varepsilon(t) = \omega_i^{-1/2} \Big[1 - \tau \tanh(\tau) + i\sqrt{2} \tanh(\tau) \Big], \qquad \dot{\varepsilon}(t) = \frac{\omega_0 \Big[i\sqrt{2} - \tau - \sinh(\tau) \cosh(\tau) \Big]}{\omega_i^{1/2} \cosh^2(\tau)}, \quad (97)$$

with $\omega_i = \sqrt{2}\omega_0$ and $\tau = \omega_0 t$. Hence,

$$|F_{\pm}|^{2} = \frac{\omega_{i}[C_{0}(\tau) + C_{\mp}(\tau) - 2]}{2\cosh^{4}(\tau)}, \qquad \operatorname{Re}(F_{-}F_{+}) = \frac{\omega_{i}\left[C_{0}(\tau) - 3\cosh^{2}(\tau) + 2\right]}{2\cosh^{4}(\tau)},$$

 $C_{0}(\tau) = \cosh^{4}(\tau) - 2\tau \cosh(\tau) \sinh(\tau) + \tau^{2} \Big[2\cosh^{2}(\tau) - 1 \Big], \quad C_{\pm}(\tau) = \cosh^{2}(\tau) [5 \pm 4\cosh(\tau)].$

The evolution of mean energy is given by the formula

$$\mathcal{E}(\tau)/\mathcal{E}_{i} = \frac{C_{+} + C_{0} - 2 + s_{0}Y(C_{-} + C_{0} - 2) - 2\rho \left[2 + C_{0} - 3\cosh^{2}(\tau)\right]}{8\cosh^{4}(\tau)}.$$
(98)

The asymptotic value at $\tau \rightarrow \infty$ is given by Equation (96).

Using Equation (53), we obtain the following expression for the mean magnetic moment:

$$\mathcal{M}(\tau) = \frac{-\mu_B \mathcal{C}}{2\cosh(\tau)} \Big[\mathcal{S} + (1 - s_0 \mathbf{Y}) \cosh(\tau) - 2\mathcal{S}\tau \tanh(\tau) + \left(\mathcal{S}\tau^2 + 2\mathcal{S} + 8\rho\right) \tanh^2(\tau) \Big], \quad (99)$$

where $S = 1 + s_0 Y - 2\rho$. The asymptotic value at $\tau \to \infty$ is always non-negative:

$$\mathcal{M}(\infty) = \mu_B \mathcal{C}(s_0 Y - 1)/2. \tag{100}$$

It equals zero only for the zero temperature initial state in the isotropic trap.

5. Exact Solutions in Terms of the Confluent Hypergeometric and Cylindrical Functions

In three examples of the preceding section, the sign of frequency (or magnetic field) could not change. It appears that the most interesting behavior can be observed in the

situations when the magnetic field changes its sign. In this section we consider an example of exponentially varying frequency on the time semi-axis in the following form:

$$\omega(t) = \begin{cases} \omega_i, & t \le 0\\ \omega_f + (\omega_i - \omega_f) \exp(-\kappa t), & t \ge 0 \end{cases}$$
(101)

Solutions to Equation (3) with function (101) were considered in [11]. They can be expressed in terms of the confluent hypergeometric function. This can be achieved by means of the transformation

$$\varepsilon = x^{(c-1)/2} \exp(-x/2)y(x), \quad x = x_0 \exp(-\kappa t).$$

Then, Equation (3) assumes the canonical form of the equation for the confluent hypergeometric function,

$$xd^{2}y/dx^{2} + (c-x)dy/dx - ay = 0,$$
(102)

with the following set of parameters:

$$x_0 = 2i\mu, \quad a = 1/2, \quad c = 1 - 2i\gamma, \quad \mu = \left(\omega_i - \omega_f\right)/\kappa, \quad \gamma = \omega_f/\kappa.$$
 (103)

Choosing the solution to Equation (102) which is regular at x = 0 [98],

$$\Phi(a;c;x) = \sum_{n=0}^{\infty} \frac{a(a+1)\dots(a+n-1)x^n}{c(c+1)\dots(c+n-1)n!},$$
(104)

we obtain the time dependent solution to Equation (3) which is regular at $t = \infty$:

$$\varepsilon_{1}(t) = \omega_{i}^{-1/2} \exp[i\phi(t)] \frac{\Phi[1/2; 1 - 2i\gamma; 2i\mu\xi(t)]}{\Phi(1/2; 1 - 2i\gamma; 2i\mu)},$$
(105)

$$\xi(t) = \exp(-\kappa t), \quad \phi(t) = \omega_{f}t + \mu[1 - \xi(t)].$$

However, although function (105) satisfies the first initial condition (28), $\varepsilon_1(0) = \omega_i^{-1/2}$, it does not satisfy the second condition, due to the nonzero time derivative of function $\Phi[1/2; 1 - 2i\gamma; 2i\mu\xi(t)]$. Therefore, the correct complex solution to Equation (3), satisfying (28), should be constructed as a linear combination of functions $\varepsilon_1(t)$ and $\varepsilon_1^*(t)$:

$$\varepsilon(t) = D_{+}\varepsilon_{1}(t) + D_{-}\varepsilon_{1}^{*}(t), \qquad (106)$$

$$D_{+} = \frac{1 - \lambda^{*}/2}{1 - \operatorname{Re}\lambda}, \quad D_{-} = -\frac{\lambda/2}{1 - \operatorname{Re}\lambda} = 1 - D_{+}, \qquad \lambda = \frac{2\left(\omega_{i} - \omega_{f}\right)\Phi'(1/2; 1 - 2i\gamma; 2i\mu)}{\omega_{i}\Phi(1/2; 1 - 2i\gamma; 2i\mu)}.$$
 (107)

Here Φ' is the derivative of function $\Phi(a; c; x)$ with respect to its argument *x*. It can be written as [98]

$$\Phi'(a;c;x) = (a/c)\Phi(a+1;c+1;x).$$

Hence, parameter λ can be also written as

$$\lambda = \frac{\left(\omega_i - \omega_f\right)\Phi(3/2; 2 - 2i\gamma; 2i\mu)}{\omega_i(1 - 2i\gamma)\Phi(1/2; 1 - 2i\gamma; 2i\mu)}.$$
(108)

When $t \to \infty$, then $\xi \to 0$ and $\Phi(a; c; 2i\mu\xi) \to 1$. Therefore, we have asymptotically

$$\varepsilon_1(t) = \frac{\exp\left[i\left(\omega_f t + \mu\right)\right]}{\omega_i^{1/2} \Phi(1/2; 1 - 2i\gamma; 2i\mu)}, \quad \dot{\varepsilon}_1(t) = i\omega_f \varepsilon_1(t).$$

This means that

$$u_{+} = \sqrt{\frac{|\omega_{f}|}{\omega_{i}}} \times \begin{cases} \frac{D_{+} \exp(i\mu)}{\Phi(1/2; 1 - 2i\gamma; 2i\mu)}, & \omega_{f} > 0\\ \frac{D_{-} \exp(-i\mu)}{[\Phi(1/2; 1 - 2i\gamma; 2i\mu)]^{*}}, & \omega_{f} < 0 \end{cases}$$
(109)

$$u_{-} = \sqrt{\frac{|\omega_{f}|}{\omega_{i}}} \times \begin{cases} \frac{D_{-} \exp(-i\mu)}{[\Phi(1/2; 1 - 2i\gamma; 2i\mu)]^{*}}, & \omega_{f} > 0\\ \frac{D_{+} \exp(i\mu)}{\Phi(1/2; 1 - 2i\gamma; 2i\mu)}, & \omega_{f} < 0 \end{cases}$$
(110)

Then, the identity (36) takes the form (for positive as well as for negative values of ω_f)

$$(\omega_f/\omega_i) \left[(1 - \text{Re}\lambda) |\Phi(1/2; 1 - 2i\gamma; 2i\mu)|^2 \right]^{-1} = 1.$$
 (111)

Hence, the signs of ω_f and $1 - \text{Re}\lambda$ coincide. Other consequences of (111) are the formulas

$$|u_{-}|^{2} = \frac{|\lambda|^{2}}{4[1 - \operatorname{Re}(\lambda)]}, \quad \omega_{f} > 0; \qquad |u_{+}|^{2} = \frac{|\lambda|^{2}}{4[\operatorname{Re}(\lambda) - 1]}, \quad \omega_{f} < 0.$$
(112)

$$u_+u_- = \frac{\left(|\lambda|^2 - 2\lambda\right)\omega_f}{4[1 - \operatorname{Re}(\lambda)]|\omega_f|}.$$
(113)

5.1. Mean Energy

Equations (39), (112) and (113) yield the following ratio between the final and initial mean energies:

$$\frac{\mathcal{E}_f}{\mathcal{E}_i} = \frac{\omega_f \left[(1 + s_0 \mathbf{Y} - 2\rho) |\lambda|^2 + 4\rho \operatorname{Re}(\lambda) \right]}{4\omega_i [1 - \operatorname{Re}(\lambda)]} + \frac{\omega_f}{\omega_i} \times \begin{cases} 1, & \omega_f > 0\\ s_0 \mathbf{Y}, & \omega_f < 0 \end{cases}$$
(114)

In the case of initial zero temperature and isotropic trap ($\rho = 0$ and $s_0 Y = 1$), we have

$$\frac{\mathcal{E}_f}{\mathcal{E}_i} = \frac{\omega_f}{\omega_i} \left(1 + \frac{|\lambda|^2/2}{1 - \operatorname{Re}\lambda} \right).$$
(115)

Figure 7 shows the ratio $\mathcal{E}_f/\mathcal{E}_i$ as function of ratio ω_f/ω_i with several fixed values of parameter κ , for the initial zero-temperature and high-temperatures states. The accuracy of numerical calculations (performed with the aid of Mathematica and Mapple) was checked by the fulfillment of identity (111). The case of $\kappa = 10\omega_i$ corresponds to the sudden jump approximation discussed in Section 3.1.2. One can see the symmetry with respect to the change of sign of the final frequency ω_f , as well as the cusp at $\omega_f = 0$ in the high-temperature regime. However, the symmetry is broken for moderate values of κ , and the striken asymmetry is observed for $\kappa \ll \omega_i$. For example, the curve $\mathcal{E}_f(\omega_f)$ is practically the straight line $\mathcal{E}_f = \mathcal{E}_i \omega_f/\omega_i$ for $\kappa/\omega_i = 0.1$ and $\omega_f > 0$ in the low-temperature regime. However, if $\omega_f < 0$, we see the straight line $\mathcal{E}_f = 3\mathcal{E}_i|\omega_f|/\omega_i$ for $|\omega_f| \ll \omega_i$. This asymmetry (including the "strange" coefficient 3) is explained in Appendix C.

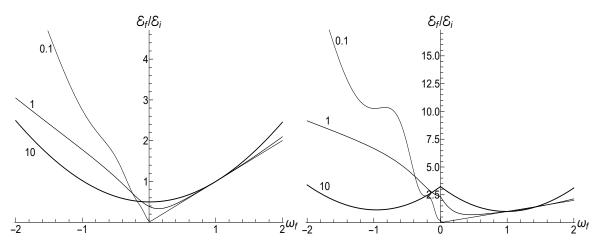


Figure 7. The ratio $\mathcal{E}_f / \mathcal{E}_i$ versus the final frequency ω_f for different values of parameter κ (shown nearby the respective lines) in the case of exponentially varying frequency on the time semi-axis (101). The initial frequency is $\omega_i = 1$. (Left) $\rho = 0$, $s_0 Y = 1$. (Right) $\rho = 1$, $s_0 Y = 10$.

Figure 8 shows the ratio $\mathcal{E}_f/\mathcal{E}_i$ as function of ratio κ/ω_i for positive values of the final frequency ω_f . The dependence is rather weak, except for the case of small values of ω_f , when the final energy turns out to be much higher than the initial one in the almost suddenjump regime with $\kappa/\omega_i \gg 1$, especially in the high-temperature case. For negative values of ω_f , the ratio $\mathcal{E}_f/\mathcal{E}_i$ is shown in Figure 9 for the high-temperature case ($\rho = 1, s_0 Y = 10$). Plots in the low-temperature case look similar, only the vertical scale is diminished.

According to Figure 8, the sudden jump approximation seems to be quite reasonable already for $\kappa > 5\omega_i$. In principle, one can expect this approximation to be valid under the condition $\kappa \gg \omega_i$. Indeed, if $\kappa \gg \omega_{i,f}$, then coefficients μ and γ are very small. Putting $\gamma = \mu = 0$ in the arguments of hypergeometric functions in Equation (108), one obtains $\lambda = (\omega_i - \omega_f)/\omega_i$. Then, it is easy to verify that formulas (109) and (110) coincide with the instantaneous jump expressions (42) for the coefficients u_{\pm} . More precise estimations of the accuracy of this approximation are given in Appendix D.

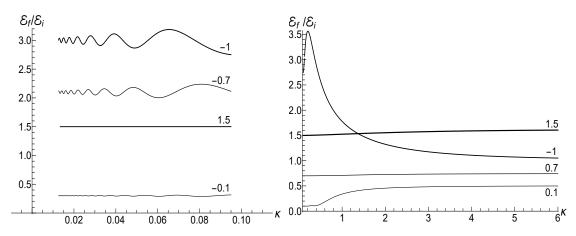


Figure 8. The ratio $\mathcal{E}_f / \mathcal{E}_i$ versus parameter κ for different positive values of the final frequency ω_f (shown nearby the respective lines) in the case of exponentially varying frequency on the time semi-axis (101). The initial frequency is $\omega_i = 1$. (Left) $\rho = 0$, $s_0 Y = 1$. (Right) $\rho = 1$, $s_0 Y = 10$.

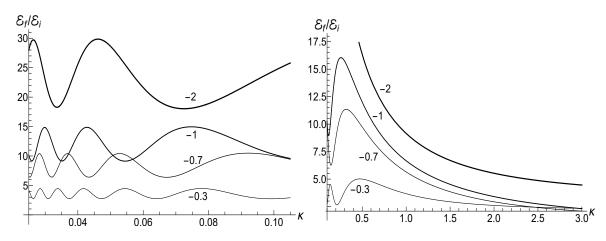


Figure 9. The ratio $\mathcal{E}_f / \mathcal{E}_i$ versus parameter κ for different negative values of the final frequency ω_f (shown nearby the respective lines) in the case of exponentially varying frequency on the time semi-axis (101). The initial frequency is taken as $\omega_i = 1$. Other parameters are: $\rho = 1$, $s_0 Y = 10$.

5.2. Mean Magnetic Moment in the Asymptotic Regime

In view of Equations (58)–(60), one needs two coefficients, $|u_-|^2$ (or $|u_+|^2$) and u_+u_- , to calculate the mean magnetic moment in the asymptotic regime. They are given by Formulas (112) and (113). Explicit expressions are rather cumbersome. We bring here only the simple result for the ratio $R = |\widetilde{\Delta M}| / |\langle \langle M \rangle \rangle|$ in the case of zero initial temperature, when Equations (62) and (113) yield

$$R = \frac{|\lambda|\sqrt{|\lambda|^2 + 4[1 - \text{Re}(\lambda)]}}{|\lambda|^2 + 2[1 - \text{Re}(\lambda)]}.$$
(116)

Figures 10 and 11 show the ratio (116) as function of κ for different fixed values of the final frequency ω_f (assuming $\omega_i = 1$) and as function of ω_f for different values of κ . We see that the dependence $R(\kappa)$ is quite different for finite positive and negative values of the final frequency ω_f , especially if $\kappa \ll \omega_i$ (a slow evolution). Function $R(\omega_f;\kappa)$ also shows a strong asymmetry for small and moderate values of the fixed parameter κ . A symmetry with respect to the sign of frequency ω_f is restored for $\kappa \gg 1$, when $R(\omega_f;\infty)$ coincides with the sudden jump Formula (66).

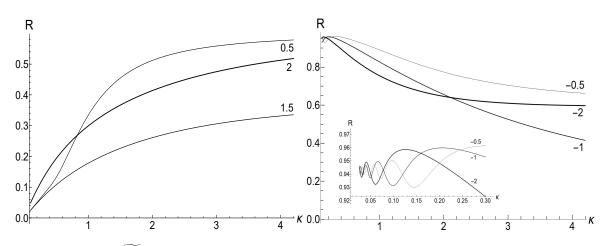


Figure 10. The ratio $R = |\Delta M| / |\langle \langle M \rangle \rangle|$ in the case of zero initial temperature ($\rho = 0$ and $s_0 Y = 1$) versus parameter κ for different values of the final frequency ω_f (shown nearby the respective lines) in the case of exponentially varying frequency on the time semi-axis (101). The initial frequency is taken as $\omega_i = 1$. (Left) $\omega_f > 0$. (Right) $\omega_f < 0$.

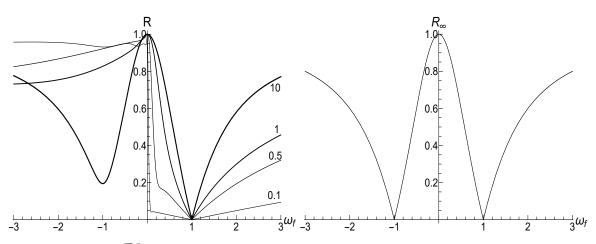


Figure 11. The ratio $R = |\Delta \overline{M}| / |\langle \langle M \rangle \rangle|$ in the case of zero initial temperature ($\rho = 0$ and $s_0 Y = 1$) and exponentially varying frequency (101) versus the final frequency ω_f . (**Left**) for different finite values of the parameter κ (shown nearby the respective lines). (**Right**) for the limit case of $\kappa = \infty$ (the sudden jump). The initial frequency is taken as $\omega_i = 1$.

According to Figure 11, we see that R = 1 for $\omega_f = 0$ and any value of parameter κ . This result can be derived from Formula (116) in the following way. If $\omega_f = 0$, then parameter γ defined in Equation (103) equals zero. In this case, we can use the known formula relating the confluent hypergeometric function with the Bessel function [98]:

$$\Phi(1/2;1;2i\mu) = J_0(\mu)e^{i\mu}, \qquad \Phi(1/2;1;x) = J_0(x/2i)e^{x/2}.$$
(117)

Then, $d\Phi(1/2;1;x)/dx = (1/2)e^{x/2}[J_0(x/2i) - iJ'_0(x/2i)]$. Using the formula $J'_0(x) = -J_1(x)$ and the formula for λ in Equation (107), we obtain the expression $\lambda = 1 + iJ_1(\mu)/[2J_0(\mu)]$. Since $\operatorname{Re}(\lambda) = 1$ in this approximation, Equation (116) yields R = 1.

The identity (111) shows that the fraction $[(1 - \text{Re}\lambda)]^{-1}$ behaves as (ω_i/ω_f) when $\omega_f \to 0$. Then, Equation (112) tells us that coefficients u_{\pm}^2 diverge as $|\omega_i/\omega_f|$ in this limit. In view of Equation (59), we conclude that the average magnetic moment $\langle \langle \mathcal{M} \rangle \rangle$ grows unlimitedly with time if $\omega_f = 0$.

5.3. Exponential Switching off the Field: Solutions in Terms of the Hankel Functions

To understand better the behavior of the mean energy in the case of $\omega_f = 0$, we notice that the substitution $x = \mu \exp(-\kappa t)$ with $\mu = \omega_i / \kappa$ transforms Equation (3) with function $\omega(t) = \omega_i \exp(-\kappa t)$ to the Bessel equation

$$x^2 f'' + x f' + x^2 f = 0. (118)$$

Complex solutions to this equation can be written as linear combinations of the Hankel functions of zero order, $H_0(x) = J_0(x) + iY_0(x)$ and $H_0^*(x)$, where $J_0(x)$ is the Bessel function and $Y_0(x)$ the Neumann function [98]. Then, function $\varepsilon(t)$ can be written in the form (106) with

$$\varepsilon_1 = \frac{H_0(\mu\xi)}{\sqrt{\omega_i}H_0(\mu)}, \quad \frac{d\varepsilon_1}{dt} = \frac{\xi\sqrt{\omega_i}H_1(\mu\xi)}{H_0(\mu)}, \quad \xi = e^{-\kappa t}, \tag{119}$$

so

$$D_{+} = \frac{1 + i\eta^{*}}{2\mathrm{Im}(\eta)}, \quad D_{-} = -\frac{1 + i\eta}{2\mathrm{Im}(\eta)}, \quad \eta = \frac{H_{1}(\mu)}{H_{0}(\mu)}, \quad \mathrm{Im}(\eta) = -2\left[\pi\mu|H_{0}(\mu)|^{2}\right]^{-1}.$$
 (120)

The following known formulas were used here:

$$H_0'(x) = -H_1(x), \quad H_0(x)H_0'^*(x) - H_0'(x)H_0^*(x) = -4i/(\pi x).$$
 (121)

The functions $F_{\pm}(t)$, introduced in Equation (31), can be written as follows,

$$F_{\pm}(\xi) = \xi \sqrt{\omega_i} [D_+ h_{\pm}(\xi) + D_- h_{\mp}^*(\xi)], \quad h_{\pm}(\xi) = [H_0(\mu\xi) \pm iH_1(\mu\xi)] / H_0(\mu).$$
(122)

5.3.1. Mean Energy

The time-dependent mean energy is given by Equation (38) with the following coefficients:

$$|F_{\pm}(\xi)|^{2} = \frac{(\pi\mu\xi)^{2}\omega_{i}}{8} \left\{ V_{+}(\xi)V_{+}(1) - \operatorname{Re}[U_{+}^{*}(1)U_{+}(\xi)] \mp \frac{16}{(\pi\mu)^{2}\xi} \right\},$$
(123)

$$\operatorname{Re}[F_{-}(\xi)F_{+}(\xi)] = \frac{(\pi\mu\xi)^{2}\omega_{i}}{8} \{\operatorname{Re}[U_{-}^{*}(1)U_{+}(\xi)] - V_{+}(\xi)V_{-}(1)\},$$
(124)

where

$$V_{\pm}(\xi) = |H_0(\mu\xi)|^2 \pm |H_1(\mu\xi)|^2, \quad U_{\pm}(\xi) = H_0^2(\mu\xi) \pm H_1^2(\mu\xi).$$
(125)

The most simple expression can be written for the initial zero-temperature state:

$$\mathcal{E}(t)/\mathcal{E}_i = (\pi\mu\xi)^2 \{ V_+(1)V_+(\xi) - \operatorname{Re}[U_+^*(1)U_+(\xi)] \}/16.$$
(126)

Typical plots of the ratio $\mathcal{E}/\mathcal{E}_i$ as function of the dimensionless parameter $\tau = \kappa t$ are given in Figure 12. Similar plots for $\mathcal{E}/\mathcal{E}_i$ as function of variable ξ are given in Figure 13. Note that small values of parameter $\mu = \omega_i/\kappa$ correspond to almost instant "jump" of the frequency to the final zero value, whereas the case of $\mu \gg 1$ corresponds to a slow (quasi-adiabatic) frequency decay to zero. The left-hand side of Figure 13 with $\mu = 10$ shows practically adiabatic evolution $\mathcal{E}/\mathcal{E}_i = \xi$ up to very small values of ξ . However, the adiabaticity is always broken at the final stage of evolution, when the mean energy tends to a nonzero final value, even at zero temperature. On the other hand, the adiabatic evolution becomes very approximate in the high-temperature case, as one can see in the right-hand side of Figure 13, where the line with the same value $\mu = 10$ clearly shows oscillations around the straight line $\mathcal{E}/\mathcal{E}_i = \xi$. The final energy is smaller than the initial one for any value of μ in the zero-temperature regime. However, it can be much higher than \mathcal{E}_i in the high-temperature case with $\mu < 2$, as one can see in Figures 12 and 13.

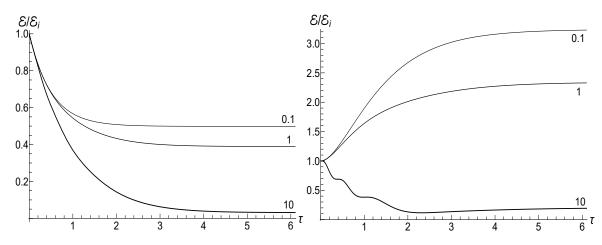


Figure 12. The ratio $\mathcal{E}/\mathcal{E}_i$ versus the dimensionless time $\tau = \kappa t$ for different values of parameter $\mu = \omega_i/\kappa$ (shown nearby the respective lines) in the case of exponentially varying frequency (101) with $\omega_f = 0$. The initial frequency is $\omega_i = 1$. (Left) $\rho = 0$, $s_0 Y = 1$. (Right) $\rho = 1$, $s_0 Y = 10$.

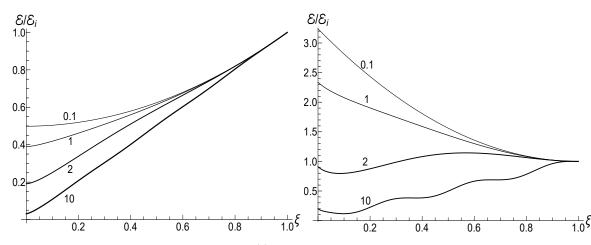


Figure 13. The ratio $\mathcal{E}/\mathcal{E}_i$ versus the variable $\xi = \omega(t)/\omega_i$ for different values of parameter $\mu = \omega_i/\kappa$ (shown nearby the respective lines) in the case of exponentially varying frequency (101) with $\omega_f = 0$. The initial frequency is taken as $\omega_i = 1$. (**Left**) $\rho = 0$, $s_0 Y = 1$. (**Right**) $\rho = 1$, $s_0 Y = 10$.

If $t \to \infty$, then $\xi \to 0$, so [98] $\xi H_0(\mu\xi) \to 0$, but $\xi H_1(\mu\xi) \to -2i/(\pi\mu)$. Using these relations, one can obtain after some algebra the following formula for the final mean energy $\mathcal{E}_f = \mathcal{E}(\infty)$:

$$\mathcal{E}_f / \mathcal{E}_i = \left\{ (1 + s_0 \mathbf{Y}) \left[J_0^2(\mu) + J_1^2(\mu) \right] + 2\rho \left[J_0^2(\mu) - J_1^2(\mu) \right] \right\} / 4.$$
(127)

The right-hand side of this equation is shown in Figure 14 as function of parameter κ .

If $\mu \ll 1$, formula (127) assumes the form

$$\mathcal{E}_f / \mathcal{E}_i \approx \left\{ (1 + s_0 Y) \left(1 - \mu^2 / 4 \right) + 2\rho \left(1 - 3\mu^2 / 4 \right) \right\} / 4.$$

Putting $\mu = 0$, we arrive at the instant jump approximation formula (44). We see that the relative accuracy of this approximation is of the order of $\mu^2/4$.

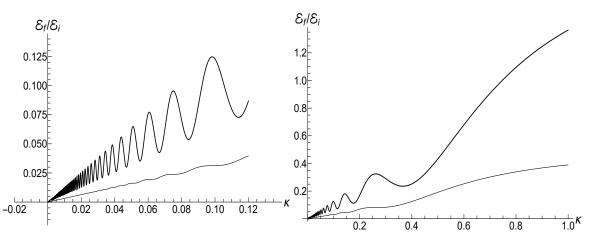


Figure 14. The ratio $\mathcal{E}_f / \mathcal{E}_i$ versus parameter κ in the case of exponentially varying frequency (101) with $\omega_f = 0$ and $\omega_i = 1$. Lower curves: $\rho = 0$, $s_0 Y = 1$. Upper curves: $\rho = 1$, $s_0 Y = 5$.

In the adiabatic limit, $\kappa \ll \omega_i$, the known asymptotic formulas for $\mu \gg 1$,

$$J_0(\mu) \approx \sqrt{2/(\pi\mu)} \cos(\mu - \pi/4), \quad J_1(\mu) \approx \sqrt{2/(\pi\mu)} \sin(\mu - \pi/4),$$

lead to the relation

$$\mathcal{E}_f / \mathcal{E}_i \approx \kappa [1 + s_0 \mathbf{Y} + 2\rho \sin(2\omega_i / \kappa)] / (2\pi\omega_i).$$
(128)

The proportionality of the ratio $\mathcal{E}_f / \mathcal{E}_i$ to κ when $\kappa \ll \omega_i$ in the zero-temperature case is clearly seen in Figure 14. On the other hand, this ratio demonstrates strong oscillations as function of κ in the high-temperature regime.

6. The Epstein–Eckart Profiles: Solutions in Terms of the Gauss Hypergeometric Functions

Exact solutions in terms of the Gauss hypergeometric function

$$F(a,b;c;x) = \sum_{n=1}^{\infty} \frac{(a)_n (b)_n x^n}{(c)_n n!},$$
(129)

satisfying the equation

$$x(1-x)F'' + (c - (a+b+1)x)F' - abF = 0,$$
(130)

can be found for the family of the Epstein–Eckart profiles [99,100], which are combinations of some fractions containing exponential functions of time. The total family has four constant parameters. In order to simplify the analysis, we confine ourselves here with two simple subfamilies containing two or three parameters.

6.1. Evolution on the Whole Time Axis

The first example corresponds to the Larmor frequency of the form

$$\omega(t) = \frac{\omega_f \exp(\kappa t) + \omega_i}{\exp(\kappa t) + 1}, \quad -\infty < t < \infty, \quad \kappa > 0.$$
(131)

One can verify (see Appendix E) that Equation (3) with $\omega(t)$ given by Equation (131) has the solution

$$\varepsilon(t) = \omega_i^{-1/2} e^{i\omega_i t} (1+\zeta)^d F(a,b;c;-\zeta), \quad \zeta = e^{\kappa t},$$
(132)

with the following parameters:

$$d = 1/2 - \sqrt{1/4 - \left(\tilde{\omega}_i - \tilde{\omega}_f\right)^2}, \quad a = d + i\left(\tilde{\omega}_i + |\tilde{\omega}_f|\right), \quad b = d + i\left(\tilde{\omega}_i - |\tilde{\omega}_f|\right), \quad c = 1 + 2i\tilde{\omega}_i,$$
(133)

where $\tilde{\omega}_{i,k} \equiv \omega_{i,k}/\kappa$. There exists also the solution with $d = 1/2 + \sqrt{\ldots}$, but namely the choice (133) leads to the desired solution $\omega_i^{-1/2} \exp(i\omega_i t)$ if $\omega_i = \omega_f$. Since $\zeta = d\zeta/dt = 0$ for $t = -\infty$, function (132) behaves exactly as $\omega_i^{-1/2} \exp(i\omega_i t)$ at $t \to -\infty$.

Note, however, that function (132) is the solution to Equation (3) for $t \le 0$ only, when $\zeta \le 1$. For $t \ge 0$, one should use the analytic continuation of the hypergeometric function, given by formula 2.10(2) from [98]:

$$F(a,b;c;-\zeta) = B_1 \zeta^{-a} F(a,1-c+a;1-b+a;-\zeta^{-1}) + B_2 \zeta^{-b} F(b,1-c+b;1-a+b;-\zeta^{-1}),$$
(134)

$$B_1 = \frac{\Gamma(c)\Gamma(b-a)}{\Gamma(b)\Gamma(c-a)}, \quad B_2 = \frac{\Gamma(c)\Gamma(a-b)}{\Gamma(a)\Gamma(c-b)}.$$
(135)

Therefore, at $\zeta \to \infty$ we arrive at the form (35) of $\varepsilon(t)$ at $t \to \infty$, with the following coefficients u_{\pm} :

$$u_{\pm} = \frac{\left(|\omega_f|/\omega_i\right)^{1/2} \Gamma(1+2i\tilde{\omega}_i) \Gamma\left(\pm 2i|\tilde{\omega}_f|\right)}{\Gamma\left[d+i\left(\tilde{\omega}_i \pm |\tilde{\omega}_f|\right)\right] \Gamma\left[1+i\left(\tilde{\omega}_i \pm |\tilde{\omega}_f|\right)-d\right]}.$$
(136)

If $|\tilde{\omega}_{i,f}| \ll 1$, then $d \approx (\tilde{\omega}_i - \tilde{\omega}_f)^2$. Hence, formula $\Gamma(x) = \Gamma(1+x)/x \approx 1/x$ (valid for $|x| \ll 1$) leads immediately to the sudden jump relations (42). Analyzing the maximum of ratio $|\dot{\omega}/\omega^2|$ as function of time for the Epstein–Eckart profile (131) with $\omega_f > 0$, we obtain the condition of the adiabatic approximation $\kappa |\omega_f - \omega_i|/(\omega_f \omega_i) \ll 1$, which is equivalent to $\kappa \ll \min(\omega_f, \omega_i)$, if the initial and final frequencies are well different.

In the case of $\omega_f = -\omega_i$, the formula $\Gamma(z)\Gamma(1-z) = \pi/\sin(\pi z)$ leads to a simple expression

$$u_{-} = \frac{i\sin(\pi d)}{\sinh(2\pi\tilde{\omega}_{i})} = \frac{i\cos\left(\pi\sqrt{1/4} - 4\tilde{\omega}_{i}^{2}\right)}{\sinh(2\pi\tilde{\omega}_{i})}.$$
(137)

In the fast transition limit, $\tilde{\omega}_i \ll 1$, we have $u_- \approx 2i\tilde{\omega}_i$, so \mathcal{E}_f is close to \mathcal{E}_i , in accordance with the sudden jump approximation. In the adiabatic limit, $\tilde{\omega}_i \gg 1$, we have $u_- \approx i \coth(2\pi\tilde{\omega}_i)$. Note that parameter ρ is not very important for the mean energy: $\rho = 0$ at zero temperature and $\rho \ll s_0 Y$ in the high-temperature case. Taking into account this observation, we obtain the following limit ratio for $\tilde{\omega}_i \gg 1$ (and $\omega_f = -\omega_i$): $\mathcal{E}_f / \mathcal{E}_i \approx$ $2 + s_0 Y$ (i.e., $\mathcal{E}_f / \mathcal{E}_i \approx 3$ at zero temperature). Using Equation (64), one can obtain the following simple expressions for the magnetic moment in the case of $\omega_f = -\omega_i$:

$$\frac{\langle\langle \mathcal{M} \rangle\rangle}{\mu_B \mathcal{C}} \approx \begin{cases} s_0 Y & \tilde{\omega}_i \ll 1\\ 1 + 2s_0 Y & \tilde{\omega}_i \gg 1 \end{cases}, \qquad \frac{|\Delta \overline{\mathcal{M}}|}{\mu_B \mathcal{C}} \approx (1 + s_0 Y) \times \begin{cases} 2\tilde{\omega}_i & \tilde{\omega}_i \ll 1\\ \sqrt{2} & \tilde{\omega}_i \gg 1 \end{cases}.$$
(138)

Neglecting the term proportional to ρ in Equation (39), we need to know the only quantity $|u_-|^2$. Using the formula [101] $|\Gamma(ix)|^2 = \pi [x \sinh(\pi x)]^{-1}$, we can write

$$|u_{-}|^{2} = \pi^{2} \Big| \Gamma \Big[d + i \Big(\tilde{\omega}_{i} - |\tilde{\omega}_{f}| \Big) \Big] \Gamma \Big[1 + i \Big(\tilde{\omega}_{i} - |\tilde{\omega}_{f}| \Big) - d \Big] \Big|^{-2} \Big[\sinh(2\pi\tilde{\omega}_{i}) \sinh\left(2\pi|\tilde{\omega}_{f}| \Big) \Big]^{-1}.$$
(139)

The right-hand side of this equation diverges when $\omega_f \rightarrow 0$. Consequently, the magnetic moment grows unlimitedly with time if $\omega_f = 0$.

For negative values of ω_f with $|\tilde{\omega}_f| \gg 1$, we have $d = 1/2 \pm i \left(\tilde{\omega}_i + |\tilde{\omega}_f| \right) + \mathcal{O}\left(|\tilde{\omega}_f|^{-1} \right)$. The product of two Gamma functions in (139) takes the form $\Gamma(1/2 + 2i\tilde{\omega}_i)\Gamma(1/2 - 2i|\tilde{\omega}_f|)$. Hence, using the relation [101] $|\Gamma(1/2 + ix)|^2 = \pi/\cosh(\pi x)$, we obtain the formula $|u_-|^2 \approx \coth(2\pi \tilde{\omega}_i) \coth\left(2\pi |\tilde{\omega}_f|\right)$, so that $\mathcal{E}_f/\mathcal{E}_i \approx (|\omega_f|/\omega_i)(2 + s_0 Y)$ in the limit of $\kappa \to 0$.

On the other hand, if $\omega_f > 0$ and $\tilde{\omega}_f \gg 1$, then $d \approx 1/2 \pm i \left(\tilde{\omega}_i - \tilde{\omega}_f \right)$, and the product of two Gamma functions in (139) takes the form $\Gamma \left[1/2 + 2i \left(\tilde{\omega}_i - \tilde{\omega}_f \right) \right] \Gamma(1/2)$. Then, using the consequence of the Stirling formula [101],

$$|\Gamma(x+iy)|^2 \approx 2\pi |y|^{2x-1} e^{-\pi |y|}, \quad |y| \gg 1,$$

we obtain

$$|u_{-}|^{2} \approx \exp\left(2\pi |\tilde{\omega}_{i} - \tilde{\omega}_{f}|\right) \left[\sinh(2\pi\tilde{\omega}_{i})\sinh\left(2\pi\tilde{\omega}_{f}\right)\right]^{-1} \approx 2\exp\left[-4\pi\min\left(\tilde{\omega}_{i},\tilde{\omega}_{f}\right)\right] \ll 1.$$

In this case, we have the known adiabatic invariant $\mathcal{E}_f / \mathcal{E}_i \approx \omega_f / \omega_i$. Figures 15–17 show the ratio $\mathcal{E}_f / \mathcal{E}_i$ for the same values of ω_f and κ as in Figures 7–9, for $\omega_i = 1$, using Equations (39) and (139).

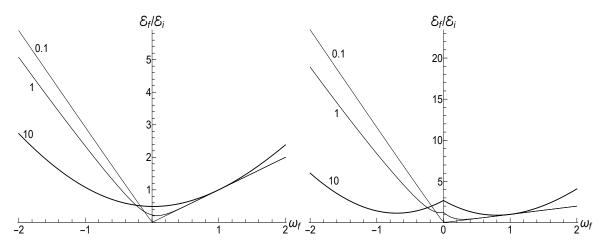


Figure 15. The ratio $\mathcal{E}_f / \mathcal{E}_i$ versus the final frequency ω_f for different values of parameter κ (shown nearby the respective lines) in the case of the Epstein–Eckart profile (131). The initial frequency is taken as $\omega_i = 1$. (Left) $\rho = 0$, $s_0 Y = 1$. (Right) $\rho = 1$, $s_0 Y = 10$.

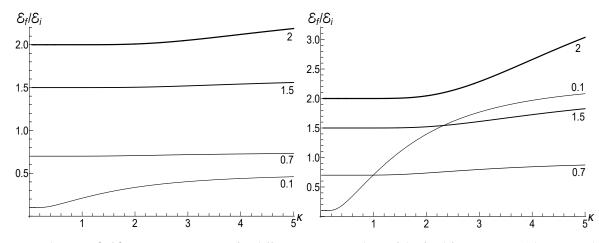


Figure 16. The ratio $\mathcal{E}_f / \mathcal{E}_i$ versus parameter κ for different positive values of the final frequency ω_f (shown nearby the respective lines) in the case of the Epstein–Eckart profile (131). The initial frequency is taken as $\omega_i = 1$. (**Left**) $\rho = 0$, $s_0 Y = 1$. (**Right**) $\rho = 1$, $s_0 Y = 10$.

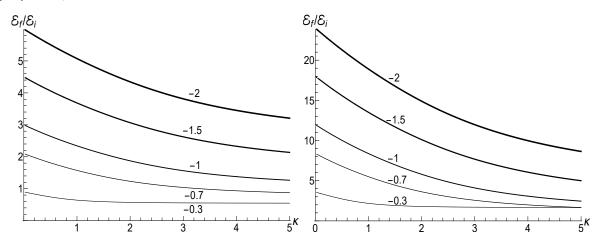


Figure 17. The ratio $\mathcal{E}_f / \mathcal{E}_i$ versus parameter κ for different negative values of the final frequency ω_f (shown nearby the respective lines) in the case of the Epstein–Eckart profile (131). The initial frequency is taken as $\omega_i = 1$. (**Left**) $\rho = 0$, $s_0 Y = 1$. (**Right**) $\rho = 1$, $s_0 Y = 10$.

We see that Figures 15 and 16 look similar to Figures 7 and 8. Especially expressive is Figure 15 with straight lines in the adiabatic regime $\kappa = 0.1$, but with different incli-

nations for positive and negative values of the final frequency ω_f . On the other hand, Figures 9 and 17 for negative values of the final frequency ω_f are different: there are no oscillations for small values of κ in Figure 17, whereas such oscillations are well pronounced in Figure 9.

6.2. "Mild" Transition to the Exponential Decay on the Semi-Axis

In all examples of the evolution starting at t = 0, considered in the preceding sections, the frequency $\omega(t)$ had a discontinuity of the derivative at the initial instant. This drawback can be removed for the time-dependent frequency

$$\omega_m(t) = \omega_i / \cosh(\kappa t), \qquad \omega_m^2(t) = \omega_i^2 \Big[1 - \tanh^2(\kappa t) \Big]. \tag{140}$$

Note that $\omega_m(t) > \omega_i \exp(-\kappa t)$ for t > 0 and $\omega_m(t) \approx 2\omega_i \exp(-\kappa t)$ for $\kappa t \gg 1$.

An example (97) shows that the solution to Equation (3) with frequency $\omega_m(t)$ can be expressed in terms of $\tanh(\kappa t)$ in the special case when $(\omega_i/\kappa)^2 = 2$. Therefore, it seems reasonable to introduce the new variable $\xi = \tanh(\kappa t)$. Using the transformation of derivatives $d\psi/dt = \kappa(1 - \xi^2)d\psi/d\xi$, one can transform Equation (3) with the timedependent frequency (140) to the *Legendre equation*

$$\left(1-\xi^2\right)d^2\varepsilon/d\xi^2 - 2\xi d\varepsilon/d\xi + (\omega_i/\kappa)^2\varepsilon = 0.$$
(141)

Its general solution is a superposition of the *Legendre functions* of the first and second kind, $P_{\nu}(\xi)$ and $Q_{\nu}(\xi)$ [102]

$$\varepsilon(t) = D_p P_{\nu}(\xi) + D_q Q_{\nu}(\xi), \qquad \nu = -1/2 + r, \qquad r = \sqrt{1/4 + (\omega_i/\kappa)^2}.$$
 (142)

[One can verify that the second solution of the equation $\nu(\nu + 1) = (\omega_i / \kappa)^2$, $\nu = -1/2 - r$, results in the same expression (142) due to the properties of functions $P_{\nu}(\xi)$ and $Q_{\nu}(\xi)$]. Constant complex coefficients D_p and D_q are determined by the initial conditions (27). The following relations are useful for our purposes [102] (remembering that $0 \le \xi < 1$):

$$P_{\nu}(\xi) = F\left(-\nu, \nu+1; 1; \frac{1-\xi}{2}\right) = F\left(1/2 - r, 1/2 + r; 1; \frac{\exp(-\kappa t)}{2\cosh(\kappa t)}\right),$$
(143)

$$Q_{\nu}(\xi) = \frac{\pi}{2\sin(\nu\pi)} [\cos(\nu\pi)P_{\nu}(\xi) - P_{\nu}(-\xi)], \qquad \nu \neq 0, \pm 1, \pm 2, \dots,$$
(144)

$$P_0(\xi) = 1, \quad P_1(\xi) = \xi, \qquad Q_0(\xi) = \frac{1}{2} \ln\left(\frac{1+\xi}{1-\xi}\right), \quad Q_1(\xi) = \frac{\xi}{2} \ln\left(\frac{1+\xi}{1-\xi}\right) - 1, \quad (145)$$

$$P_{\nu}(0) = -\frac{\sin(\nu\pi)}{2\pi^{3/2}}\Gamma\left(\frac{\nu+1}{2}\right)\Gamma\left(-\frac{\nu}{2}\right), \qquad Q_{\nu}(0) = \frac{1-\cos(\nu\pi)}{4\pi^{1/2}}\Gamma\left(\frac{\nu+1}{2}\right)\Gamma\left(-\frac{\nu}{2}\right), \quad (146)$$

$$(1 - \xi^2) dP_{\nu}(\xi) / d\xi = (\nu + 1) [\xi P_{\nu}(\xi) - P_{\nu+1}(\xi)],$$
(147)

$$(1-\xi^2)dQ_{\nu}(\xi)/d\xi = (\nu+1)[\xi Q_{\nu}(\xi) - Q_{\nu+1}(\xi)],$$
(148)

Using Equations (27), (142), (147) and (148), we find the coefficients

$$D_p = \frac{(\nu+1)Q_{\nu+1}(0) + i\mu Q_{\nu}(0)}{\omega_i^{1/2}(\nu+1)[P_{\nu}(0)Q_{\nu+1}(0) - Q_{\nu}(0)P_{\nu+1}(0)]},$$
(149)

$$D_q = -\frac{(\nu+1)P_{\nu+1}(0) + i\mu P_{\nu}(0)}{\omega_i^{1/2}(\nu+1)[P_{\nu}(0)Q_{\nu+1}(0) - Q_{\nu}(0)P_{\nu+1}(0)]},$$
(150)

where $\mu = \omega_i / \kappa$. Expressions in Equations (149) and (150) can be simplified with the aid of Equation (146) and the known formulas for the products of Gamma-functions, such

as $\Gamma(x)\Gamma(1-x) = \pi/\sin(\pi x)$ and $\Gamma(x)\Gamma(-x) = -\pi/[x\sin(\pi x)]$. Then, the following relation can be verified:

$$(\nu+1)[P_{\nu}(0)Q_{\nu+1}(0)-Q_{\nu}(0)P_{\nu+1}(0)]=-1.$$

Consequently,

$$D_p = \sqrt{\pi/\omega_i} \left\{ \cos(\nu\pi/2) \frac{\Gamma[(\nu+2)/2]}{\Gamma[(\nu+1)/2]} + i(\mu/\nu) \sin(\nu\pi/2) \frac{\Gamma[(\nu+1)/2]}{\Gamma[\nu/2]} \right\},$$
(151)

$$D_q = \frac{2}{\sqrt{\pi\omega_i}} \left\{ -\sin(\nu\pi/2) \frac{\Gamma[(\nu+2)/2]}{\Gamma[(\nu+1)/2]} + i(\mu/\nu)\cos(\nu\pi/2) \frac{\Gamma[(\nu+1)/2]}{\Gamma[\nu/2]} \right\}.$$
 (152)

In the special case of $\mu = \sqrt{2}$, when $\nu = 1$, Equations (142), (145), (151) and (152) yield the solution (97).

6.2.1. Mean Energy

The functions $F_{\pm}(\xi)$ determining the mean energy in accordance with Equations (31) and (38), can be written as follows,

$$F_{\pm}(\xi) = \omega_i \sqrt{1 - \xi^2 [D_p P_{\nu}(\xi) + D_q Q_{\nu}(\xi)]} \\ \pm i\kappa(\nu + 1) \{ D_p[\xi P_{\nu}(\xi) - P_{\nu+1}(\xi)] + D_q[\xi Q_{\nu}(\xi) - Q_{\nu+1}(\xi)] \}.$$
(153)

Figure 18 shows the evolution of the ratio $\mathcal{E}(\tau)/\mathcal{E}_i$ in the low- and high-temperature regimes. Pay attention to small oscillations for $\mu = 10$ in the right plot. They arise due to oscillatory nature of functions $P_{\nu}(\xi)$ and $Q_{\nu}(\xi)$ with big values of index ν (remember that $P_{\nu}(\xi)$ is the Legendre polynomial if ν is an integer). These oscillations are suppressed in the low-temperature regime, but the high value of parameter Y amplifies the oscillations during the initial stage of the evolution.

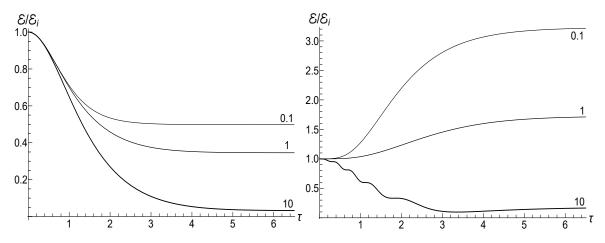


Figure 18. The ratio $\mathcal{E}(\tau)/\mathcal{E}_i$ for the "mild" exponential frequency decay (140) with $\mu = 0.1, 1.0, 10, 0$. (Left) $\rho = 0, s_0 Y = 1$. (Right) $\rho = 1, s_0 Y = 10$.

The asymptotic value of the mean energy at $t \to \infty$ is determined by the limit values $F_{\pm}(1)$. Since $P_{\nu}(1) = 1$ for any value ν , the coefficient D_p does not contribute to these limit values:

$$F_{\pm}(1) = \omega_i D_q \lim_{\xi \to 1} \left\{ \sqrt{1 - \xi^2} Q_{\nu}(\xi) \pm i\mu^{-1}(\nu + 1) [\xi Q_{\nu}(\xi) - Q_{\nu+1}(\xi)] \right\}.$$

The following representation of function $Q_{\nu}(\xi)$ is useful here (see, e.g., Section 3.6.1 in reference [98]):

$$Q_{\nu}(\xi) = P_{\nu}(\xi) \left[\frac{1}{2} \ln\left(\frac{1+\xi}{1-\xi}\right) - \gamma - \psi(\nu+1) \right] + \sum_{l=1}^{\infty} c_l (1-\xi)^l,$$

where γ is the Euler constant and $\psi(z) = d \ln[\Gamma(z)]/dz$ is the logarithmic derivative of the Gamma-function. The explicit form of coefficients c_l is not important for our purpose, as soon as the last series goes to zero for $\xi = 1$. Since the divergence of function $Q_{\nu}(\xi)$ at $\xi = 1$ is only logarithmic, $\lim_{\xi \to 1} \left[\sqrt{1 - \xi^2} Q_{\nu}(\xi) \right] = 0$. Then, using the relation $\psi(1 + z) - \psi(z) = 1/z$ (see, e.g., Equation 1.7(8) from [98]), we arrive at the simple formula $F_{\pm}(1) = \pm i\kappa D_q$. Hence, the final mean energy equals (see Equation (38))

$$\mathcal{E}_f = \frac{\omega_i \mathcal{E}_i}{4\mu^2} \Big[|D_q|^2 (1 + s_0 \mathbf{Y}) - 2\rho \operatorname{Re}\left(D_q^2\right) \Big].$$
(154)

Plots of functions $\mu^{-2}|D_q(\mu)|^2$ and $-\mu^{-2}\text{Re}\left[D_q^2(\mu)\right]$ are shown in Figure 19 (assuming $\omega_i = 1$).

For $\mu \ll 1$ we have $\nu \approx \mu^2$ and $D_q \approx i\mu/\sqrt{\omega_i}$. Then, Equation (154) goes to the sudden jump formula (44). To see the dynamics of the "fast jump", we can approximate Equation (153), taking $D_p \approx 1/\sqrt{\omega_i}$ and replacing functions $P_{\nu}(\xi)$ and $Q_{\nu}(\xi)$ with $P_0(\xi)$ and $Q_0(\xi)$ from Equation (145). Then, we obtain $F_{\pm}(\xi) \approx \omega_i^{1/2}[1/\cosh(\tau) \mp 1]$ and

$$\mathcal{E}(\tau)/\mathcal{E}_{i} = \frac{1}{4} \Big\{ [1 + 1/\cosh(\tau)]^{2} + s_{0} Y [1 - 1/\cosh(\tau)]^{2} + 2\rho \tanh^{2}(\tau) \Big\}, \qquad \tau \equiv \kappa t.$$
(155)

In the "adiabatic" limit $\mu \gg 1$ we have $\nu \approx \mu - 1/2$. Then, using the Stirling formula for the Gamma-functions, we find $D_q \approx i \exp(i\nu\pi/2)\sqrt{2\nu/(\pi\omega_i)}$ and $D_p \approx \exp(i\nu\pi/2)\sqrt{\pi\nu/(2\omega_i)}$. The final energy is very close to that given by Equation (128), but the frequency of oscillations is different:

$$\mathcal{E}_f / \mathcal{E}_i \approx \kappa [1 + s_0 \mathbf{Y} + 2\rho \sin(\pi \omega_i / \kappa)] / (2\pi \omega_i).$$
(156)

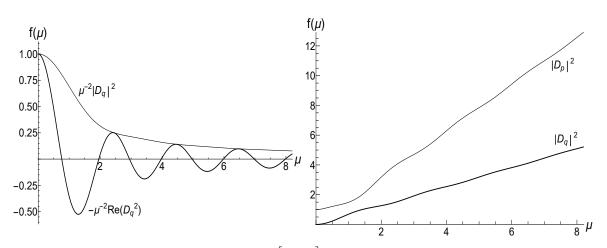


Figure 19. (Left) functions $\mu^{-2}|D_q(\mu)|^2$ and $-\mu^{-2}\text{Re}\left|D_q^2(\mu)\right|$ with $\omega_i = 1$. (Right) functions $|D_q(\mu)|^2$ and $|D_p(\mu)|^2$.

6.2.2. Mean Magnetic Moment

Figure 20 shows the evolution of the mean magnetic moment as function of dimensionless time $\tau = \kappa t$, calculated in accordance with Equation (53). The oscillations at the initial stage of the evolution are distinctly pronounced here.

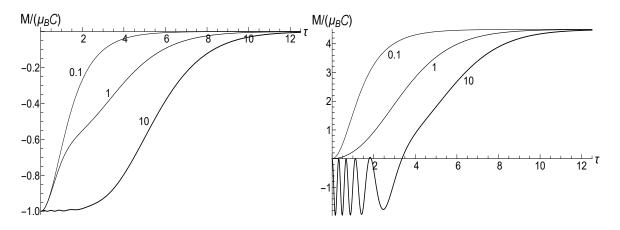


Figure 20. The normalized mean magnetic moment as function of dimensionless time $\tau = \kappa t$ for the "mild" exponential frequency decay (140) with $\mu = 0.1, 1.0, 10, 0$. (Left) $\rho = 0, s_0 Y = 1$. (Right) $\rho = 1, s_0 Y = 10$.

One can verify that the product $\sqrt{\omega(t)}\varepsilon(t) = \sqrt{\omega_i}(1-\xi^2)^{1/4}\varepsilon(\xi)$ goes to zero as $t \to \infty$ (or $\xi \to 1$) for any value of parameter ν (because the divergence of function $Q_{\nu}(\xi)$ at $\xi \to 1$ is only logarithmic). Consequently, Equation (53) results in the asymptotic value of the magnetic moment (100) for all values of the ratio κ/ω_i . Function $\varepsilon(t)$ (142) in the case of $\mu \ll 1$ has the form $\varepsilon = \omega_i^{-1/2}(1+i\mu\tau) = \omega_i^{-1/2}(1+i\omega_i t)$. However, the term $(\mu\tau)^2$ can be neglected in the formula for $\omega(\tau)|\varepsilon(\tau)|^2$ when $\mu \ll 1$ (due to the exponential decrease of the frequency). Hence, formula (53) for the time-dependent mean magnetic moment assumes the form

$$\mathcal{M}(t) = -(\mu_B C/2) \{ 1/\cosh(\tau) + 1 + Y_{s_0} [1/\cosh(\tau) - 1] - 2\rho/\cosh(\tau) \}.$$
(157)

7. Landau Gauge: General Formulas

For $\alpha = 1$, the set of Equations (13) and (14) takes the form

$$\dot{x} = p_x/m + \Omega(t)y, \quad \dot{y} = p_y/m, \qquad \dot{p}_x = 0, \quad \dot{p}_y = -\Omega(t)p_x - m\Omega^2(t)y,$$

where $\Omega(t)$ is the *cyclotron frequency*. Hence, $p_x = const$, and we arrive at the inhomogeneous equation

$$\ddot{y} + \Omega^2(t)y = -\Omega(t)p_x/m.$$
(158)

Therefore, all solutions can be expressed in terms of complex functions $\varepsilon(t)$ and $\varepsilon^*(t)$, satisfying Equation (3) with $\alpha = 1$ and the condition (27). However, due to the presence of function $\Omega(t)$ in the right-hand side of Equation (158), the solutions to the complete set of equations contain three additional functions [10]:

$$\sigma(t) = \int_{t_0}^t \Omega(\tau)\varepsilon(\tau)d\tau = -\int_{t_0}^t \ddot{\varepsilon}(\tau)/[\Omega(\tau)]d\tau = -\frac{\dot{\varepsilon}(t)}{\Omega(t)} + \frac{i}{\sqrt{\Omega_i}} - \int_{t_0}^t \frac{\dot{\varepsilon}(\tau)\dot{\Omega}(\tau)}{\Omega^2(\tau)}d\tau, \quad (159)$$

$$S(t) = \operatorname{Im}(\varepsilon\sigma^*), \quad \chi(t) = \int_{t_0}^t [1 - \Omega(\tau)S(\tau)]d\tau,$$
(160)

where t_0 is the time instant when the frequency Ω starts to vary (so that $\Omega(t) \equiv \Omega_i$ for $t \leq t_0$). Functions $\varepsilon(t)$ and $\sigma(t)$ are complex, whereas functions S(t) and $\chi(t)$ are real.

After some straightforward algebra, one can obtain the following form of matrix Λ_Q in Equation (15):

$$\Lambda_{Q}(t) = \begin{vmatrix} 1 & \sqrt{\Omega_{i}} \operatorname{Re}(\sigma) & \chi/m & \operatorname{Im}(\sigma)/(m\sqrt{\Omega_{i}}) \\ 0 & \sqrt{\Omega_{i}} \operatorname{Re}(\varepsilon) & -S/m & \operatorname{Im}(\varepsilon)/(m\sqrt{\Omega_{i}}) \\ 0 & 0 & 1 & 0 \\ 0 & m\sqrt{\Omega_{i}} \operatorname{Re}(\dot{\varepsilon}) & -\dot{S} & \operatorname{Im}(\dot{\varepsilon})/\sqrt{\Omega_{i}} \end{vmatrix} \right|.$$
(161)

The transformation (18) yields the final matrix $\Lambda_q(t)$. Writing it in the same form as in Equation (23), we find the following expressions for the 2 × 2 blocks:

$$\lambda_{1} = \frac{\sqrt{\Omega_{i}}}{\Omega(t)} \left\| \begin{array}{cc} \operatorname{Im}(\dot{\varepsilon}) & -\operatorname{Re}(\dot{\varepsilon}) \\ -\Omega(t)\operatorname{Im}(\varepsilon) & \Omega(t)\operatorname{Re}(\varepsilon) \end{array} \right\|, \quad \lambda_{2} = \frac{\sqrt{\Omega_{i}}}{\Omega(t)} \left\| \begin{array}{cc} 0 & -\operatorname{Re}(\dot{\varepsilon} + \sqrt{\Omega_{i}}\,\dot{S}) \\ 0 & \operatorname{Re}(\Omega\varepsilon - \sqrt{\Omega_{i}}\,\dot{\chi}) \end{array} \right\|, \quad (162)$$

$$\lambda_{3} = \left\| \begin{array}{cc} 1 - \frac{\sqrt{\Omega_{i}}}{\Omega(t)} \mathrm{Im}(\Omega\sigma + \dot{\varepsilon}) & \frac{\sqrt{\Omega_{i}}}{\Omega(t)} \mathrm{Re}(\Omega\sigma + \dot{\varepsilon}) \\ 0 & 0 \end{array} \right\|, \tag{163}$$

$$\lambda_4 = \left\| \begin{array}{cc} 1 & \sqrt{\Omega_i} \operatorname{Re}(\sigma + \dot{\epsilon}/\Omega) - \Omega_i(\chi - \dot{S}/\Omega) \\ 0 & \Omega_i/\Omega \end{array} \right\|.$$
(164)

7.1. Mean Energy

The mean energy can be written as follows.

$$\mathcal{E}(t) = \mathcal{E}_i / (2\Omega_i) \Big[K_{\Omega}(t) + s^{-1} Y K_Y(t) - 2\rho K_{\rho}(t) \Big], \quad \mathcal{E}_i = m \Omega_i^2 G, \tag{165}$$

$$K_{\Omega}(t) = |\dot{\varepsilon}|^2 + \Omega^2(t)|\varepsilon|^2, \quad K_Y(t) = U^2(t) + V^2(t), \quad K_{\rho}(t) = \operatorname{Re}(\dot{\varepsilon})U(t) + \Omega(t)\operatorname{Re}(\varepsilon)V(t),$$
(166)

$$V(t) = \Omega \operatorname{Re}(\varepsilon) - \sqrt{\Omega_i} \dot{\chi}, \quad U(t) = \operatorname{Re}(\dot{\varepsilon}) + \sqrt{\Omega_i} \dot{S}.$$
(167)

7.1.1. Adiabatic Evolution

In the adiabatic approximation, one can use the solution

$$\varepsilon(t) \approx [\Omega(t)]^{-1/2} \exp[i\phi(t)], \quad \dot{\varepsilon}(t) \approx i\Omega(t)\varepsilon(t), \quad \phi(t) = \int_0^t \Omega(\tau)d\tau$$
 (168)

Then, neglecting the derivative $d\Omega/dt$ in (159) and other formulas, one can write

$$\begin{split} \sigma(t) &\approx -i\varepsilon(t) + \frac{i}{\sqrt{\Omega_i}}, \qquad S(t) \approx \frac{1}{\Omega(t)} - \frac{\cos(\phi)}{\sqrt{\Omega(t)\Omega_i}}, \\ \chi(t) &\approx \frac{\sin(\phi)}{\sqrt{\Omega(t)\Omega_i}}, \qquad \left(\begin{array}{c} \dot{S} \\ \dot{\chi} \end{array}\right) \approx \sqrt{\frac{\Omega(t)}{\Omega_i}} \left(\begin{array}{c} \sin(\phi) \\ \cos(\phi) \end{array}\right), \end{split}$$

so that U(t) = V(t) = 0. Hence, $K_Y(t) = K_\rho(t) = 0$ and $\mathcal{E}(t) = \mathcal{E}_i\Omega(t)/\Omega_i$. This means that the energy variation does not depend on the choice of the gauge in the adiabatic approximation, provided the frequency $\Omega(t)$ does not pass through zero value, when the approximation (168) fails.

7.1.2. Non-Adiabatic Evolution

However, the results in the cases of $\alpha = 0$ and $\alpha = 1$ are different for non-adiabatic variations of $\Omega(t)$. One of the reasons is the necessity to know, in the asymptotic regime t > T, in addition to two complex dimensionless coefficients u_{\pm} in Equation (35) (where

 ω_f must be replaced with Ω_f), the third complex constant dimensionless coefficient u_{σ} , describing the behavior of the function $\sigma(t)$ for t > T:

$$\sigma(t) = -\frac{\dot{\varepsilon}(t)}{\Omega_f} + \frac{u_\sigma}{\sqrt{\Omega_i}}, \quad u_\sigma = i - \sqrt{\Omega_i} \int_{t_0}^T \frac{\dot{\varepsilon}(\tau)\dot{\Omega}(\tau)}{\Omega^2(\tau)} d\tau.$$
(169)

Then,

$$S(t) = \Omega_f^{-1} + \operatorname{Im}[u_{\sigma}^* \varepsilon(t)] / \sqrt{\Omega_i}, \qquad \dot{\chi}(t) = -\Omega_f \operatorname{Im}[u_{\sigma}^* \varepsilon(t)] / \sqrt{\Omega_i}, \qquad t > T.$$

The final mean energy ratio equals

$$\mathcal{E}_f/\mathcal{E}_i = \left(|\Omega_f|/\Omega_i\right) \left\{ 1 + 2|u_-|^2 + s^{-1} Y \left[\left(|a|^2 + |b|^2 \right)/2 + \operatorname{Im}(ba^*) \right] - \rho \left[|a|^2 + \operatorname{Im}(ba^*) \right] \right\},$$
(170)

where

$$a = u_{+} + u_{-}^{*}, \quad b = u_{+}u_{\sigma}^{*} - u_{-}^{*}u_{\sigma}.$$
 (171)

7.1.3. Sudden Jump

In the case of instantaneous jump, the coefficients u_{\pm} are real: see Equation (42). Calculating the first integral in (159) with $\varepsilon(t)$ given by (35), we obtain the pure imaginary coefficient $u_{\sigma} = i\Omega_i/\Omega_f$ (note that its sign depends on the sign of magnetic field). Then, formula (170) results in the relation (which holds for positive and negative values of the final frequency Ω_f)

$$\mathcal{E}_f/\mathcal{E}_i = \left[\Omega_i^2 + \Omega_f^2 + s^{-1} \Upsilon(\Omega_i - \Omega_f)^2 + 2\rho \Omega_f(\Omega_i - \Omega_f)\right] / (2\Omega_i^2).$$
(172)

It differs from Equation (43) for the circular gauge. In particular, $\mathcal{E}_f/\mathcal{E}_i = (1 + s^{-1}Y)/2$ when $\Omega_f \to 0$. The same result can be obtained directly from Formulas (165)–(167), if one uses solution (45) (with Ω instead of ω) and its consequencies: $K_{\Omega} = V^2 = \Omega_i$ and U = 0. This means that the energy does not change if $s^{-1}Y = 1$ and $\Omega_f = 0$ (for any value of parameter ρ). The final energy for $\Omega_f = -\Omega_i$ is also different from the case of $\alpha = 0$: $\mathcal{E}_f/\mathcal{E}_i = 1 + 2s^{-1}Y - 2\rho$.

7.1.4. Parametric Resonance

The parametric resonance occurs now at the *twice cyclotron frequency* $2\Omega_i$. Therefore, one should replace $\omega \rightarrow \Omega$ in Equation (46) and calculate the functions $\dot{\epsilon}$, σ , S and χ , assuming u_{\pm} as constant coefficients (but remembering that u_{-} is pure imaginary now). Then, $u_{\sigma} = i(u_{+} - u_{-})$ and b = -i. In this case, Equation (170) leads to the formula

$$\mathcal{E}(t)/\mathcal{E}_i = \cosh(2\Omega_i\gamma t) + s^{-1}Y \Big[\cosh^2(\Omega_i\gamma t) - \cosh(\Omega_i\gamma t)\Big] - \rho[\cosh(2\Omega_i\gamma t) - \cosh(\Omega_i\gamma t)].$$
(173)

This formula is different from (48), even in the low-temperature case.

7.2. Mean Magnetic Moment

Using Equations (8), (12), (24), (25), (162)–(164), we can write the mean magnetic moment as

$$\mathcal{M}(t) = -\frac{\mu_B \mathcal{C}}{2\sqrt{\Omega_i}} \Big[S_{\Omega}(t) + s^{-1} Y \sqrt{\Omega_i} S_Y(t) - \rho S_{\rho}(t) \Big],$$
(174)

where

$$S_{\Omega}(t) = \operatorname{Im}(\dot{\varepsilon}) + \sqrt{\Omega_{i}} \Big[\Omega(t) |\varepsilon|^{2} - \operatorname{Re}(\dot{\varepsilon}\sigma^{*}) \Big], \qquad (175)$$

$$S_Y(t) = \sqrt{\Omega_i}N(t) + M(t) + \Omega_i(\chi\dot{S} - S\dot{\chi}), \qquad S_\rho(t) = \operatorname{Im}(\dot{\varepsilon}) + \Omega_i N(t) + 2\sqrt{\Omega_i}M(t), \quad (176)$$

$$N(t) = (1 - 2\dot{\chi})\operatorname{Re}(\varepsilon) + \chi\operatorname{Re}(\dot{\varepsilon}) - \dot{S}\operatorname{Re}(\sigma), \qquad M(t) = \Omega(t)\operatorname{Re}^{2}(\varepsilon) - \operatorname{Re}(\dot{\varepsilon})\operatorname{Re}(\sigma).$$
(177)

The approximate solution (168) results in the following formula in the adiabatic case [when $\Omega(t) > 0$]:

$$\mathcal{M}_{ad}(t) = \mu_B \mathcal{C} \left[\frac{\rho[\Omega(t) + \Omega_i] \cos(\varphi)}{2\sqrt{\Omega(t)\Omega_i}} - 1 \right].$$
(178)

It is different from (55), because it means the divergent magnetic moment when $\Omega(t) \rightarrow 0$:

$$\mathcal{M}_{ad}(t) \approx \mu_B \mathcal{C} \left[\frac{\rho \Omega_i \cos(\varphi)}{2\sqrt{\Omega(t)\Omega_i}} - 1 \right].$$
(179)

One can doubt in formula (179), because solution (168) is not justified when $\Omega(t) \approx 0$. However, the exact solution in the inverse linear decay case (Section 8.1.2) leads to Formula (188) coinciding with (179).

The explicit form of coefficients (175)–(177) is given in Appendix F. They lead to the following simple formula in the case of sudden jump of magnetic field (note that it is valid for positive as well as negative values of Ω_f):

$$\mathcal{M}(t) = \frac{(-\mu_B C)}{2\Omega_f \Omega_i} \Big\{ \Omega_f^2 + \Omega_i^2 + s^{-1} Y \Big(\Omega_f - \Omega_i \Big)^2 - 2\rho \Omega_f \Big(\Omega_f - \Omega_i \Big) \\ + \Omega_i \cos(\Omega_f t) \Big[(\Omega_f - \Omega_i) (1 + s^{-1} Y) - 2\rho \Omega_f \Big] \Big\}.$$
(180)

For $\Omega_f = 0$ and isotropic initial traps (s = 1) the result coincides with the circular gauge Formula (67):

$$\mathcal{M}_f = \mu_B \mathcal{C} \left(s^{-1} \mathbf{Y} - 1 \right) / 2. \tag{181}$$

Here, we see an important role of the asymmetry parameter *s*. If $s \le 1$, them \mathcal{M}_f is always positive. However, \mathcal{M}_f can be negative if $s \gg 1$, even in the high-temperature case.

The behavior of the mean magnetic moment after the sudden inversion of magnetic field is quite different now from that given by Formula (69) for the circular gauge:

$$\mathcal{M}(t) = \mu_B \mathcal{C} \Big[s^{-1} \mathbf{Y} + 2 \Big(1 + s^{-1} \mathbf{Y} - \rho \Big) \sin^2(\Omega_i t) \Big].$$
(182)

In particular, the ratio $R \equiv |\Delta M| / |\langle \langle M \rangle \rangle|$ varies between 2/3 at zero temperature and 1/2 in the high-temperature regime (if s = 1).

In the case of parametric resonance, we have the following explicit expressions for the functions determining the evolution of mean magnetic moment:

$$\begin{split} \sqrt{\Omega_i}\sigma &= [\cos(\Omega_i t) - 1]\sinh(\Omega_i\gamma t) + \sin(\Omega_i t)\cosh(\Omega_i\gamma t) \\ &-i\{[\cos(\Omega_i t) - 1]\cosh(\Omega_i\gamma t) + \sin(\Omega_i t)\sinh(\Omega_i\gamma t)\}, \end{split}$$

$$\begin{split} S &= [1 - \cos(\Omega_i t)] / \Omega_i, \qquad \dot{S} = \sin(\omega_i t), \qquad \chi = \sin(\Omega_i t) / \Omega_i, \qquad \dot{\chi} = \cos(\Omega_i t), \\ S_{\Omega} &= -\sqrt{\Omega_i} \{ \sin(\Omega_i t) S_2(t) + \cos(\Omega_i t) C_2(t) - 2\cosh(2\Omega_i \gamma t) \}, \\ S_Y &= [2 - \cos(\Omega_i t)] C_1(t) - \sin(\Omega_i t) \sinh(2\Omega_i \gamma t) / 2, \\ S_\rho &= -\sqrt{\Omega_i} \{ \sin(\Omega_i t) S_2(t) + 2\cos(\Omega_i t) [C_1(t) - 1] - 2C_2(t) \}, \end{split}$$

where

$$S_{2}(t) = \sinh(2\Omega_{i}\gamma t) - \sinh(\Omega_{i}\gamma t), \quad C_{2}(t) = \cosh(2\Omega_{i}\gamma t) - \cosh(\Omega_{i}\gamma t),$$
$$C_{1}(t) = \cosh^{2}(\Omega_{i}\gamma t) - \cosh(\Omega_{i}\gamma t).$$

Formulas describing quantum fluctuations of the energy and magnetic moment are very cumbersome for the Landau gauge. For this reason we do not bring them here.

8. Landau Gauge: Explicit Examples

8.1. Inverse Linear Decrease of Magnetic Field

Explicit expressions for the functions $\varepsilon(t)$, $\sigma(t)$, S(t) and $\chi(t)$ can be obtained for $\Omega(t) = \Omega_0 / \tau$, where the same notation is used as in Section 4.1, with the replacement $\omega \to \Omega$. Using the solution (75), one can obtain the following explicit expression for the function $\sigma(t)$:

$$\sigma(t) = \frac{\sqrt{\tau} \left[\tau^{-r} (2r+1)^2 - \tau^r (2r-1)^2 \right] - 8r}{8ur \sqrt{\Omega_0}} + i \frac{4r - \sqrt{\tau} \left[\tau^{-r} (2r+1) + \tau^r (2r-1) \right]}{4r \sqrt{\Omega_0}}.$$
 (183)

The expressions for functions S(t) and $\chi(t)$ are different for real and imaginary values of coefficient $r = \sqrt{1/4 - u^2}$.

8.1.1. Fast Variations

In the case of u < 1/2 we have

$$\begin{split} S(t) &= \frac{\sqrt{\tau}}{4r\Omega_0} \big[4r\sqrt{\tau} - \tau^{-r}(2r-1) - \tau^r(2r+1) \big], \quad \dot{S}(t) = \frac{8r\sqrt{\tau} + \tau^{-r}(2r-1)^2 - \tau^r(2r+1)^2}{8ur\sqrt{\tau}}, \\ \chi(t) &= \frac{t_0\sqrt{\tau}}{2r} \big(\tau^r - \tau^{-r}\big), \qquad \dot{\chi}(t) = \frac{\tau^{-r}(2r-1) + \tau^r(2r+1)}{4r\sqrt{\tau}}. \end{split}$$

Then, the following explicit expressions for the functions entering Equations (165)–(167) can be obtained:

$$K_{\Omega}(t) = \frac{\Omega_0}{4r^2\tau} \Big[\left(\tau^{-r} - \tau^r\right)^2 + 8r^2 \Big], \quad K_{\rho} = \frac{\Omega_0(\tau^{-r} - \tau^r)}{4r^2\tau} \Big[\tau^{-r} - \tau^r + 2r\sqrt{\tau} \Big],$$
$$U(t) = \frac{\sqrt{\Omega_0}}{u} + \frac{\sqrt{\Omega_0}}{4ur\sqrt{\tau}} \Big[\tau^{-r}(1 - 2r) - \tau^r(2r + 1) \Big], \quad V(t) = \frac{\sqrt{\Omega_0}}{2r\sqrt{\tau}} \big(\tau^{-r} - \tau^r \big).$$

The leading terms of these expressions for $\tau \gg 1$ result in the following coefficients of Equation (166):

$$K_{\Omega}(\tau) \approx \frac{\Omega_0}{4r^2} \tau^{-\delta}, \quad K_{\Upsilon}(\tau) \approx \frac{\Omega_0}{4r^2} \tau^{-\delta} + \frac{\Omega_0}{u^2} \left[1 - \frac{2r+1}{4r} \tau^{-\delta/2} \right]^2, \quad K_{\rho}(\tau) \approx \frac{\Omega_0}{4r^2} \left[\tau^{-\delta} - 2r\tau^{-\delta/2} \right],$$

where $\delta = 1 - 2r$. If $u \ll 1$, then $r \approx 1/2$ and $\delta \approx 2u^2$. If the time variable τ is not extremely big, so that $\tau^{-\delta} \approx 1$, we arrive at the formula $\mathcal{E}(t)/\mathcal{E}_i = (1 + s^{-1}Y)/2$, coinciding with the sudden jump approximation formula with $\Omega_f = 0$ of Section 7.1.3. On the other hand, $K_{\Omega}(\infty) = K_{\rho}(\infty) = 0$, while $K_Y(\infty) = \Omega_0/u^2$. This results in the nonzero asymptotic ratio

$$\mathcal{E}(\infty)/\mathcal{E}_i = s^{-1} \Upsilon/(2u^2), \tag{184}$$

which can be very high if $u \ll 1$. This is a great difference from the case of circular gauge considered in Section 4.1.1, where the mean energy finally decays to zero value. However, the asymptotic ratio (184) can be achieved for extremely big values of time, since the relative corrections are of the order of τ^{-u^2} . Consequently, the accuracy of 10% can be achieved for $\tau \sim 10^{1/u^2}$. For example, taking u = 0.1, we need $\tau \sim 10^{100}$.

The time-dependent functions determining the evolution of the mean magnetic moment according to Equation (174) have the following form:

$$S_{\Omega}(t) = \frac{\sqrt{\Omega_0}}{2r\tau} \left(4r\sqrt{\tau} - T_- \right), \tag{185}$$

$$S_Y(t) = \frac{\left(4r^2\tau + \tau - 2\right)T_- - 4r(\tau + 1)T_+ + 16r\sqrt{\tau}}{8ru^2\sqrt{\tau}},$$
(186)

$$S_{\rho}(t) = \frac{\sqrt{\Omega_0}}{16ru^2\sqrt{\tau}} \Big\{ \Big[\tau - 5 + 4r^2(3\tau - 1) \Big] T_{-} - 2r\Big(4r^2 + 3\Big)(\tau + 1)T_{+} + 32r\sqrt{\tau} \Big\}, \quad (187)$$

where $T_{+} = \tau^r + \tau^{-r}$ and $T_{-} = \tau^r - \tau^{-r}$.

where $I_+ = t + t$ and $I_- = t$

8.1.2. Slow Variations

If u > 1/2, then, using the notation $\gamma = \sqrt{u^2 - 1/4} = ir$ and $\nu = \gamma \ln(\tau)$, we can write

$$\begin{split} \varepsilon(t) &= \frac{\sqrt{\tau}}{2\gamma\sqrt{\Omega_0}} [2\gamma\cos(\nu) - \sin(\nu) + 2iu\sin(\nu)], \quad \dot{\varepsilon}(t) = \frac{\sqrt{\Omega_0}}{2\gamma\sqrt{\tau}} [2i\gamma\cos(\nu) + i\sin(\nu) - 2u\sin(\nu)], \\ K_\Omega &= 2\Omega_0/\tau + \Omega_0 \sin^2(\nu)/(\gamma^2 \tau), \\ \sigma(t) &= \frac{\sqrt{\tau} [(4\gamma^2 - 1)\sin(\nu) + 4\gamma\cos(\nu)] - 4\gamma}{4u\gamma\sqrt{\Omega_0}} + i\frac{\sqrt{\tau}[\sin(\nu) - 2\gamma\cos(\nu)] + 2\gamma}{2\gamma\sqrt{\Omega_0}}, \\ S(t) &= \frac{\sqrt{\tau}}{2\gamma\Omega_0} [2\gamma\sqrt{\tau} - 2\gamma\cos(\nu) - \sin(\nu)], \qquad \dot{S}(t) = \frac{(4\gamma^2 - 1)\sin(\nu) + 4\gamma[\sqrt{\tau} - \cos(\nu)]}{4u\gamma\sqrt{\tau}}, \\ \chi(t) &= \frac{t_0\sqrt{\tau}\sin(\nu)}{\gamma}, \qquad \dot{\chi}(t) = \frac{2\gamma\cos(\nu) + \sin(\nu)}{2\gamma\sqrt{\tau}}, \\ V(t) &= -\frac{\sqrt{\Omega_0}\sin(\nu)}{\gamma\sqrt{\tau}}, \qquad U(t) = \frac{\sqrt{\Omega_0}}{u} - \frac{\sqrt{\Omega_0}}{2u\gamma\sqrt{\tau}} \{2\gamma\cos(\nu) + \sin(\nu)\}. \end{split}$$

The presence of the constant term $\sqrt{\Omega_0}/u$ in the expression for U(t) imposes restrictions on the validity of the adiabatic approximation for the Landau gauge. If this term were absent, we would have the relation $\mathcal{E}(t)/\mathcal{E}_i \approx \Omega(t)/\Omega_i$ (with oscillating corrections of the order of u^{-2} if $u \gg 1$) for any value of the time variable t, similar to Equation (81). However, in the present case, this relation holds only under the condition $\tau \ll u^2$, i.e., $t \ll t_0(\Omega_0 t_0)^2$. For bigger values of t, the true mean energy goes to the finite asymptotic value $\mathcal{E}(\infty) =$ $\mathcal{E}_i s^{-1} Y/(2u^2)$. While this value is small for $u \gg 1$, it is different from zero. Certainly, this failure of the adiabatic approximation for very big times is due to the existence of function $\sigma(t)$ in addition to $\varepsilon(t)$ for the Landau gauge.

The time-dependent functions determining the evolution of the mean magnetic moment according to Equation (174) have the following form:

$$S_{\Omega}(t) = \frac{\sqrt{\Omega_0}}{4\gamma^2\sqrt{\tau}} \Big\{ \sqrt{\tau} \Big[8\gamma^2 + \sin^2(\nu) \Big] - 4\gamma \sin(\nu) \Big\},$$

$$S_{Y}(t) = \frac{\cos(\nu) \big[\sqrt{\tau}\cos(\nu) - 16\gamma^2(\tau+1) \big] - 4\gamma \sin(\nu) \big(4\gamma^2\tau - \tau + 3 \big) + \sqrt{\tau} \big(32\gamma^2 - 1 \big) \big]}{16u^2\gamma^2\sqrt{\tau}},$$

$$\frac{S_{\rho}(t)}{\sqrt{\Omega_0}} = \frac{\cos(\nu) \big[\sqrt{\tau}\cos(\nu) + 8\gamma^2(\tau+1) \big(2\gamma^2 - 1 \big) \big] - 8\gamma \sin(\nu) \big[\gamma^2(3\tau+1) + 2 \big] + \sqrt{\tau} \big(32\gamma^2 - 1 \big) \big]}{16u^2\gamma^2\sqrt{\tau}}.$$

If $u \approx \gamma \gg 1$ and $\tau \gg 1$, then, $S_{\Omega}(t) \approx 2\sqrt{\Omega_0}$, $S_{\rho}(t) \approx \sqrt{\Omega_0 \tau} \cos(\nu)$ and $S_Y(t) \approx 0$ (being of the order of $\sqrt{\tau}/\gamma$). Hence,

$$\mathcal{M}(t) \approx -\mu_B \mathcal{C} \left[1 - \rho \sqrt{\tau} \cos(\nu) / 2 \right], \tag{188}$$

and this formula coincides with (179) for $\Omega(t) = \Omega_0 / \tau$.

8.1.3. Intermediate Case

If u = 1/2, then,

$$\varepsilon(t) = \frac{\sqrt{\tau}[2 + (i-1)\ln(\tau)]}{2\sqrt{\Omega_0}}, \qquad \dot{\varepsilon}(t) = \frac{\sqrt{\Omega_0}[2i + (i-1)\ln(\tau)]}{2\sqrt{\tau}},$$

$$\begin{split} \sigma(t) &= \frac{\sqrt{\tau} [4 - \ln(\tau)] - 4}{2\sqrt{\Omega_0}} + i \frac{\sqrt{\tau} [\ln(\tau) - 2] + 2}{2\sqrt{\Omega_0}}, \\ S(t) &= \frac{\sqrt{\tau} [2\sqrt{\tau} - \ln(\tau) - 2]}{2\Omega_0}, \qquad \dot{S}(t) = \frac{4\sqrt{\tau} - \ln(\tau) - 4}{2\sqrt{\tau}}, \\ \chi(t) &= \frac{\sqrt{\tau} \ln(\tau)}{2\Omega_0}, \qquad \dot{\chi}(t) = \frac{\ln(\tau) + 2}{2\sqrt{\tau}}, \\ \mathcal{E}(\tau) &= \frac{\mathcal{E}_i}{2\tau} \Big(\ln^2(\tau) + 2 + 2s^{-1} Y \{ 2(\tau+1) + [2 + \ln(\tau)] [\ln(\tau) - 2\sqrt{\tau}] \} - 2\rho \ln(\tau) [\ln(\tau) - \sqrt{\tau}] \Big), \end{split}$$

with the asymptotic nonzero ratio $\mathcal{E}(\infty)/\mathcal{E}_i = 2s^{-1}Y$.

The comparison of the functions $\mathcal{E}(t)/\mathcal{E}_i$ for the circular and Landau gauges in the case of inverse linear law of decrease of the magnetic field $B(t) = B_0/(1 + t/t_0)$ is given in Figure 21. The parameters B_0 and t_0 are assumed the same for the two gauges. The parameter $u = \Omega_0 t_0 = 1/2$ is chosen for the Landau gauge. Hence, the ratio $\mathcal{E}(t)/\mathcal{E}_i$ goes asymptotically to the nonzero value $2s^{-1}Y$. However, since $\Omega = 2\omega$, the corresponding value of parameter $u_c = \omega_0 t_0$ for the circular gauge is twice smaller: $u_c = 1/4$. This means that the evolution in the circular gauge is given by Equation (76) with $r = \sqrt{3}/4$. In this case, the ratio $\mathcal{E}(t)/\mathcal{E}_i$ goes asymptotically to zero approximately as $\tau^{-0.14}$.

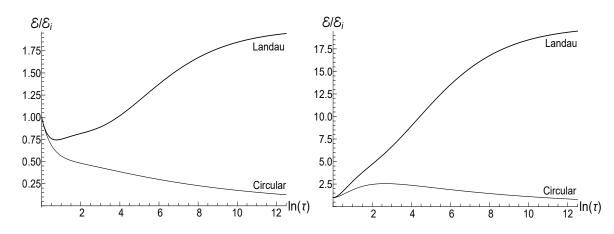


Figure 21. The ratio $\mathcal{E}(\tau)/\mathcal{E}_i$ versus the dimensionless time $\tau = 1 + t/t_0$ for the circular and Landau gauges with the same initial cyclotron frequency Ω_0 and time-scale parameter t_0 , in the case of inverse linear decay of magnetic field $B(t) = B_0/(1 + t/t_0)$ with $\Omega_0 t_0 = 1/2$. (**Left**) the low temperature case, $\rho = 0$, $s^{-1}Y = 1$. (**Right**) the high temperature case, $\rho = 1$, $s^{-1}Y = 10$.

Figure 22 shows the evolution of the mean magnetic moment under the same conditions. The mean magnetic moment in the case of Landau gauge with u = 1/2 behaves as

$$\mathcal{M}(\tau) = -[\mu_B \mathcal{C}/(2\sqrt{\tau})] \Big\{ 2\sqrt{\tau} - \ln(\tau) + s^{-1} Y \Big[\ln(\tau)(\tau-2) - 4 \big(\sqrt{\tau} - 1\big)^2 \Big] \\ - (\rho/2) \Big[\ln(\tau)(\tau-5) + 16\sqrt{\tau} - 6(1+\tau) \Big] \Big\}.$$
(189)

The leading term for $\tau \gg 1$ is $\mathcal{M}(\tau) \approx -\mu_B C \sqrt{\tau} \ln(\tau) (2s^{-1}Y - \rho)/4$.

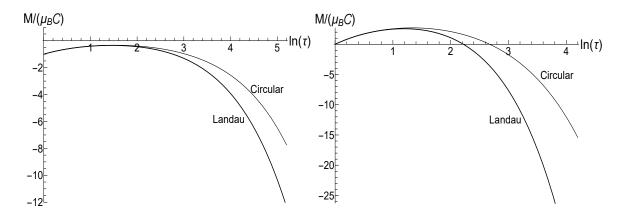


Figure 22. The mean magnetic moment $\mathcal{M}(\tau)$ versus the dimensionless time $\tau = 1 + t/t_0$ for the circular and Landau gauges with the same initial cyclotron frequency Ω_0 and time-scale parameter t_0 , in the case of inverse linear decay of magnetic field $B(t) = B_0/(1 + t/t_0)$ with $\Omega_0 t_0 = 1/2$. (**Left**) the low temperature case, $\rho = 0$, Y = 1. (**Right**) the high temperature case, $\rho = 1$, Y = 10.

8.2. Exponential-Like Decrease of the Magnetic Field

Another example of explicit formulas in terms of elementary functions corresponds to the dependence $\Omega(t) = \Omega_0 \sqrt{2} / \cosh(\Omega_0 t)$. In all other cases, we did not succeed to calculate the integral (159) analytically. Using solution (97) for $\varepsilon(t)$ (with $\tau = \Omega_0 t$), one can find all additional necessary functions. For the sake of simplicity, we assume here that $\Omega_0 = 1$. Then,

$$\varepsilon(\tau) = 2^{-1/4} \left[1 - \tau \tanh(\tau) + i\sqrt{2}\tanh(\tau) \right], \qquad \sigma(\tau) = 2^{1/4} \left\lfloor \frac{\tau - i\sqrt{2}}{\cosh(\tau)} + i\sqrt{2} \right\rfloor, \quad (190)$$

$$S(\tau) = \sqrt{2} \left[\frac{1}{\cosh(\tau)} - 1 + \tau \tanh(\tau) \right], \qquad \chi(\tau) = \frac{2\tau}{\cosh(\tau)} + \tau - 2\tanh(\tau).$$
(191)

8.2.1. Evolution of the Mean Energy

The mean energy in this case is given by Equation (165) with the following time dependent coefficients:

$$K_{\Omega} = \frac{2 + [\tau + \sinh(\tau)\cosh(\tau)]^2}{\sqrt{2}\cosh^4(\tau)} + \frac{\sqrt{2}\left\{2\tanh^2(\tau) + [1 - \tau\tanh(\tau)]^2\right\}}{\cosh^2(\tau)},$$
 (192)

$$V(\tau) = \frac{2^{1/4} \Big[2 + \tau \sinh(\tau) - \cosh^2(\tau) - \cosh(\tau) \Big]}{\cosh^2(\tau)}, \qquad U(\tau) = \frac{\tau + \sinh(\tau) [\cosh(\tau) - 2]}{2^{1/4} \cosh^2(\tau)},$$
(193)

$$K_{\rho} = \frac{2^{1/4} [1 - \tau \tanh(\tau)] V(\tau)}{\cosh(\tau)} - \frac{[\tau + \sinh(\tau) \cosh(\tau)] U(\tau)}{2^{1/4} \cosh^2(\tau)}.$$
 (194)

When $\tau \rightarrow \infty$,

$$\mathcal{E}_{Land}(\infty) / \mathcal{E}_i = (1 + 3s^{-1}Y + 2\rho)/4.$$
 (195)

The right-hand side of this equation is four times higher than for the circular gauge in isotropic traps at zero temperature *with the same ratio* ω_i/Ω_0 : see Equation (96). However, the situation can be inverted for strongly anisotropic initial traps with $s \gg 1$, when $\mathcal{E}_{circ}(\infty) \gg \mathcal{E}_{Land}(\infty)$.

8.2.2. Evolution of the Mean Magnetic Moment

The time-dependent coefficients of formula (174) for the mean magnetic moment have the following form:

$$S_{\Omega} = \frac{2^{1/4}}{\cosh^2(\tau)} \Big[\left(\tau^2 + 3 \right) \cosh(\tau) - \tau \sinh(\tau) - 1 \Big],$$
(196)

$$S_{Y} = \frac{\sqrt{2}}{\cosh^{2}(\tau)} \Big[-\cosh^{2}(\tau) + (\tau^{2} + 3)\cosh(\tau) - 3\tau\sinh(\tau) + \tau^{2} - 2 \Big],$$
(197)

$$S_{\rho} = \frac{2^{1/4}}{\cosh^2(\tau)} \Big[\cosh^2(\tau) - 2\Big(\tau^2 + 1\Big) \cosh(\tau) + 2\tau \sinh(\tau) - \tau^2 + 3 \Big].$$
(198)

The asymptotic value is positive for any values of parameters in this special case ($\mu_{Land} = \sqrt{2}$):

$$\mathcal{M}_{Land}(\infty) = \mu_B \mathcal{C}\left(\rho + s^{-1} \mathbf{Y}\right) / 2.$$
(199)

8.3. Dynamics of "Fast Jump to Zero"

One more simple example is the case of $\Omega(t) = \Omega_i / \cosh(\kappa t)$ with $\kappa \gg \Omega_i$. As was shown in Section 6.2.2, function $\varepsilon(t)$ in this case can be chosen as $\varepsilon(t) = \Omega_i^{-1/2}(1 + i\Omega_i t)$. However, calculating the function $\sigma(t)$, one can neglect the term $i\Omega_i t$, since function $\Omega(t)$ goes to zero exponentially at $t \sim \kappa^{-1}$, when $\Omega_i t \sim \Omega_i / \kappa \ll 1$. Consequently, the function $\sigma(t)$ is *real* in this approximation. Hence, $S(t) \equiv 0$ and $\chi(t) = t$. Then, Equations (165)–(167) result in the formula

$$\mathcal{E}(t)/\mathcal{E}_{i} = \frac{1}{2} \left\{ 1 + \frac{1}{\cosh^{2}(\tau)} + s^{-1} Y \left[1 - \frac{1}{\cosh(\tau)} \right]^{2} + \frac{2\rho}{\cosh(\tau)} \left[1 - \frac{1}{\cosh(\tau)} \right] \right\}.$$
 (200)

Equations (174)–(177) lead to the following expression for the time-dependent mean magnetic moment:

$$\mathcal{M}(t) = -\frac{\mu_B \mathcal{C}}{2} \left\{ 1 + \frac{1}{\cosh(\tau)} - s^{-1} \Upsilon \left[1 - \frac{1}{\cosh(\tau)} \right] - \frac{2\rho}{\cosh(\tau)} \right\},\tag{201}$$

with $\mathcal{M}(\infty) = -\mu_B \mathcal{C}(1 - s^{-1}Y)/2$. Formula (201) coincides with (157) for isotropic traps (s = 1). However, the behavior is different if $s \neq 1$. In particular, $\mathcal{M}_{Land}(\infty)$ is positive for $s^{-1}Y > 1$ and negative for $s^{-1}Y < 1$, whereas $\mathcal{M}_{circ}(\infty)$ is positive for any values of s and Y (unless s = Y = 1).

The comparison of functions $\mathcal{E}(\tau)$ and $\mathcal{M}(\tau)$ for the circular and Landau gauges in the case of the "mild" exponential decrease of the magnetic field $B(t) = B_0/\cosh(\kappa t)$ is made in Figures 23 and 24. We consider two values of the ratio $\mu_{Land} = \Omega_i/\kappa$ (normalized by the *cyclotron frequency*): $\mu_{Land} = \sqrt{2}$ and $\mu_{Land} \ll 1$. In the first case, we use functions (165) and (174) with coefficients (192)–(194) and (196)–(198), respectively, for the Landau gauge. However, since $\Omega(t) = 2\omega(t)$ for the same magnetic field, one should remember that $\mu_{circ} = \mu_{Land}/2$. For this reason, plots for the circular gauge are made using formulas from Section 6.2 with $\mu_{circ} = \sqrt{2}/2$. Hence, the asymptotic value (195) should be compared with the value given by Equations (152) and (154) for $\nu = (\sqrt{3} - 1)/2$. In this case, $D_q \approx (-0.43 + 0.48i)/\sqrt{\omega_i}$ and $\mathcal{E}_{circ}(\infty)/\mathcal{E}_i \approx 0.21(1 + s_0Y) + 0.05\rho$.

When $\mu_{Land} \ll 1$, this parameter does not enter formulas for $\mathcal{E}(\tau)$ and $\mathcal{M}(\tau)$. In this case, we used Equations (200) and (201) for the Landau gauge. The equations used for the circular gauge were (155) and (157). The coincidence of the ratios $\mathcal{E}_{Land}(\infty)/\mathcal{E}_i$ for two values of parameter μ in the low-temperature case is accidental: these ratios are different if $s^{-1}Y \neq 1$.

43 of 54

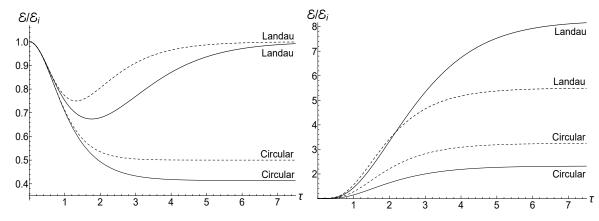


Figure 23. The ratios $\mathcal{E}(\tau)/\mathcal{E}_i$ in the isotropic traps (s = 1) versus the dimensionless time $\tau = \kappa t$ for the circular and Landau gauges with $B(t) = B_0/\cosh(\kappa t)$. Solid lines: $\mu_{Land} = \sqrt{2}$ and $\mu_{circ} = \sqrt{2}/2$. Dashed lines: $\mu_{Land} \ll 1$ and $\mu_{circ} \ll 1$. (Left) the low temperature case, $\rho = 0$, Y = 1. (**Right**) the high temperature case, $\rho = 1$, Y = 10.

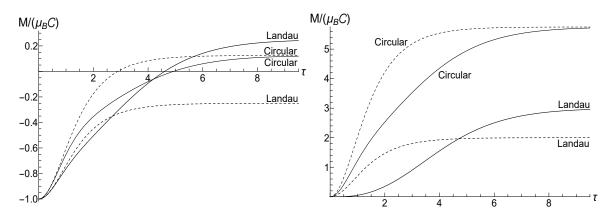


Figure 24. The mean magnetic moment $\mathcal{M}(\tau)$ in the anisotropic traps with s = 2 versus the dimensionless time $\tau = \kappa t$ for the circular and Landau gauges with with $B(t) = B_0 / \cosh(\kappa t)$. Solid lines: $\mu_{Land} = \sqrt{2}$ and $\mu_{circ} = \sqrt{2}/2$. Dashed lines: $\mu_{Land} \ll 1$ and $\mu_{circ} \ll 1$. (**Left**) the low temperature case, $\rho = 0$, Y = 1. (**Right**) the high temperature case, $\rho = 1$, Y = 10.

9. Discussion

We have obtained several exact results describing the dynamics governed by Hamiltonian (1) with two gauges: the circular and Landau ones. The dynamics is quite reach, depending on the concrete time dependence of the magnetic field B(t). All explicit analytic examples and figures clearly show that the dynamics can be quite different for the two gauges of the same *time-dependent* magnetic field. The only exception is the case of the adiabatic variation of the magnetic field, provided the ratio of the final and initial frequencies is not too small, so that the simple adiabatic solution (168) to Equation (3) can be justified. In all the cases, fluctuations of the magnetic moment turn out extremely strong. Our results show that the time-dependent variance of the magnetic moment can be much higher than the square of its mean value. This is a generalization of the result found in reference [93] for the equilibrium state.

Important consequences of numerous examples are the conditions of validity of two frequently used approximations: the "sudden jump" and adiabatic ones. For the *monotonous* variations of the cyclotron frequency $\Omega(t)$, a simple parameter distinguishing between the two extreme cases is the ratio $\mu = \Omega_i / \kappa$, where κ^{-1} is some characteristic time of the transition from the initial frequency Ω_i to the final Ω_f . Formally, the "sudden jump" corresponds to $\mu \ll 1$, while the adiabatic approximation corresponds to $\mu \gg 1$. However, our examples show that in many cases a reasonable accuracy of the approximations can be achieved when μ is a few times smaller or bigger than unity. Practically, the values $\mu = 0.1$ and $\mu = 10$ can be quite sufficient. This result is important, because it justifies the

reasonableness of the "sudden jump" approach in numerous applications, in particular, in our papers [30,63,85]. However, such justifications are not universal: they work well if only the "transition time" is well defined, as in the cases of exponential-like decay. For more slow frequency evolution laws the situation can be more complicated: see Sections 4.1, 4.2 and 8.1.

An interesting exceptional case is $\Omega_f = 0$. It has been known for a long time (starting, perhaps, from reference [103]) that the description of the limit transition from a nonzero magnetic field to the free motion is a nontrivial problem (for a similar problem for the harmonic oscillator with a time-dependent frequency see, for example, paper [88]). Our results show that the mean values of the energy and magnetic moment tend to some constant values, which are different for the Landau and circular gauges. Moreover, these constant values are sensitive to the concrete forms of the time-dependent frequency $\Omega(t)$. For example, the values of $\mathcal{E}_{circ}(\infty)$ and $\mathcal{M}_{circ}(\infty)$ do not depend on the speed of the frequency decay for the "mild exponential decay" $\Omega(t) = \Omega_i / \cosh(\kappa t)$. On the other hand, analogous final values for the Landau gauge strongly depend on the parameter κ in the anisotropic case: even signs of the final magnetic moments can be opposite. Quite different pictures are observed when the asymptotic forms of the function $\Omega(t)$ are non-exponential, e.g., inverse power laws $\Omega(t) \sim t^{-\overline{b}}$ with b > 0. If b = 2, Figures 4 and 5 still show the existence of finite values $\mathcal{E}_{circ}(\infty)$ and $\mathcal{M}_{circ}(\infty)$, which are well different from the case of exponential decay. On the other hand, $\mathcal{M}_{circ}(t)$ and $\mathcal{M}_{Land}(t)$ can grow unlimitedly when $t \to \infty$ if b = 1 and the characteristic time scale t_0 is relatively small: see Figures 3 and 22. Another intriguing feature of the special case of b = 1 is that neither adiabatic nor sudden jump approximations work in the whole time axis, although both approximations can have sense inside some limited time intervals for appropriate values of parameters. In particular, under the condition $\Omega_0 t_0 \ll 1$, the mean energy and magnetic moment rapidly attain the values predicted by the sudden jump approximation formulas, as one can expect. A totally unexpected result is that after very long time intervals the functions $\mathcal{E}(t)$ and $\mathcal{M}(t)$ go to the final values which are very different from the sudden jump predictions (and different for the circular and Landau gauges). Perhaps, this is a consequence of the absence of a well defined value of the "transition time" for this kind of evolution with a very long non-exponential "tail". Probably, a study of a more general situation, with an arbitrary value of parameter *b*, could be interesting. However, we leave this problem for another publication.

While the choice of $\Omega_f = 0$ enables us to find several simple exact solutions to Equation (3), it is necessary to remember that this limit in Hamiltonian \hat{H}_0 , given by Equation (1), can be doubtful from the point of view of description of real physical situations, where a quantum particle is always confined within some container or trap. Probably, a more adequate Hamiltonian in this case could be

$$\hat{H}_g = \hat{H}_0 + M \left(g_1^2 \hat{x}^2 + g_2^2 \hat{y}^2 \right) / 2.$$
(202)

A preliminary investigation in this direction for the circular gauge and $g_1 = g_2$ was performed recently in paper [104]. A general case with $g_1 \neq g_2$ seems worth studying, especially in connection with the Landau gauge.

Some results, especially related to the behavior of the magnetic moment, seem paradoxical. Indeed, the nonzero value of parameter ρ in the initial state is necessary to have the correct Landau–Darwin value (21) of the mean magnetic moment in the equilibrium state of a free charged particle in a uniform magnetic field. However, formula (55) gives an oscillating mean magnetic moment even in the case of constant frequency ω (when this formula is *exact*). On the other hand, all mean values cannot depend on time in any equilibrium state described by the density operator $\hat{\rho} = \exp(-\beta \hat{H})$, if \hat{H} is time independent... A possible explanation of this controversy is that the covariance matrix (19) corresponds, strictly speaking, to the equilibrium state of the system, described not by the free Hamiltonian \hat{H}_0 , given by Equation (1), but by the Hamiltonian (202) with $g_k \ll \omega_i$. It seems that the abrupt switching off the confining parabolic potential at t = 0 transforms the equilibrium state of Hamiltonian \hat{H}_g into the non-equilibrium state of Hamiltonian \hat{H}_0 , so the further evolution of some quantities becomes time-dependent. The Hamiltonian (1) possesses many attractive features, related to the existence of constants of motion x_c and y_c . On the other hand, probably, it is oversimplified in some respects, because, for example, the formal equilibrium density operator $\exp(-\beta \hat{H}_0)$ cannot be normalized: its trace equals infinity. This issue needs a more detailed study.

One more intriguing problem is related to the case of very slow variation of the cyclotron frequency $\Omega(t)$. At first glance, it is sufficient to use a simple solution (168) to calculate all mean values and probabilities [9,105]. An immediate consequence is the linear dependence $\mathcal{E}_f/\mathcal{E}_i = \omega_f/\omega_i$ (the well known adiabatic invariant), clearly seen in Figures 7 and 15 for any values of parameters $s_0 Y$ and ρ . This linear dependence holds for the circular gauge as well as for the Landau gauge. Probably, such a gauge independence can be explained by the extremely small values of the induced electric fields, when the difference between their geometries becomes insignificant. However, the solution (168) is not valid when the frequency becomes close to zero, especially when it passes through zero value and becomes negative. Two examples for the circular gauge in Sections 5.1 and 6.1 show that the ratio $\mathcal{E}_f/\mathcal{E}_i$ as function of $|\omega_f|/\omega_i$ is again a straight line when $\omega_f < 0$, but the proportionality coefficient is bigger than unity: it equals 3 in the low-temperature regime, while it can be even much bigger in the high-temperature regime. Unfortunately, we do not know, what can happen for the Landau gauge, since we did not succeed to find explicit solutions when $\omega(t) < 0$ for this gauge (except for the sudden jump approximation). This is a challenge for further studies, as well as the general adiabatic case with an arbitrary gauge parameter α and negative final frequency ω_f . Another challenge is the case of slow variation of the gauge parameter itself, when $\alpha = \alpha(t)$. Physically, it means a slow change of the *shape of solenoid* without any change of the magnetic field inside.

It was shown that the dynamics of the initial *high-temperature* equilibrium states can be quite different from the evolution of the initial low-temperature states. In particular, the initial small mean magnetic moment can be strongly amplified (by the factor of the order of $s_0 Y \gg 1$) when the magnetic field depends on time (and the mean energy can be strongly amplified, as well), even if the magnetic field *decreases*. The reason is that fluctuations of the guiding center coordinates are much stronger than fluctuations of the relative coordinates in the high-temperature equilibrium state, according to Equations (19) and (20). Due to the dynamical coupling between the guiding center and relative coordinates in the timedependent magnetic field, the fragile statistical balance between the initial equilibrium fluctuations of the relative and guiding center coordinates is broken in the process of evolution, so that the contribution of strong guiding center fluctuations to the mean magnetic moment becomes dominant.

In order to avoid possible misunderstandings, we stress that the interaction with any reservoir during the evolution from the fixed initial state is neglected in our paper. From the physical point of view, the interaction with a thermal reservoir can be important, especially in the case of very slow (adiabatic) evolution, when various relaxation times can enter the game. However, this problem needs a separate study, because the problem of relaxation in the presence of a magnetic field is nontrivial even for the constant field [106–113], and it can be more complicated for time-dependent fields [114].

It is worth mentioning that the linear vector potential (2) with any time-dependent function B(t) is, as a matter of fact, *an approximation* in the absence of distributed external currents. However, this approximation is quite good in the non-relativistic case, because the spatial inhomogeneity scale of the electromagnetic field is proportional to the light velocity c, whereas the cyclotron radius of a charged particle (defining the admissible inhomogeneity scale of the magnetic field) is proportional to the particle velocity $v \ll c$. For more details one can consult Refs. [19,85].

Note that the evolution of the covariance matrix and combinations of its components, related to the mean energy and magnetic moment, strongly depends on the choice of the

initial conditions. We considered the case which seems "the most natural" – the initial "equilibrium" state described by means of four parameters. However, the covariance matrix is determined by *ten* parameters in the most general case. Hence, the dynamics corresponding to other initial conditions (e.g., some kinds of "cat" states) can be even more fascinating (despite that such choices could seem rather artificial).

Author Contributions: V.V.D.: conceptualization, methodology, analytical calculations, writing—review & editing. M.B.H.: analytical and numerical calculations, plotting figures, writing—review & editing. All authors have read and agreed to the published version of the manuscript.

Funding: This research received no external funding.

Acknowledgments: The authors are grateful to the anonymous referees for the important comments and suggestions. We thank C. Farina, S.S. Mizrahi and A.E. Santana for the interest to our work and useful discussions. V.V.D. acknowledges the partial support of the Brazilian funding agency Conselho Nacional de Desenvolvimento Científico e Tecnológico (CNPq).

Conflicts of Interest: The authors declare no conflict of interest.

Appendix A. Details of General Solutions for the Circular Gauge

It is convenient to introduce the 2×2 rotation matrix

$$\mathcal{R} = \left\| \begin{array}{cc} \cos\varphi & \sin\varphi \\ -\sin\varphi & \cos\varphi \end{array} \right\|, \quad \varphi(t) = \int_0^t \omega(\tau) d\tau.$$
(A1)

Then, the 4 \times 4 matrix Λ_Q of Equation (15) can be written as

$$\mathbf{\Lambda}_{Q} = \omega_{i}^{1/2} \left\| \begin{array}{cc} \operatorname{Re}(\varepsilon)\mathcal{R} & \operatorname{Im}(\varepsilon)\mathcal{R}/(m\omega_{i}) \\ m\operatorname{Re}(\varepsilon)\mathcal{R} & \operatorname{Im}(\varepsilon)\mathcal{R}/\omega_{i} \end{array} \right\|.$$
(A2)

Calculating the matrix product (18), we obtain matrix $\Lambda_q(t)$. Its 2 × 2 blocks have a similar structure,

$$\lambda_j(t) = \frac{\sqrt{\omega_i}}{2\omega(t)} \left\| \begin{array}{cc} c_j(t) & s_j(t) \\ -s_j(t) & c_j(t) \end{array} \right\|,\tag{A3}$$

with the following coefficients:

$$c_1 = a_+ \cos \varphi - b_- \sin \varphi, \quad s_1 = a_+ \sin \varphi + b_- \cos \varphi, \\ c_2 = a_- \cos \varphi + b_+ \sin \varphi, \quad s_2 = a_- \sin \varphi - b_+ \cos \varphi, \\ c_3 = a_- \cos \varphi - b_+ \sin \varphi, \quad s_3 = a_- \sin \varphi + b_+ \cos \varphi, \\ c_4 = a_+ \cos \varphi + b_- \sin \varphi, \quad s_4 = a_+ \sin \varphi - b_- \cos \varphi, \end{cases}$$

where

$$a_{\pm}(t) = \omega(t) \operatorname{Re}(\varepsilon) \pm \operatorname{Im}(\dot{\varepsilon}), \quad b_{\pm}(t) = \omega(t) \operatorname{Im}(\varepsilon) \pm \operatorname{Re}(\dot{\varepsilon})$$

Then, Equations (24), (25) and (A3) result in the following expressions for blocks of matrix $\sigma_q(t)$:

$$G\sigma_r = \frac{G\omega_i}{4\omega^2(t)} \left\| \begin{array}{c} c_1^2 + s_1^2 + YC_2 - 2\rho(c_1c_2 + s_1s_2) & Ys_2c_2(s^{-1} - s) \\ Ys_2c_2(s^{-1} - s) & c_1^2 + s_1^2 + YS_2 - 2\rho(c_1c_2 + s_1s_2) \end{array} \right\|,$$
(A4)

$$G\sigma_{c} = \frac{G\omega_{i}}{4\omega^{2}(t)} \left\| \begin{array}{c} c_{3}^{2} + s_{3}^{2} + YC_{4} - 2\rho(c_{3}c_{4} + s_{3}s_{4}) & Ys_{4}c_{4}(s^{-1} - s) \\ Ys_{4}c_{4}(s^{-1} - s) & c_{3}^{2} + s_{3}^{2} + YS_{4} - 2\rho(c_{3}c_{4} + s_{3}s_{4}) \end{array} \right\|,$$
(A5)

where $C_k = sc_k^2 + s^{-1}s_k^2$ and $S_k = ss_k^2 + s^{-1}c_k^2$ for k = 2, 4,

$$G\sigma_{rc} = \frac{G\omega_i}{4\omega^2(t)} \left(\Sigma_0 + Y\Sigma_Y - \rho\Sigma_\rho \right), \tag{A6}$$

$$\Sigma_{0} = \left\| \begin{array}{c} c_{1}c_{3} + s_{1}s_{3} & s_{1}c_{3} - c_{1}s_{3} \\ c_{1}s_{3} - s_{1}c_{3} & c_{1}c_{3} + s_{1}s_{3} \end{array} \right\|, \qquad \Sigma_{Y} = \left\| \begin{array}{c} sc_{2}c_{4} + s^{-1}s_{2}s_{4} & s^{-1}s_{2}c_{4} - sc_{2}s_{4} \\ s^{-1}c_{2}s_{4} - ss_{2}c_{4} & ss_{2}s_{4} + s^{-1}c_{2}c_{4} \end{array} \right\|, \quad (A7)$$

$$\Sigma_{\rho} = \left\| \begin{array}{c} c_1 c_4 + s_1 s_4 + c_2 c_3 + s_2 s_3 & s_1 c_4 + s_2 c_3 - c_1 s_4 - c_2 s_3 \\ c_1 s_4 + c_2 s_3 - s_1 c_4 - s_2 c_3 & c_1 c_4 + s_1 s_4 + c_2 c_3 + s_2 s_3 \end{array} \right\|.$$
(A8)

We see that the trap anisotropy ($s \neq 1$) complicates significantly all formulas. For this reason, we studied the fluctuations of the energy and magnetic moment in the simplest case of s = 1, when matrices σ_r and σ_c are proportional to the unit 2 × 2 matrix I_2 :

$$G\sigma_r = \frac{G\omega_i}{4\omega^2(t)} \Big[|F_-|^2 + Y|F_+|^2 - 2\rho \text{Re}(F_-F_+) \Big] I_2,$$
(A9)

$$G\sigma_{c} = \frac{G\omega_{i}}{4\omega^{2}(t)} \Big[|F_{+}|^{2} + Y|F_{-}|^{2} - 2\rho \operatorname{Re}(F_{-}F_{+}) \Big] I_{2}.$$
(A10)

The only matrix σ_{rc} is not diagonal for s = 1:

$$G\sigma_{rc} = \frac{G\omega_i}{4\omega^2(t)} \left\| \begin{array}{cc} (1+Y)\text{Re}(F_-F_+^*) - \rho\text{Re}(F_-^2 + F_+^2) & -2\omega(1+Y)\text{Re}(\dot{\epsilon}\epsilon^*) \\ 2\omega(1+Y)\text{Re}(\dot{\epsilon}\epsilon^*) & (1+Y)\text{Re}(F_-F_+^*) - \rho\text{Re}(F_-^2 + F_+^2) \end{array} \right\|.$$
(A11)

Appendix B. The Fourth-Order Moments in Terms of the Second-Order Ones for the Gaussian States

The following relations hold in the Gaussian states, as special cases of the general Formula (50): $(-)^2 (-)^2$

$$\overline{x_r^4} = 3\left(\overline{x_r^2}\right)^2, \quad \overline{y_r^4} = 3\left(\overline{y_r^2}\right)^2,$$
$$\overline{x_r^2 y_r^2} = \langle \hat{x}_r^2 \hat{y}_r^2 + \hat{y}_r^2 \hat{x}_r^2 + \hat{x}_r \hat{y}_r \hat{x}_r \hat{y}_r + \hat{y}_r \hat{x}_r \hat{y}_r \hat{x}_r + \hat{x}_r \hat{y}_r^2 \hat{x}_r + \hat{y}_r \hat{x}_r^2 \hat{y}_r \rangle / 6$$
$$= \langle \hat{x}_r^2 \hat{y}_r^2 + \hat{y}_r^2 \hat{x}_r^2 \rangle / 2 - [\hat{x}_r, \hat{y}_r]^2 / 2 = \overline{x_r^2} \cdot \overline{y_r^2} + 2(\overline{x_r y_r})^2.$$

Therefore,

$$\langle \hat{x}_r^2 \hat{y}_r^2 + \hat{y}_r^2 \hat{x}_r^2 \rangle = 2\overline{x_r^2} \cdot \overline{y_r^2} + 4(\overline{x_r y_r})^2 + [\hat{x}_r, \hat{y}_r]^2.$$

As $[\hat{x}_r, \hat{x}_c] = [\hat{y}_r, \hat{y}_c] = 0$, then,

$$\langle \hat{x}_c^2 \hat{x}_r^2 + \hat{y}_c^2 \hat{y}_r^2 \rangle = \overline{x_c^2 x_r^2} + \overline{y_c^2 y_r^2} = \overline{x_c^2} \cdot \overline{x_r^2} + \overline{y_c^2} \cdot \overline{y_r^2} + 2\left[(\overline{x_c x_r})^2 + (\overline{y_c y_r})^2 \right].$$

In the case of four different operators we have

$$\begin{aligned} \overline{x_c y_c x_r y_r} &= \langle \hat{x}_c \hat{y}_c \hat{x}_r \hat{y}_r + \hat{y}_c \hat{x}_c \hat{y}_r \hat{x}_r + \hat{x}_c \hat{y}_c \hat{y}_r \hat{x}_r + \hat{y}_c \hat{x}_c \hat{x}_r \hat{y}_r \rangle / 4 \\ &= \langle \hat{x}_c \hat{y}_c \hat{x}_r \hat{y}_r + \hat{y}_c \hat{x}_c \hat{y}_r \hat{x}_r \rangle / 2 + [\hat{x}_r, \hat{y}_r] [\hat{y}_c, \hat{x}_c] / 4 \\ &= \overline{x_c y_c} \cdot \overline{x_r y_r} + \overline{x_c x_r} \cdot \overline{y_c y_r} + \overline{x_c y_r} \cdot \overline{y_c x_r}. \end{aligned}$$

Other useful relations are

$$\overline{x_c y_r^2 x_r} = \langle \hat{x}_c \left(\hat{y}_r^2 \hat{x}_r + \hat{x}_r \hat{y}_r^2 + \hat{y}_r \hat{x}_r \hat{y}_r \right) \rangle / 3, \qquad \langle \hat{y}_r \hat{x}_r \hat{y}_r \rangle = \left\langle \hat{y}_r^2 \hat{x}_r + \hat{x}_r \hat{y}_r^2 \right\rangle / 2.$$

Therefore,

$$\overline{x_c y_r^2 x_r} = \langle \hat{x}_c \left(\hat{y}_r^2 \hat{x}_r + \hat{x}_r \hat{y}_r^2 \right) \rangle / 2 = 2 \overline{x_c y_r} \cdot \overline{y_r x_r} + \overline{x_c x_r} \cdot \overline{y_r^2}$$

so that

$$\langle \hat{x}_c \left(\hat{y}_r^2 \hat{x}_r + \hat{x}_r \hat{y}_r^2 \right) \rangle = 4 \overline{x_c y_r} \cdot \overline{y_r x_r} + 2 \overline{x_c x_r} \cdot \overline{y_r^2}, \quad \langle \hat{y}_c \left(\hat{x}_r^2 \hat{y}_r + \hat{y}_r \hat{x}_r^2 \right) \rangle = 4 \overline{y_c x_r} \cdot \overline{x_r y_r} + 2 \overline{y_c y_r} \cdot \overline{x_r^2}.$$

Similarly,

$$\langle \hat{x}_r^3 \hat{x}_c \rangle = 3 \overline{x_r x_c} \cdot \overline{x_r^2}, \qquad \langle \hat{y}_r^3 \hat{y}_c \rangle = 3 \overline{y_r y_c} \cdot \overline{y_r^2}.$$

Appendix C. Asymptotic Formulas for $\kappa \ll \omega_{i,f}$ in the Case of Exponentially Varying Frequency on the Time Semi-Axis

If $\kappa \ll \omega_i$ and $\kappa \ll \omega_f$, then $|\mu| \gg 1$ and $|\gamma| \gg 1$, and we need asymptotic formulas for the confluent hypergeometric function $\Phi(a; c; x)$ with big absolute values of the argument x and the second parameter c. The simplest formula can be found, if one writes $c(c + 1) \dots (c + n - 1) \approx c^n$ in Equation (104). Then $\Phi(a; c; x) \approx (1 - x/c)^{-a}$. Using this approximation, we have

$$\Phi(1/2; 1-2i\gamma; 2i\mu) \approx \sqrt{\frac{\omega_f}{\omega_i}}, \qquad \lambda \approx \frac{i\kappa}{\omega_i^2} (\omega_i - \omega_f).$$

However, such a simple result can be justified under the condition |x/c| < 1 only [98], which is equivalent to the inequality $\omega_f > \omega_i/2$. The case of negative final frequency ω_f can be studied with the aid of a more complicated asymptotic formula see [98], Equation 6.13(2),

$$\Phi(a;c;iz) \approx \frac{\Gamma(c)}{\Gamma(c-a)} \left(\frac{e^{i\pi/2}}{z}\right)^a + \frac{\Gamma(c)}{\Gamma(a)} e^{iz} (iz)^{a-c}.$$
(A12)

It holds for $z \to \infty$, provided z > 0 and $|c| \ll z$. The last condition does not exclude the possibility that $|c| \gg 1$, if $\kappa \ll |\omega_f| \ll \omega_i$. Then we can use also the asymptotic Stirling formula for the Gamma function

$$\Gamma(z) \approx \sqrt{2\pi} \exp[(z - 1/2)\ln(z) - z], \quad |z| \gg 1.$$
 (A13)

If $c = x_r - 2i\gamma$, then

$$\ln(x_r - 2i\gamma) = \ln(-2i\gamma) + \ln[1 + ix_r/(2\gamma)].$$

Here a big difference between the cases of positive and negative values of coefficient γ arises. If $\gamma > 0$, then $\ln(-2i\gamma) = \ln(2\gamma) - i\pi/2$, so that the product $z \ln(z)$ contains the real part $-\pi\gamma$. On the other hand, if $\gamma < 0$,

$$\ln(-2i\gamma) = \ln(2i|\gamma|) = \ln(2|\gamma|) + i\pi/2,$$

and the product $z \ln(z)$ contains the real part $+\pi\gamma$. At the same time, the term $i^{a-c} = \exp[i\pi(a-c)/2]$ in Equation (A12) always has the real part $\exp(-\pi\gamma)$. Hence, the product $\Gamma(c)(iz)^{a-c}$ is proportional to $\exp(-2\pi\gamma)$ for $\gamma > 0$, meaning that the second term in Equation (A12) can be neglected if $\gamma \gg 1$. As a result, we have the following asymptotic expressions in the case of $\kappa \ll \omega_f \ll \omega_i$:

$$\Phi(1/2; 1-2i\gamma; 2i\mu) \approx \left(\omega_f/\omega_i\right)^{1/2}, \qquad \lambda \approx i\kappa/\omega_i.$$

Consequently, $\mathcal{E}_f / \mathcal{E}_i \approx \omega_f / \omega_i$ in both the cases of $\omega_f > 0$, in accordance with Figure 7.

On the other hand, the second term in Equation (A12) cannot be neglected for $\gamma < 0$, since two exponential terms, $\exp(\pi\gamma)$ and $\exp(-\pi\gamma)$, mutually eliminate each other. Moreover, this term is much bigger than the first one in the case of function $\Phi(3/2; 2 - 2i\gamma; 2i\mu)$ with $\mu \gg |\gamma|$. After some algebra, one can obtain the following expressions [here $\Phi \equiv \Phi(1/2; 1 - 2i\gamma; 2i\mu)$]:

$$\begin{split} \Phi &\approx \sqrt{\frac{|\gamma|}{\mu}} \Big(i + \sqrt{2}e^{i\rho} \Big), \quad |\Phi|^2 &\approx \frac{|\gamma|}{\mu} \Big(3 + 2\sqrt{2}\sin\rho \Big), \qquad \rho = 2(\mu + \gamma) + 2|\gamma| \ln(|\gamma|/\mu), \\ \lambda &\approx \frac{2\sqrt{2}e^{i\rho}}{i + \sqrt{2}e^{i\rho}}, \quad \operatorname{Re}\lambda &\approx \frac{4 + 2\sqrt{2}\sin\rho}{3 + 2\sqrt{2}\sin\rho}, \quad 1 - \operatorname{Re}\lambda &\approx - \Big(3 + 2\sqrt{2}\sin\rho \Big)^{-1}. \end{split}$$

Then, one can check that identity (111) is fulfilled exactly, so $\mathcal{E}_f/\mathcal{E}_i \approx 3|\omega_f|/\omega_i$ for $\omega_f < 0$ and $\kappa \ll |\omega_f| \ll \omega_i$, again in accordance with Figure 7 in the zero-temperature case. Actually, this simple nice result corresponds to the leading terms of the asymptotic expansions of the confluent hypergeometric function. The nonzero ratio ω_f/ω_i results in some oscillations around the average value, which are clearly seen in Figure 9. The frequency of these oscillations increases with decrease of parameter κ , as can be seen in the formula for coefficient ρ .

Appendix D. Analytic Corrections to the Sudden Jump Approximation for $\kappa \gg \omega_{i,f}$ in the Case of Exponentially Varying Frequency on the Time Semi-Axis

To find corrections to the sudden jump approximation in the case of big (but finite) values of κ , one needs the expansion of the confluent hypergeometric function with respect to its argument, up to terms of the order of κ^{-2} :

$$\Phi(1/2; 1-2i\gamma; 2i\mu) \approx 1 + i\mu - 2\mu\gamma - 3\mu^2/4, \qquad \lambda \approx \frac{\omega_i - \omega_f}{\omega_i} \Big(1 + 2i\gamma + i\mu/2 - \mu\gamma/2 - 4\gamma^2 \Big).$$

Then, one can verify that the right-hand side of (111) equals unity up to the terms of the order of κ^{-2} , confirming the identity (36). Using (115), we obtain the following expression for the correction to the final energy (43) due to the finite duration of the "jump" for the circular gauge (we confine ourselves with the low-temperature case here):

$$\delta \mathcal{E} = -\frac{mG}{2\kappa^2} (\omega_f - \omega_i)^2 \left[5\left(\omega_f + \omega_i\right)^2 - 4\omega_i^2 \right].$$
(A14)

Consequently, the sudden jump approximation can be well justified in fact under the condition $\kappa \gg |\omega_f - \omega_i|$. The correction (A14) can be positive for negative values of ω_f , belonging to the interval $|\omega_f + \omega_i| < 2\omega_i/\sqrt{5}$. Otherwise, the correction is negative.

Appendix E. Solution for the Epstein–Eckart Profile on the Whole Line

Introducing the variable $\zeta = \exp(\kappa t)$, one can transform Equation (3) with function (131) to the form

$$(\kappa\zeta)^{2}\varepsilon'' + \kappa^{2}\zeta\varepsilon' + \frac{\left(\omega_{f}\zeta + \omega_{i}\right)^{2}}{(\zeta+1)^{2}}\varepsilon = 0,$$
(A15)

where the prime means the derivative with respect to ζ . Writing $\varepsilon(\zeta) = \zeta^{\lambda}(1+\zeta)^{d}f(\zeta)$, one arrives at the equation

$$(\kappa\zeta)^{2}(\zeta+1)^{2}f'' + \kappa^{2}\zeta(\zeta+1)[1+2\lambda+\zeta(1+2\lambda+2d)]f' + \left\{\kappa^{2}\left[(1+\zeta)^{2}\lambda^{2} + d(d-1)\zeta^{2} + d\zeta(1+\zeta)(2\lambda+1)\right] + \left(\omega_{f}\zeta+\omega_{i}\right)^{2}\right\}f = 0.$$
(A16)

The next step is to find the values of parameters λ and d, which transform Equation (A16) to the form

$$\zeta(1+\zeta)f'' + (A+B\zeta)f' + Cf = 0,$$
(A17)

with some constant coefficients *A*, *B*, *C*. The necessary condition is the possibility to divide the coefficient at *f* by $\zeta(1+\zeta)$. This means that this coefficient must go to zero for $\zeta = 0$ and $\zeta = -1$. Taking $\zeta = 0$, one arrives at the equation $\kappa^2 \lambda^2 + \omega_i^2 = 0$. We choose the solution $\lambda = +i\omega_i/\kappa$, because it leads to the correct expression $\varepsilon(t) \sim \exp(+i\omega_i t)$ as $t \to -\infty$. Taking $\zeta = -1$, one arrives at the equation $\kappa^2 d(d-1) + (\omega_i - \omega_f)^2 = 0$. Then, comparing Equation (A17) with (130), one can obtain the solution (132) with coefficients (133). The choice of parameter *d* with the negative sign before the square root in Equation (133) guarantees that $\varepsilon(t) \sim \exp(+i\omega_i t)$ for all times if $\omega_i = \omega_f$.

Appendix F. Asymptotic Functions Describing the Magnetic Moment in the Landau Gauge

The time dependence of the mean magnetic moment is contained in functions $S_{\Omega}(t)$, $S_{Y}(t)$ and $S_{\rho}(t)$. In the asymptotic regime, these functions are determined by the constant coefficients u_{σ} , u_{\pm} and their combinations

$$a = u_{+} + u_{-}^{*}, \qquad b = u_{+}u_{\sigma}^{*} - u_{-}^{*}u_{\sigma}, \qquad a_{-} = u_{+} - u_{-}^{*}, \qquad b_{-} = u_{+}u_{\sigma}^{*} + u_{-}^{*}u_{\sigma}.$$

To simplify formulas, it is helpful to introduce four functions oscillating as $\exp(i|\omega_f|t)$:

$$A = ae^{i|\omega_f|t}, \qquad B = be^{i|\omega_f|t}, \qquad A_- = a_-e^{i|\omega_f|t}, \qquad B_- = b_-e^{i|\omega_f|t}.$$

Then,

$$S_{\Omega} = \sqrt{|\Omega_f|} \operatorname{Re}(A_- - iB_-) + 2|\Omega_f| \sqrt{\Omega_i} \left(|u_+|^2 + |u_-|^2 \right) / \Omega_f,$$

$$S_Y = \left(|\Omega_f| / \Omega_f \right) \left\{ \operatorname{Re}(b) \operatorname{Im}(A - iB) + |a - ib|^2 \right\} + \sqrt{\Omega_i / |\Omega_f|} \operatorname{Re}(A - iB) - \sqrt{|\Omega_f| / \Omega_i} \operatorname{Re}(u_{\sigma}) \operatorname{Im}(A + iB),$$

$$S_{\rho} = \sqrt{|\Omega_{f}|[\operatorname{Re}(A_{-}) - \operatorname{Re}(u_{\sigma})\operatorname{Re}(B) - 2\operatorname{Re}(u_{\sigma})\operatorname{Im}(A)]} + \frac{\Omega_{i}\operatorname{Re}(A)}{|\Omega_{f}|^{1/2}} + \frac{2|\Omega_{f}|\sqrt{\Omega_{i}}}{\Omega_{f}} \Big[|a|^{2} + \operatorname{Im}(ba^{*}) + \operatorname{Re}(b)/2\Big].$$

Appendix G. Time-Dependent Landau Levels

One of several distinguished features of Hamiltonian (1) with a constant value of the magnetic field is the infinite degeneracy of its eigenvalues (frequently called as the Landau levels), whose spectrum is equidistant. This degeneracy is due to the existence of additional integrals of motion, i.e., the operators commuting with the Hamiltonian: the guiding center operators \hat{x}_c and \hat{y}_c (4) (which are especially useful for the Landau gauge) and their consequence—the generalized angular momentum operator \hat{L} (7) (which is more useful for the circular gauge). A natural question is: what happens for time-dependent magnetic fields? Are there some analogs of the Landau levels, and whether they continue to be infinitely degenerate? The answer is positive. Probably, it was given in the explicit form for the first time in study [115]. Namely, if \hat{A} and \hat{B} are time-independent operators in the Schrödinger picture (including the case when they are integrals of motion), then operators $\hat{\mathcal{A}}(t) \equiv \hat{\mathcal{U}}(t)\hat{\mathcal{A}}\hat{\mathcal{U}}^{-1}(t)$ and $\hat{\mathcal{B}}(t) \equiv \hat{\mathcal{U}}(t)\hat{\mathcal{B}}\hat{\mathcal{U}}^{-1}(t)$ are the *integrals of the motion* for the nonstationary problem, satisfying the same commutation relations as \hat{A} and \hat{B} . Here $\hat{U}(t)$ is the evolution operator in the Schrödinger picture. The time-dependent integrals of the motion I(t) satisfy the equation $i\hbar\partial I/\partial t = |H(t), I(t)|$, which was used for the first time by Lewis and Riesenfeld in the paper [7], where they "guessed" the existence of quadratic time-dependent integrals of motion, generalizing the Hamiltonian. The linear integrals of motion were constructed for the first time in papers [8–10], where it was shown how to construct quadratic integrals of motion (including the LR-invariant as a special case) from the linear ones. If the set $\{\psi_n(x)\}$ describes the stationary "Landau states", satisfying the equation $H_0\psi_n(x) = E_n\psi_n(x)$ at t < 0, when the Hamiltonian H_0 is assumed to be time-independent, then, the set $\{\Psi_n(x,t)\} = \{\hat{U}(t)\psi_n(x)\}$ can be considered as the "nonstationary Landau states", satisfying the equation $\hat{\mathcal{K}}(t)\Psi_n(x,t) = E_n\Psi_n(x,t)$, where $\hat{\mathcal{K}}(t) = \hat{U}(t)\hat{H}_0\hat{U}^{-1}(t)$. This set of states maintains the infinite degeneracy with respect to

eigenvalues of operators $\hat{\mathcal{X}}_c(t) = \hat{\mathcal{U}}(t)\hat{x}_c\hat{\mathcal{U}}^{-1}(t)$ or $\hat{\mathcal{L}}_c(t) = \hat{\mathcal{U}}(t)\hat{\mathcal{L}}\hat{\mathcal{U}}^{-1}(t)$. More details can be found in [91]. For the most recent trends in this direction one can consult study [116].

Appendix H. Non-Equvalence of Time-Dependent Gauges

Probably, the question about the equivalence or non-equivalence of time-dependent vector potentials yielding the same magnetic fields needs a discussion. It is well known that the given magnetic field **B** and electric field **E** can be derived from different sets of the vector and scalar potentials,

$$\mathbf{B} = \operatorname{rot}\mathbf{A}, \quad \mathbf{E} = -\nabla\varphi - \frac{1}{c}\frac{\partial A}{\partial t}, \qquad \mathbf{B} = \operatorname{rot}\mathbf{A}', \quad \mathbf{E} = -\nabla\varphi' - \frac{1}{c}\frac{\partial A'}{\partial t},$$

provided the two sets are connected as follows,

$$\mathbf{A}' = \mathbf{A} + \nabla \chi, \quad \varphi' = \varphi - \frac{1}{c} \frac{\partial \chi}{\partial t}.$$

If the magnetic field does not depend on time, the scalar function χ can be also chosen as time-independent. Then, $\varphi' = \varphi$. In particular, if $\varphi = 0$, then $\varphi' = 0$ as well. In this case, the choice of the vector potential is, indeed, a matter of convenience, since the physical consequences, such as the mean energy or the magnetization, do not depend on this choice (although the relations between the transformed quantum states can be rather nontrivial [46,117]).

However, the situation is different if vector **B** depends on time. Then, two different vectors **A**' and **A** must be also time-dependent, as well as function χ . Hence, $\varphi' \neq 0$ even if $\varphi = 0$. Since we consider the systems described by means of Hamiltonian (1) *without any scalar potential*, this means that the systems with different values of the gauge parameter α are *not equivalent* if $\partial \mathbf{B}/\partial t \neq 0$. Perhaps, the most clear statement could be that Hamiltonian (1) with a *time-dependent* vector potential $\mathbf{A}(\mathbf{r}, t)$ describes the motion of a particle not in the magnetic field, but in the *eletromagnetic* field with nonzero vectors **B** and **E**. Then, different choices of the "gauge parameter" α correspond, as a matter of fact, to *different physical systems*.

References

- 1. Kennard, E.H. Zur Quantenmechanik einfacher Bewegungstypen. Z. Phys. 1927, 44, 326–352. [CrossRef]
- 2. Darwin, C.G. Free motion in wave mechanics. Proc. R. Soc. Lond. A 1927, 117, 258–293.
- 3. Fock, V. Bemerkung zur Quantelung des harmonischen Oszillators im Magnetfeld. Z. Phys. 1928, 47, 446–448. [CrossRef]
- 4. Landau, L. Diamagnetismus der Metalle. Z. Phys. 1930, 64, 629–637. [CrossRef]
- 5. Page, L. Deflection of electrons by a magnetic field on the wave mechanics. *Phys. Rev.* **1930**, *36*, 444–456. [CrossRef]
- 6. Darwin, C.G. The diamagnetism of the free electron. *Math. Proc. Camb. Phil. Soc.* **1931**, 27, 86–90. [CrossRef]
- 7. Lewis, H.R., Jr.; Riesenfeld, W.B. An exact quantum theory of the time-dependent harmonic oscillator and of a charged particle in a time-dependent electromagnetic field. *J. Math. Phys.* **1969**, *10*, 1458–1473. [CrossRef]
- 8. Malkin, I.A.; Man'ko, V.I.; Trifonov, D.A. Invariants and evolution of coherent states for charged particle in time-dependent magnetic field. *Phys. Lett. A* **1969**, *30*, 414–416. [CrossRef]
- 9. Malkin, I.A.; Man'ko, V.I.; Trifonov, D.A. Coherent states and transition probabilities in a time-dependent electromagnetic field. *Phys. Rev. D* **1970**, *2*, 1371–1385. [CrossRef]
- 10. Dodonov, V.V.; Malkin, I.A.; Man'ko, V.I. Coherent states of a charged particle in a time-dependent uniform electromagnetic field of a plane current. *Physica* **1972**, *59*, 241–256. [CrossRef]
- 11. Agayeva, R.G. Non-adiabatic parametric excitation of oscillator-type systems. J. Phys. A Math. Gen. **1980**, 13, 1685–1699. [CrossRef]
- 12. Abdalla, M.S. Charged harmonic oscillator in the presence of electric and magnetic fields. *Nuovo Cim. B* **1988**, *101*, 267–283. [CrossRef]
- 13. Abdalla, M.S. Charged particle in the presence of a variable magnetic field. Phys. Rev. A 1988, 37, 4026–4029. [CrossRef]
- 14. Jannussis, A.; Vlahos, E.; Skaltsas, D.; Kliros, G.; Bartzis, V. Squeezed states in the presence of a time-dependent magnetic field. *Nuovo Cim. B* 1989, 104, 53–66. [CrossRef]
- 15. De Souza Dutra, A.; Farina de Souza, C.; Claudio de Albuquerque, L. The propagator for a charged oscillator with a timedependent mass in a time-varying electromagnetic field. *Phys. Lett. A* **1991**, *156*, 371–376. [CrossRef]
- 16. Baseia, B. On the generation of squeezing for a charged oscillator in a magnetic field. Phys. Lett. A 1992, 170, 311–314. [CrossRef]

- 17. Baseia, B.; Mizrahi, S.S.; Moussa, M.H.Y. Generation of squeezing for a charged oscillator and a charged particle in a time dependent electromagnetic field. *Phys. Rev. A* **1992**, *46*, 5885–5889. [CrossRef]
- Dodonov, V.V.; Man'ko, O.V.; Man'ko, V.I.; Polynkin, P.G.; Rosa, L. δ-kicked Landau levels. J. Phys. A Math. Gen. 1995, 28, 197–208.
 [CrossRef]
- 19. Delgado, F.C.; Mielnik, B. Magnetic control of squeezing effects. J. Phys. A Math. Gen. 1998, 31, 309-320.
- 20. Yüce, C. Exact solution of the time-dependent harmonic plus an inverse harmonic potential with a time-dependent electromagnetic field. *Ann. Phys.* 2003, *308*, 599–604. [CrossRef]
- Abdalla, M.S.; Choi, J.-R. Propagator for the time-dependent charged oscillator via linear and quadratic invariants. *Ann. Phys.* 2007, 322, 2795–2810. [CrossRef]
- Menouar, S.; Maamache, M.; Choi, J.R. An alternative approach to exact wave functions for time-dependent coupled oscillator model of charged particle in variable magnetic field. *Ann. Phys.* 2010, 325, 1708–1719. [CrossRef]
- Man'ko, V.I.; Zhebrak, E.D. Tomographic probability representation for states of charge moving in varying field. *Opt. Spectrosc.* 2012, 113, 624–629. [CrossRef]
- 24. Zhebrak, E.D. Tomographic probability representation in the problem of transitions between Landau levels. *Phys. Scr.* 2013, *T153*, 014063. [CrossRef]
- 25. Menouar, S.; Choi, J.R. A hybrid approach for quantizing complicated motion of a charged particle in time-varying magnetic field. *Ann. Phys.* **2015**, *353*, 307–316. [CrossRef]
- 26. Aguiar, V.; Guedes, I. Entropy and information of a spinless charged particle in time-varying magnetic fields. *J. Math. Phys.* **2016**, 57, 092103. [CrossRef]
- 27. Ying, Z.-J.; Wang, S.-J.; Zhang, W.-Z. Exact solution to Landau system with time-dependent electromagnetic fields. *Chin. Phys. Lett.* **1999**, *16*, 391–393. [CrossRef]
- Choi, J.R. Exact quantum theory of noninteracting electrons with time-dependent effective mass in a time-dependent magnetic field. J. Phys. Condens. Matter 2003, 15, 823–832. [CrossRef]
- 29. Dodonov, V.V.; Man'ko, V.I.; Polynkin, P.G. Geometrical squeezed states of a charged particle in a time-dependent magnetic field. *Phys. Lett. A* **1994**, *188*, 232–238. [CrossRef]
- 30. Dodonov, V.V.; Horovits, M.B. Squeezing of relative and center of orbit coordinates of a charged particle by step-wise variations of a uniform magnetic field with an arbitrary linear vector potential. *J. Rus. Laser Res.* **2018**, *39*, 389–400. [CrossRef]
- 31. Johnson, M.H.; Lippmann, B.A. Motion in a constant magnetic field. Phys. Rev. 1949, 76, 828–832. [CrossRef]
- 32. Dulock, V.A.; McIntosh, H.V. Degeneracy of cyclotron motion. J. Math. Phys. 1966, 7, 1401–1412. [CrossRef]
- 33. Malkin, I.A.; Man'ko, V.I. Coherent states of a charged particle in a magnetic field. Sov. Phys.-JETP 1969, 28, 527–532.
- Feldman, A.; Kahn, A.H. Landau diamagnetism from the coherent states of an electron in a uniform magnetic field. *Phys. Rev. B* 1970, 1, 4584–4589. [CrossRef]
- 35. Tam, W.G. Coherent states and the invariance group of a charged particle in a uniform magnetic field. *Physica* **1971**, *54*, 557–572. [CrossRef]
- 36. Avron, J.E.; Herbst, I.W.; Simon, B. Separaltion of center of mass in homogeneous magnetic fields. *Ann. Phys.* **1978**, *114*, 431–451. [CrossRef]
- Johnson, B.R.; Hirschfelder, J.O.; Yang, K.-H. Interaction of atoms, molecules, and ions with constant electric and magnetic fields. *Rev. Mod. Phys.* 1983, 55, 109–153. [CrossRef]
- 38. Von Baltz, R. Guiding center motion of two interacting n = 0 Landau electrons in two dimensions. *Phys. Lett. A* **1984**, 105, 371–373. [CrossRef]
- 39. Kowalski, K.; Rembieliński, J. Coherent states of a charged particle in a uniform magnetic field. *J. Phys. A Math. Gen.* 2005, 38, 8247–8258. [CrossRef]
- 40. Mielnik, B.; Ramírez, A. Magnetic operations: A little fuzzy mechanics? Phys. Scr. 2011, 84, 045008. [CrossRef]
- Dodonov, V.V. Coherent states and their generalizations for a charged particle in a magnetic field. In *Coherent States and Their Applications: A Contemporary Panorama*; Springer Proceedings in Physics; Antoine, J.-P., Bagarello, F., Gazeau, J.-P., Eds.; Springer: Berlin, Germany, 2018; Volume 205, pp. 311–338.
- 42. Champel, T.; Florens, S. A solvable model of Landau quantization breakdown. Eur. Phys. J. B 2019, 92, 124. [CrossRef]
- 43. Wakamatsu, M.; Kitadono, Y.; Zou, L.; Zhang, P.M. The physics of helical electron beam in a uniform magnetic field as a testing ground of gauge principle. *Phys. Lett. A* **2020**, *384*, 126415. [CrossRef]
- 44. Kitadono, Y.; Wakamatsu, M.; Zou, L.; Zhang, P.M. Role of guiding centre in Landau level system and mechanical and pseudo orbital angular momenta. *Int. J. Mod. Phys. A* **2020**, *35*, 2050096. [CrossRef]
- 45. Fletcher, R.J.; Shaffer, A.; Wilson, C.C.; Patel, P.B.; Yan, Z.; Crépel, V.; Mukherjee, B.; Zwierlein, M.W. Geometric squeezing into the lowest Landau level. *Science* 2021, 372, 1318–1322. [CrossRef]
- 46. Konstantinou, G.; Moulopoulos, K. Generators of dynamical symmetries and the correct gauge transformation in the Landau level problem: Use of pseudomomentum and pseudo-angular momentum. *Eur. J. Phys.* **2016**, *37*, 065401. [CrossRef]
- 47. Li, C.-F.; Wang, Q. The quantum behavior of an electron in a uniform magnetic field. *Physica B* **1999**, 269, 22–27. [CrossRef]
- 48. Greenshields, C.R.; Stamps, R.L.; Franke-Arnold, S; Barnett, S.M. Is the angular momentum of an electron conserved in a uniform magnetic field? *Phys. Rev. Lett.* **2014**, *113*, 240404. [CrossRef]

- 49. Greenshields, C.R.; Stamps, R.L.; Franke-Arnold, S. Parallel axis theorem for free-space electron wavefunctions. *New J. Phys.* 2015, 17, 093015. [CrossRef]
- 50. Wakamatsu, M.; Kitadono, Y.; Zhang, P.-M. The issue of gauge choice in the Landau problem and the physics of canonical and mechanical orbital angular momenta. *Ann. Phys.* **2018**, *392*, 287–322. [CrossRef]
- 51. Van Enk, S.J. Angular momentum in the fractional quantum Hall effect. Am. J. Phys. 2020, 88, 286–291. [CrossRef]
- 52. Landau, L.D.; Lifshitz, E.M. The Classical Theory of Fields, 3rd ed.; Pergamon: Oxford, UK, 1971; pp. 101–103.
- 53. Jackson, J.D. Classical Electrodynamics; Wiley: New York, NY, USA, 1999.
- 54. Felderhof, B.U.; Raval, S.P. Diamagnetism of a confined electron gas. *Physica A* 1976, 82, 151–162. [CrossRef]
- 55. March, N.H.; Tosi, M.P. Thermally averaged orbital diamagnetism of a localized Wigner oscillator. *Nuovo Cim. D* **1985**, *6*, 521–526. [CrossRef]
- 56. Stewart, A.M. General gauge independence of diamagnetism plus paramagnetism. Aust. J. Phys. 2000, 53, 613–629. [CrossRef]
- 57. Friar, J.L.; Fallieros, S. Diamagnetism, gauge transformations, and sum rules. Am. J. Phys. 1981, 49, 847–849. [CrossRef]
- 58. Ishikawa, Y.; Fukuyama, H. Orbital magnetism and current distribution of two-dimensional electrons under confining potential. *J. Phys. Soc. Jpn.* **1999**, *68*, 2405–2413. [CrossRef]
- 59. Bliokh, K.Y.; Schattschneider, P.; Verbeeck, J.; Nori, F. Electron vortex beams in a magnetic field: A new twist on Landau levels and Aharonov-Bohm states. *Phys. Rev. X* 2012, *2*, 041011. [CrossRef]
- 60. Bliokh, K.Y.; Ivanov, I.P.; Guzzinati, G.; Clark, L.; van Boxem, R.; Béché, A.; Juchtmans, R.; Alonso, M.A.; Schattschneider, P.; Nori, F.; et al. Theory and applications of free-electron vortex states. *Phys. Rep.* **2017**, *690*, 1–70. [CrossRef]
- 61. Wakamatsu, M.; Kitadono, Y.; Zou, L.-P.; Zhang, P.-M. Revisiting the compatibility problem between the gauge principle and the observability of the canonical orbital angular momentum in the Landau problem. *Ann. Phys.* **2021**, 434, 168647. [CrossRef]
- 62. Dodonov, V.V. Parametric excitation and generation of nonclassical states in linear media. In *Theory of Nonclassical States of Light;* Dodonov, V.V., Man'ko, V.I., Eds.; Taylor & Francis: London, UK, 2003; pp. 153–218.
- 63. Dodonov, V.V.; Horovits, M.B. Change of energy and magnetic moment of a quantum charged particle after a fast jump of the magnetic field in solenoids of arbitrary cross sections. *Physica A* **2021**, *571*, 125843. [CrossRef]
- 64. Hacyan, S. The quantum sling and the Schrödinger cat. Found. Phys. Lett. 1996, 9, 225–233. [CrossRef]
- 65. Parker, L. Quantized fields and particle creation in expanding universes, II. Phys. Rev. D 1971, 3, 346–356. [CrossRef]
- 66. Janszky, J.; Yushin, Y.Y. Squeezing via frequency jump. *Opt. Commun.* **1986**, *59*, 151–154. [CrossRef]
- 67. Graham, R. Squeezing and frequency changes in harmonic oscillations. J. Mod. Opt. 1987, 34, 873–879. [CrossRef]
- 68. Bechler, A. Generation of squeezed states in a homogeneous magnetic field. Phys. Lett. A 1988, 130, 481-482. [CrossRef]
- 69. Ma, X.; Rhodes, W. Squeezing in harmonic oscillators with time-dependent frequencies. *Phys. Rev. A* **1989**, *39*, 1941–1947. [CrossRef]
- 70. Lo, C.F. Squeezing by tuning the oscillator frequency. J. Phys. A Math. Gen. 1990, 23, 1155–1165. [CrossRef]
- 71. Baseia, B.; De Brito, A.L.; Bagnato, V.S. Squeezing and antisqueezing for a harmonic oscillator having a sudden change of mass. *Phys. Rev. A* **1992**, *45*, 5308–5310. [CrossRef]
- 72. Janszky, J.; Adam, P. Strong squeezing by repeated frequency jumps. Phys. Rev. A 1992, 46, 6091–6092. [CrossRef]
- 73. Dodonov, V.V.; Klimov, A.B.; Nikonov, D.E. Quantum phenomena in nonstationary media. *Phys. Rev. A* **1993**, 47, 4422–4429. [CrossRef]
- 74. Olendski, O. A charged particle in a time-varying magnetic field. J. Phys. A Math. Gen. 1993, 26, 7651–7661. [CrossRef]
- 75. Kiss, T.; Janszky, J.; Adam, P. Time evolution of harmonic oscillators with time-dependent parameters: A step-function approximation. *Phys. Rev. A* **1994**, *49*, 4935–4942. [CrossRef]
- 76. Sassaroli, E.; Srivastava, Y.N.; Widom, A. Photon production by the Dynamical casimir effect. *Phys. Rev. A* **1994**, *50*, 1027–1034. [CrossRef]
- 77. Kira, M.; Tittonen, I.; Lai, W.K.; Stenholm, S. Semiclassical computations of time-dependent tunneling. *Phys. Rev. A* 1995, 51, 2826–2837. [CrossRef]
- 78. Tittonen, I.; Stenholm, S.; Jex, J. Effect of a phase step on two-level atoms in a cavity. Opt. Commun. 1996, 124, 271–276. [CrossRef]
- 79. Mendonça, J.T.; Guerreiro, A.; Martins, A.M. Quantum theory of time refraction. Phys. Rev. A 2000, 62, 033805. [CrossRef]
- 80. Minguzzi, A.; Gangardt, D.M. Exact coherent states of a harmonically confined Tonks—Girardeau gas. *Phys. Rev. Lett.* 2005, 94, 240404. [CrossRef]
- 81. Del Campo, A. Fermionization and bosonization of expanding one-dimensional anyonic fluids. *Phys. Rev. A* 2008, *78*, 045602. [CrossRef]
- 82. Hoffmann, K.H.; Salamon, P.; Rezek, Y.; Kosloff, R. Time-optimal controls for frictionless cooling in harmonic traps. *EPL Europhys. Lett.* **2011**, *96*, 60015. [CrossRef]
- Abah, O.; Roβnagel, J.; Jacob, G.; Deffner, S.; Schmidt-Kaler, F.; Singer, K.; Lutz, E. Single-ion heat engine at maximum power. *Phys. Rev. Lett.* 2012, 109, 203006. [CrossRef]
- 84. Rajabpour, M.A.; Sotiriadis, S. Quantum quench of the trap frequency in the harmonic Calogero model. *Phys. Rev. A* 2014, *89*, 033620. [CrossRef]
- 85. Dodonov, V.V.; Horovits, M.B. A quantum charged particle under sudden jumps of the magnetic field and shape of non-circular solenoids. *Quantum Rep.* 2019, *1*, 193–207. [CrossRef]

- 86. Vicari, E. Particle-number scaling of the quantum work statistics and Loschmidt echo in Fermi gases with time-dependent traps. *Phys. Rev. A* 2019, *99*, 043603. [CrossRef]
- 87. Tibaduiza, D.M.; Pires, L.; Szilard, D.; Zarro, C.A.D.; Farina, C.; Rego, A.L.C. A time-dependent harmonic oscillator with two frequency jumps: An exact algebraic solution. *Braz. J. Phys.* **2020**, *50*, 634–646. [CrossRef]
- 88. Martínez-Tibaduiza, D.; Pires, L.; Farina, C. Time-dependent quantum harmonic oscillator: A continuous route from adiabatic to sudden changes. J. Phys. B At. Mol. Opt. Phys. 2021, 54, 205401. [CrossRef]
- 89. Louisell, W.H.; Yariv, A.; Siegman, A.E. Quantum fluctuations and noise in parametric processes. I. *Phys. Rev.* **1961**, *124*, 1646–1654. [CrossRef]
- 90. Mollow, B.R.; Glauber, R.J. Quantum theory of parametric amplification. I. Phys. Rev. 1967, 160, 1076–1096. [CrossRef]
- Dodonov, V.V.; Man'ko, V.I. Evolution of multidimensional systems. Magnetic properties of ideal gases of charged particles. In *Invariants and the Evolution of Nonstationary Quantum Systems*; Proceedings of Lebedev Physics Institute; Markov, M.A., Ed.; Nova Science: Commack, NY, USA, 1989; Volume 183, pp. 263–414.
- 92. Hillery, M.; O'Connell, R.F.; Scully, M.O.; Wigner, E.P. Distribution functions in physics: Fundamentals. *Phys. Rep.* **1984**, 106, 121–167. [CrossRef]
- 93. Dodonov, V.V.; Dodonov, A.V. Magnetic-moment probability distribution of a quantum charged particle in thermodynamic equilibrium. *Phys. Rev. A* 2020, 102, 042216. [CrossRef]
- 94. Seymour, P.W.; Leipnik, R.B.; Nicholson, A.F. Charged particle motion in a time-dependent axially symmetric magnetic field. *Aust. J. Phys.* **1965**, *18*, 553–65. [CrossRef]
- 95. Lewis, H.R. Class of exact invariants for classical and quantum time-dependent harmonic oscillators. *J. Math. Phys.* **1968**, 9, 1976–1986. [CrossRef]
- 96. Eliezer, C.J.; Gray, A. A note on the time-dependent harmonic oscillator. SIAM J. Appl. Math. 1976, 30, 463–468. [CrossRef]
- 97. Bagrov, V.G.; Gitman, D.M.; Pereira, A.S. Coherent states of systems with quadratic Hamiltonians. *Braz. J. Phys.* 2015, 45, 369–375. [CrossRef]
- 98. Erdélyi, A. (Ed.) Bateman Manuscript Project: Higher Transcendental Functions; McGraw-Hill: New York, NY, USA, 1953.
- 99. Eckart, C. The penetration of a potential barrier by electrons. Phys. Rev. 1930, 35, 1303–1309. [CrossRef]
- 100. Epstein, P.S. Reflection of waves in an inhomogeneous absorbing medium. Proc. Nat. Acad. Sci. USA 1930, 16, 627–637. [CrossRef]
- 101. Prudnikov, A.P.; Brychkov, Y.A.; Marichev, O.I. *Integrals and Series. Volume 3. More Special Functions*; Gordon & Breach: New York, NY, USA, 1990; Appendix II.3.
- Gradshteyn, I.S.; Ryzhik, I.M. Table of Integrals, Series, and Products, 7th ed.; Academic: Amsterdam, The Netherlands, 2007; Sections 8.82–8.83.
- 103. Varró, S. Coherent states of an electron in a homogeneous constant magnetic field and the zero magnetic field limit. *J. Phys. A Math. Gen.* **1984**, *17*, 1631–1638. [CrossRef]
- 104. Dodonov, V.V. Magnetization dynamics of a harmonically confined quantum charged particle in time dependent magnetic fields inside a circular solenoid. *J. Phys. A Math. Theor.* **2021**, *54*, 295304. [CrossRef]
- 105. Malkin, I.A.; Man'ko, V.I.; Trifonov, D.A. Linear adiabatic invariants and coherent states. J. Math. Phys. 1973, 14, 576–582. [CrossRef]
- 106. Dodonov, V.V.; Man'ko, O.V. Quantum damped oscillator in a magnetic field. Phys. A 1985, 130, 353–366. [CrossRef]
- 107. Li, X.L.; Ford, G.W.; O'Connell, R.F. Charged oscillator in a heat bath in the presence of a magnetic field. *Phys. Rev. A* **1990**, 42, 4519–4527. [CrossRef]
- 108. Li, X.L.; O'Connell, R.F. Green's function and position correlation function for a charged oscillator in a heat bath and a magnetic field. *Phys. A* **1996**, 224, 639–668. [CrossRef]
- 109. Smirnov, A.Y. Radiation-induced reduction of a wave packet in a magnetic field. Phys. A 1998, 253, 161–177. [CrossRef]
- 110. Schuch, D.; Moshinsky, M. Coherent states and dissipation for the motion of a charged particle in a constant magnetic field. *J. Phys. A Math. Gen.* **2003**, *36*, 6571–6585. [CrossRef]
- 111. Genkin, M.; Lindroth, E. Environmental effects on the phase space dynamics and decoherence time scale of a charged particle in a Penning trap. *J. Phys. A Math. Theor.* **2009**, *42*, 385302. [CrossRef]
- 112. Bandyopadhyay, M. Dissipative cyclotron motion of a charged quantum-oscillator and third law. J. Stat. Phys. 2010, 140, 603–618. [CrossRef]
- 113. Kalandarov, S.A.; Abdurakhmanov, I.B.; Kanokov, Z.; Adamian, G.G.; Antonenko, N.V. Angular momentum of open quantum systems in external magnetic field. *Phys. Rev. A* 2019, *99*, 062109. [CrossRef]
- 114. Pachón, L.A.; Brumer, P. Quantum driven dissipative parametric oscillator in a blackbody radiation field. *J. Math. Phys.* **2014**, 55, 012103. [CrossRef]
- 115. Dodonov, V.V.; Malkin, I.A.; Man'ko, V.I. Integrals of the motion, Green functions and coherent states of dynamical systems. *Int. J. Theor. Phys* **1975**, *14*, 37–54. [CrossRef]
- 116. Dodonov, V.V. Invariant quantum states of quadratic Hamiltonians. Entropy 2021, 23, 634. [CrossRef]
- 117. Swenson, R.J. The correct relation between wavefunctions in two gauges. Am. J. Phys. 1989, 57, 381–382. [CrossRef]