



Article

Supported Bimetallic Catalysts for the Solvent-Free Hydrogenation of Levulinic Acid to γ -Valerolactone: Effect of Metal Combination (Ni-Cu, Ni-Co, Cu-Co)

Mahlet N. Gebresillase 1, 10, Reibelle Q. Raguindin 1, Hern Kim 1 and Jeong Gil Seo 2,*

- Department of Energy Science and Technology, Myongji University, 116 Myongji-ro, Cheoin-gu, Yongin-si, Gyeonggido 17058, Korea; mahletnigus@gmail.com (M.N.G.); rqraguindin@gmail.com (R.Q.R.); hernkim@mju.ac.kr (H.K.)
- Department of Chemical Engineering, Hanyang University, 222 Wangsimni-ro, Seongdong-gu, Seoul 04763, Korea
- * Correspondence: jgseo@hanyang.ac.kr; Tel.: +82-2-2220-0520
- † These authors contributed equally to this work.

Received: 26 October 2020; Accepted: 19 November 2020; Published: 21 November 2020



Abstract: γ -valerolactone (GVL) is an important value-added chemical with potential applications as a fuel additive, a precursor for valuable chemicals, and polymer synthesis. Herein, different monometallic and bimetallic catalysts supported on γ -Al₂O₃ nanofibers (Ni, Cu, Co, Ni-Cu, Ni-Co, Cu-Co) were prepared by the incipient wetness impregnation method and employed in the solvent-free hydrogenation of levulinic acid (LA) to GVL. The influence of metal loading, metal combination, and ratio on the activity and selectivity of the catalysts was investigated. XRD, SEM-EDS, TEM, H₂-TPR, XPS, NH₃-TPD, and N₂ adsorption were used to examine the structure and properties of the catalysts. In this study, GVL synthesis involves the single-step dehydration of LA to an intermediate, followed by hydrogenation of the intermediate to GVL. Ni-based catalysts were found to be highly active for the reaction. [2:1] Ni-Cu/Al₂O₃ catalyst showed 100.0% conversion of LA with >99.0% selectivity to GVL, whereas [2:1] Ni-Co/Al₂O₃ yielded 100.0% conversion of LA with 83.0% selectivity to GVL. Moreover, reaction parameters such as temperature, H₂ pressure, time, and catalyst loading were optimized to obtain the maximum GVL yield. The solvent-free hydrogenation process described in this study propels the future industrial production of GVL from LA.

Keywords: hydrogenation; alumina nanofiber; bimetallic catalysts; levulinic acid; γ -valerolactone

1. Introduction

Due to the concomitant increase of the global consumption of fossil fuels and the rapid depletion of its reserves, research attention has shifted to the investigation and development of sustainable alternatives for fossil fuels as our primary energy source [1]. Lignocellulosic biomass is considered to be one of the most promising replacements of fossil fuels since it is a highly renewable, naturally abundant, carbon-neutral energy source [2]. Levulinic acid (LA), a five-carbon molecule that can be produced from both the C5 and C6 sugars of the lignocellulose, was recognized by the US Department of Energy as one of the top 10 biomass-derived compounds that can potentially replace fossil fuels [3]. A broad spectrum of value-added chemicals can be derived from LA, including γ -Valerolactone (GVL) [4]. GVL can be synthesized from the hydrogenation of LA, and it offers a tremendous number of applications as a food ingredient, green solvent, fuel additive, and a platform chemical for the production of consumer goods [5,6]. Considering the accessibility of LA as a feedstock and the potential industrial applications of GVL, the hydrogenation of LA to GVL was found to be a promising pathway in biomass conversion reactions. As represented by Scheme 1, GVL can be synthesized from two reaction

Catalysts 2020, 10, 1354 2 of 20

pathways, containing hydrogenation and dehydration steps. Thus, a catalyst with well-balanced metal sites for hydrogenation and acidic sites for dehydration is necessary. The conversion of LA to GVL can proceed via LA's dehydration to angelica lactone (AL), followed by its hydrogenation to GVL. It can also be facilitated by the hydrogenation of the ketone functionality of LA, thereby forming 4-hydroxypentanoic acid (4-HPA), followed by intramolecular esterification/ring closure to GVL [7] Several catalytic technologies, such as the exploitation of a different nature of catalysts, solvents, and hydrogen donors, have been investigated for the transformation of LA to GVL. This reaction was also reported to proceed under a wide range of reaction conditions as mild as room temperature and at a pressure as high as 50 bar. Noble metal-based catalysts, particularly ruthenium (Ru), [7,8] platinum (Pt) [9,10], and palladium (Pd)-based [11,12] were the most explored group, owing to their high activity in carbonyl hydrogenation. However, the expensive cost and limited supply of these types of materials can bound their industrial application. For this reason, transition-metal-based catalysts have attracted the interest of researchers for the synthesis of GVL since they are of lower cost, more environmentally sustainable, and more widely available. For these types of catalysts, nickel (Ni) and copper (Cu) were the most studied metals. Previous studies have suggested that the synergistic effect of these metals enhanced catalytic activity. The hydrotalcite-derived catalyst Cu/Ni/Mg/Al, with a 0.75/0.5/1/1 molar ratio of metal cations, has achieved a complete conversion of LA toward GVL at 140 °C, 3 h, and 30 bar H₂ pressure in 1,4-dioxane. Its activity was attributed to the combined effort of Ni and Cu, wherein Cu is responsible for LA conversion and Ni improved the selectivity toward GVL formation [13]. A study by Obregon et al. also reported the use of commercial Al₂O₃-supported monometallic (Ni and Cu) and bimetallic (Ni-Cu) catalysts for this reaction. A 100.0% LA conversion with a 96.0% GVL yield was obtained at 250 °C, 65 bar H₂ pressure, and a 2 h reaction time. The catalytic performance of the Ni-Cu bimetallic catalysts was ascribed to the coexistence of the two metals and the inhibition of by-product formation and carbon deposition with the incorporation of Cu to Ni [14]. Catalysts concerning cobalt (Co) have recently been shown to exhibit activity for the hydrogenation of LA to GVL. It was suggested that the hydrogenation activity of these cobalt-based catalysts was probably due to the slight amount of surface metallic Co species formed during the reductive catalytic reaction [15]. Moreover, the strong metal-support interaction exhibited by Co and Al species has stabilized the Co particles and has prevented their leaching and sintering [16]. All the monometallic catalysts based on Ni, Cu, and Co were reported to be active in this reaction with varying LA conversions and GVL yields achieved. To the best of our knowledge, the effect of metal combinations in the solvent-free hydrogenation of LA to GVL has not been studied yet.

Scheme 1. Reaction pathway for the conversion of LA to GVL.

In this work, we prepared γ -Al₂O₃ fiber-supported bimetallic (Ni-Cu, Ni-Co, Cu-Co) catalysts by incipient wetness impregnation for the transformation of LA to GVL. It was demonstrated that the alumina support provided additional Lewis acid sites by the strong metal–support interaction resulting

Catalysts 2020, 10, 1354 3 of 20

from the reaction between metal precursor and OH group on the surface of the nanofiber. Reactions were conducted over monometallic catalysts and bimetallic catalysts with [1:1], [2:1], and [1:2] Ni/Cu, Ni/Co, and Co/Cu ratios. The conversion of LA and the selectivity to GVL in the solvent-free hydrogenation was enhanced by adjusting the metal and acid sites on the surface of the bimetallic catalysts. [2:1] Ni-Cu/Al₂O₃, [2:1] Ni-Co/Al₂O₃, and [2:1] Co-Cu/Al₂O₃ yielded >99.0%, ~83.0%, and ~65.0% GVL, respectively. The influence of reaction parameters, such as H_2 pressure, temperature, and time was also studied. Several characterization techniques, X-ray diffraction (XRD), X-ray photoelectron spectroscopy (XPS), transmission electron microscopy (TEM), ammonia temperature-programmed desorption (NH₃-TPD), and hydrogen temperature-programmed reduction (H₂-TPR), were employed to assess the relationship between the catalyst's chemical and physical properties and its activity.

2. Results and Discussion

2.1. Catalyst Characterization

N₂ adsorption-desorption isotherms and pore size distributions performed to ascertain the structure of the catalysts are presented in Figure 1. All the isotherms obtained for the catalysts display a type IV isotherm with H3 hysteresis loops. The specific surface area of catalysts was calculated by the Brunauer-Emmett-Teller (BET) method based on the adsorption data in the relative pressure range of 0.05–0.25. Pore volume was evaluated by the adsorption quantities at a relative pressure of 0.99. Mesopore size distribution was calculated from the desorption branch by the Barrett-Joyner-Halenda (BJH) method. These isotherms, together with the pore size analysis of all catalysts, suggest that they are mesoporous in nature. The higher surface area of the γ -Al₂O₃ nanofiber support (259.0 m²/g) can be attributed to the arbitrary arrangement of the nanofibers, resulting in a well-established porous structure. After the impregnation of active metals, the surface area decreased due to pore blockage, indicating that the metals were effectively deposited. The significant loss of surface area for the monometallic Ni catalyst compared to all the synthesized catalysts, coupled with the >70.0% pore volume loss, may suggest that Ni deposited within the pores of the γ -Al₂O₃ nanofiber. Monometallic Cu and Co showed a 46.0% and 52.0% pore volume loss with increased pore diameter, which may indicate the Cu deposit on the surface of the γ-Al₂O₃ nanofiber. A similar phenomenon was observed in previous studies [14]. For Ni-based catalysts, the surface area and pore volume improved with the addition of both Cu and Co, which can be a result of improved metal dispersion.

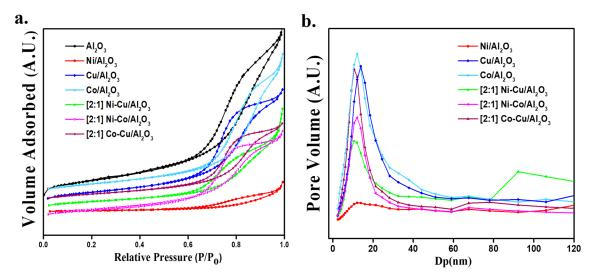


Figure 1. N₂ adsorption–desorption isotherms (**a**) and Barrett–Joyner–Halenda (BJH) pore size distribution (**b**) of the monometallic and bimetallic catalysts.

Catalysts 2020, 10, 1354 4 of 20

The textural properties of the monometallic catalysts and catalysts with [2:1] M_1/M_2 are summarized in Table 1. The textural properties of catalysts with other ratios are reviewed in Table S2. The experimental active metal contents (Ni, Co, Cu) in both monometallic and bimetallic catalysts were determined by ICP-OES, and the results are summarized in Table 1. The crystallite sizes of the catalysts were calculated using the Scherrer equation based on the peak with the highest intensity. The total metal content and the metal ratio of the catalysts were found to be comparable with the given metal contents of catalysts.

Catalysts	Ni (wt.%) ^a	Cu (wt.%) ^a	Co (wt.%) ^a	Total wt.%	M ₁ /M ₂	S _{BET} (m ² /g) ^b	Pore Volume (cm ³ /g) ^c	Pore Diameter (nm) ^c	Crystallize size (nm) ^d
Al ₂ O ₃	0.0	0.0	0.0	0.0	0.0	259.0	0.99	17.6	24.6
Ni/Al ₂ O ₃	37.3	0.0	0.0	37.3	0.0	129.6	0.29	7.4	41.7
Cu/Al ₂ O ₃	0.0	31.0	0.0	31.0	0.0	147.0	0.53	14.2	82.8
Co/Al ₂ O ₃	0.0	0.0	32.3	34.1	0.0	152.3	0.48	13.9	32.8
[2:1] Ni-Cu/Al ₂ O ₃	20.9	12.1	0.0	33.0	1.72	144.0	0.38	11.8	58.9
[2:1] Ni-Co/Al ₂ O ₃	21.4	0.0	11.3	32.7	1.89	159.4	0.45	12.0	36.3
[2:1] Co-Cu/Al ₂ O ₃	0.0	23.1	13.7	36.8	1.69	162.1	0.41	13.3	63.1

Table 1. Elemental and textural characterization of the reduced catalysts.

The XRD diagrams of the reduced catalysts are presented in Figure 2 and Figure S1. The characteristic peaks of the nickel phase were at $2\theta = 44.6$, 51.7 and 76.3 for Ni/Al₂O₃, whereas a copper phase at $2\theta = 43.5$, 50.5 and 74.5 and a cobalt phase at $2\theta = 44.3$, 51.4, and 74.3 were identified for Cu/Al₂O₃ and Co/Al₂O₃, respectively [17]. The Co/Al₂O₃ catalyst showed a smaller diffraction peak due to the superior dispersion of the Co species on the γ -Al₂O₃ nanofibers. The sharper diffraction peaks observed for Ni diffraction peaks in the monometallic Ni compared to the monometallic Cu and monometallic Co catalyst indicate that Ni particles were significantly larger because of metal aggregation. The existence of the Ni-Cu, Ni-Co, and Co-Cu mixed-species was also confirmed for the reduced bimetallic catalysts. Although the XRD patterns of the bimetallic catalysts appear similar, a closer look at the diffraction peaks of the catalysts shows a shift for the peak linked to metallic Ni to lower angle values for Ni-Co-based ($2\theta = 44.3$) and Ni-Cu-based ($2\theta = 44.2$) catalysts. This slight peak shift indicated the Co and Cu integration into the Ni crystal structure. In the case of Co-Cu/Al₂O₃, the characteristic peak of metallic Co has shifted to a lower angle, indicating the formation of a Co-Cu alloy. The intensity of nickel peaks decreased for Ni-Cu/Al₂O₃ and Ni-Co/Al₂O₃ catalysts with different metal ratios in the order [2:1] > [1:1] > [1:2], as can be seen in Figure S1, which can be attributed to the improved metal dispersion when compared to the monometallic Ni/Al₂O₃ catalyst. Thus, further characterization was performed for the monometallic catalysts and the bimetallic catalysts with a [2:1] metal ratio. Similar results can be seen from the works of Daniel et al. and Mahdi et al. [18,19].

^a Determined by inductively coupled plasma optical emission spectrometry (ICP-OES). ^b Brunauer–Emmett–Teller (BET) surface area calculated from N_2 adsorption–desorption isotherms using BET. ^c Pore volume and pore diameter calculated from N_2 adsorption–desorption isotherms using BJH. ^d Crystallite size was calculated using the Scherrer equation.

Catalysts 2020, 10, 1354 5 of 20

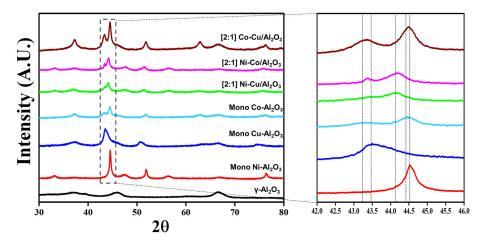


Figure 2. XRD patterns of the reduced monometallic and bimetallic catalysts.

The reducibility of the selected catalysts, together with the active metal-support interaction, was assessed by the H₂-TPR analysis, as shown in Figure 3. Ni/Al₂O₃, Cu/Al₂O₃, and Co/Al₂O₃ exhibited reduction peaks at low- and high-temperature ranges. For monometallic Ni catalyst, the two peaks are at 180 °C and 520 °C. For the monometallic Cu catalyst, the peaks are at 200 °C and 520 °C. For the monometallic Co catalyst, the peaks are at 220 °C and 520 °C. The low-temperature peaks are allocated to the reduction of metal oxide with no interaction with γ -Al₂O₃ nanofibers, whereas the high-temperature peaks are for the reduction of spinel NiAl₂O₄, CuAl₂O₄, and CoAl₂O₄. The significant high-temperature peak of the monometallic Ni catalyst may suggest NiO species were embedded further inside the γ -Al₂O₃ nanofibers, supporting the observation from the N₂ adsorption–desorption data. [2:1] Ni-Cu/Al₂O₃ and [2:1] Ni-Co/Al₂O₃ catalysts show two peaks positioned below 300 °C and 550 °C with a shoulder peak at 600 °C. In [2:1] Ni-Cu/Al₂O₃, the peak at 200–300 °C relates to the reduction of support-free NiO. The peak at 500 °C can be allocated to the reduction of crystal NiO species, whereas the high-temperature shoulder peak at a range of 550-600 °C relates to the reduction of NiAl₂O₄ from the robust metal-support interaction. The peak around 250 °C for [2:1] Ni-Co/Al₂O₃ describes the reduction of NiO with no interaction with support. The peak above 500 °C can be attributed to the reduction of CoO species and tetrahedral Ni²⁺ located on γ -Al₂O₃ with a metal-support interaction [18,20]. In the TPR profile of [2:1] Ni-Cu/Al₂O₃ and [2:1] Co-Cu/Al₂O₃ catalysts, the low-temperature reduction peak at around 150 °C is correlated with the reduction of CuO species. The presence of Cu enhances the reducibility of the NiO and CoO by behaving as an activation site for hydrogen molecules, which, in turn, enhances the reduction of NiO and CoO [17,21,22]. The decreased intensity of the shoulder peak for bimetallic catalysts at high temperature indicates better metal dispersion. The H₂-TPR results show that the intensity of the high-temperature peak associated with the spinel MAl₂O₄ decreased from [2:1] Ni-Cu/Al₂O₃ to [2:1] Ni-Co/Al₂O₃, followed by [2:1] Co-Cu/Al₂O₃, confirming that the bimetallic catalysts compared to the monometallic catalysts retained more reduced metallic sites similar to the previously reported studies [14,23].

Catalysts 2020, 10, 1354 6 of 20

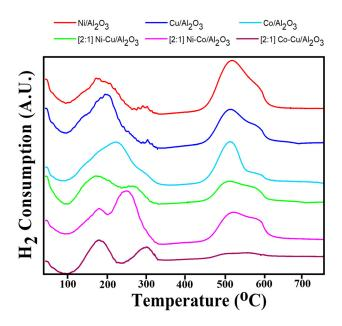


Figure 3. TPR patterns of calcined monometallic and bimetallic catalysts.

The SEM images of the selected catalysts are shown in Figure 4. The SEM images exhibited similar morphologies with the bare γ -Al $_2$ O $_3$ nanofibers. When compared with the monometallic Ni/Al $_2$ O $_3$ catalyst, the [2:1] bimetallic catalysts showed smaller particle sizes, revealing that the consistency of metal particle distribution was improved with the addition of Cu and Co for the Ni-based catalysts. The incorporation of Cu and Co could inhibit agglomeration, boosting the dispersion of the nickel species on the γ -Al $_2$ O $_3$ nanofibers. The elemental mapping of the catalyst showed well-dispersed metal particles over the Al $_2$ O $_3$ support for all the catalysts except Ni/Al $_2$ O $_3$, in good agreement with the XRD results. The mapping in the case of Ni/Al $_2$ O $_3$ shows a more pronounced Ni presence on the surface of the γ -Al $_2$ O $_3$ nanofibers, suggesting agglomeration of the Ni particles. The metal wt.% of catalysts obtained from the EDX analysis was analogous with the values acquired from the ICP-OES and the theoretical value.

The TEM images in Figure 5 show dark particles, which can be attributed to the successful impregnation of metals over the support. All the bimetallic catalysts showed excellent interaction between metals and support with good dispersion. It is possible to note that the active metal is unequally dispersed on the surface of the Ni/Al $_2$ O $_3$ catalyst, showing a formation of aggregates with altered morphology. With the addition of a second metal (Cu and Co) to the monometallic Ni catalyst, the dispersion of the active metal species was enhanced. Particularly, for Ni-Co/Al $_2$ O $_3$ catalysts, a uniform distribution of smaller metallic particles can be seen when compared to Ni-Cu/Al $_2$ O $_3$. This result is in line with the XRD data. A more prominent particle distribution can be seen for the Co-Cu/Al $_2$ O $_3$ catalyst, indicating that Ni-based catalysts are more prone to the formation of aggregates. A closer look is shown in Figure S2.

Catalysts 2020, 10, 1354 7 of 20




Figure 4. SEM images, elemental mapping and EDX patterns of the monometallic and bimetallic catalysts.

XPS analysis was conducted for the selected catalysts after reduction to investigate the effect of the addition of a second metal on the surface properties of the monometallic catalysts. The XPS results of the Ni 2p, Cu 2p, and Co 2p spectra are presented in Figure 6. Based on the deconvolution of Ni 2p spectra, the binding energies at 852.5 eV in the Ni 2p3/2 spectra of the reduced Ni/Al $_2$ O $_3$ catalyst is assigned to the metallic Ni. The XPS spectra of Ni/Al $_2$ O $_3$ also presented two peaks in the Ni 2p3/2 and Ni 2p1/2 spectra at about 855.4 eV and 873.8 eV with corresponding satellite peaks at 862.7 eV and 880 eV, respectively, which are assigned the Ni 2 + species [23]. Ni 0 binding energies in the Ni 2p3/2 spectra in the bimetallic catalysts Ni-Cu/Al $_2$ O $_3$ and Ni-Co/Al $_2$ O $_3$ are 853.3 eV and 853.7 eV, respectively.

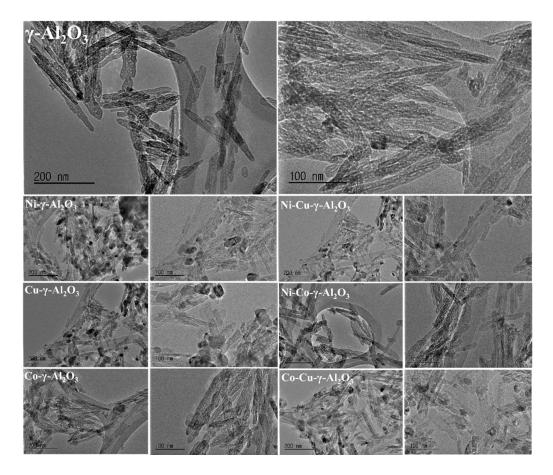


Figure 5. TEM images of monometallic and bimetallic catalysts.

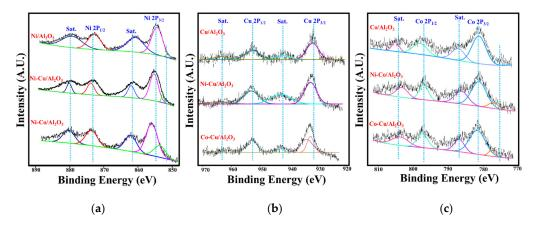


Figure 6. Deconvoluted XPS patterns (a). Ni 2p (b). Cu 2p (c). Co 2p of reduced monometallic and bimetallic catalysts.

The peaks attributed to the Ni²⁺ Ni 2p3/2 and Ni 2p1/2 spectra were also present for the bimetallic catalysts at 856.3 eV and 856.7 eV with satellite peaks for Ni-Cu/Al₂O₃ and Ni-Co/Al₂O₃, respectively. It is possible to note that all the peaks in the bimetallic catalysts shifted to higher binding energies in comparison with Ni/Al₂O₃ [22]. The results suggest that the addition of second metals improved the reducibility of nickel species and the interaction between nickel particles and γ -Al₂O₃ nanofiber support, which was also demonstrated in the H₂-TPR. The existence of Cu²⁺ species in the Cu/Al₂O₃ catalysts was confirmed by the Cu 2p spectra. The Cu 2p spectra for Cu 2p3/2 and Cu 2p1/2 gave

Catalysts 2020, 10, 1354 9 of 20

two main peaks at about 932.6 eV and 953.6 eV with lower satellite peaks at around 943.4 eV and 963.4 eV. The binding energies for the Ni-Cu/Al $_2$ O $_3$ and Co-Cu/Al $_2$ O $_3$ catalysts shifted positively, indicating that there are strong electronic interactions between Ni-Cu and Co-Cu atoms in Ni-Cu/Al $_2$ O $_3$ and Co-Cu/Al $_2$ O $_3$, respectively. From the XPS spectra of Co 2p, for reduced Co/Al $_2$ O $_3$, Ni-Co/Al $_2$ O $_3$, and Co-Cu/Al $_2$ O $_3$, the binding energies at 781.7 eV and 797.6 eV with corresponding satellite peaks in the Co 2p3/2 and Co 2p1/2 spectra are attributed to the Co $_2$ + and Co $_3$ + species. The weak peak at 777.2 eV in the Co 2p3/2 spectra of Co/Al $_2$ O $_3$ is attributed to the metallic Co shifted to 878.1 eV with increased intensity for Ni-Co/Al $_2$ O $_3$ and Co-Cu/Al $_2$ O $_3$, indicating that metal species are rich in bimetallic catalysts, as has been presented in previous studies of bimetallic catalysts [17,22,24].

NH₃-TPD was performed to ascertain the acidity of the three selected bimetallic catalysts, and the result is presented in Figure 7. The existence of weak and moderate to strong acidic sites was confirmed for all the catalysts by the presence of the three peaks between the temperatures 100 and 350 °C, 350 and 550 °C, and 550 and 900 °C. The intensity of the peaks originating from the Ni-Co/Al₂O₃ catalysts was higher compared to Ni-Cu/Al₂O₃, indicating that Ni-Co/Al₂O₃ retains the highest density of acidic sites among all the catalysts. This might be because of its higher surface area developed from the enhanced metal dispersion, which is advantageous to the accessibility of the acidic sites. Even though the surface area of Co-Cu/Al₂O₃ is higher than the other bimetallic catalysts, it exhibits the lowest acidity, especially at a higher temperature. This shows that the presence of Ni in Ni-Co/Al₂O₃ and Ni-Cu/Al₂O₃, in addition to the surface area, may significantly contribute to the densities of acidic sites by providing a more prominent metal—support interface. The work reported by Mengran et al. also demonstrated the same conclusions [14,17].

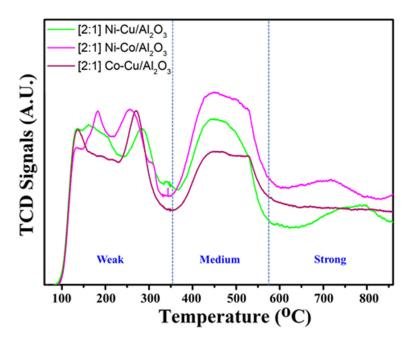


Figure 7. The NH₃-TPD patterns of the selected bimetallic catalysts.

2.2. Catalytic Activity

To determine the appropriate metal loading for the hydrogenation reaction, [2:1] Ni-Cu/Al $_2$ O $_3$ catalysts with a 10–50 wt.% total metal content were synthesized. The results summarized in Table S3 show 35 wt.% gives the maximum GVL yield; thus, 35 wt.% was fixed for all the catalysts in this study. The catalytic activity of several monometallic and bimetallic catalysts with varying metal ratios (M1/M2) were successfully synthesized and applied in the solvent-free hydrogenation of LA to GVL. The hydrogenation activity of the catalysts was studied in terms of metal combinations at

Catalysts 2020, 10, 1354 10 of 20

different ratios. The selected catalysts were further tuned by investigating the activities at different reaction parameters.

2.2.1. Effect of Metal Ratio and Combination

LA can be converted to GVL via two different pathways, as shown in Scheme 1. The pathway can be via hydrogenation of the carbonyl group in LA, resulting in the formation of the intermediate 4- 4-HPA. Consequent dehydration and esterification result in cyclization, generating GVL or dehydration of LA to AL followed by AL hydrogenation to GVL. In all pathways, the hydrogenation step takes place on the metal catalyst, whereas dehydration and cyclization occur on the acid sites. The 4-HPA pathway of GVL has been shown to kinetically take over at low temperatures [5]. However, the hydrogenation activity of transition metals is low compared to noble metals; therefore, higher temperatures are needed to start the hydrogenation of LA. At high temperatures (~220 °C), LA could be easily dehydrated to AL, suggesting that the AL pathway is responsible for GVL production in this work [25–27].

The Ni/Al $_2O_3$ catalyst showed a 100.0% conversion of LA with 75.0% selectivity to GVL. The final reaction mixture showed 25.0% selectivity to AL. The result presented in Figure 8 suggests that Ni/Al $_2O_3$ favors AL, which can be explained by the characteristics of the Ni/Al $_2O_3$ catalyst observed in the XRD, TPR, and XPS data. γ -Al $_2O_3$ has Lewis acid sites with different acid strengths. The reaction between the Ni precursor and OH group on the surface of the γ -Al $_2O_3$ nanofiber results in a strong metal–support interaction, leading to the formation of more NiAl $_2O_4$ with medium to strong Lewis acid sites, decreasing the metallic Ni sites. Because AL is produced by the acid-catalyzed dehydration of LA, and since Ni/Al $_2O_3$ has more acid sites, LA is completely converted to AL. In the conversion of AL to GVL, active metal sites proficient at dissociating the supplied hydrogen and hydrogenating the C=C of AL to obtain GVL are crucial. However, the Ni/Al $_2O_3$ catalyst does not have enough metal sites to fully convert AL to GVL, resulting only in 75.0% selectivity to GVL.

To improve product selectivity, the second metals (Co or Cu) were introduced into the Ni-based catalysts since bimetallic catalysts have a synergistic effect that enhances both metal and acid sites. Compared with monometallic Ni, bimetallic Ni-Cu catalysts exhibit much higher selectivity to GVL. The addition of Cu to the Ni/Al₂O₃ catalyst increases the reducibility of Ni, resulting in the formation of electron-rich Ni⁰ species, as confirmed by the TPD and XRD data. The amount of metal sites decreased in the order of [1:2] Ni-Cu/Al₂O₃ > [2:1] Ni-Cu/Al₂O₃ > [1:1] Ni-Cu/Al₂O₃, whereas the acid density decreased in the order of [1:1] Ni-Cu/Al₂O₃ > [2:1] Ni-Cu/Al₂O₃ > [1:2] Ni-Cu/Al₂O₃. Similarly, the selectivity to GVL increased from [1:1] Ni-Cu/Al₂O₃ < [2:1] Ni-Cu/Al₂O₃ < [1:2] Ni-Cu/Al₂O₃, proving that the presence of Cu is essential for the selective production of GVL. A decrease in the conversion of LA can be noted for the [1:2] Ni-Cu/Al₂O₃ catalyst, suggesting that not enough acid sites are present for the dehydration of LA. The surface acid sites (cationic A^{13+}) can act as electron acceptors, interacting with LA through electronegative atoms in the LA with lone-pair electrons (carbonyl group, oxygen atom). The partial charge-transfer character of the resulting -O-cation complex makes the lone-pair donor (LA) more electronegative, activating LA for intermolecular nucleophilic attack from the other carbonyl group within LA, resulting in cyclization. Hence, acidic sites on Ni-Cu/Al₂O₃ catalysts are crucial for the conversion of LA. Thus, the trade-off between metal sites and acid sites for [1:1] Ni-Cu/Al₂O₃ and [1:2] Ni-Cu/Al₂O₃ are not preferable for GVL production, making [2:1] Ni-Cu/Al₂O₃ the most effective catalyst for this specific hydrogenation reaction.

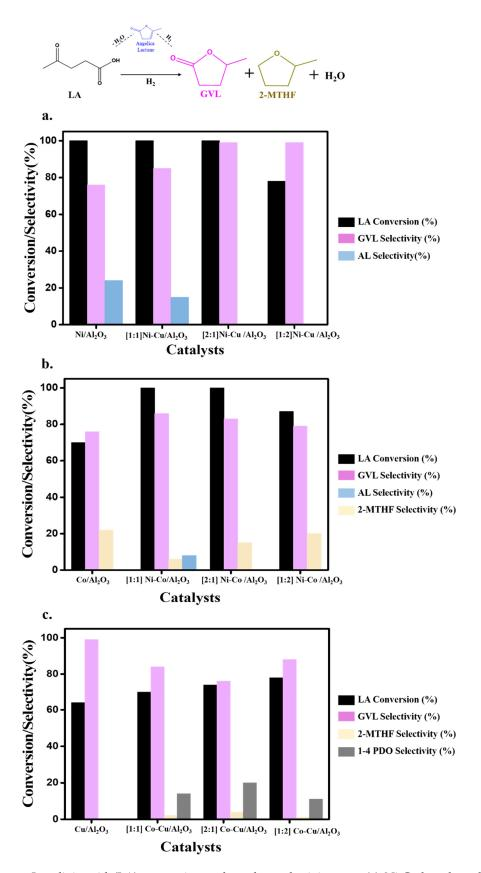


Figure 8. Levulinic acid (LA) conversion and product selectivity over (a) Ni-Cu-based catalysts, (b) Ni-Co-based catalysts, and (c) Co-Cu-based catalysts under a solvent-free condition. Reaction conditions: 20 mL LA, 1 g catalyst, $220 \,^{\circ}\text{C}$, 30 bar H_2 pressure, and $4 \,^{\circ}\text{C}$ h reaction time.

The findings signify the importance of the bimetallic Ni-Cu-based catalysts in improving GVL selectivity. The balance between the metal and acid sites suitable for GVL production can be achieved through the Ni/Cu ratio, demonstrating the role of interaction between Ni-Cu species and the support in the catalyst system [17,28].

A 71.0% conversion of LA with 76.0% and 23.0% selectivities to GVL and 2-MTHF, respectively, was achieved over Co/Al₂O₃. No significant AL yield was obtained, indicating that all the AL formed was completely converted into GVL. The significant amount of 2-MTHF in the reaction mixture indicates a higher hydrogenation activity of Co towards 2-MTHF. In the case of Ni/Al₂O₃, a ~24.0% AL selectivity was obtained. Upon the addition of the equal weight of Cu and Co, the AL selectivity was reduced to 15.0% and 8.0%, respectively. The enhanced selectivities to GVL and 2-MTHF after Cu and Co addition demonstrate the respective selectivities of the secondary metal species. The improved acidity noticed in the NH₃-TPD and the presence of both Ni and Co metal sites observed from the XPS data allow Ni-Co/Al₂O₃ to exhibit higher activity, increasing the conversion of the more stable GVL molecule to 2-MTHF. 2-MTHF is the result of intramolecular 1,4-PDO dehydration, which resulted from the hydrogenation of GVL. For the reaction over [1:2] Ni-Co/Al₂O₃, a substantial decrease in the LA conversion was detected, confirming once more that Ni is responsible for the conversion of LA. The hydrogenation activity of the [2:1] Ni-Co/Al₂O₃ catalysts was sufficient to facilitate the GVL ring-opening to 1,4-PDO. This was then followed by 1,4-PDO dehydration to 2-MTHF, which was possible due to the heightened acidic function of the [2:1] Ni-Co/Al₂O₃ catalyst [25]. A small amount of 2-butanol and 2-pentanol were also detected in the final reaction mixture. These findings emphasize that water, generated in situ from the hydrogenation of LA, may hinder the formation of 2-MTHF. GVL was hydrogenated to 1,4-PDO over the [2:1] Ni-Co/Al₂O₃ catalyst, whereas the presence of water slightly affected the dehydration of 1,4-PDO to 2-MTHF. Despite the formation of 2-butanol and 2-pentanol, the [2:1] Ni-Co/Al₂O₃ catalyst shows promising results for the one-pot solvent-free production of 2-MTHF from LA [29].

The reaction result from the monometallic Cu catalyst showed >99.0% selectivity to GVL with 64.0% LA conversion, supporting the conclusion made from the bimetallic Ni-Cu catalyst regarding the potential of Cu in enhancing GVL selectivity. As can be seen in the deconvoluted XPS and NH₃-TPD profiles, Co-Cu/Al₂O₃ catalysts possess a higher number of metal sites and fewer acid sites. The presence of unreacted LA in the final reaction mixture indicates that the first step of the reaction (acid-catalyzed dehydration of LA to AL) was slow. This result confirms the presence of Ni is critical for the conversion of LA, whereas the secondary metals are responsible for the product selectivity. No residual AL was present in the reaction mixture, implying that the hydrogenation of AL to GVL was a fast reaction due to the plentiful metal sites. On all the reactions over Co-Cu-based catalysts, there is a formation of 1,4-PDO from the hydrogenation of GVL on the metal sites, whereas only a trace amount of 2-MTHF was obtained. This phenomenon again signifies that Co-Cu-based catalysts have enough metal sites left to hydrogenate GVL to 1,4-PDO due to the higher number of metal sites, whereas not enough acid sites were left to convert 1,4-PDO to 2-MTHF. The monometallic Cu/Al₂O₃ showed a lower conversion of LA with high selectivity to GVL. Upon the addition of Co, the conversion of LA slightly increased, whereas there was a significant decrease in the selectivity to GVL due to the formation of 1,4-PDO. The change in the selectivity towards the hydrogenation products suggests that the addition of Co increased the number of active metal sites on the catalyst surface, facilitating the hydrogenation of GVL to 1,4-PDO. The absence of 1,4-PDO to 2-MTHF suggested that there are no active acid sites left for the dehydration reaction [30]. Thus, Co-Cu-based catalysts are not well suited for the hydrogenation of LA to GVL production but showed the potential to produce 1,4-PDO.

2.2.2. Effect of Reaction Temperature

Evidently, in the hydrogenation over [2:1] Ni-Cu/Al $_2$ O $_3$, the LA conversion increased substantially with the elevated reaction temperature up to 220 °C, whereas the GVL selectivity remained >99.0%, as shown in Figure 9. Above 220 °C, a decrease in GVL selectivity is observed, with an increased

selectivity to AL and an exceedingly small increase in the 1,4-PDO and 2-MTHF selectivity, confirming that GVL can be hydrogenated and dehydrogenated over [2:1] Ni-Cu/Al₂O₃.

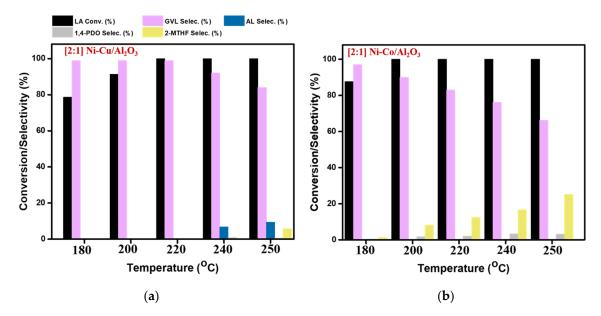


Figure 9. Reaction results for the effect of reaction temperature over (a) [2:1] Ni-Cu/Al₂O₃ and (b) [2:1] Ni-Co/Al₂O₃ on the hydrogenation of LA. Reaction conditions: 20 mL LA, 1 g catalyst, 30 bar H_2 pressure and 6 h reaction time.

The conversion of LA to 2-MTHF is more difficult owing to the chemical stability of GVL. Thus, it requires a high reaction temperature and pressure with active metal and acid sites on a catalyst. The increased selectivity towards AL compared to 1,4-PDO suggests that the catalyst [2:1] Ni-Cu/Al $_2$ O $_3$ does not have enough active sites to catalyze the further conversion of GVL, making it ideal for the production of GVL [31]. The dehydrogenation of GVL back to AL is an unwanted reaction in the production of GVL and for the catalyst stability considering that AL is a typical coke precursor. A reaction temperature of 220 °C is the most appropriate for the hydrogenation of LA to GVL [17]. Up to 90.0%, GVL yield was obtained over [2:1] Ni-Co/Al $_2$ O $_3$ at a lower temperature of 200 °C, indicating that the Ni-Co maintains catalyst improved metal and acid sites. Unlike the [2:1] Ni-Cu/Al $_2$ O $_3$ catalyst, [2:1] Ni-Co/Al $_2$ O $_3$ shows a significant increase in the selectivity to 2-MTHF with the increase in temperature again confirming the characterization results. Therefore, catalysts with balanced metal sites and acid sites are required to achieve the maximum LA conversion, with high selectivity to the desired product.

2.2.3. Effect of Reaction Pressure

The impact of hydrogen pressure on the catalytic activity of [2:1] Ni-Cu/Al₂O₃ and [2:1] Ni-Co/Al₂O₃ was assessed, and the results are depicted in Figure 10. The H₂ pressure showed a strong effect on the conversion of LA when the H₂ pressure increased from 0 to 30 bar for [2:1] Ni-Cu/Al₂O₃ and 0 to 20 bar for [2:1] Ni-Co/Al₂O₃. Increasing the pressure above the optimum demonstrated no change in the conversion of LA, whereas the effect was prominent for the selectivity of GVL. At 30 bar, 100.0% conversion of LA and >99.0% selectivity to GVL was obtained over [2:1] Ni-Cu/Al₂O₃. Increasing the pressure to 40 bar resulted in a 10.0% decrease in GVL selectivity. The findings from the reaction over [2:1] Ni-Co/Al₂O₃ imply that at lower pressure, the solubility of H₂ is low, and increasing the pressure above 20 bar leads to enhanced conversion of LA. Further increasing the pressure provides a suitable reaction condition to disrupt the stable C=O group in GVL, leading to further ring-opening to 1,4-PDO and the subsequent cyclization to 2-MTHF. Here, again, [2:1] Ni-Cu/Al₂O₃-based catalysts were the most selective for the LA conversion to GVL.

Catalysts 2020, 10, 1354 14 of 20

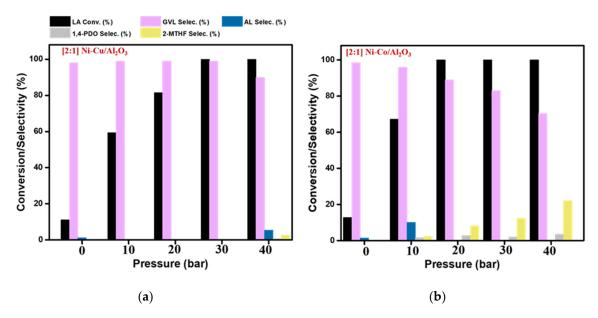


Figure 10. The reaction results for the effect of reaction pressure over (a) [2:1] Ni-Cu/Al₂O₃ and (b) [2:1] Ni-Co/Al₂O₃ on the hydrogenation of LA. Reaction conditions: 20mL LA, 1 g catalyst, 220 °C, and 6 h reaction time.

2.2.4. Effect of Reaction Time

The effect of reaction time on the conversion of LA and selectivity to GVL was analyzed for the reactions conducted over [2:1] Ni-Cu/Al₂O₃ and [2:1] Ni-Co/Al₂O₃ to confirm the suggested reaction pathway with intermediates produced at initial reaction time and progressively, as specified in Figure 11. Over [2:1] Ni-Cu/Al₂O₃, the conversion of LA increased rapidly, from 56.0% (2 h) to 100% (6 h). The conversion of LA remained constant with the increase in the reaction time to 10 h while the selectivity to GVL decreased. AL concentrations became significant at reaction times greater than 6 h after total LA conversion was attained. Thus, the identified AL is most likely produced from the synthesized GVL or by AL desorption from the [2:1] Ni-Cu/Al₂O₃ surface. Given the results for both temperature and pressure studies, the initial option is deemed to be the reason. Only trace amounts of 2-MTHF were detected in the reaction mixture, showing that [2:1] Ni-Cu/Al₂O₃ system is insufficient for its production. Over [2:1] Ni-Co/Al₂O₃, the conversion of LA increased rapidly from 65.2% (2 h) to 100% (6 h). Moreover, the selectivity to 2-MTHF increased at the expense of the selectivity to GVL with increased reaction time. A trace amount of 2-butanol and 2-pentanol was detected at about 8 h and above. This can be attributed to the effect of water released with the synthesized GVL affecting the acid sites on the [2:1] Ni-Co/Al2O3 surface required for the cyclization of 1,4-PDO. The effective formation of 2-MTHF despite the low pressure indicates that [2:1] Ni-Co/Al2O3 is a favorable catalyst for the one-pot solvent-free production of 2-MTHF from LA.

2.2.5. Effect of Catalyst Loading

The conversion of LA increased with the available active site up to 1.0 g [2:1] Ni-Cu/Al₂O₃, whereas increasing the loading beyond 1.0 g exhibited no change in LA conversion (Figure 12). A total of 0.8 g catalyst loading was found to be important for the selective production of GVL over [2:1] Ni-Co/Al₂O₃ insight of its high activity. Further increasing the catalyst loading gave ~15.7% 2-MTHF. With >99.0% GVL yield, [2:1] Ni-Cu/Al₂O₃ is once again proving to be the best catalyst for GVL production.

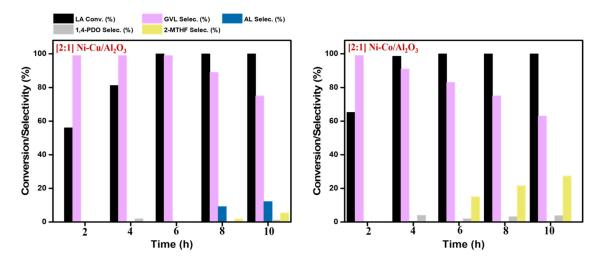


Figure 11. Reaction results for the effect of reaction time on the hydrogenation of LA. Reaction conditions: 20 mL LA, 1 g catalyst, 220 °C, 30 bar H₂ pressure.

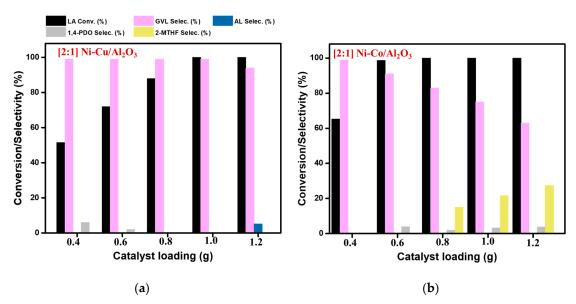


Figure 12. Reaction results for the effect of catalyst loading over (a) [2:1] Ni-Cu/Al₂O₃ and (b) [2:1] Ni-Co/Al₂O₃ on the hydrogenation of LA. Reaction conditions: 20 mL LA, 220 $^{\circ}$ C, 30 bar H₂ pressure and 6 h reaction time.

2.2.6. Metal Leaching

Metal leaching was examined by measuring Ni, Cu, and Co concentrations in the reaction mixture after the reaction was completed and the result is summarized in Table S4. In general, no significant metals were found in the reaction mixture, implying negligible leaching. Ni was the least leached metal. The % Co leached was low compared to % Cu leached [32]. The strong interaction between Co and Al species was shown to stabilize the Co particles against leaching and sintering [33]. Results suggest that low metal leaching can be achieved if the LA conversion is 100% and no AL is present in the reaction mixture. The recyclability of [2:1] Ni-Cu/Al₂O₃ was assessed through three consecutive cycles, indicating the high stability of the catalyst (Figure S3).

2.3. Comparison with Previous Literature

A comparison of the catalysts in this study and other previously reported catalytic systems for the solvent-free hydrogenation of LA to GVL is presented in Table 2. Most of the existing literature reported

Catalysts 2020, 10, 1354 16 of 20

the high activity of Ru-based catalysts for carbonyl hydrogenation. Ru-based homogeneous catalysts also exhibited excellent catalytic performance for this reaction. However, these types of catalysts suffer from serious drawbacks concerning their homogeneity, high cost, and limited reserves. To solve these problems, transition-metal-based catalysts were developed. Nonetheless, their disadvantages involved metal leaching and catalyst recyclability, hence hindering their industrial application for GVL production.

Solvent-Free Hydrogenation of LA to GVL											
Catalysts	Temp. (°C)	H ₂ Pressure (bar)	Time (h)	LA Conv. (%)	GVL Yield (%)	Ref.					
Commercial Ru/C	190	12	0.75	100	100	[29]					
Shvo catalyst (Ru-based)	100	50	5	100	99.5	[34]					
Ru/FLG	37	40	58	100	93.5	[35]					
Pyrazolylphosphite and											
Pyrazolylphosphinite Ru	110	15	12	100	100	[36]					
(II) complexes											
Co/SiO ₂	200	30	10 (20)	100	80 (98)	[25]					
Ni/Al ₂ O ₃	200	50	4	92	92	[37]					
[2:1] Ni-Co/Al ₂ O ₃	220	30	6	100	83	This worl					
[2:1] Ni-Cu/Al ₂ O ₃	220	30	6	100	>99	This worl					

Table 2. Comparison table with the existing catalytic systems.

3. Experimental

3.1. Materials

Levulinic acid (LA) was purchased from Acros Organics, Fair Lawn, NI, USA. For the support and catalyst synthesis, aluminum isopropoxide ($C_9H_{21}AlO_3$) and the metal nitrates Ni (NO_3)₂·6H₂O, Cu (NO_3)·3H₂O, and Co (NO_3)₂·6H₂O were procured from Sigma Aldrich St. Louis, MO, USA. The purchased chemicals were used without further purifications.

3.2. Methods

3.2.1. Catalyst Synthesis

Preparation of γ -Al₂O₃ Nanofibers

 γ -Al₂O₃ nanofibers were synthesized according to a formerly reported procedure [38,39] with some modifications. In a typical synthesis of γ -Al₂O₃ nanofibers 50 g aluminum, isopropoxide was dissolved in 300 mL isopropyl alcohol at 80 °C for 2 h. A 40 mL volume of 0.28 M acetic acid was added dropwise, and the solution refluxed for 4 h under stirring. The following solution was then moved to a Teflon-lined stainless-steel reactor and heated in an oven at 120 °C for 24 h. The solid obtained after filtration was washed multiple times with deionized water and ethanol and dried at 110 °C overnight. Subsequent calcination at 600 °C for 5 h in air with a ramping rate of 2 °C/min resulted in γ -Al₂O₃ nanofibers.

Catalyst Preparation

The catalysts were synthesized by the incipient impregnation method. In a typical preparation of 35 wt.% Ni-Cu/Al₂O₃ catalyst, an aqueous solution containing the calculated amounts of the required metal precursors (Ni (NO₃)₂·6H₂O and Cu (NO₃) 3H₂O) with the desired ratio of metals was firstly impregnated on the as-synthesized γ -Al₂O₃ fibers. This mixture was vigorously stirred for 12 h and subsequently dried at 110 °C overnight. The resulting powder was calcined in static air at 500 °C for 4 h. For the H₂ reduction, the catalyst was subjected to a 10% H₂/Ar gas flow at 500 °C for 2 h at a ramping rate of 10 °C/min in a tube furnace. The Ni-Co and Cu-Co-based catalysts were also prepared with this procedure but with the use of their corresponding metal nitrates.

Catalysts 2020, 10, 1354 17 of 20

3.2.2. Catalyst Characterization

To evaluate the textural properties (surface area, pore volume, and pore size) of the catalysts, the nitrogen physical adsorption-desorption method was performed using the BELSORP-miniII instrument (Bel Japan Inc., Osaka, Japan). Before the analysis, the catalysts were degassed in a vacuum at 110 °C for 4 h. To study the crystallinity, X-ray diffraction (XRD) measurements, in the 2θ range of 20° to 80°, were performed using a Rigaku D-Max2500-PC diffractometer (Rigaku International Corporation, Tokyo, Japan). To investigate the morphology, transmission electron microscopy (TEM) was conducted in a JEOL JEM-3011HR microscope (JEOL GmbH, Freising, Germany). The samples were prepared by sonicating a small amount of the catalysts in ethanol and depositing it onto a JEM-3011HR microscope. To examine the elemental composition, X-ray photoelectron spectroscopy (XPS) was performed using XPS Thermo, Esc lab 250 xi (Thermo Fisher Scientific, Waltham, MA, USA). To investigate the reducibility and acidity of the catalysts, hydrogen temperature-programmed reduction (H₂-TPR) and ammonia temperature-programmed desorption (NH₃-TPD) were performed, respectively. For the pretreatment of the catalysts for both H₂-TPR and NH₃-TPD, the samples were subjected to 50 mL/min helium flow at 100 °C for 2 h. The H₂-TPR profiles of the calcined samples were recorded in the range of 100-800 °C at a heating rate of 10 °C/min under a 10%H₂/Ar gas flow. The consumption of hydrogen was monitored using a thermal conductivity detector (TCD). For NH₃-TPD, the reduced samples were subjected to a 50 mL/min flow of 5% NH₃/He to adsorb the ammonia. For the desorption of the ammonia, the furnace temperature was increased from 100 to 800 °C at a heating rate of 5 °C/min under a helium flow of 30 mL/min. The elemental contents of the catalysts and metal leaching were determined by inductively coupled plasma optical emission spectroscopy (ICP-OES) iCAP 7400DUO (Thermo Fisher Scientific, Waltham, MA, USA). The catalysts (20 mg) were digested in aquaria (HNO₃: HCl; 1:3) for 2 h and diluted to 25 mL by distilled water.

3.2.3. Activity Tests

Hydrogenation of Levulinic Acid

The solvent-free hydrogenation of LA to GVL was conducted in a 100 mL stainless steel (SUS 316 L) high-pressure batch reactor. In a representative reaction run, 20 mL of LA and 1 g of catalyst were loaded into the reactor. The reactor was then sealed and initially purged three times with argon gas to eliminate traces of O_2 and air before pressurizing it with H_2 gas to the desired reaction pressure. After reaching the desired pressure, the reactor was heated up to the set temperature. The start of the reaction was the time when the target temperature was attained. After the reaction, the reactor was cooled to room temperature, and the catalyst was separated from the reaction mixture through filtration.

Product Qualification and Quantification

For the quantification of the products, the purified product was analyzed in Waters High-Performance Liquid Chromatography (Milford, MA, USA) equipped with an Agilent Hi-Plex C-6 column (7.7 mm \times 300 mm \times 8 μ m) and a refractive index detector (Santa Clara, CA, USA). A 5 μ m H₂SO₄ solution was used as the mobile phase. The conversion of *LA* and selectivity towards *GVL* were calculated using the following equations:

$$LA\ conversion\ (\%) = \frac{LA\ in\ feed-LA\ in\ effluent}{LA\ in\ feed} \times 100\%$$

$$GVL\ selectivity\ (\%) = \frac{GVL\ in\ effluent}{LA\ in\ feed-LA\ in\ effluent} \times 100\%$$

4. Conclusions

Monometallic Ni, Cu, Co, and bimetallic Ni-Cu, Ni-Co, and Co-Cu catalysts supported on γ -Al₂O₃ nanofibers were synthesized by the incipient impregnation method and applied for the solvent-free

hydrogenation of LA to GVL. The γ -Al₂O₃ nanofiber support was found to be important as the reaction between metal precursor and OH group on the surface of the γ-Al₂O₃ nanofiber results in a strong metal-support interaction, providing additional Lewis acid sites, as confirmed by the NH₃-TPD. Of the examined metals, Ni was the most active metal for LA conversion, but its selectivity to GVL was found to be deficient. Co has lower conversion with the lowest selectivity to GVL, whereas Cu has the lowest conversion with the highest selectivity to GVL. These results suggest that the monometallic catalysts need improvement to achieve both high conversion and selectivity. The bimetallic catalysts showed improved activity and selectivity. The high activity of the bimetallic catalysts can be attributed to the cooperative effect between M₁-M₂ species yielding both metal and acid sites responsible for the conversion of LA to AL and the conversion of AL to GVL, respectively. It was shown that a suitable Ni/Cu, Ni/Co, and Co/Cu ratio was valuable to improve the conversion of LA and the selectivity to GVL in the solvent-free hydrogenation by enhancing the balance between metal and acid sites on the surface of the bimetallic catalysts. In all metal combinations, a 2:1 M₁/M₂ ratio was found to be ideal. Values of >99.0%, ~83.0%, and ~65.0% GVL yield were obtained over [2:1] Ni-Cu/Al₂O₃, [2:1] Ni-Co/Al₂O₃, and [2:1] Co-Cu/Al₂O₃, respectively. [2:1] Ni-Co/Al₂O₃, and [2:1] Co-Cu/Al₂O₃ showed promising selectivities to 2-MTHF and 1,4-PDO, correspondingly. These findings provide a new perspective in the solvent-free hydrogenation of LA, with new possibilities for applications in the solvent-free production of 1,4-PDO and 2-MTHF.

Supplementary Materials: The following are available online at http://www.mdpi.com/2073-4344/10/11/1354/s1, Figure S1: The XRD diffraction diagrams of the bimetallic catalysts at a different metal ratio, Figure S2: TEM images of selected catalysts at 500 nm and 50 nm, Figure S3: The recyclability test over [2:1] Ni-Cu/Al2O3. Reaction conditions: 20 mL LA, 1g catalyst, 220 °C, 30 bar H2 pressure and 6 h reaction time. Table S1: List of the synthesized catalysts, Table S2: The textural properties of the bimetallic catalysts at a different metal ratio, and Table S3: Metal leaching analysis

Author Contributions: M.N.G.: Conceptualization, methodology, investigation, data curation, writing—original draft preparation. R.Q.R.: conceptualization, investigation, writing—original draft preparation. H.K.: supervision, validation. J.G.S.: visualization, supervision, writing—reviewing and editing, validation. All authors have read and agreed to the published version of the manuscript.

Funding: This work was supported by the Energy Efficiency and Resources Program (No. 20183030092080) of the Korea Institute of Energy Technology Evaluation and Planning (KETEP) grant funded by the Korea government Ministry of Trade, Industry and Energy. This work was supported by the National Research Foundation of Korea (NRF) grant funded by the Korea government (MSIT) (No. 2020R1A5A1019131).

Conflicts of Interest: The authors declare no conflict of interest.

References

- 1. Alonso, D.M.; Bond, J.Q.; Dumesic, J.A. Catalytic conversion of biomass to biofuels. *Green Chem.* **2010**, 12, 1493–1513. [CrossRef]
- 2. Isikgor, F.H.; Becer, C.R. Lignocellulosic biomass: A sustainable platform for the production of bio-based chemicals and polymers. *Polym Chem.* **2015**, *6*, 4497–4559. [CrossRef]
- 3. Bozell, J.; Petersen, G.R. Technology development for the production of biobased products from biorefinery carbohydrates—the US Department of Energy's "top 10" revisited. *Green Chem.* **2010**, *12*, 539–555. [CrossRef]
- 4. Pileidis, F.D.; Titirici, M. Levulinic Acid Biorefineries: New Challenges for Efficient Utilization of Biomass. *ChemSusChem* **2016**, *9*, 562–582. [CrossRef] [PubMed]
- 5. Dutta, S.; Yu, I.K.M.; Tsang, D.C.W.; Ng, Y.H.; Ok, Y.S.; Sherwood, J.; Clark, J.H. Green synthesis of gamma-valerolactone (GVL) through hydrogenation of biomass-derived levulinic acid using non-noble metal catalysts: A critical review. *Chem. Eng. J.* 2019, 372, 992–1006. [CrossRef]
- 6. Horvath, I.T.; Mehdi, H.; Fabos, V.; Boda, L.; Mika, L.T. γ-Valerolactone a sustainable liquid for energy and carbon-based chemicals. *Green Chem.* **2008**, *10*, 238–242. [CrossRef]
- 7. Abdelrahman, O.A.; Heyden, A.; Bond, J.Q. Analysis of kinetics and reaction pathways in the aqueous-phase hydrogenation of levulinic acid to form γ -Valerolactone over Ru/C. *ACS Catal.* **2014**, 4, 1171–1181. [CrossRef]
- 8. Yan, Z.; Lin, L.; Liu, S. Synthesis of γ-Valerolactone by Hydrogenation of Biomass-derived Levulinic Acid over Ru/C Catalyst. *Energy Fuels* **2009**, 23, 3853–3858. [CrossRef]

9. Upare, P.P.; Lee, J.M.; Hwang, D.W.; Halligudi, S.B.; Hwang, Y.K.; Chang, J.S. Selective hydrogenation of levulinic acid to γ-valerolactone over carbon-supported noble metal catalysts. *J. Ind. Eng. Chem.* **2011**, *17*, 287–292. [CrossRef]

- 10. Putro, J.N.; Kurniawan, A.; Soetaredjo, F.E.; Lin, S.S.; Ju, Y.; Ismadji, S. Production of gamma-valerolactone from and acid-activated bentonite as a co-catalyst. *RSC Adv.* **2015**, *5*, 41285–41299. [CrossRef]
- 11. Yan, K.; Lafleur, T.; Jarvis, C.; Wu, G. Clean and selective production of γ-valerolactone from biomass-derived levulinic acid catalyzed by recyclable Pd nanoparticle catalyst. *J. Clean. Prod.* **2014**, 72, 230–232. [CrossRef]
- 12. Amarasekara, A.S.; Hasan, M.A. Pd/C catalyzed conversion of levulinic acid to γ-valerolactone using alcohol as a hydrogen donor under microwave conditions. *CATCOM* **2015**, *60*, 5–7. [CrossRef]
- 13. Gupta, S.S.R.; Kantam, M.L. Selective hydrogenation of levulinic acid into γ-valerolactone over Cu/Ni hydrotalcite-derived catalyst. *Catal. Today* **2018**, *309*, 189–194. [CrossRef]
- 14. Obregón, I.; Corro, E.; Izquierdo, U.; Requies, J.; Arias, P.L. Levulinic acid hydrogenolysis on Al₂O₃-based Ni-Cu bimetallic catalysts. *Chin. J. Catal.* **2014**, *35*, 656–662. [CrossRef]
- 15. Sun, D.; Ohkubo, A.; Asami, K.; Katori, T.; Yamada, Y.; Sato, S. Vapor-phase hydrogenation of levulinic acid and methyl levulinate to γ-valerolactone over non-noble metal-based catalysts. *Mol. Catal.* **2017**, 437, 105–113. [CrossRef]
- 16. Long, X.; Sun, P.; Li, Z.; Lang, R.; Xia, C.; Li, F. Magnetic Co/Al ₂ O ₃ catalyst derived from hydrotalcite for hydrogenation of levulinic acid to *γ*-valerolactone. *Chin. J. Catal.* **2015**, *36*, 1512–1518. [CrossRef]
- 17. Liu, M.; Li, S.; Fan, G.; Yang, L.; Li, F. Hierarchical Flower-like Bimetallic NiCu catalysts for Catalytic Transfer Hydrogenation of Ethyl Levulinate into γ-Valerolactone. *Ind Eng. Chem Res.* **2019**, *58*, 10317–10327. [CrossRef]
- 18. Torres, D.; Pinilla, J.L.; Suelves, I. Co-, Cu-and Fe-doped Ni/Al₂O₃ catalysts for the catalytic decomposition of methane into hydrogen and carbon nanofibers. *Catalysts* **2018**, *8*, 300. [CrossRef]
- 19. Sharifi, M.; Haghighi, M.; Rahmani, F.; Rahemi, N. Reforming of Biogas over Co- and Cu-Promoted Ni/Al₂O₃-ZrO₂ Nanocatalyst Synthesized via Sequential Impregnation Method. *J. Renew. Energy Environ.* **2014**, *1*, 53–63.
- 20. Xue, H.; Xu, J.; Gong, X.; Hu, R. Performance of a Ni-Cu-Co/Al₂O₃ Catalyst on in-situ Hydrodeoxygenation of Bio-derived Phenol. *Catalysts* **2019**, *9*, 952. [CrossRef]
- 21. Shejale, A.D.; Yadav, G.D. Ni-Cu and Ni-Co Supported on La-Mg Based Metal Oxides Prepared by Coprecipitation and Impregnation for Superior Hydrogen Production via Steam Reforming of Glycerol. *Ind. Eng. Chem. Res.* 2018, 57, 4785–4797. [CrossRef]
- 22. Wang, Y.; Chen, M.; Yang, Z.; Liang, T.; Liu, S.; Zhou, Z.; Li, X. Bimetallic Ni-M (M = Co, Cu, and Zn) supported on attapulgite as catalysts for hydrogen production from glycerol steam reforming. *Appl. Catal. A Gen.* **2018**, 550, 214–227. [CrossRef]
- 23. You, X.; Wang, X.; Ma, Y.; Liu, J.; Liu, W.; Xu, X.; Peng, H.; Li, C.; Zhou, W.; Yuan, P.; et al. Ni-Co/Al₂O₃ Bimetallic Catalysts for CH₄ Steam Reforming: Elucidating the Role of Co for Improving Coke Resistance. *ChemCatChem* **2014**, *6*, 3377–3386. [CrossRef]
- 24. Srivastava, S.; Jadeja, G.C.; Parikh, J. A versatile bi-metallic copper-cobalt catalyst for liquid-phase hydrogenation of furfural to 2-methylfuran. *RSC Adv.* **2016**, *6*, 1649. [CrossRef]
- 25. Novodárszki, G.; Solt, H.E.; Valyon, J.; Lónyi, F.; Hancsók, J.; Deka, D.; Tuba, R.; Mihalyi, M.R. Selective hydroconversion of levulinic acid to γ-valerolactone or 2-methyltetrahydrofuran over silica-supported cobalt catalysts. *Catal. Sci. Technol.* **2019**, *9*, 2291–2304.
- 26. Xue, Z.; Liu, Q.; Wang, J.; Mu, T. Valorization of levulinic acid over non-noble metal catalysts: Challenges and opportunities. *Green Chem.* **2018**, 20, 4391–4408. [CrossRef]
- 27. Yu, Z.; Meng, F.; Wang, Y.; Sun, Z.; Liu, Y.; Shi, C.; Wang, W.; Wang, A. Catalytic Transfer Hydrogenation of Levulinic Acid to γ-Valerolactone over Ni₃P-CePO₄Catalysts. *Ind. Eng. Chem. Res.* **2020**, *59*, 7416–7425. [CrossRef]
- 28. Sun, D.; Takahashi, Y.; Yamada, Y.; Sato, S. Efficient formation of angelica lactones in a vapor-phase conversion of levulinic acid. *Appl. Catal. A Gen.* **2016**, *526*, 62–69. [CrossRef]
- 29. Al-Shaal, M.G.; Dzierbinski, A.; Palkovits, R. Solvent-free γ-valerolactone hydrogenation to 2-methyltetrahydrofuran catalyzed by Ru/C: A reaction network analysis. *Green Chem.* **2014**, *16*, 1358–1364. [CrossRef]

Catalysts 2020, 10, 1354 20 of 20

30. Wu, J.; Gao, G.; Sun, P.; Long, X.; Li, F. Synergetic Catalysis of Bimetallic CuCo Nanocomposites for Selective Hydrogenation of Bio derived Esters. *ACS Catal.* **2017**, *7*, 7890–7901. [CrossRef]

- 31. Obregon, I.; Gandarias, I.; Mileti, N.; Ocio, A.; Arias, P.L. One-Pot 2-Methyltetrahydrofuran Production from Levulinic Acid in Green Solvents Using Ni-Cu/Al₂O₃ Catalysts. *ChemSusChem* **2015**, *8*, 3483–3488. [CrossRef] [PubMed]
- 32. Zhang, L.; Mao, J.; Li, S.; Yin, J.; Sun, X.; Guo, X.; Song, C.; Zhou, J. Hydrogenation of levulinic acid into gamma-valerolactone over in situ reduced CuAg bimetallic catalyst: Strategy and mechanism of preventing Cu leaching. *Appl. Catal. B Environ.* **2018**, 232, 1–10. [CrossRef]
- 33. Srivastava, S.; Jadeja, G.C.; Parikh, J. Copper-cobalt catalyzed liquid phase hydrogenation of furfural to 2-methylfuran: An optimization, kinetics, and reaction mechanism study. *Chem. Eng. Res. Des.* **2018**, 132, 313–324. [CrossRef]
- 34. Van Slagmaat, C.A.M.R.; Delgove, M.A.F.; Stouten, J.; Morick, L.; Van Der Meer, Y.; Bernaerts, K.V.; De Wildeman, S.M.A. Solvent-free hydrogenation of levulinic acid to γ-valerolactone using a Shvo catalyst precursor: Optimization, thermodynamic insights, and life cycle assessment. *Green Chem.* **2020**, *22*, 2443–2458. [CrossRef]
- 35. Xiao, C.; Goh, T.W.; Qi, Z.; Goes, S.; Brashler, K.; Perez, C.; Huang, W. Conversion of Levulinic Acid to γ-Valerolactone over Few-Layer Graphene-Supported Ruthenium Catalysts. *ACS Catal.* **2016**, *6*, 593–599. [CrossRef]
- 36. Amenuvor, G.; Makhubela, B.C.E.; Darkwa, J. Efficient solvent-free hydrogenation of levulinic acid to γ-valerolactone by pyrazolylphosphite and pyrazolylphosphinite ruthenium (II) complexes. *ACS Sustain. Chem. Eng.* **2016**, *4*, 6010–6018. [CrossRef]
- 37. Hengst, K.; Schubert, M.; Carvalho, H.W.P.; Lu, C.; Kleist, W.; Grunwaldt, J.D. Synthesis of γ-valerolactone by hydrogenation of levulinic acid over supported nickel catalysts. *Appl. Catal. A Gen.* **2015**, *502*, 18–26. [CrossRef]
- 38. Liu, C.; Hong, J.; Zhang, Y.; Zhao, Y.; Wang, L.; Wei, L.; Chen, S.; Wang, G.; Li, J. Synthesis of γ -Al $_2$ O $_3$ nanofibers stabilized Co $_3$ O $_4$ nanoparticles as highly active and stable Fischer-Tropsch synthesis catalysts. *Fuel* **2016**, *180*, 777–784. [CrossRef]
- 39. Jiao, H.; Zhao, X.; Lv, C.; Wang, Y.; Yang, D.; Li, Z.; Yao, X. Nb₂O₅-γ-Al ₂O₃ nanofibers as heterogeneous catalysts for efficient conversion of glucose to 5-hydroxymethylfurfural. *Sci. Rep.* **2016**, *6*, 1–9. [CrossRef]

Publisher's Note: MDPI stays neutral with regard to jurisdictional claims in published maps and institutional affiliations.



© 2020 by the authors. Licensee MDPI, Basel, Switzerland. This article is an open access article distributed under the terms and conditions of the Creative Commons Attribution (CC BY) license (http://creativecommons.org/licenses/by/4.0/).