



The Copula Derived from the SAHARA Utility Function

Jaap Spreeuw 🕛



Faculty of Actuarial Science and Insurance, Bayes Business School (Formerly Cass), University of London, 106 Bunhill Row, London EC1Y 8TZ, UK; j.spreeuw@city.ac.uk

Abstract: A new Archimedean copula family is presented that was derived from the SAHARA utility function introduced in the economic literature in 2011. Its properties are discussed, and its flexibility and versatility are demonstrated. It is left tail decreasing or right tail increasing, but unlike mainstream Archimedean families, not necessarily stochastically increasing at the same time. It is shown that the family fits very well to a dataset of previously studied coupled lives in the literature.

Keywords: copula; Archimedean generator; dependence; coupled lives

1. Introduction

Archimedean copulas, which in two dimensions are of the form $C_{\psi}(u_1, u_2) =$ $\psi(\psi^{-1}(u_1) + \psi^{-1}(u_2))$ where ψ is the one-dimensional generator, have become a popular mode of modelling dependence in both finance and insurance. Several ways of constructing copula families are given in Chapter 3 of Joe (2015). The interpretation of the generator as the Williamson transform of a radial random variable has given rise to new Archimedean families; see McNeil and Nešlehová (2009, 2010). Archimedean copulas are a flexible class due to the ease with which new Archimedean copulas with an enriched parameter space can be constructed from existing ones using transformations. For the bivariate case, five of such transformations, namely, left composition, right composition, scaling, exponentiation, and the linear combination of the (inverse) generator, were introduced in the literature by Genest et al. (1998). They were reviewed by Michiels and De Schepper (2012), and in more detail in Michiels and De Schepper (2009), with the focus on the so-called λ function (which is the ratio of the inverse generator to its derivative). For the latter, see also Michiels et al. (2011).

In the literature, several generalized families were constructed that contain the Archimedean class as a special case, e.g., the Archimax family in Capéraà et al. (2000) (which includes extreme value copulas as another special case). The background risk model where one random variable ("systemic risk") acts multiplicatively on a series of other random variables ("idiosyncratic risks") is the basis of generalization of Archimedean copulas in several ways, as demonstrated in Côté and Genest (2019) and Marri and Moutanabbir (2022).

Commonly used families typically feature a generator being completely monotonic and thereby the Laplace transform of a mixing random variable. Common examples include Clayton and Frank (as far as dependence is positive), Gumbel-Hougaard, and Joe. This subfamily of Archimedean copulas, also known as shared frailty models, has the advantage of being valid in any dimension. Recent applications regarding shared frailty models involve the aforementioned background risk model; see (Albrecher et al. 2011; Furman et al. 2021; Sarabia et al. 2018).

The Gumbel-Hougaard copula is a good fit to the well-known dataset of loss vs. Allocated Loss Adjustment Expenses (ALAE), which is the object of statistical inference in several publications, starting with Genest et al. (1998). For extensive analysis, consult Joe (2015). Probably there are several other case studies of dependence in insurance where the use of shared frailty models is appropriate.



Citation: Spreeuw, Jaap. 2022. The Copula Derived from the SAHARA Utility Function. Risks 10: 133. https://doi.org/10.3390/ risks10070133

Academic Editors: Ermanno Pitacco and Annamaria Olivieri

Received: 28 February 2022 Accepted: 10 June 2022 Published: 28 June 2022

Publisher's Note: MDPI stays neutral with regard to jurisdictional claims in published maps and institutional affil-



Copyright: © 2022 by the author. Licensee MDPI, Basel, Switzerland This article is an open access article distributed under the terms and conditions of the Creative Commons Attribution (CC BY) license (https:// creativecommons.org/licenses/by/ 4.0/).

Risks 2022, 10, 133 2 of 10

Shared frailty dependency models have the property of being conditionally increasing (CI) and multivariate totally positive of order 2 (MTP₂), as shown in Müller and Scarsini (2005). In the specific case of two dimensions, this is known as TP₂, implying stochastically increasing (SI), which in turn implies both left tail decreasing (LTD) and right tail increasing (RTI). If the two involved marginal random variables are remaining lifetimes, LTD/RTI implies that the hazard rate of the one upon hazard (e.g., death or default) of the other goes up. The stronger condition SI implies that the hazard rate of the one given the hazard of the other (e.g., death or default) at time *t* decreases as *t* goes up. This was noted in Spreeuw (2006). The underlying assumption of SI may work out well in reliability theory. Consider two printers available to office staff. When one fails, the other one, pending the repair of the first, is used more intensively and thereby exposed to greater strain. It is sensible to assume that the longer the first printer is out of order, the higher the failure rate of the remaining machine would be.

For coupled lives, however, it is not so clear-cut. On the one hand, the event of the death of one life usually triggers an elevated mortality of the surviving life, so the assumption of LTD/RTI seems sensible. In addition, such lives are exposed to common risks due to permanently living together and due to a similar background ("birds of a feather flock together", the so called long-term dependence according to Hougaard (2000)). On the other hand, however, there is also the phenomenon of the event of the one life dying leading to the mortality of the remaining life temporarily going up, which is the so-called broken-heart syndrome (short-term dependence, also attributed to Hougaard (2000)). Similar nonstandard features may apply to other cases in insurance (and finance as well). In short, there is a case for constructing copula families allowing for flexibility in terms of type of dependence, such as LTD/RTI but not necessarily SI.

In this paper, we introduce a new Archimedean copula family that is based on a link between Archimedean generators and utility functions; see Spreeuw (2010) for more details. Unlike mainstream copulas, this family has the property of being LTD/RTI, but not necessarily SI, the latter being clearly indicated by the sign of one of the parameters.

The outline of the paper is as follows. Section 2 gives the basic definitions of Archimedean copula, and the dependence concepts of LTD/RTI and SI. Section 3 introduces the new family and analyzes its basic properties. Section 4 fits the new Archimedean family to the section of censored remaining lifetime data of coupled lives, as in Luciano et al. (2008). Section 5 sets out a conclusion.

2. Basic Definitions

Define ψ as the generator of a 2-dimensional Archimedean copula, being strictly continuous, strictly decreasing, convex, with $\psi(0)=1$ and $\lim_{x\to\infty}\psi(x)=0$. The copula itself is then specified as

$$C_{\psi}(u_1, u_2) = \psi(\psi^{-1}(u_1) + \psi^{-1}(u_2)),$$
 (1)

where u_1 , u_2 each take values between 0 and 1.

Next are definitions of the tail concepts of left tail decreasing (LTD), right tail increasing (RTI) and stochastically increasing (SI), based on two random variables X and Y, and their copula C. They can all be found in Chapter 5 of Nelsen (2006).

Definition 1. Y is LTD in X (notation LTD(Y|X)) \Leftrightarrow $\Pr[Y \le y | X \le x]$ is nonincreasing in x for all y. For an exchangeable copula C (i.e., C(u,v) = C(v,u) for $0 \le u,v \le 1$) of random variables X and Y, LTD(Y|X) and LTD(X|Y) are equivalent.

Definition 2. *Y* is RTI in *X* (notation RTI(Y|X)) \Leftrightarrow $\Pr[Y > y|X > x]$ is nondecreasing in *x* for all *y*. For an exchangeable copula *C* (i.e., C(u,v) = C(v,u) for $0 \le u,v \le 1$) of random variables *X* and *Y*, RTI(Y|X) and RTI(X|Y) are equivalent.

Risks 2022, 10, 133 3 of 10

Definition 3. *Y* is *SI* in *X* (notation SI(Y|X)) \Leftrightarrow $Pr[Y \le y|X = x]$ is nonincreasing in *x* for all *y*.

The following propositions are from Avérous and Dortet-Bernadet (2004). The second one was originally shown in Capéraà and Genest (1993).

Proposition 1. If C is Archimedean with generator ψ , LTD(Y|X) or LTD(X|Y) if and only if ψ is logconvex. Likewise, if \hat{C} , the rotated copula (also known as survival copula) of C (so $\hat{C}(u,v) = u + v - 1 + C(1-u,1-v)$ for $0 \le u,v \le 1$) is Archimedean with generator $\hat{\psi}$ is RTI(Y|X) or RTI(X|Y) if and only if $\hat{\psi}$ is logconvex.

Proposition 2. If C is Archimedean with differentiable generator ψ , SI(Y|X) or SI(X|Y) if and only if $-\psi'$ is logconvex.

3. SAHARA Family

The SAHARA copula family is derived from the Symmetric Asymptotic Hyperbolic Absolute Risk Aversion (SAHARA) utility function introduced in Chen et al. (2011). This utility function is specified below.

$$\varphi_{\theta,\epsilon}(s) = \begin{cases}
-\frac{1}{(1+1/\theta)^2 - 1} \left(s - \epsilon + \sqrt{\delta^2 + (s - \epsilon)^2} \right)^{-(1+1/\theta)} \\
\cdot \left(s - \epsilon + (1+1/\theta)\sqrt{\delta^2 + (s - \epsilon)^2} \right) \\
\frac{1}{2} \ln \left((s - \epsilon) + \sqrt{\delta^2 + (s - \epsilon)^2} \right) \\
+ \frac{1}{2} \delta^{-2} (s - \epsilon) \left(\sqrt{\delta^2 + (s - \epsilon)^2} - (s - \epsilon) \right)
\end{cases}$$

$$\theta \neq 0$$

$$\theta = 0.$$

$$\theta = 0.$$

As shown in Spreeuw (2010), a strict Archimedean generator can be obtained from a utility function φ if $\varphi(\infty) = \lim_{s \longrightarrow \infty} \varphi(s) < \infty$. For SAHARA, this is the case when $\theta > 0$. Then, applying the formula $\psi_{\theta,\varepsilon}(s) = \{\varphi_{\theta,\varepsilon}(\infty) - \varphi_{\theta,\varepsilon}(s)\}\{\varphi_{\theta,\varepsilon}(\infty) - \varphi_{\theta,\varepsilon}(0)\}^{-1}$ leads to the Archimedean generator

$$\psi_{\theta,\epsilon}(s) = \left(\frac{s - \epsilon + \sqrt{\delta^2 + (s - \epsilon)^2}}{-\epsilon + \sqrt{\delta^2 + \epsilon^2}}\right)^{-(1+1/\theta)} \left(\frac{s - \epsilon + (1+1/\theta)\sqrt{\delta^2 + (s - \epsilon)^2}}{-\epsilon + (1+1/\theta)\sqrt{\delta^2 + \epsilon^2}}\right). \quad (3)$$

Remark 1. This approach of obtaining an Archimedean generator from a utility function is not to be confused with the method of obtaining the inverse of an Archimedean generator from a utility function. For the latter, consult *Spreeuw* (2014).

The SAHARA utility function was inspired by nonmonotone risk aversion coefficient

$$AR_{\varphi}(s) = \frac{1 + 1/\theta}{\sqrt{(s - \epsilon)^2 + \delta^2}},$$

which, unlike common utility functions, is not monotone in its argument. It is rather increasing for $s < \epsilon$ attaining a maximum for $s = \epsilon$, and decreasing for $s > \epsilon$. The SAHARA utility function found applications in both finance and insurance (Bernard et al. 2021; Bernard and Kwak 2016; Brachetta and Schmidli 2020; Chen et al. 2021; Chen and Vellekoop 2017; Li and Ma 2018; Schumacher 2018). As shown in Spreeuw (2010), a risk aversion monotone decreasing (increasing) on the positive real line in general implies that the corresponding Archimedean copula is stochastic increasing (stochastic decreasing) in two dimensions. The former property applies to the vast majority of commonly applied

Risks 2022, 10, 133 4 of 10

copula families (including all those whose generator is a completely monotonic function). For $\epsilon>0$ the copula is neither stochastic increasing nor stochastic decreasing. To the best of our knowledge, there are hardly any copula families that share this property.

For $\epsilon < 0$, the condition imposed on δ can be somewhat relaxed to $\delta \geq 0$, $\delta = 0$ corresponding to the Clayton copula with parameter θ . Due to scaling, for some real-valued $\delta^* > 0$ and ϵ^* , $(\delta, \epsilon) = (\delta^*, \epsilon^*)$ gives exactly the same Archimedean copula as $(\delta, \epsilon) = (1, \epsilon^*/\delta^*)$. To see this, we divide in (3) both numerator and denominator by $\delta > 0$. This gives:

$$\psi_{\theta,\epsilon}(s) = \left(\frac{\frac{s}{\delta} - \frac{\epsilon}{\delta} + \sqrt{1 + \left(\frac{s}{\delta} - \frac{\epsilon}{\delta}\right)^2}}{-\frac{\epsilon}{\delta} + \sqrt{1 + \left(\frac{\epsilon}{\delta}\right)^2}}\right)^{-(1+1/\theta)} \left(\frac{\frac{s}{\delta} - \frac{\epsilon}{\delta} + (1+1/\theta)\sqrt{1 + \left(\frac{s}{\delta} - \frac{\epsilon}{\delta}\right)^2}}{-\frac{\epsilon}{\delta} + (1+1/\theta)\sqrt{1 + \left(\frac{\epsilon}{\delta}\right)^2}}\right).$$

Now, ϵ being real-valued implies that ϵ/δ is real-valued as well. In addition, it is well-known that a generator is only defined up to a multiple constant. In other words, for $\beta>0$, $\psi_{\theta,\epsilon}(s)$ and $\psi_{\theta,\epsilon}(\beta\,s)$ generate the same Archimedean copula. $\delta^*\longrightarrow^+0$ is equivalent to $\left|\,\epsilon^*/\delta^*\right|\longrightarrow\infty$. Hence, without loss of generality, we take $\delta=1$ from now on bearing in mind that, for $\epsilon\longrightarrow-\infty$, the Clayton copula with parameter θ is obtained as a limiting case. For $\epsilon\longrightarrow\infty$, the Clayton copula is again obtained as a limiting case, although now with parameter $-\frac{\theta}{2\theta+1}$.

It can be numerically shown that this copula (a) for a fixed θ decreases in concordance with increasing ϵ ; (b) for negative fixed ϵ , it increases in concordance with increasing θ ; and (c) for a positive fixed ϵ , it first decreases and then increases in concordance in terms of θ . For any finite ϵ , $\theta \downarrow 0$ and $\theta \longrightarrow \infty$ lead to independence and comonotonicity, respectively.

According to Theorem 4.3 of Joe (1997), p. 91, for Archimedean copulas with a strict generator, the population version of Kendall's tau can be written as:

$$\tau = 1 - 4 \int_{s=0}^{\infty} s \left(\frac{d}{ds} \psi_{\theta, \epsilon}(s) \right)^{2} ds.$$

Using software system *Wolfram Mathematica* (see Wolfram Research Inc. (2017)) this gives the expression:

$$\tau = 1 - \frac{(2\theta+1)\Big((\theta+2)(3\theta+2) + 4(\theta+2)\epsilon^4 + 12(\theta+1)\epsilon^2 + 2(\theta+4)\epsilon\sqrt{\epsilon^2+1} + 4(\theta+2)\epsilon^3\sqrt{\epsilon^2+1}\Big)}{(\theta+2)(3\theta+2)\Big(\theta+\epsilon\Big(\sqrt{\epsilon^2+1}+\epsilon\Big) + 1\Big)^2},$$

for $\epsilon=0$ considerably reducing to $\tau=\left\{\theta/(\theta+1)\right\}^2$. Taking the limit for $\epsilon\to-\infty$, keeping θ constant, gives $\tau\to\theta/(\theta+2)$. This is the well-known formula of Kendall's tau for the Clayton copula, and therefore not very surprising. Taking the limit $\epsilon\to\infty$, keeping θ constant, gives $\tau\to-\theta/(3\theta+2)$. This implies that, for increasing θ , the range of values taken by τ increases. So, the lowest possible value of τ for this family is $\lim_{\theta\to\infty}-\theta/(3\theta+2)=-1/3$. For fixed nonpositive ϵ , τ is monotone increasing in θ from 0 to 1. For fixed and finite positive ϵ , τ as a function of θ first decreases until a certain negative minimum that is greater than -1/3, and increases afterwards. The greater the value of ϵ is, the greater the value of θ for which the minimum is reached and the smaller the minimal value. The difference between Kendall's tau for $\epsilon=0$ and $\epsilon\to-\infty$ is

$$\frac{\theta}{\theta+2} - \left(\frac{\theta}{\theta+1}\right)^2 = \frac{\theta}{(\theta+2)(\theta+1)^2},$$

which is zero for $\theta=0$, increasing until $\theta=\left(\sqrt{5}-1\right)/2\approx0.618$ (which for $\epsilon=0$ and $\epsilon\to-\infty$ gives values of Kendall's tau of 0.236 and 0.146, respectively), then decreasing for

Risks 2022, 10, 133 5 of 10

increasing θ and ultimately vanishing. There is no upper tail dependence, while the lower tail dependence coefficient is $2^{-1/\theta}$.

Another interesting feature of this family concerns the conditional survival copula, that is, if the copula of the conditional joint survival function $\overline{H}(\mathbf{x}|\mathbf{y}) = \Pr[X_1 > x_1, X_2 > x_2 \mid X_1 > y_1, X_2 > y_2]$. If the joint survival function $\overline{H}(\mathbf{x})$ has an Archimedean copula with generator $\psi(s), s \geq 0$, the conditional joint survival function $\overline{H}(\mathbf{x}|\mathbf{y})$ also has an Archimedean copula with generator

$$\psi_{\nu}(s) = \psi(s+t)/\psi(t), \tag{4}$$

where $t = \psi^{-1}(\overline{H}(\mathbf{y}))$. (Usually the conditional copula is rather given in terms of the inverse generator $\psi_y^{-1}(s) = \psi^{-1}(s\overline{H}(\mathbf{y})) - \psi^{-1}(\overline{H}(\mathbf{y}))$, see (Charpentier 2003; Spreeuw 2006; Sungur 2002)) Applying (4) to the SAHARA family gives

$$\psi_{y,\theta,\epsilon}(s) = \left(\frac{s + t - \epsilon + \sqrt{\delta^2 + (s + t - \epsilon)^2}}{t - \epsilon + \sqrt{\delta^2 + (t - \epsilon)^2}}\right)^{-(1 + 1/\theta)} \left(\frac{s + t - \epsilon + (1 + 1/\theta)\sqrt{\delta^2 + (s + t - \epsilon)^2}}{t - \epsilon + (1 + 1/\theta)\sqrt{\delta^2 + (t - \epsilon)^2}}\right),\tag{5}$$

so the conditional copula is again SAHARA with parameters θ and $\epsilon - t$. It follows that dependence increases over time, and the copula converges to Clayton with parameter θ . Again, this is unlike most other copula families where the limiting dependence is either none (independence) or perfect positive.

Some scatterplots follow in Figures 1–3, for Kendall's tau fixed at 0.25 and varying values for ϵ and θ . As ϵ went up, we encountered on the one hand increasingly positive dependence in the bottom left part, and increasingly negative dependence in the top right half. Such families could be considered when data feature strongly positive dependence for small values, and weakly positive, no, or even negative dependence for large values.

The SAHARA copula is clearly flexible and versatile. A drawback is that the inverse of the generator is not available in closed form, like some families introduced in McNeil and Nešlehová (2010), Hua and Joe (2011) and Hua (2015), rendering computations more complicated.

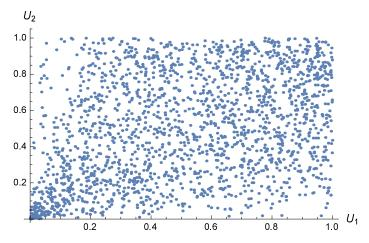


Figure 1. Scatterplot of the SAHARA copula for $\theta = 1$ and $\epsilon = 0$; $\tau = 0.25$.

Risks 2022, 10, 133 6 of 10

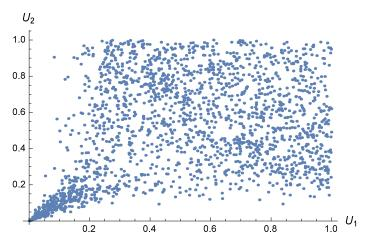


Figure 2. Scatterplot of the SAHARA copula for $\theta = 4.5464$ and $\epsilon = 2$; $\tau = 0.25$.

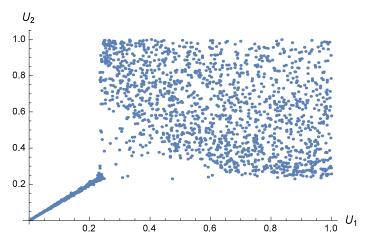


Figure 3. Scatterplot of the SAHARA copula for $\theta = 69.11$ and $\epsilon = 10$; $\tau = 0.25$.

4. Application

For the numerical application in this section, we use the example about modelling dependence of coupled lives in Luciano et al. (2008) and Spreeuw (2014). The two publications used different data, although they both concern samples specified as generations from the same large dataset of annuitants from a Canadian insurer. In this section, copula families are fitted into the data from Luciano et al. (2008) rather than those from Spreeuw (2010). We follow the same procedure of modelling and calibration as that in Luciano et al. (2008) and Spreeuw (2014). Some elaboration on deriving the empirical generator is in order to render this paper self-contained.

The joint survival function of two remaining lifetimes T_x^m (male, age x at the start of the observation) and T_y^f (female, age y at the start of the observation) is given in terms of a survival copula C_{xy} as

$$S_{xy}(s,t) = C_{xy}(S_x^m(s), S_y^f(t)).$$

In this setup, the lives are coupled at the time when they are observed (rather than at birth, as in, e.g., Frees et al. (1996)), just like in Carriere (2000). Using a modified version of the procedure by Wang and Wells (2000), the performance of a candidate Archimedean copula is judged on the basis of distance between the empirical Kendall function, denoted by $\widehat{K}_{n(xy)}$, and the theoretical Kendall function, denoted by $K_{\psi_{\widehat{\mathbf{A}}}^{-1}(xy)}(v)$, where $\psi_{\widehat{\mathbf{A}}}^{-1}$ is the inverse generator of the copula concerned, with $\widehat{\mathbf{A}}$ being the parameter vector estimate minimizing the distance between $\widehat{K}_{n(xy)}$ and $K_{\psi_{\widehat{\mathbf{A}}}^{-1}(xy)}(v)$. For single parameter copulas,

Risks 2022, 10, 133 7 of 10

 $\mathbf{A} = \theta$, while for families with two parameters, $\mathbf{A} = \{\theta, \epsilon\}$. The distance or error is defined under the L^2 norm (so, in the usual quadratic sense). Therefore,

$$error\Big(\psi_{\widehat{\mathbf{A}}}^{-1}(xy)\Big) = \int_{\xi}^{1} \left(K_{\psi_{\widehat{\mathbf{A}}}^{-1}(xy)}(v) - \widehat{K}_{n(xy)}(v)\right)^{2} dv,$$

with

$$\widehat{\mathbf{A}} = \arg\min_{\mathbf{A}} \int_{\xi}^{1} \left(K_{\psi_{\mathbf{A}}^{-1}(xy)}(v) - \widehat{K}_{n(xy)}(v) \right)^{2} dv.$$

Given that the data were right censored, the lower bound ξ was greater than zero. In this example, it is taken to be the smallest value for which $\widehat{K}_{n(xy)}$ is positive:

$$\xi = \min \Big\{ \nu : \widehat{K}_{n(xy)}(v) > 0 \Big\}.$$

The empirical Kendall function, denoted by $\widehat{K}_{n(xy)}$, was derived from Dabrowska's nonparametric estimator of the joint survival function (see Dabrowska (1988)). Given that the data were right censored, with many observations being doubly censored, $\widehat{K}_{n(xy)}$ is zero between 0 and a certain value $\xi_1 > 0$, at which point it jumps. In this case, $\xi_1 = 0.23$. The pseudo-maximum likelihood (PML) procedure uses as input rescaled Kaplan–Meier estimates of the marginal survival functions in order to accommodate censoring.

Luciano et al. (2008) fit the data to Clayton, Gumbel-Hougaard, Frank, entry 20 of Table 4.2 in Nelsen (2006) ("4.2.20 Nelsen") and the so-called Special copula. For convenience, the last two are listed below with their generators:

1. 4.2.20 Nelsen:
$$\psi_{\theta}(t) = \{\log[e+t]\}^{-\frac{1}{\theta}}, \quad \theta > 0.$$

2. Special:
$$\psi_{\theta}(t) = \left(\frac{-t + \sqrt{t^2 + 4}}{2}\right)^{\frac{1}{\theta}}$$
, $\theta > 0$.

Luciano et al. (2008) concluded that 4.2.20 Nelsen fit the data best. In this section, we compare its performance with that of SAHARA and the best contender of common two-parameter families from Joe (1997, 2015), i.e., BB2. Its generator is:

$$\psi_{\theta}(t) = \left\{1 + \frac{\log[1+t]}{\epsilon}\right\}^{-\frac{1}{\theta}}, \quad \theta, \epsilon > 0.$$

The 4.2.20 Nelsen is a special case of BB2 arising for $\epsilon = 1$.

Results are given in Table 1. The positive estimate for ϵ indicates the absence of SI.

Table 1. Results for several copula families.

Copula	Parameter Estimates	$arphi_{\widehat{ heta}}^{ ext{Error}}(xy)$
4.2.20 Nelsen	$\widehat{ heta}=1.005$	0.720
BB2 Joe (1997)	$\hat{\theta} = 1.469; \hat{\epsilon} = 0.383$ $\hat{\theta} = 0.204; \hat{\epsilon} = 0.914$	0.667
SAHARA	$\widehat{ heta}=0.204;\widehat{\epsilon}=0.914$	0.293

As in Luciano et al. (2008), we performed a graphical comparison between the theoretical and the empirical K functions through transformation $\lambda(w) = w - K(w)$ for $\xi_1 \le w \le 1$. The result can be found in Figure 4. SAHARA achieved a significant improvement to the fit compared to the other families.

Risks 2022, 10, 133 8 of 10

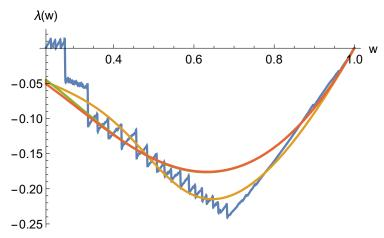


Figure 4. Graphical comparison between theoretical $\lambda(w) = w - K(w)$ for SAHARA (yellow), BB2 (green) and 4.2.20 Nelsen (orange) and empirical one (blue).

Now consider the notion of SI in more detail. For two random variables X_1 and X_2 , X_2 being SI in X_1 is equivalent to $\Pr[X_2 > x_2 | X_1 = x_1]$ being nondecreasing in x_1 for all x_2 . Related to this is the notion of long-term dependence as introduced in Hougaard (2000). If we define $\mu^m \left(t \middle| T_y^f = t_y\right)$ as the conditional force of mortality of life (x) at duration t given $T_y^f = t_y < t$ ((y) dies at duration t_y), then the dependence between T_x^m and T_y^f is of the long-term type if $\mu^m \left(t \middle| T_y^f = t_y\right)$ is constant or decreasing as a function of t_y , while dependence is short-term if $\mu^m \left(t \middle| T_y^f = t_y\right)$ is increasing as a function of t_y . To understand this, it is important to that, as indicated before, for Archimedean copulas, stochastic increasing (SI) is equivalent to $-\psi'$ being logconvex. Spreeuw (2006) showed that this property of the generator also applies to long-term dependence, implying that SI and long-term dependence are actually equivalent. On the other hand, however, for the SAHARA family, we have:

$$\frac{\partial \left\{ \ln \left[-\psi'_{\theta,\epsilon}(s) \right] \right\}}{\partial s} = -\frac{1 + 1/\theta}{\sqrt{(s - \epsilon)^2 + 1}},$$

which is monotone increasing in s across the board for negative ϵ . For positive values of ϵ , however, the expression decreases in s for $0 \le s < \epsilon$, so the SI property does not hold. The positive parameter estimate for ϵ suggests that short-term rather than long-term dependence may prevail between the coupled lives. To investigate this further, we analysed the data in the same vein as in Spreeuw and Owadally (2013), who devise an augmented Markov model to allow for short-term dependence for the entire dataset. Results are reported in Table 2.

In this table, e denotes the time in which an integer number of years that have elapsed since the death of the partner. So, e.g., e = 0 concerns the lives that were bereaved less than a year ago. For each possible value of e (noting that each life was observed for 5 years or less), we calculate number of deaths reported, the risk exposure, and the overall mortality rate being the ratio of the values in the second and third column. So, for instance, the risk exposure of lives who lost their partner less than a year ago is 604.87, and there were 69 lives that died within one year after their partner. Now, long-term dependence implies that the mortality rate in the last column should be increasing as a function of e, but the results in Table 2 show that this is not the case, and that short-term dependence may be present even though the aggregate mortality rate for e = 4 is higher than for e = 4 equal to 1, 2 or 3.

Ideally, one such table should be shown for each gender. However, due to the small number of observed deaths in the dataset, in particular for higher values of *e* caused by

Risks 2022, 10, 133 9 of 10

heavy censoring, males and females were combined. Results in Table 2 should thus be interpreted as an indication of possible short-term dependence, rather than firm evidence.

Table 2. Mortality	for all cou	ples, with e	denoting th	ne number of	vears since	partner's death.

	Deaths	Exposure	Mortality
Partner dead			
e = 0	69	604.87	0.114075
e = 1	17	428.44	0.039679
e = 2	9	277.76	0.032403
e = 3	4	155.08	0.025590
e=4	3	49.67	0.060395
Partner alive	751	34,631.45	0.021685

5. Conclusions

In this paper, we introduced a new Archimedean copula family derived from the SAHARA utility function. With SAHARA utility first increasing to a maximum and subsequently decreasing, the corresponding copula family allows for stochastically increasing (SI) and non-SI at the same time, depending on the sign of one of the parameters. As the numerical application shows, this family could fit the mortality data of coupled lives well. The parameter estimates suggest the possible existence of short-term dependence, i.e., the mortality of bereaved lives increases on bereavement but diminishes later.

Funding: This research received no external funding.

Data Availability Statement: Anyone who would like to use the data should consult Professor Edward W. (Jed) Frees of University of Wisconsin-Madison, USA, e-mail: jfrees@bus.wisc.edu, or Professor Emiliano Valdez of University of Connecticut, USA, e-mail: emiliano.valdez@uconn.edu.

Acknowledgments: We wish to acknowledge the Society of Actuaries, through the courtesy of Professors Edward (Jed) Frees and Emiliano Valdez, for providing the data used in this paper.

Conflicts of Interest: The author declares no conflict of interest.

References

Albrecher, Hansjörg, Corina Constantinescu, and Stéphane Loisel. 2011. Explicit ruin formulas for models with dependence among risks. *Insurance: Mathematics and Economics* 48: 265–70. [CrossRef]

Avérous, Jean, and Jean-Luc Dortet-Bernadet. 2004. Dependence for Archimedean copulas and aging properties of their generating functions. *Sankhyā: The Indian Journal of Statistics* 66: 607–20.

Bernard, Carole, Luca De Gennaro Aquino, and Lucia Levante. 2021. Optimal annuity demand for general expected utility agents. *Insurance: Mathematics and Economics* 101: 70–79. [CrossRef]

Bernard, Carole, and Minsuk Kwak. 2016. Dynamic preferences for popular investment strategies in pension funds. *Scandinavian Actuarial Journal* 2016: 398–419. [CrossRef]

Brachetta, Matteo, and Hanspeter Schmidli. 2020. Optimal reinsurance and investment in a diffusion model. *Decisions in Economics and Finance* 43: 341–61. [CrossRef]

Capéraà, Philippe, Anne-Laure Fougères, and Christian Genest. 2000. Bivariate distributions with given extreme value attractor. *Journal of Multivariate Analysis* 72: 30–49. [CrossRef]

Capéraà, Philippe, and Christian Genest. 1993. Spearman's ρ is larger than Kendall's τ for positively dependent random variables. *Journal of Nonparametric Statistics* 2: 183–94. [CrossRef]

Carriere, Jacques F. 2000. Bivariate survival models for coupled lives. Scandinavian Actuarial Journal 2000: 17–32. [CrossRef]

Charpentier, Arthur 2003. Dependence and tail distributions. Paper Presented at Seventh International Conference on Insurance: Mathematics and Economics, Lyon, France, June 25–27.

Chen, An, Antoon Pelsser, and Michel Vellekoop, 2011. Modeling non-monotone risk aversion using SAHARA utility functions. *Journal of Economic Theory* 146: 2075–92. [CrossRef]

Chen, An, Thai Nguyen, and Nils Sørensen. 2021. Indifference pricing under SAHARA utility. *Journal of Computational and Applied Mathematics* 388: 113288. [CrossRef]

Risks 2022, 10, 133 10 of 10

Chen, An, and Michel Vellekoop. 2017. Optimal investment and consumption when allowing terminal debt. *European Journal of Operational Research* 258: 385–97. [CrossRef]

Côté, Marie-Pier, and Christian Genest. 2019. Dependence in a background risk model. *Journal of Multivariate Analysis* 172: 28–46. [CrossRef]

Dabrowska, Dorota M. 1988. Kaplan-Meier estimate on the plane. The Annals of Statistics 16: 1475–89. [CrossRef]

Frees, Edward W., Jacques Carriere, and Emiliano Valdez. 1996. Annuity valuation with dependent mortality. *Journal of Risk and Insurance* 63: 229–61. [CrossRef]

Furman, Edward, Yisub Kye, and Jianxi Su. 2021. Multiplicative background risk models: Setting a course for the idiosyncratic risk factors distributed phase-type. *Insurance: Mathematics and Economics* 96: 153–67. [CrossRef]

Genest, Christian, Kilani Ghoudi, and Louis-Paul Rivest. 1998. Discussion on "Understanding relationships using copulas" by E. Frees and E. Valdez. *North American Actuarial Journal* 2: 143–49. [CrossRef]

Hougaard, Philip. 2000. Analysis of Multivariate Survival Data. New York: Springer, vol. 564.

Hua, Lei. 2015. Tail negative dependence and its applications for aggregate loss modeling. *Insurance: Mathematics and Economics* 61: 135–45. [CrossRef]

Hua, Lei, and Harry Joe. 2011. Tail order and intermediate tail dependence of multivariate copulas. *Journal of Multivariate Analysis* 102: 1454–71. [CrossRef]

Joe, Harry. 1997. Multivariate Models and Dependence Concepts. Boca Raton: Chapman & Hall/CRC.

Joe, Harry. 2015. *Dependence Modeling with Copulas*. Monographs on Statistics and Applied Probability 134. Boca Raton, London and New York: CRC Press, Taylor and Francis Group.

Li, Wenyuan, and Jingtang Ma. 2018. Optimal investment strategies for general utilities under dynamic elasticity of variance models. Quantitative Finance 18: 1379–88. [CrossRef]

Luciano Elisa, Jaap Spreeuw, and Elena Vigna. 2008. Modelling stochastic mortality for dependent lives. *Insurance: Mathematics and Economics* 43: 234–44. [CrossRef]

Marri, Fouad, and Khouzeima Moutanabbir. 2022. Risk aggregation and capital allocation using a new generalized Archimedean copula. *Insurance: Mathematics and Economics* 102: 75–90. [CrossRef]

McNeil, Alexander J., and Johanna Nešlehová. 2009. Multivariate Archimedean copulas, d-monotone functions and ℓ1-norm symmetric distributions. *The Annals of Statistics* 37: 3059–97. [CrossRef]

McNeil, Alexander J., and Johanna Nešlehová. 2010. From Archimedean to Liouville copulas. *Journal of Multivariate Analysis* 101: 1772–90. [CrossRef]

Michiels, Frederik, and Ann De Schepper. 2009. *Understanding Copula Transforms: A Review of Dependence Properties*. Working Paper. Antwerp: University of Antwerp.

Michiels, Frederik, and Ann De Schepper. 2012. How to improve the fit of Archimedean copulas by means of transforms. *Statistical Papers* 53: 345–55. [CrossRef]

Michiels, Frederik, Inge Koch, and Ann De Schepper. 2011. A new method for the construction of bivariate Archimedean copulas based on the λ function. *Communications in Statistics—Theory and Methods* 40: 2670–79. [CrossRef]

Müller, Alfred, and Marco Scarsini. 2005. Archimedean copulae and positive dependence. *Journal of Multivariate Analysis* 93: 434–45. [CrossRef]

Nelsen, Roger B. 2006. An Introduction to Copulas, 2nd ed. New York: Springer Science & Business Media.

Sarabia, José María, Emilio Góómez-Déniz, Faustino Prieto, and Vanesa Jordá. 2018. Aggregation of dependent risks in mixtures of exponential distributions and extensions. *ASTIN Bulletin: The Journal of the IAA* 48: 1079–107. [CrossRef]

Schumacher, Johannes M. 2018. Linear versus nonlinear allocation rules in risk sharing under financial fairness. *ASTIN Bulletin* 48: 995–1024. [CrossRef]

Spreeuw, Jaap. 2006. Types of dependence and time-dependent association between two lifetimes in single parameter copula models. Scandinavian Actuarial Journal 2006: 286–309. [CrossRef]

Spreeuw, Jaap. 2010. Relationships between Archimedean coopulas and Morgenstern utility functions. In *Copula Theory and Its Applications*. Edited by Piotr Jaworski, Fabrizio Durante, Wolfgang Karl Härdle and Tomasz Rychlik. Lecture Notes in Statistics. Berlin and Heidelberg: Springer, vol. 198. [CrossRef]

Spreeuw, Jaap. 2014. Archimedean copulas derived from utility functions. *Insurance: Mathematics and Economics* 59: 235–42. [CrossRef] Spreeuw, Jaap, and Iqbal Owadally. 2013. Investigating the broken-heart effect: a model for short-term dependence between the remaining lifetimes of joint lives. *Annals of Actuarial Science* 7: 236–57. [CrossRef]

Sungur, Engin A. 2002. Some results on truncation dependence invariant class of copulas. *Communications in Statistics-Theory and Methods* 31: 1399–422. [CrossRef]

Wang, Weijing, and Martin T. Wells. 2000. Model selection and semiparametric inference for bivariate failure-time data. *Journal of the American Statistical Association* 95: 62–72. [CrossRef]

Wolfram Research Inc. 2017. Mathematica, version 11.2. Champaign: Wolfram Research Inc.