Supplementary materials

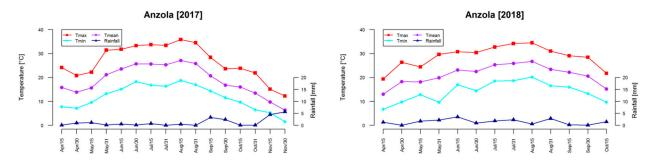


Figure S1. Fifteen-day averaged temperatures and rainfall in Anzola dell'Emilia in 2017 and 2018 cropping seasons.

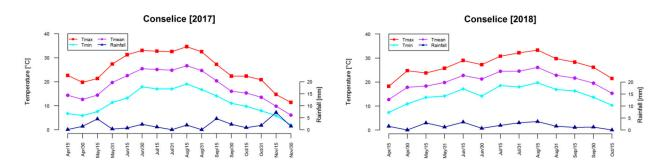


Figure S2. Fifteen-day averaged temperatures and rainfall in Conselice in 2017 and 2018 cropping seasons.

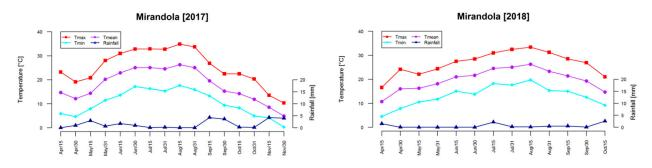


Figure S3. Fifteen-day averaged temperatures and rainfall in Mirandola in 2017 and 2018 cropping seasons.

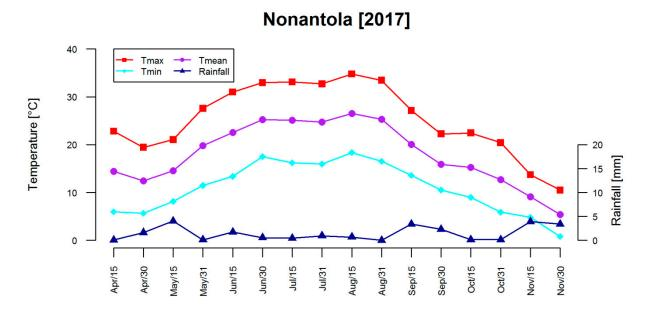


Figure S4. Fifteen-day averaged temperatures and rainfall in Nonantola in 2017 cropping season.