Supplementary Materials: Deficiency of iPLA₂β Primes Immune Cells for Proinflammation: Potential Involvement in Age-Related Mesenteric Lymph Node Lymphoma

Johannes Inhoffen, Sabine Tuma-Kellner, Beate Straub, Wolfgang Stremmel amd Walee Chamulitrat

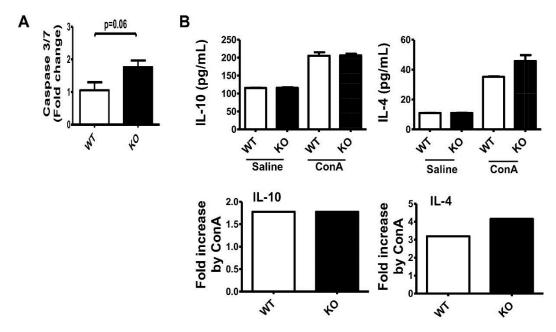


Figure S1. Deficiency of iPLA₂ β increases caspase 3/7 activity in spleen, but does not significantly prime splenocytes for IL-10 and IL-4 release.

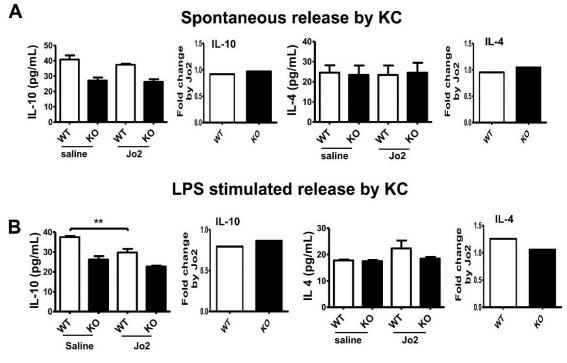


Figure S2. iPLA₂β deficiency did not alter spontaneous and LPS-stimulated M2-related cytokine release.

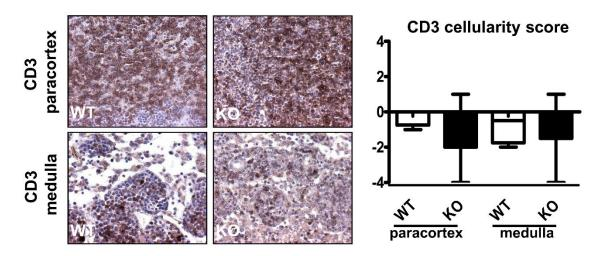


Figure S3. CD3 cellularity in MLN was unaffected by knockout of iPLA₂β.