Supplementary Materials: Encapsulation of a Ru(II) Polypyridyl Complex into Polylactide Nanoparticles for Antimicrobial Photodynamic Therapy

Nancy Soliman, Vincent Sol, Tan-Sothea Ouk, Christophe M. Thomas and Gilles Gasser

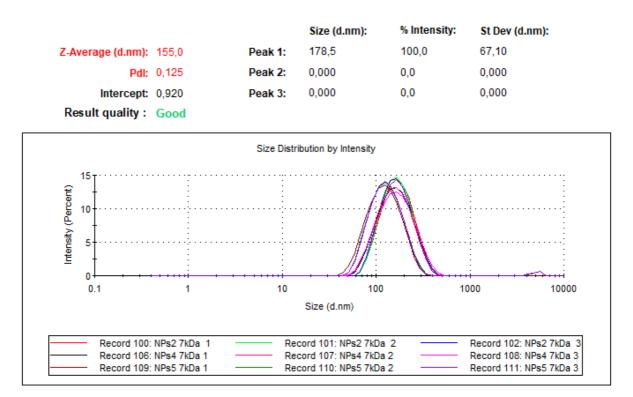


Figure S1. Reproducibility of the size distribution of NPs1 by preparation of three independent batches, each measured three times.

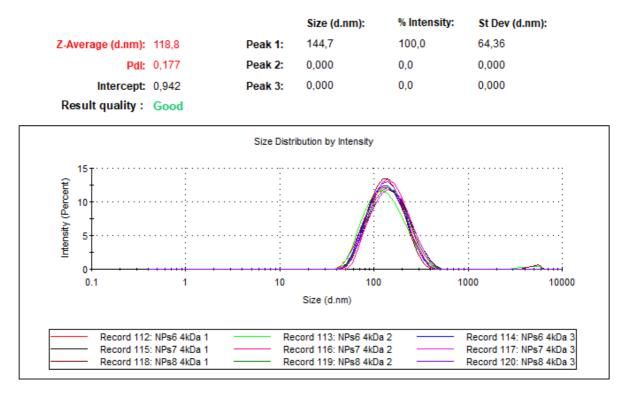


Figure S2. Reproducibility of the size distribution of NPs2 by preparation of three independent batches, each measured three times.

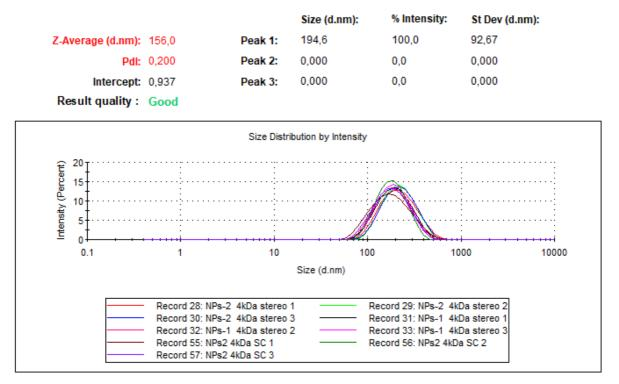


Figure S3. Reproducibility of the size distribution of NPs3 by preparation of three independent batches, each measured three times.

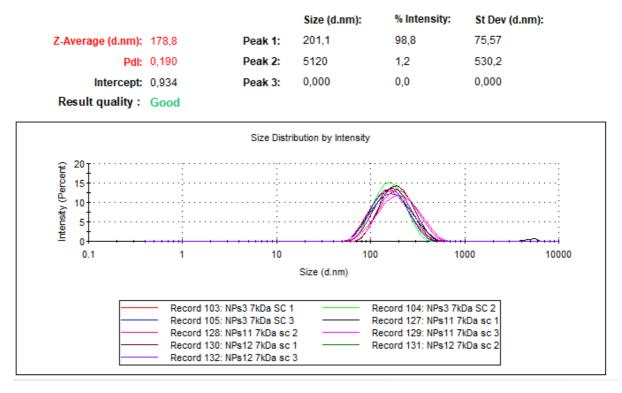


Figure S4. Reproducibility of the size distribution of NPs5 by preparation of three independent batches, each measured three times.