



Article Methods of Handling the Cup Plant (Silphium perfoliatum L.) for Energy Production

Kamil Witaszek ^{1,*}, Marcin Herkowiak ², Agnieszka A. Pilarska ³, and Wojciech Czekała ¹

- ¹ Department of Biosystems Engineering, Poznań University of Life Sciences, Wojska Polskiego 50, 60-627 Poznań, Poland; wojciech.czekala@up.poznan.pl
- ² Institute of Technology and Life Sciences–National Research Institute, Falenty, Hrabska Avenue 3, 05-090 Raszyn, Poland; herkowiak.marcin@gmail.com
- ³ Department of Hydraulic and Sanitary Engineering, Poznań University of Life Sciences, ul. Piątkowska 94A, 60-649 Poznań, Poland; pilarska@up.poznan.pl
- * Correspondence: kamil.witaszek@up.poznan.pl

Abstract: The aim of the study was to determine the possibilities of using cup plants (*Silphium perfoliatum* L.) to generate energy. The energy balances of the combustion and anaerobic digestion were compared. The research showed that cup plants could be used as a raw material for solid fuel and for anaerobic digestion. An energy balance simulation showed that electricity could be generated through the anaerobic digestion of cup plants. The following amounts could be generated in the anaerobic digestion process: 1069 kWhe from 1 Mg of the raw material fragmented with an impact mill, 738.8 kWhe from 1 Mg of the raw material extruded at a temperature of 150 °C, and as much as 850.1 kWhe from 1 Mg of the raw material extruded at 175 °C. The energy balance of the combustion of biofuel in the form of cup plant pellets showed that 858.28 kWht could be generated from 1 Mg of the raw material. The combustion of solid biofuel generated a relatively low amount of heat in comparison with the expected amount of heat from a biogas-powered cogeneration system due to the high energy consumption of the processes of drying and agglomeration of the raw material for the production of pellets.

Keywords: pretreatment; energy balance; lignocellulosic biomass; anaerobic digestion; calorific value

1. Introduction

Every year increasing amounts of biomass are used for the production of bioenergy in the European Union. In 2017 the share of directly used renewable energy sources (RES) in the total amount of energy consumed by the industry in the EU-28 was 9%. Biomass was the only RES with a considerable share in energy consumption (the share of solid biomass among the RES used in the industry amounted to 93%, the share of municipal waste 3%, and the share of biogas 2%) [1]. According to the European Environment Agency, biomass for combustion has the greatest potential among renewable energy sources in Poland [2]. This forecast results from the availability of biomass and its cost-effectiveness as a fuel. The cost-effectiveness of biomass also results from its price and the low costs of investment in biofuel combustion installations. Every year in the European Union, there is growing interest in renewable energy generated from solid biofuels. The share of renewable energy generated from solid biofuels in the European Union is about 45%, whereas it is 76.6% in Poland [3].

There are various types of biomass, including forest biomass, energy crops, and waste biomass [4]. Biomass can be used for the production of liquid biofuels (methanol, ethanol), gas biofuels (methane), and solid biofuels (pellets and briquettes). The cheapest and simplest method of generating energy from biomass is usually to use it for the production of plant-derived solid biofuels for combustion. This solution also enables the generation of



Citation: Witaszek, K.; Herkowiak, M.; Pilarska, A.A.; Czekała, W. Methods of Handling the Cup Plant (*Silphium perfoliatum* L.) for Energy Production. *Energies* 2022, *15*, 1897. https://doi.org/10.3390/en15051897

Academic Editors: Davide Dionisi and Yue Zhang

Received: 7 February 2022 Accepted: 1 March 2022 Published: 4 March 2022

Publisher's Note: MDPI stays neutral with regard to jurisdictional claims in published maps and institutional affiliations.



Copyright: © 2022 by the authors. Licensee MDPI, Basel, Switzerland. This article is an open access article distributed under the terms and conditions of the Creative Commons Attribution (CC BY) license (https:// creativecommons.org/licenses/by/ 4.0/). energy from all organic matter contained in biomass. The following types of biomass are distinguished: forest biomass, energy plant biomass, and waste biomass [4]. However, when it comes to the methods of biomass management, we can distinguish the production of liquid biofuels (methanol, ethanol), gas (methane), and solid biofuels (pellets and briquettes). The use of biomass for the production of plant-derived solid biofuels for combustion is usually the cheapest and simplest solution to obtain energy. The cost-effectiveness of burning solid biofuels results from the low costs of installations used for this process [5]. Biomass is a highly available fuel with a neutral effect of carbon dioxide emission if we assume that the amount of carbon dioxide emitted in the combustion process is absorbed by subsequent generations of plants as a result of photosynthesis [6,7]. When assessing the suitability of a particular biomass for combustion to generate energy, it is necessary to know its quality and calorific value [8]. The knowledge of basic parameters, i.e., the moisture content, heat of combustion, calorific value, and ash content, enables the assessment of whether a particular biomass can be used for combustion [9].

Biomass is widely available in Poland due to the high percentage of forest areas and agricultural land. Therefore, the first Strategy for the Development of Renewable Energy Sources in Poland assumed that the development of the renewable energy industry would mainly be based on solid biofuels. At the time, the potential of biofuels was estimated at about 465.1 PJ, including the surplus of biomass from agriculture (195 PJ), forestry (158.6 PJ), pomiculture (57.6 PJ), and industrial wood waste (53.9 PJ) [10]. Energy crops are defined as plants with the following characteristics: rapid weight gain, low cost and energy input, and easy processing into solid, liquid, or gaseous fuels [11]. Jarosz [12] estimated the potential of energy crop biomass in Poland at 1269.2 TJ·year⁻¹.

Anaerobic digestion (AD) is another method of biomass management. The development of the biogas sector in Poland forces the owners of agricultural biogas plants to search for new substrates to keep their investments profitable [13]. The cup plant (*Silphium perfoliatum* L.) might be a suitable substrate for biogas plants.

So far, the cup plant (*Silphium perfoliatum* L.) was used as an ornamental and honey plant. However, due to its high yield of biomass per hectare, it was recently used as an energy crop [14] from which a solid biofuel, i.e., pellets for direct combustion, are developed. That is one of the methods of using this plant to generate energy. Another method may be anaerobic digestion, the cup plant may be an alternative to maize silage [15]. Due to the fact that *Silphium perfoliatum* L. is a perennial plant, the cost of its cultivation is lower. Harvesting at the end of the flowering season results in a very high yield, i.e., about 15 Mg of fresh weight per hectare [16].

Due to the high content of lignocellulosic substances in plant biomass, pretreatment is necessary in order to increase biodegradability during anaerobic digestion. The structure of lignocellulosic fibres, whose main components are cellulose, hemicellulose, and lignin, which may constitute about 90% of dry matter [17]. Extrusion or comminution may be applied as pretreatment methods to handle lignocellulosic biomass through anaerobic digestion [18]. Thanks to these pretreatment methods, agricultural biogas plants will be able to use agricultural substrates with high methane efficiency [19,20]. Pretreatment (comminution) can also be used to grind materials for the paper and pulp industry [21].

The advantage of mechanical treatment is its minimal influence on the environment because it does not involve the use of externally supplied compounds, such as chemical compounds, water or microorganisms [22]. It is easy to apply these pretreatment technologies in biogas installations. However, the high cost of machines and devices (extruders, autoclaves, and microwaves) is a disadvantage.

The aim of this study was to determine the possibility of using biomass for energy production in the combustion and anaerobic digestion processes by comparing the energy balance of biomass preparation processes (pelletization, extrusion) with the methane fermentation and combustion of *Silphium perfoliatum* L. The study discusses two methods of biomass handling: combustion of soil fuels and anaerobic digestion, and compares the energy balances of these processes.

2. Materials and Methods

2.1. Substrates Used in Study

Lignocellulosic biomass from a *Silphium perfoliatum* L. plantation was used in the study. Plant pieces of less than 5 cm in length were supplied by the Plant Breeding and Acclimatisation Institute in Radzików, Poland. Before anaerobic digestion, the biomass was comminuted and extruded. The biomass did not undergo any pretreatment before combustion.

2.2. Substrate Pretreatment

The biomass of cup plants was comminuted into smaller pieces with a MUT-160A impact-disc mill (Metalchem Gliwice, Gliwice, Poland) at the Micronisation Laboratory of the Institute of Inorganic Chemistry in Gliwice, Poland. The material was comminuted at the minimum efficiency of the device, which did not exceed 20 dm³·h⁻¹. Given the low bulk density of the comminuted material, this resulted in a capacity of about 2 kg·h⁻¹. The comminution resulted in different shares of fractions of individual substrates.

The lignocellulosic substrates were extruded with an S45-12 extruder (Metalchem Gliwice, Gliwice, Poland) at the Department of Cereal Technology, Institute of Plant-Derived Food Technology, Poznań University of Life Sciences, Poland [23]. The extruder capacity was about 70 kg·h⁻¹, endless screw rotational speed 60 rpm, extruder motor power 10 kW, electric heaters power 3 kW, the ratio of the length to the diameter of the working chamber 12:1, matrix nozzle diameter 12.6 mm.

The *Silphium perfoliatum* L. biomass was extruded when the dry matter content was below 70%. If there was a higher dry matter content, the substrate burnt. If there was a lower dry matter content, the substrate boiled.

The *Silphium perfoliatum* L. biomass was extruded at temperatures of 150 °C (SY150) and 175 °C (SY175). The extruder chamber temperature of 150 °C \pm 5 °C resulted from the fact that thermal hydrolysis of hemicelluloses occurs at higher temperatures [24]. The upper-temperature limit of 175 °C \pm 5 °C was determined during the tests. At higher temperatures, the combustion of lignocellulosic biomass took place. In consequence, the extruder nozzle was blocked, and the content of organic dry matter changed. Table 1 show the technological parameters of the process, such as the temperature inside the extruder chamber and the residence time of the lignocellulosic substrates in the extruder chamber. The residence time of the material in the extruder chamber was not set, but it was measured.

Table 1. The temperature inside the extruder chamber and the residence time of the lignocellulosic substrates in the extruder chamber.

Substrate	Temperature Inside Extruder Chamber [°C]	Residence Time of Substrates in Extruder Chamber [s]	
Cilubium nonfolictum I (CD)	150	152	
Silphium perfoliatum L. (SP) –	175	158	

2.3. Physicochemical Tests of Substrates

The following physicochemical parameters of the substrates were determined in the tests: dry matter content, organic dry matter content, pH value, granulometric composition, and the chemical composition of the lignocellulosic raw material (lignin, cellulose, holocellulose, and hemicellulose).

The dry matter was determined according to the EN ISO 18134-3:2015 standard [25]. The substrate samples were dried in a SUP-18G drying oven at 105 °C \pm 5 °C until a constant weight was achieved.

The organic dry matter of the substrate was determined according to the BS EN 12879:2000 standard [26]. The substrate samples were burnt in a Lenton AF 11/6b muffle furnace at 550 °C \pm 25 °C until a constant weight was achieved.

The pH value was measured with the potentiometric method according to the BS EN 12176:1998 standard [27]. The pH value in the substrate samples was measured with an Elmetron CP-411 meter with an ERH-111 combination electrode and a temperature sensor with a Pt-1000B resistor to compensate the pH value depending on the temperature of the sample.

The granulometric composition of the comminuted lignocellulosic materials was determined according to the PN-R-04032:1998 standard [28]. Individual fractions of the comminuted plant material were measured with the sieve method. Samples of the material were separated into granulometric fractions in a special set of sieves placed on a mechanical shaker. Due to the physicochemical properties of the materials (low density), the weight of the sample was 100 g. The mesh openings had the following dimensions: 1.25 mm, 0.8 mm, 0.25 mm, 0.1 mm, and 0.045 mm.

The chemical composition of the lignocellulosic raw material (lignin, cellulose, holocellulose, and hemicellulose) was determined according to the Polish standard PN-92/P-50092 for plant material. The following methods were used to measure the content of individual components [29]:

moisture content—the gravimetric method;

lignin content—the Tappi method;

cellulose content-the Seifert method;

holocellulose content—with sodium chlorite in a Soxhlet extractor;

hemicellulose content—by subtracting the cellulose content from the holocellulose content; content of minerals—according to the DIN 51731 [30].

The results of three measurements of the dry matter content, organic dry matter content, and the chemical composition of the lignocellulosic raw material were averaged. Additionally, the content of lignocellulosic compounds was calculated in relation to the dry weight of the raw material (each time, the moisture content was taken into account).

2.4. Anaerobic Digestion

The basic physicochemical parameters of the lignocellulosic biomass were determined at the Department of Biosystems Engineering, Poznań University of Life Sciences, Poland, where the biomass was also anaerobically digested. Figure 1 show a side view of the digester chambers. Glass digesters with a capacity of 2 dm³ were placed in a water jacket (the temperature of mesophilic digestion was adjusted at 39 °C ± 1 °C). The biogas produced in the process was stored in 5 dm³ cylindrical plexiglass tanks, filled with a neutral liquid, which prevented gases, mainly carbon dioxide, from dissolving in them. The level of the liquid decreased as the amount of produced gas increased.

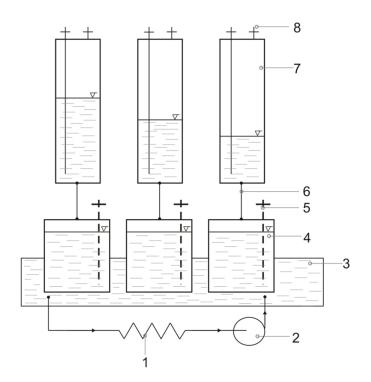


Figure 1. A diagram of the digester used for biogas production: (1) water heater with a temperature controller within 20–70 °C; (2) water pump; (3) water jacket with a temperature of 39 °C \pm 1 °C; (4) biodigester with a capacity of 2 dm³; (5) stub pipe for sampling the biogas mixture; (6) pipe for transporting the produced biogas; (7) graduated biogas tank; (8) gas sampling valve [31,32].

The experiments were based on the German DIN 38414-8 standard [33] and VDI 4630 technological rules [34]. The biogas mixture was prepared to allow for the ratio of organic dry matter of the substrate and organic dry matter of the inoculum [35]. This quotient could not be greater than 0.5. The organic dry matter content of the inoculum amounted to 1.5–2% of the fresh weight (m/m).

$$\frac{\text{organic dry matter of substratu}}{\text{organic dry matter of inoculum}} \le 0.5 \tag{1}$$

The anaerobic digestion process continued until it ceased (daily volume of biogas produced below 1% of the total volume). The weight of the biogas mixture in all the samples was identical, i.e., 1200 g.

The concentrations of methane, carbon dioxide, hydrogen sulphide, ammonia, and oxygen in the biogas were measured with a certified Geotech GA5000 gas analyzer. The cumulative amounts of biogas and methane produced in the process were calculated with the MS Excel software and converted from $dm^3 \cdot g^{-1}$ to $m^3 \cdot Mg^{-1}$. Finally, they were expressed as $m^3 \cdot Mg^{-1}$ in relation to the fresh weight and dry organic matter. Each time the biogas efficiency of the substrates subjected to and not subjected to comminution and extrusion was tested in three replicates.

2.5. Heat of Combustion and Calorific Value

The moisture content was determined with the gravimetric method in accordance with the EN ISO 18134-3:2015 standard [25]. The method consists of measuring the loss of mass resulting from the evaporation of water during drying at temperatures of 105–110 $^{\circ}$ C. The moisture content was measured in three samples (Figure 2). The weight of wet and dry samples was measured with an accuracy of 0.01 g.



Figure 2. Samples prepared for measurements of the moisture content [Source: Authors' original photo].

The heat of combustion and the calorific value were measured with a calorimeter (Figure 3). In order to measure the values of these parameters, tablets weighing about 1 g were developed from comminuted wood samples. The tablets were placed in the crucible, which was part of the calorimeter bomb. The sample was ignited with a resistance wire, which touched at least two spots of the sample. The heat of combustion measurement procedure consisted of the complete combustion of a sample of the material in an oxygen atmosphere, under pressure in the calorimeter bomb immersed in a water jacket. Simultaneously, the increase in the water temperature was measured.



Figure 3. An overall view of the research site for calorimetric measurements (**left**) calorimeter bomb (**right**). [Source: Authors' original photo].

The test was based on the DIN 51900-2:2003-05 standard for testing solid and liquid fuels, measurement of the heat of combustion in a bomb calorimeter, and calculation of the calorific value [36].

The following formula was used to calculate the calorific value:

$$Q_{ia} = Q_{sa} - P(W_a + H_w(H_a)) [J \cdot g^{-1}]$$
(2)

where:

 Q_{ia} —the calorific value in the analytical state [J·g⁻¹],

Q_{sa}—the heat of combustion of the fuel in the analytical state $[J \cdot g^{-1}]$, P—the heat of vaporization of water at 25 °C = 2.442 [kJ \cdot g^{-1}], W_a—the moisture content in the sample [%], H_w—the conversion factor of hydrogen to water = 8.94, H_a—the hydrogen content in the sample [%].

The values of the heat of combustion and moisture content were used in the formula. The hydrogen content of 6.05% was measured with a CHN628 elemental analyzer in accordance with the ISO 29541:2010 standard [37].

2.6. Energy Balance-Methods of Calculation

The energy balance of the anaerobic digestion of the pre-treated cup plants was calculated according to the methodology described by Witaszek et al. [32]. The energy input was determined on the basis of the power parameters and the efficiency of devices necessary to conduct simulated technological processes. The amount of energy that could be generated was determined on the basis of the biogas efficiency tests and the calorimetric test (Figure 4).

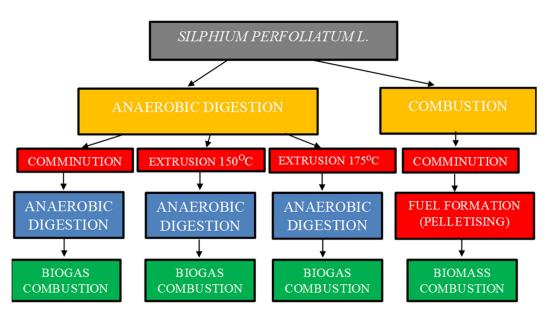


Figure 4. A diagram of the energy balance for various methods of handling cup plants (*Silphium perfoliatum* L.). The processes requiring energy input are marked in red; the processes enabling energy production are marked in green.

The MB11C impact mill was used as an example to calculate the energy balance of comminution. Table 2 show the specifications of the mill.

Table 2. The technical specifications of the MB11C mill.

Model	MB11C	
Efficiency (straw) [kg·h ⁻¹]	400	
Device weight [kg]	max. 350	
Sieve	3–4 mm (optional 1 mm sieves	
Power supply [V]	400	
Power [kW]	15	
Dimensions [mm]	$1100\times900\times1100$	

The single-screw METALLOKOMPLEKT E-1000 extruder (grain extruder, Kharkiv, Ukraine) was used for the calculation of the extrusion energy balance. Table 3 show the technical specifications of the extruder.

Table 3. The technical specifications of the E-1000 extruder.

Parameter	Parameter Value
Drive motor power [kW]	90
Endless screw rotational speed [rpm]	400–750
Die nozzle diameter [mm]	16
Output [kg·h ⁻¹]	1000

Table 4 show the output of the impact mill and extruder in relation to the organic dry matter of the substrates.

Table 4. The output of the MB11C impact mill and the E-1000 extruder in relation to the organic dry matter of the substrates.

Substrate	Extrusion Temperature [°C]	X _{d.m.} [-]	X _{o.d.m.} [-]	$W_{o.d.m.}$ [Mg·h ⁻¹]
Comminuted Silphium perfoliatum L.	-	0.82	0.84	0.27
Extruded Silphium	150 ± 3.0	0.73	0.84	0.61
perfoliatum L.	175 ± 3.5	0.90	0.88	0.79

The performance of the devices was calculated in relation to dry organic matter as follows:

$$W_{o.d.m} = W_p \times X_{d.m} \times X_{o.d.m}$$
(3)

where:

 $W_{o.d.m.}$ [Mg·h⁻¹]—device efficiency related to dry organic matter, W_p [Mg·h⁻¹]—device efficiency (according to the manufacturer), $X_{d.m.}$ [-]—percentage of dry matter in total weight of the product divided by 100, $X_{o.d.m.}$ [-]—percentage of dry organic matter in dry matter of the product divided by 100.

3. Results

3.1. Basic Physicochemical Parameters

The comminution of cup plants with the laboratory mill resulted in the following fractions of individual substrates (Table 5).

Table 5. The fractions obtained by communition of the substrates.

]	Fractions [mm]	
Substrate	>1.25	0.8–1.25	0.25-0.8	0.1-0.25	0.045-0.1
Silphium perfoliatum L. [%]	2.1	60.5	21.5	10.4	5.5

After the communition of cup plants, the share of fractions sized 0.8–1.25 mm was the largest, i.e., 60.5%.

Table 6 show the values of basic physicochemical parameters of the substrates used for testing the effect of communition and extrusion.

Substrate	рН	Conductivity [mS]	Dry Matter [%]	Organic Dry Matter [%]
Silphium perfoliatum L. (SP)	7.35	4.75	66.56	82.53
Comminuted Silphium perfoliatum L. (CSP)	7.35	4.754	81.90	83.74
Silphium perfoliatum L.–150 °C (SP150)	8.13	0.250	72.59	83.47
Silphium perfoliatum L.–175 °C (SP175)	7.24	0.833	90.34	87.74

Table 6. The basic physicochemical parameters of the substrates used for testing the effect of communition and extrusion.

As a result of mechanical processing, the dry matter content contained increased in a substrate-dependent manner. The comminuted substrates had a higher percentage of dry matter because water evaporated from them when the temperature in the milling chamber increased.

As a result of extrusion, the dry matter content also increased in a substrate-dependent manner. The substrates had a higher content of dry matter because the high temperature in the extruder chamber caused water to evaporate during the process. The highest increase in the dry matter content from 66.56 to 90.34% was noted for the cup plants extruded at 175 $^{\circ}$ C.

Table 7 show the maximum concentrations of hydrogen sulphide and ammonia in the biogas produced by the anaerobic digestion of the comminuted and extruded substrates as well as the substrates which did not undergo any pretreatment. The maximum concentrations were observed during the first half of the digestion process.

Table 7. The maximum concentrations of hydrogen sulphide and ammonia in the biogas during the anaerobic digestion of the comminuted and non-comminuted substrates.

Substrate	Maximum Hydrogen Sulphide Concentration [ppm]	Maximum Ammonia Concentration [ppm]
Silphium perfoliatum L. (SP)	623 ± 1	0 ± 1
Comminuted Silphium perfoliatum L. (CSP)	695 ± 1	0 ± 1
Silphium perfoliatum L.—150 °C (SP150)	638 ± 1	121 ± 1
Silphium perfoliatum L.—175 °C (SP175)	256 ± 1	54 ± 1

The comminution of cup plants resulted in the highest daily concentration of hydrogen sulphide in biogas. Neither the comminuted nor the non-comminuted cup plants yielded ammonia during the anaerobic digestion. The extrusion of cup plants at 150 °C resulted in the highest daily concentration of hydrogen sulphide in biogas. The cup plants which had not undergone the pretreatment did not produce ammonia during the anaerobic digestion.

The content of lignocellulosic compounds (lignins, celluloses, and holocelluloses) in the extruded cup plants was measured. The high temperature and pressure during the extrusion process caused changes in the chemical composition of the biomass.

Table 8 show the percentage of lignocellulosic compounds in the non-extruded substrates and the substrates extruded at 150 °C and 175 °C. The results of two measurements of the content of lignocellulosic compounds were averaged.

Substrate	Lignin [%]	Cellulose [%]	Hemicellulose [%]
Silphium perfoliatum L. (SP)	21.62 ± 0.05	30.96 ± 0.05	22.6 ± 0.05
Silphium perfoliatum L.–150 °C (SP150)	22.68 ± 0.05	30.49 ± 0.05	20.56 ± 0.05
Silphium perfoliatum L.–175 °C (SP175)	19.71 ± 0.05	21.07 ± 0.05	18.41 ± 0.05

Table 8. The percentage of lignocellulosic compounds.

The change in the lignin content in the samples before and after the extrusion was minimal, i.e., 1.91%. The cellulose content in all the substrates decreased as the extrusion temperature increased. The highest increase in the cellulose content, i.e., 9.89%, was noted in the cup plants extruded at 175 °C. Additionally, the hemicellulose content decreased in all the extrudates as the extrusion temperature increased. The highest increase of 4.19% was observed after the extrusion of cup plants at 175 °C.

3.2. Energy Effects of Pre-Treatment

Changes in the output related to the fresh weight do not indicate a more effective course of the substrate digestion process, but this information is important for biogas plant investors.

As a result of the comminution and extrusion, the dry matter content increased in all the substrates (water evaporation). The components of dry matter, or more specifically, organic dry matter were the compounds responsible for digestion. Therefore, the cumulative methane production per fresh weight unit increased by several dozen per cent. The comminution of cup plants increased the methane efficiency by 52.6%, whereas the extrusion at 150 °C and 175 °C increased the yield of methane by 37.5% and 90.4%, respectively.

Changes in the yield per dry matter content showed the real effect of the pretreatment. The values referring to the comminuted substrates express the increase in the percentage of cumulative methane production in relation to the substrates which did not undergo this pretreatment. The increase in the digestion efficiency per organic dry matter unit (Figures 5 and 6) indicates the real influence of the comminution and extrusion of cup plants.

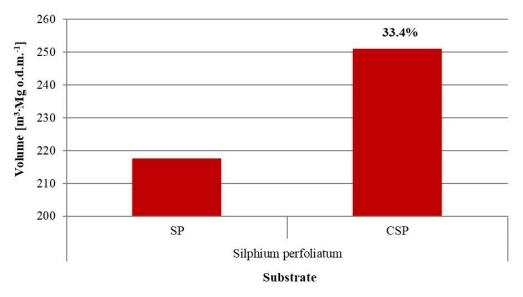


Figure 5. The cumulative methane production output from the non-comminuted and comminuted substrates per organic dry matter content.

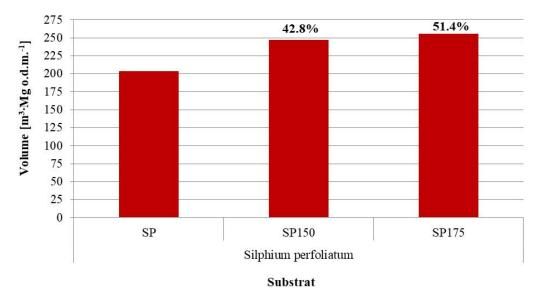


Figure 6. The cumulative methane production output from the non-extruded and extruded substrates per organic dry matter content.

The comminution of cup plants caused the methane yield per organic dry matter content to increase by 33.4%. The extrusion of cup plants at 175 °C resulted in the highest increase in the methane yield per organic dry matter content, i.e., 51.4%. The extrusion of cup plants at 150 °C increased the methane yield by 42.8%.

3.3. Pretreatment of Substrates-Comparison of Energy Effects

In order to assess the usefulness of comminution and extrusion, it is necessary to compare the amount of energy consumed by the pretreatment with the amount of energy generated in the increased production of methane. The energy balance of comminution and extrusion was always calculated for 1 Mg of organic dry matter. The mill and extruder efficiency values were taken from Table 4. The power of the extruder was 90 kW, whereas the power of the mill was 15 kW. The energy value of methane was assumed at 9.56 kWh·m⁻³, whereas the electrical efficiency of the cogeneration engine was assumed at 45%.

The energy balances of the comminution with the MB11C impact mill and extrusion with the E-1000 extruder were compared to select the most energy-efficient pretreatment of the plant substrates (Figure 7).

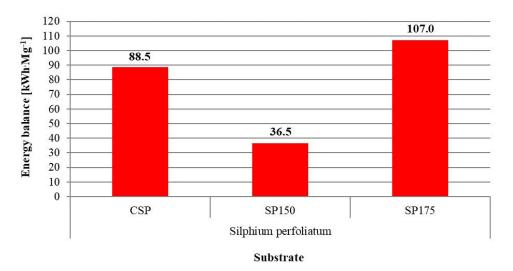


Figure 7. A comparison of the energy balances of the substrates comminuted with the MB11C impact mill and extruded with the E-1000 extruder.

The comparison of the energy effects of comminution with the MB11C impact mill and extrusion with the E-1000 extruder showed that the cup plants extruded at 175 $^{\circ}$ C yielded as much as 107 kWh per Mg, the comminuted substrates yielded 88.5 kWh per Mg, whereas the substrates extruded at 150 $^{\circ}$ C yielded only 36.5 kWh per Mg.

3.4. Energy Effects of Using Silphium perfoliatum L. for Biogas Production 3.4.1. Anaerobic Digestion of Silphium perfoliatum L.

The following processes were included in the energy balance: the comminution of raw material with the MB11C impact mill and the use of biogas for the production of electricity and heat in a cogeneration system. The calculations showed that the cup plant comminution process would consume $54.68 \text{ kWh} \cdot \text{Mg}^{-1}$.

The biogas yield test showed that 261.28 m³ of methane could be produced from 1 Mg of extruded biomass. The amount of electricity and heat that could be generated was calculated on the basis of information about the volume of methane produced, its calorific value of 9.56 kWh·m⁻³ and the assumptions that it was possible to use 45% of this energy to produce electricity and 30% to produce heat [38], which was not used for the anaerobic digestion process. The calculations showed that 1124 kWh of electricity and 749.35 kWh of heat could be generated from 1 Mg of extruded raw material.

After deducting the electricity consumed by extrusion, the calculations showed that 1069.32 kWh of electricity and 749.35 kWh of heat could be generated (Table 9, Figure 8).

NT.	D	Energy Input	Energy Output	Energy Balance [Energy
No.	Process	$kWh\cdot Mg^{-1}$	kWh∙Mg ⁻¹	Input-Energy Output]
1.	Comminution	54.68	-	
2.	Electricity production	-	1124	1 1471. 141
3.	Heat production	-	749.35	$kWh \cdot Mg^{-1}$
4.	Total electricity	54.68	1124	1069.32
5.	Total heat	-	749.35	749.35

Table 9. The energy balance of biogas generated from comminuted Silphium perfoliatum L.

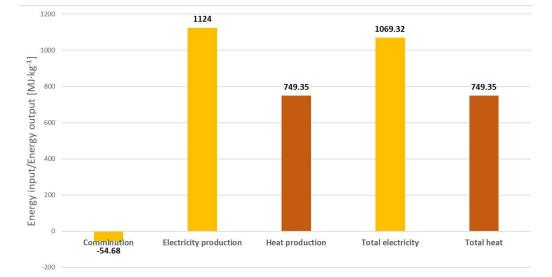


Figure 8. The energy balance of biogas produced from shredded Silphium perfoliatum L.

3.4.2. Anaerobic Digestion of Silphium perfoliatum L. Extruded at 150 °C

The following processes were included in the energy balance: the extrusion of raw material at 150 $^{\circ}$ C and the use of biogas for the production of electricity and heat in a

cogeneration system. The calculations showed that the extrusion of cup plants at 150 $^{\circ}$ C would consume 147.5 kWh·Mg⁻¹.

The biogas yield test showed that 206.02 m^3 of methane could be produced from 1 Mg of extruded biomass. The amount of electricity and heat that could be generated was calculated on the basis of information about the volume of methane produced, its calorific value of 9.56 kWh·m⁻³, and the assumptions that it was possible to use 45% of this energy to produce electricity and 30% to produce heat, which was not used for the anaerobic digestion process. The calculations showed that 886.3 kWh of electricity and 590.87 kWh of heat could be generated from 1 Mg of extruded raw material.

After deducting the electricity consumed by extrusion, the calculations showed that 738.8 kWh of electricity and 590.87 kWh of heat could be generated (Table 10, Figure 9).

N.	Datasa	Energy Input	Energy Output	Energy Balance [Energy
No.	Process	$kWh \cdot Mg^{-1}$	$kWh \cdot Mg^{-1}$	Input–Energy Output]
1.	Extrusion 150 °C	147.5	-	
2.	Electricity production	_	886.3	
3.	Heat production	-	590.87	$kWh \cdot Mg^{-1}$
4.	Total electricity	147.5	886.3	738.8
5.	Total heat	_	590.87	590.87

Table 10. The energy balance of biogas generated from Silphium perfoliatum L. extruded at 150 °C.

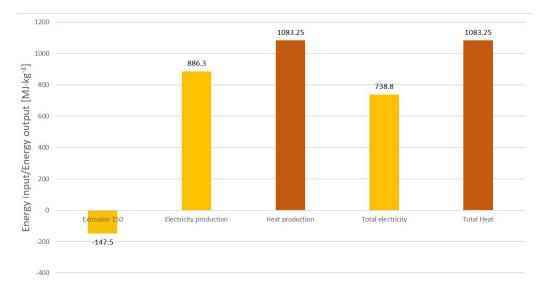


Figure 9. The energy balance of biogas produced from Silphium perfoliatum L. extruded at 150 °C.

3.4.3. Anaerobic Digestion of Silphium perfoliatum L. Extruded at 175 °C

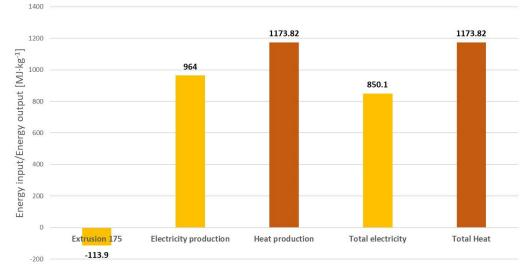
The following processes were included in the energy balance: the extrusion of raw material at 175 °C and the use of biogas for the production of electricity and heat in a cogeneration system. The calculations showed that the extrusion of cup plants at 175 °C would consume 113.9 kWh·Mg⁻¹.

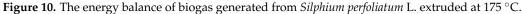
The biogas yield test showed that 224.09 m³ of methane could be produced from 1 Mg of extruded biomass. The amount of electricity and heat that could be generated was calculated on the basis of information about the volume of methane produced, its calorific value of 9.56 kWh·m⁻³, and the assumptions that it was possible to use 45% of this energy to produce electricity and 30% to produce heat, which was not used for the anaerobic digestion process. The calculations showed that 964 kWh of electricity and 641.35 kWh of heat could be generated from 1 Mg of extruded raw material.

After deducting the electricity consumed by extrusion, the calculations showed that 850.1 kWh of electricity and 641.35 kWh of heat could be generated (Table 11, Figure 10).

Table 11. The energy balance	nce of biogas generated	from Silphium perfoliatu	<i>m</i> L. extruded at 175 °C.
-------------------------------------	-------------------------	--------------------------	---------------------------------

No.	Energy Input		Energy Output	Energy Balance [Energy
No. Process	kWh·Mg ⁻¹ kWh		Input-Energy Output]	
1.	Extrusion 175 °C	113.9	-	
2.	Electricity production	-	964	1 1471. 141
3.	Heat production	-	641.35	$kWh \cdot Mg^{-1}$
4.	Total electricity	113.9	964	850.1
5.	Total heat	-	641.35	641.35





3.5. Energy Effects of Using Silphium perfoliatum L. for Combustion

The heat of combustion measured in the calorimetric test was $15.58 \text{ MJ} \cdot \text{kg}^{-1}$. The calorific value of the cup plants at a moisture content of 7.15% was $14.08 \text{ MJ} \cdot \text{kg}^{-1}$ (Figure 11).

The following processes were included in the energy balance: drying, comminution, fuel formation (pelletizing), and combustion. The pelletization process increases the biomass bulk density; therefore, reducing transportation and storage costs. In addition, providing better material feeding with less dust formation [39].

Due to the fact that the moisture content of the *Silphium perfoliatum* L. sample was 60%, it was necessary to determine the amount of energy necessary to dry the sample to a moisture content of 15%. The raw material moisture content of about 15% is necessary for the fuel formation process, and it also facilitates comminution. The calculations showed that 5.15 MJ (1432 kWh·Mg⁻¹) was necessary to dry 1 kg of the raw material due to the high energy consumption of the drying process.

15 of 20

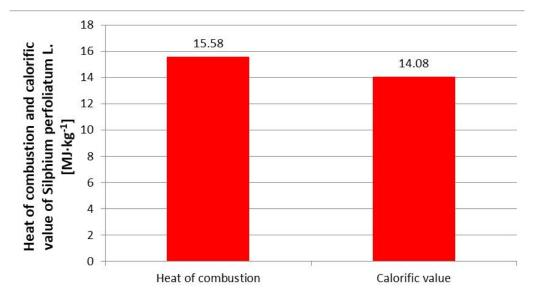


Figure 11. The heat of combustion and calorific value of *Silphium perfoliatum* L. at a moisture content of 7.15%.

The aforementioned MB11C impact mill was used for the calculations of the comminution process (Table 3). The calculations showed that the comminution process required 0.135 MJ·kg⁻¹ (37.5 kWh·Mg⁻¹). The energy consumption of the pelletizing process was determined for a granulator with a power of 22 kW and a capacity of about 450 kg·h⁻¹. The pelletizing of the comminuted raw material consumed 2.88 MJ·kg⁻¹ (800 kWh·Mg⁻¹).

The *Silphium perfoliatum* L. calorific value of $14.08 \text{ MJ} \cdot \text{kg}^{-1}$ and the biomass boiler efficiency of 80% were the values used to calculate the amount of energy generated in the combustion process. The combustion of the cup plants could generate $11.26 \text{ MJ} \cdot \text{kg}^{-1}$ (3127.78 kWh·Mg⁻¹). The energy gain from the processing of the cup plants into solid fuel and the combustion of this fuel would amount to 3095 MJ·kg⁻¹ (858.28 kWh·Mg⁻¹) (Table 12 and Figure 12).

No.	Process	Energy Input		Energy Output		Energy Balance [Energy	
		$MJ\cdot kg^{-1}$	$kWh \cdot Mg^{-1}$	$MJ\cdot kg^{-1}$	$kWh \cdot Mg^{-1}$	Input-Energy Output]	
1.	Drying	5.15	1432	-	-		
2.	Comminution	0.135	37.50	-	-		
3.	Pelletising	2.88	800.00	-	-	$MJ \cdot kg^{-1}$	$kWh \cdot Mg^{-1}$
4.	Combustion	-	-	11.26	3127.78		
	Total	5.715	1587.5	11.26	3127.78	3095	858.28

Table 12. The energy balance of the combustion of Silphium perfoliatum L.



16 of 20

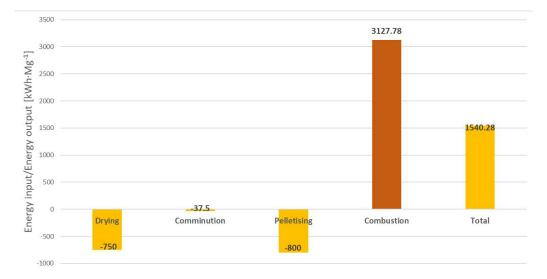


Figure 12. The energy balance of the combustion of Silphium perfoliatum L.

3.6. Error Analysis

The daily production of biogas was assessed by reading the neutral liquid level on the tank scale. One line on the scale corresponded to 10 cm³ of volume. The daily biogas production was read with this accuracy. When the amount of gas was smaller than 400 cm³, it was not removed because the analysis of its composition would be considerably burdened with error. The daily biogas production on the next day was determined by reading the total volume from several days and subtracting the volume read the day before. The possible error in the assessment of the cumulative amount of biogas should be understood as the product of the reading error and the number of readings followed by the removal of biogas and its analysis (Table 13).

Substrate	Number of Biogas Analyses	Total Maximum Error in Measurement of Amount of Biogas [cm ³]	Cumulative Biogas Yield [cm ³]	Percentage Error [%]
SP	11	110	5820	1.89
SP ₁₅₀	11	110	6570	1.67
SP ₁₇₅	11	110	7190	1.53

Table 13. The maximum errors of the cumulative amount of biogas.

4. Discussion

The comminution and extrusion of biomass facilitate the decomposition of lignocellulosic material by anaerobic bacteria. As a consequence of these pretreatment processes, more biogas is produced. Machining reduces the size of particles of processed material, which increases the specific surface area affected by microorganisms [40,41]. The degree of cellulose polymerization decreases, lignins become disintegrated, whereas celluloses and hemicelluloses are released. Machining combined with thermal processing (extrusion, steam explosion, irradiation) causes the initial hydrolysis of polysaccharides into simple sugars.

However, these processes require energy inputs that should be deducted from possible energy gains. The authors' earlier study on maize silage showed that despite the higher biogas yield obtained from extruded material, the energy balance of this technology was negative [32].

A lower amount of energy is generated from biogas because not all organic matter, especially lignin, is decomposed. Apart from that, machining causes an increase in temperature, which may result in the formation of anaerobic digestion inhibitors (furfural, hydroxymethylfurfural, levulinic acid, carboxylic acids). However, this inhibition occurs only at the beginning of anaerobic digestion because anaerobic bacteria are able to acclimatize in this environment [42].

Combustion results in the thermal decomposition of all matter, thanks to which more energy is produced. Biogas is a cleaner fuel than solid biofuels because methane is mainly combusted, and there are no mineral components which could be emitted during the combustion of solid biofuels [43]. Moreover, biogas is usually used in cogeneration systems, which simultaneously produce electricity and heat. Solid biofuels, such as pellets, are primarily used for the production of heat in central heating boilers. Electricity transmission is much easier, cheaper, and has lower losses than heat transmission [44].

Depending on the method of preparation of the input material (no pretreatment, comminution, extrusion at 150 °C, extrusion at 175 °C), the yield of methane from the cup plants amounted to 204 m³·Mg⁻¹ for the untreated raw material, 251 m³·Mg⁻¹ for the comminuted raw material, 244 m³·Mg⁻¹ for the raw material extruded at 150 °C, and 255 m³ Mg⁻¹ for the raw material extruded at 175 °C. Gansberger et al. [16] noted a methane yield of 260 m³·Mg⁻¹ in their study on *Silphium perfoliatum* L. However, they did not observe any influence of pretreatment on the methane yield. There was a certain difference in the methane yield caused by the site from which the raw material sample originated. There was a similar difference in the study conducted by von Cossel M. et al. [45], where the methane yield from *Silphium perfoliatum* L. amounted to 253.5 m³·Mg⁻¹.

The heat of combustion of *Silphium perfoliatum* L. amounted to 15.58 MJ·kg⁻¹, which was a satisfactory level for a solid biofuel. This value was lower than the heat of combustion of other plant fuels, such as camelina straw 18.50 MJ·kg⁻¹, crambe straw 17.94 MJ·kg⁻¹ [46] or miscanthus 18–20 MJ·kg⁻¹ [47], and for giant knotweed and Virginia mallow were 19.97 MJ·kg⁻¹ and 19.68 MJ·kg⁻¹ [48]. This means that *Silphium perfoliatum* L. is not a better fuel for combustion than other biomass fuels.

Bury et al. [49] assessed the possibility of growing *Silphium perfoliatum* L. as an energy crop. The researchers conducted a three-year study and noted the following results of the heat of combustion of cup plants: $14.59 \text{ MJ} \cdot \text{kg}^{-1}$ in the first year, $16.52 \text{ MJ} \cdot \text{kg}^{-1}$ in the second year, and $17.68 \text{ MJ} \cdot \text{kg}^{-1}$ in the third year. The results of the heat of combustion of *Silphium perfoliatum* L. in our study were comparable with other authors' findings.

5. Conclusions

The study showed that *Silphium perfoliatum* L. could be used for energy production both as a raw material for solid fuel and for anaerobic digestion.

The energy balance simulation showed that 1069 kWhe of electricity could be generated through the anaerobic digestion of 1 Mg of *Silphium perfoliatum* L. comminuted with an impact mill, 738.8 kWhe from 1 Mg of the raw material extruded at 150 °C, and as much as 850.1 kWhe from 1 Mg of the raw material extruded at 175 °C.

At the same time, the energy balance simulation showed the amount of heat that could be generated in the anaerobic digestion process. The calculations showed that 749.35 kWht of heat could be produced from 1 Mg of the raw material comminuted with an impact mill, 590.87 kWht from 1 Mg of the raw material extruded at 150 °C, and 641.35 kWht from 1 Mg of the raw material extruded at 175 °C.

The energy balance of the combustion of biofuel in the form of cup plant pellets showed that 858.28 kWht of heat could be produced from 1 Mg of the raw material. In comparison with the expected amount of heat from the biogas-powered cogeneration system, the combustion of solid biofuel generated a relatively low amount of heat due to the high energy consumption of the drying process and the agglomeration of the raw material for pellet production.

The approximate input of thermal energy for heating the digestion chamber was taken into account in the energy balance simulation. However, the amount of electricity consumed by the operation of the stirrers was not taken into account due to the multitude of designs and the resulting differences in energy inputs, which should additionally be divided into multiple digestions.

The production of thermal energy is constrained by its transmission. By contrast, the electricity generated in the anaerobic digestion process can be transmitted without significant losses. This is an unquestionable advantage that speaks in favour of using the cup plant biomass for biogas production. Additionally, due to the high moisture content in the raw material used in our study, anaerobic digestion is a more energy-efficient process.

Renewable energy production is one of the greatest challenges. Biomass is a suitable material to produce energy in the context of solid, liquid, and gaseous biofuels. For this reason, attention should be paid to the need to conduct research on not only the selection of new substrates but also the methods of their treatment.

Author Contributions: Conceptualization, K.W.; data curation, K.W. and M.H.; formal analysis, K.W., W.C., A.A.P. and M.H.; acquisition of funds, K.W. and W.C.; investigation, K.W. and A.A.P.; methodology, K.W. and M.H.; project administration, K.W. and W.C.; resources, K.W. and M.H.; supervision, A.A.P. and M.H.; validation, K.W. and M.H.; visualization, K.W., and M.H.; writing original draft, K.W. and W.C.; review and editing, K.W. All authors have read and agreed to the published version of the manuscript.

Funding: This research received no external funding.

Institutional Review Board Statement: Not applicable.

Informed Consent Statement: Not applicable.

Data Availability Statement: All data generated or analyzed during this study are included in this published article.

Acknowledgments: The publication was co-financed within the framework of the Ministry of Science and Higher Education programme "Regional Initiative Excellence" in the years 2019–2022, Project No. 005/RID/2018/19.

Conflicts of Interest: The authors declare no conflict of interest. The funders had no role in the design of the study, the collection, analyses or interpretation of data, the writing of the manuscript or the decision to publish the results.

References

- 1. Malico, I.; Nepomuceno Pereira, R.; Gonçalves, A.C.; Sousa, A.M.O. Current status and future perspectives for energy production from solid biomass in the European industry. *Renew. Sustain. Energy Rev.* **2019**, *112*, 960–977. [CrossRef]
- Eurostat. Energy, Transport and Environment Indicators; Publications Office of the European Union: Luxembourg, 2014; ISBN 9789279412561.
- 3. Chmielowiec, M. Biomasa jako źródło energii odnawialnej w Unii Europejskiej i w Polsce—Zagadnienia ekonomiczno—Prawne. *Energ. Gigawat* **2020**, *5*, 139–156.
- Venturini, G.; Pizarro-Alonso, A.; Münster, M. How to maximise the value of residual biomass resources: The case of straw in Denmark. *Appl. Energy* 2019, 250, 369–388. [CrossRef]
- Kowalczyk-Juśko, A.; Sławińska, M. Analysis of economic and environmental effects of wood burning in the domestic boiler. *Autobusy Technol. Eksploat. Syst. Transp.* 2012, 13, 181–184.
- Arce, M.; Saavedra, Á.; Míguez, J.; Granada, E.; Cacabelos, A. Biomass Fuel and Combustion Conditions Selection in a Fixed Bed Combustor. *Energies* 2013, 6, 5973–5989. [CrossRef]
- Mohammed, M.A.A.; Salmiaton, A.; Wan Azlina, W.A.K.G.; Mohammad Amran, M.S.; Fakhru'l-Razi, A.; Taufiq-Yap, Y.H. Hydrogen rich gas from oil palm biomass as a potential source of renewable energy in Malaysia. *Renew. Sustain. Energy Rev.* 2011, 15, 1258–1270. [CrossRef]
- Kumar, R.; Pandey, K.K.; Chandrashekar, N.; Mohan, S. Effect of tree-age on calorific value and other fuel properties of Eucalyptus hybrid. J. For. Res. 2010, 21, 514–516. [CrossRef]
- Álvarez-Álvarez, P.; Pizarro, C.; Barrio-Anta, M.; Cámara-Obregón, A.; Bueno, J.; Álvarez, A.; Gutiérrez, I.; Burslem, D. Evaluation of Tree Species for Biomass Energy Production in Northwest Spain. *Forests* 2018, 9, 160. [CrossRef]
- 10. Środowiska, M. Strategia Rozwoju Energetyki Odnawialnej; Polish Geothermal Assosiation (PGA): Warsaw, Poland, 2000.
- 11. Jabłoński, R. Rośliny energetyczne—Wyniki badań energetyczności. Czysta Energ. 2004, 10, 33–34.
- 12. Jarosz, Z. Potencjał energetyczny biomasy roślinnej i możliwości wykorzystania do celów energetycznych. Zesz. Nauk. SGGW W Warszawie Probl. Rol. Swiat. 2017, 17, 81–92. [CrossRef]

- Pilarski, K.; Pilarska, A.A.; Boniecki, P.; Niedbała, G.; Durczak, K.; Witaszek, K.; Mioduszewska, N.; Kowalik, I. The Efficiency of Industrial and Laboratory Anaerobic Digesters of Organic Substrates: The Use of the Biochemical Methane Potential Correction Coefficient. *Energies* 2020, 13, 1280. [CrossRef]
- 14. Wu, H.; Shang, H.; Guo, Y.; Zhang, H.; Wu, H. Comparison of different extraction methods of polysaccharides from cup plant (*Silphium perfoliatum* L.). *Process Biochem.* **2020**, *90*, 241–248. [CrossRef]
- Haag, N.L.; Nägele, H.-J.; Reiss, K.; Biertümpfel, A.; Oechsner, H. Methane formation potential of cup plant (*Silphium perfoliatum*). Biomass Bioenergy 2015, 75, 126–133. [CrossRef]
- 16. Gansberger, M.; Montgomery, L.F.R.; Liebhard, P. Botanical characteristics, crop management and potential of *Silphium perfoliatum* L. as a renewable resource for biogas production: A review. *Ind. Crops Prod.* **2015**, *63*, 362–372. [CrossRef]
- 17. Dehkhoda, A. Concentrating Lignocellulosic Hydrolysate by Evaporation and Its Fermentation by Repeated Fed-Batch Using Flocculating Saccharomyces Cerevisiae. Master's Thesis, University of Borås, Borås, Sweden, 2008.
- Pérez-Rodríguez, N.; García-Bernet, D.; Domínguez, J.M. Extrusion and enzymatic hydrolysis as pretreatments on corn cob for biogas production. *Renew. Energy* 2017, 107, 597–603. [CrossRef]
- Abraham, A.; Mathew, A.K.; Park, H.; Choi, O.; Sindhu, R.; Parameswaran, B.; Pandey, A.; Park, J.H.; Sang, B.-I. Pretreatment strategies for enhanced biogas production from lignocellulosic biomass. *Bioresour. Technol.* 2020, 301, 122725. [CrossRef]
- Fjørtoft, K.; Morken, J.; Hanssen, J.F.; Briseid, T. Pre-treatment methods for straw for farm-scale biogas plants. *Biomass Bioenergy* 2019, 124, 88–94. [CrossRef]
- 21. Höller, M.; Lunze, A.; Wever, C.; Deutschle, A.L.; Stücker, A.; Frase, N.; Pestsova, E.; Spiess, A.C.; Westhoff, P.; Pude, R. Meadow hay, *Sida hermaphrodita* (L.) Rusby and *Silphium perfoliatum* L. as potential non-wood raw materials for the pulp and paper industry. *Ind. Crops Prod.* **2021**, *167*, 113548. [CrossRef]
- 22. Rodriguez, C.; Alaswad, A.; Benyounis, K.Y.; Olabi, A.G. Pretreatment techniques used in biogas production from grass. *Renew. Sustain. Energy Rev.* 2017, *68*, 1193–1204. [CrossRef]
- Makowska, A.; Baranowska, H.M.; Michniewicz, J.; Chudy, S.; Kowalczewski, P.Ł. Triticale extrudates—Changes of macrostructure, mechanical properties and molecular water dynamics during hydration. J. Cereal Sci. 2017, 74, 250–255. [CrossRef]
- 24. Hendriks, A.T.W.M.; Zeeman, G. Pretreatments to enhance the digestibility of lignocellulosic biomass. *Bioresour. Technol.* 2009, 100, 10–18. [CrossRef] [PubMed]
- 25. *EN ISO 18134-3:2015;* Solid Biofuels—Determination of Moisture Content—Oven Dry Method Part 3: Moisture in General Analysis Sample. CEN (European Comitte for Standardisation): Brussels, Belgium, 2015.
- 26. BS EN 12879:2000; Characterization of Sludges. Determination of the Loss of Ignition of Dry Mass. British Standards Institution: London, UK, 2000.
- 27. BS EN 12176:1998; Characterization of Sludge. Determination of pH Value. British Standards Institution: London, UK, 1998.
- PN-R-04032:1998; Gleby i Utwory Mineralne. Pobieranie Próbek i Oznaczanie Składu Granulometrycznego. Polski Komitet Normalizacyjny (PKN): Warsaw, Poland, 1988.
- 29. Krzyżaniak, M.; Stolarski, M.J.; Waliszewska, B.; Szczukowski, S.; Tworkowski, J.; Załuski, D.; Śnieg, M. Willow biomass as feedstock for an integrated multi-product biorefinery. *Ind. Crops Prod.* 2014, *58*, 230–237. [CrossRef]
- DIN 51731; Testing of Solid Fuels—Compressed Untreated Wood—Requirements and Testing. Beuth Verlag GmbH: Berlin, Germany, 2012.
- Pilarski, K.; Pilarska, A.; Witaszek, K.; Dworecki, Z.; Żelaziński, T.; Ekielski, A.; Makowska, A.; Michniewicz, J. The Impact of Extrusion on the Biogas and Biomethane Yield of Plant Substrates. J. Ecol. Eng. 2016, 17, 264–272. [CrossRef]
- 32. Witaszek, K.; Pilarski, K.; Niedbała, G.; Pilarska, A.A.; Herkowiak, M. Energy Efficiency of Comminution and Extrusion of Maize Substrates Subjected to Methane Fermentation. *Energies* 2020, *13*, 1887. [CrossRef]
- DIN 38414-8; Deutsche Einheitsverfahren Zur Wasser-, Abwasser- und Schlammuntersuchung; Schlamm und Sedimente (Gruppe S); Bestimmung des Faulverhaltens (S 8). Beuth Verlag GmbH: Berlin, Germany, 1985.
- VDI 4630; Vergärung Organischer Stoffe Substratcharakterisierung, Probenahme, Stoffdatenerhebung, Gärversuche. VDI Verein Deutscher Ingenieure: Düsseldorf, Germany, 2016.
- Pilarska, A.A.; Pilarski, K.; Waliszewska, B.; Zborowska, M.; Witaszek, K.; Waliszewska, H.; Kolasiński, M.; Szwarc-Rzepka, K. Evaluation of biomethane yields from high-energy organic waste and sewage sludge: A pilot study for a wastewater treatment plant. *Environ. Eng. Manag. J.* 2019, *18*, 2023–2034. [CrossRef]
- DIN 51900-2:2003-05; Prüfung Fester und Flüssiger Brennstoffe—Bestimmung des Brennwertes mit dem Bomben-Kalorimeter und Berechnung des Heizwertes—Teil 2: Verfahren mit Isoperibolem Oder Static-Jacket Kalorimeter. Beuth Verlag GmbH: Berlin, Germany, 2003; 11.
- 37. *ISO 29541:2010;* Solid Mineral Fuels—Determination of Total Carbon, Hydrogen and Nitrogen Content—Instrumental Method. International Organization for Standardization: Geneva, Switzerland, 2010.
- Pająk, S. Parametry eksploatacyjne układów kogeneracyjnych opartych na silnikach gazowych—Deklaracje a rzeczywistość. Nowa Energ. 2014, 2–3, 43–52.
- Gilbert, P.; Ryu, C.; Sharifi, V.; Swithenbank, J. Effect of process parameters on pelletisation of herbaceous crops. *Fuel* 2009, *88*, 1491–1497. [CrossRef]
- Silva, G.G.D.; Couturier, M.; Berrin, J.-G.; Buléon, A.; Rouau, X. Effects of grinding processes on enzymatic degradation of wheat straw. *Bioresour. Technol.* 2012, 103, 192–200. [CrossRef]

- 41. Miao, Z.; Grift, T.E.; Hansen, A.C.; Ting, K.C. Energy requirement for comminution of biomass in relation to particle physical properties. *Ind. Crops Prod.* **2011**, *33*, 504–513. [CrossRef]
- Bauer, A.; Lizasoain, J.; Theuretzbacher, F.; Agger, J.W.; Rincón, M.; Menardo, S.; Saylor, M.K.; Enguídanos, R.; Nielsen, P.J.; Potthast, A.; et al. Steam explosion pretreatment for enhancing biogas production of late harvested hay. *Bioresour. Technol.* 2014, 166, 403–410. [CrossRef]
- Qian, Y.; Sun, S.; Ju, D.; Shan, X.; Lu, X. Review of the state-of-the-art of biogas combustion mechanisms and applications in internal combustion engines. *Renew. Sustain. Energy Rev.* 2017, 69, 50–58. [CrossRef]
- 44. Huang, B.; Zheng, C.; Sun, Q.; Hu, R. Optimal Economic Dispatch for Integrated Power and Heating Systems Considering Transmission Losses. *Energies* **2019**, *12*, 2502. [CrossRef]
- von Cossel, M.; Amarysti, C.; Wilhelm, H.; Priya, N.; Winkler, B.; Hoerner, L. The replacement of maize (*Zea mays* L.) by cup plant (*Silphium perfoliatum* L.) as biogas substrate and its implications for the energy and material flows of a large biogas plant. *Biofuels Bioprod. Biorefin.* 2020, 14, 152–179. [CrossRef]
- Krzyżaniak, M.; Stolarski, M.J.; Graban, Ł.; Lajszner, W.; Kuriata, T. Camelina and Crambe Oil Crops for Bioeconomy—Straw Utilisation for Energy. *Energies* 2020, 13, 1503. [CrossRef]
- 47. Baxter, X.C.; Darvell, L.I.; Jones, J.M.; Barraclough, T.; Yates, N.E.; Shield, I. Miscanthus combustion properties and variations with Miscanthus agronomy. *Fuel* **2014**, *117*, 851–869. [CrossRef]
- Papamatthaiakis, N.; Laine, A.; Haapala, A.; Ikonen, R.; Kuittinen, S.; Pappinen, A.; Kolström, M.; Mola-Yudego, B. New energy crop alternatives for Northern Europe: Yield, chemical and physical properties of Giant knotweed (*Fallopia sachalinensis* var. /Igniscum') and Virginia mallow (*Sida hermaphrodita*). *Fuel* 2021, 304, 121349. [CrossRef]
- 49. Bury, M.; Możdżer, E.; Kitczak, T.; Siwek, H.; Włodarczyk, M. Yields, Calorific Value and Chemical Properties of Cup Plant *Silphium perfoliatum* L. Biomass, Depending on the Method of Establishing the Plantation. *Agronomy* **2020**, *10*, 851. [CrossRef]