



# Article Pilates and Cognitive Stimulation in Dual Task an Intervention Protocol to Improve Functional Abilities and Minimize the Rate of Age-Related Cognitive Decline in Postmenopausal Women

Daniel José Fontel da Silva <sup>1,2</sup>, Juliana Lima Torres <sup>2</sup>, Luiza Pimentel Ericeira <sup>2</sup>, Naina Yuki Vieira Jardim <sup>2</sup>, Victor Oliveira da Costa <sup>2</sup>, Josilayne Patrícia Ramos Carvalho <sup>1,2</sup>, Paola Geaninne Reis Corrêa <sup>2</sup>, João Bento-Torres <sup>1,2</sup>, Cristovam Wanderley Picanço-Diniz <sup>2</sup> and Natáli Valim Oliver Bento-Torres <sup>1,2,\*</sup>

- <sup>1</sup> Graduate Program in Human Movement Sciences, Federal University of Pará, Belém 66075-110, Brazil
- <sup>2</sup> Neurodegeneration and Infection Research Laboratory, Institute of Biological Science, João de Barros Barreto University Hospital, Federal University of Pará, Belém 66073-005, Brazil
- \* Correspondence: natalivalim@ufpa.br



Citation: da Silva, D.J.F.; Torres, J.L.; Ericeira, L.P.; Jardim, N.Y.V.; da Costa, V.O.; Carvalho, J.P.R.; Corrêa, P.G.R.; Bento-Torres, J.; Picanço-Diniz, C.W.; Bento-Torres, N.V.O. Pilates and Cognitive Stimulation in Dual Task an Intervention Protocol to Improve Functional Abilities and Minimize the Rate of Age-Related Cognitive Decline in Postmenopausal Women. *Int. J. Environ. Res. Public Health* **2022**, 19, 13333. https://doi.org/ 10.3390/ijerph192013333

Academic Editor: Carmen Amezcua Prieto

Received: 8 September 2022 Accepted: 8 October 2022 Published: 16 October 2022

**Publisher's Note:** MDPI stays neutral with regard to jurisdictional claims in published maps and institutional affiliations.



**Copyright:** © 2022 by the authors. Licensee MDPI, Basel, Switzerland. This article is an open access article distributed under the terms and conditions of the Creative Commons Attribution (CC BY) license (https:// creativecommons.org/licenses/by/ 4.0/). Abstract: It is already known the effectiveness of Pilates training on cognitive and functional abilities. It is also known that dual-task exercise and cognitive stimuli improve cognition and functional capacity. However, no previous report combined cognitive stimuli and Pilates in dual task and measured its effects on the cognitive and physical performances of postmenopausal women. Objective: To apply an interventional dual-task (PILATES-COG) protocol and to evaluate its influence on memory, language, and functional physical performances on healthy, community-dwelling postmenopausal older women. Methods: 47 women with amenorrhea for at least 12 months participated in this study. Those allocated on the PILATES-COG group underwent a 12-week, twice a week regimen of 50 min sessions of simultaneous mat Pilates exercise program and cognitive tasks. Cognitive and physical functional performance were assessed. Two-way mixed ANOVA was used for data analysis, and Bonferroni post hoc tests were used for within- and between-group comparisons. Results: The PILATES-COG group showed significant improvement after the intervention in semantic verbal fluency (p < 0.001;  $\eta \rho^2 = 0.268$ ), phonological verbal fluency (p < 0.019;  $\eta \rho^2 = 0.143$ ), immediate memory (p < 0.001;  $\eta \rho^2 = 0.258$ ), evocation memory ( $p < 0.001 \eta \rho^2 = 0.282$ ), lower-limb muscle strength  $(p < 0.001; \eta \rho^2 = 0.447)$ , balance  $(p < 0.001; \eta \rho^2 = 0.398)$ , and dual-ask cost  $(p < 0.05; \eta \rho^2 = 0.111)$ assessments on healthy, community-dwelling postmenopausal older women. Conclusion: This is the first report of a feasible and effective approach using Pilates and cognitive stimulation in dual task for the reduction of age-related cognitive decline and the improvement of physical functional performance in healthy postmenopausal women.

**Keywords:** multitasking behavior; exercise movement technique; cognition; physical functional performance; Pilates; postmenopause; preventive care; rehabilitation techniques

# 1. Introduction

Multiple variables contribute to age-related cognitive decline, but significant individual variability is observed [1] as a function of differential influences of nutrition [2], physical activity [1,3], social engagement [4], genetic variability [5], and epigenetic changes [6]. To amplify cognitive performance or mitigate the rate of age-related cognitive decline, social interaction, regular physical activity, and cognitive stimulation have been used [1,4]. There is no consensus, however, about type and duration of exercise programs to improve or mitigate cognitive decline [7,8] and yet less is known about the combined effects of exercise and cognitive stimuli in dual task to improve cognition and functional capacity in healthy [9–12] or unhealthy [13–15] older adults.

It is important to highlight that many activities of daily living (ADL) are performed as dual task and that performing two task simultaneously demands cognitive and motor skills [16] and places higher demands on dynamic balance [17]. The secondary cognitive task seems to interfere on the primary motor task [18]: the dual-task cost (DTC). DTC increases with aging, affecting mobility and cognitive performance [19,20], and dual-task gait performance in older adults is now suggested as a predictive tool for cognitive impairment [21].

The dual task training—combining a motor and a cognitive task simultaneously seem to be more beneficial for balance, postural control, and cognition and for reducing risk of falls than the practice of exercise performed alone or sequentially [9,22–26]. Different exercise modalities have been investigated on dual-task interventions [9,23,27,28], but there are no studies exploring Pilates as physical exercise and cognitive stimulation in a dual-task paradigm.

Recent analysis on the effects of mat Pilates among older adults showed benefits of its practice for dynamic balance [29,30], lower limb muscle strength [31], hip and lower back flexibility [32], and cardiorespiratory fitness [33].

Due to the safeness, adaptability, and promising exercise approach of Pilates for muscle strength, balance, functional mobility, and postural stability in older adults [31,34,35]; because it shows good acceptance and adherence by older adults, especially female patients [36,37]; and considering that there are no published studies on Pilates in dual task, the main aim of this study was to evaluate the effects of a dual-task intervention based on mat Pilates exercises and multidomain cognitive stimulation on the cognitive and physicalfunctional performance of postmenopausal older women. Our hypothesis was that a Pilates dual-task intervention would improve memory, balance, lower limb muscle strength, and mobility and reduce the cost of dual-task performance in older women.

#### 2. Materials and Methods

# 2.1. Trial Design

This study was a nonrandomized clinical trial designed to assess the effects of an intervention protocol composed of mat Pilates and multisensory cognitive stimulation (PILATES-COG) in dual task on cognitive and physical functional performance of postmenopausal older women. This study was approved by the Institutional Review Board— Hospital Universitario João de Barros Barreto (No. 2146662) and was registered at the Brazilian Registry of Clinical Trials (UTN code: U1111-1237-6670).

#### 2.2. Eligibility Criteria

Healthy community-dwelling women who were amenorrheic for 12 or more months were invited to participate by advertisement at churches, social media, and senior centers. The inclusion criteria allowed the participation of women aged 50 years or older, with normal scores on the Mini Mental State Examination (MMSE) adjusted for schooling [38] and a report of a sedentary lifestyle for at least 6 months.

Participants were excluded if they reported previous stroke; balance and/or coordination disorders; physical limitation to exercises practices [32]; or use of medications that may compromise cognitive and functional performance or depression, assessed by Geriatric Depression Scale (GDS-5) [39].

#### 2.3. PILATES-COG Protocol and Control Group

Mat Pilates exercises associated with multisensory cognitive stimulation PILATES-COG group were compared with a control group. The PILATES-COG protocol consisted of 24 group sessions, twice a week, 50 min each. Participants were organized in classes of a maximum of 10 participants to ensure appropriated supervision and orientation to each participant.

Each intervention session was conducted by two certified physical therapists with previous experience in the Pilates method. Additionally, an undergrad student supported the sessions as an assistant. Verbal command and individual feedback for the correct and safe motor and cognitive task execution were systematically provided. The exercises

chosen for this protocol focused on dynamic balance, hip and lower back flexibility, and trunk and upper and lower limb strength training [32]. Sessions were divided into three phases: warm-up phase with global stretching (5 min); strengthening and flexibility phase with global strength and flexibility exercises (40 min; 2 sets of 8–12 repetitions); and cooldown/relaxation phase with breathing exercises and massage delivered by the therapists with a Bobath ball (5 min) [36,37].

The participants used balls, sticks, circles, and their own body weight as exercise load. Participants were instructed to exercise to their self-limits. Personalized adaptations were made by the physical therapist to ensure the best movement execution according to their own capacities, maintaining the same exercise goal to all participants. Load progressions were adapted to each individual and established through exercise adjustments to increase its difficulty face an adequate performance or improvement on execution. For example, Shoulder Bridge was initially carried out with full lower limb support and progressed for one leg support and later using an unstable surface like the Bobath ball for leg support.

The simultaneous cognitive stimulation protocol was applied during strengthening and flexibility phase, and it was based on previous protocols published elsewhere [9,40]. The cognitive task involved memory, speech, verbal fluency, visual and auditory stimuli, attention, and inhibition. The detailed protocol is shown in Table 1.

The control group (Control) participants received educational materials on healthrelated topics. Physical activity levels were assessed with the International Physical Activity Questionnaire (IPAQ) [41]. Both groups performed assessment sessions before and after 12 weeks [31,36,37], and they were instructed to maintain their daily routines.

Session	Pilates Exercise	Cognitive Training Simultaneous to Exercise	
1 & 2	One Leg Circles, One Leg Up and Down, Side Kicks Up and Down, Side Kick Inner Thigh Lift, Knee to Chest, Shoulder Bridge.	A participant started a grocery store shopping list sequence saying: "I went to the grocery and bought an " (e.g., apple). The closest participant was asked to repeat the previous statement and add a new item to the shopping list. The process was continuous and items cumulative until everyone in the group had contributed.	
3 & 4	Spine and Hamstring Stretch (Standing), Squat + shoulder flexion, One Leg Circles with a stick (Standing), Side Kicks (Hip abduction), Shoulder bridge, Shoulder Bridge with gluteal lift, leg circles and leg Up and Down.	The participants had to speak three words, and then make simple arithmetical task, and then recall the three words previously said.	
5&6	Shoulder bridge with a ball, leg circles, Leg Up and Down, Bird Dog, roll over and dorsal extension	Serial addition and subtraction calculations of 3, 5, and 7.	
7 & 8	Shoulder bridge with a ball, hip flexion holding ball, push-ups with knee support, air squat, leg Up and Down with hip extension (airplane), lunge with a stick	The participants were encouraged to speak letters from the alphabet, intercalate, and/or try listing objects from different rooms of a house.	
9 &10	Single Leg Stretch, Leg Inclination, Plank, Rolling Back Down, Plank with Leg lift, spine stretch with stick	The group was asked to listen and pay attention to a song and to complete the lyrics after it was paused. Participants were also asked to mention words present in the lyrics.	
11 & 12	Double Leg Stretch, Hip Abduction, Knee Flexion and Extension with Ball, Spine Stretch with a stick	Participants were engaged in a collaborative storytelling. A participant initiated a new story, continued by others one by one	
13 & 14	Double Leg Stretch with a ball (roll over), Leg Inclination with a ball, Plank, Plank with leg-lift, Lunge with a ball and stick, Spine Stretch with a stick, Bird Dog, Squats with a ball and shoulder flexion.	A participant started a sequence of grocery store shopping list saying: "I went to the grocery and bought an " (e.g., apple). The closest participant was asked to repeat the previous statement and add a new item to the shopping list. The process was continuous and items cumulative until everyone in the group had contributed.	

Table 1. Dual-task Intervention program protocol.

Session	Pilates Exercise	Cognitive Training Simultaneous to Exercise		
15 & 16	Bird Dogs, Plank with a ball, Hip Flexion with extended leg with a ball, Lunge with ball, rolling back, one leg circle, double leg circle	Verbal fluency task: the participants were instructed do evoke as many words as they could remember. The categories were fruits, animals, house objects, or personal names.		
17 & 18	Shoulder bridge with leg lift, single leg stretch, spine stretch with a stick, Leg Pull Front, Hip Abduction, Knee Flexion and Extension with ball, Swan, and Swimming	Stroop Test—A word list was displayed. The participants had to read the names of the words instead of their colors.		
19 & 20	Bird Dog with a ball, roll up, spine stretch with a stick, single leg stretches, Side Plank, Lunge with a Stick	During the exercise, newspaper news was read out loud by the researchers followed by questions to the participants regarding the information.		
21 & 22	Plank with arms on a ball, knee extension sitting on a ball, lunge with a stick, bird dog, squat, and shoulder flexion	Based on researcher tips, participants were asked to guess personal names, song, or objects names.		
23 & 24	Knee Flexion and Extension with a ball between the calves, leg inclination with a ball, lunges, squat with the back on the wall.	During the exercise, newspaper news was read out loud by the researchers followed by questions to the participants regarding the information. This activity was intercalated with a serial subtraction by multiples of 6, 7 and 8.		

#### Table 1. Cont.

#### 2.4. Primary Outcome

The cognitive performance was defined as the primary outcome. Memory and language were assessed with the Word List Memory test from the Battery Consortium to Establish a Registry for Alzheimer's Disease (CERAD) and Semantic (SVF) and Phonological (PVF) Verbal Fluency test, respectively. These tests were previously used to assess memory and language functions in older adults [42–44].

The CERAD word list was used to assess episodic verbal memory (immediate memory and word list delayed recall) and recognition memory. Briefly, for immediate memory assessment, a researcher read aloud a 10-word list, and then participant was asked to evoke as many words as possible, scoring 1 point for each correct one. This procedure was repeated two more times, and the final score was calculated by sum of the three attempts score. The reference cut-off score is 13 points. For the word list delayed recall (evocation memory) assessment, the participant was asked to recall the previous wordlist after a 5-min interval. Each recovered word scored 1 point, for a maximum of 10, with a cut-off score of 3 points. For the recognition memory assessment, a researcher read a list of 20 words, including the 10 words from the initial list and 10 new words. Participant was asked to identify the words from the original list. The cut-off score is 7 points. The criteria to assess CERAD word tests were based on previous norms published elsewhere [45].

Semantic verbal fluency (SVF) was calculated from the average number of words evoked from animal and fruits categories. For each category, participant was asked to mention as many fruits or animal as she could remember for 60 s. The same procedure was made for the Phonological Verbal Fluency (PVF) assessment, for words with the initial sound "A" or "F" as categories. The cut-off points for both fluency tests adjusted to schooling were: <9 points for illiterate, <12 (1–7 years), and <13 (7 years) [43].

#### 2.5. Secondary Outcome

Physical functional performance was defined as the secondary outcome. It included lower-limb strength (30-s Chair Stand Test—30 CST), balance (mini Balance Evaluation Systems Test—mini-BESTest), functional mobility (TUG and TUG with dual-task—TUGDT), and Dual-task cost (%) [12,46–49].

To perform 30 CST, participant was required to seat in an armless chair, with hips, knees, and ankles positioned at a 90° angle and arms crossed in front of the torso. Participant

was asked to stand up and sit as many times as possible for 30 s. The number of all completed stand and sit movements was registered. More repetitions indicates better performance (higher lower-limb strength resistance) [49]. Reference mean values for middle aged and older women with age range from 55–64 years is 12.7 repetitions; 65–74 years is 10.7 repetitions; 75–84 years is 9.2 repetitions [50].

The mini-BESTest assesses dynamic balance in a 10 to 15 min examination and contains 14 items divided into four sections: anticipatory postural adjustments; postural responses; sensory orientation; and balance during gait. Each item scores from 0 (worst performance) to 2 points (best performance), resulting in a total score of 28 points. Performance lower than 22 points are indicative of higher fall risk, and higher than 27 low fall risk [51,52].

Functional mobility was assessed with TUG, a practical and useful tool capable of measuring balance and functional performance [48,49]. For TUG assessments, participants were initially positioned as described for 30 CST and instructed to rise from the armless chair, walk 3 m, and return to sit position. A shorter completion time indicates better performance, and the score of 13.5 s is often used as the cut-off point to indicate higher fall risk in older adults [53]. The test was performed twice, and the best performance was used for statistical analysis.

Functional mobility in the dual-task context was assessed with the TUGDT [20,54]. In addition to the commands described for the TUG, participants were asked to speak aloud names of animals while performing the test. Previous data reported elsewhere [20] showed the TUGDT completion time varied from 10.97 and 11.66 s among healthy older adults. Two trials were performed, and the fastest one was used for statistical analysis.

We also estimated the dual-task cost (DTC), which measures the impact from the interaction between motor and cognitive task, currently used as a task abilities indicator [47]. We calculated DTC using formula (1), in which the single- and dual-task times were the time spent on TUG and TUG-DT, respectively; higher score indicates worse performance on the dual task than the single task. DTC ranged from 20 to 30% among middle-aged adults (40–55 years old) and 30 to 40% among older adults (65–85 years old) on TUG combined with serial subtractions of 3 and 7 respectively [20].

 $DTC = (Dual Task Time - Single Task Time) / (Single Task Time) \times 100\%$ (1)

#### 2.6. Sample Size

Sample size was calculated using G-Power 3.1 software. The required sample was determined based on data reported elsewhere [36]. Considering their later findings of small-to-moderate effect sizes for cognitive and functional abilities after a Pilates program with postmenopausal women, we estimated an effect size of f = 0.25. Statistical power of 0.90% and a significance level of 95% were applied, resulting in a total sample size estimation of 46 participants.

# 2.7. Allocation

The allocation was made by convenience. Participants had the opportunity to choose to take part in the PILATES-COG group or the control group based on their transport possibilities and personal commitment with the session schedule [9]. Participants received proper explanations about the research aims, procedures, and periods, and they signed written informed consent before initial assessments. First, all the cognitive followed by physical functional performance assessments were completed on the same day, before and after the intervention period.

#### 2.8. Statistical Analyses

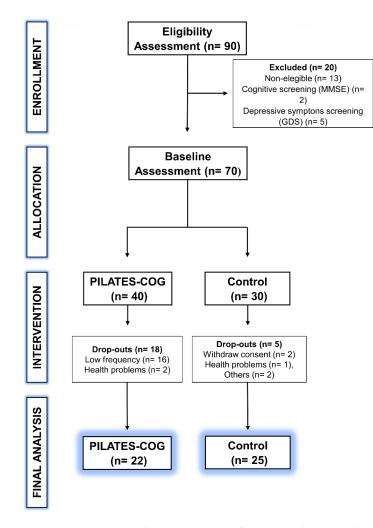
We carried out statistical analysis using IBM SPSS Statistics software, version 20 (Armonk, NY, USA: IBM Corporation). Student's t tests for independent groups were calculated to compare age and education between groups. The Shapiro–Wilk test was applied, and extreme outliers were removed if necessary to achieve normality distribution. Levene's

test of equality of variances was applied to verify the homogeneity of variances. After checking these assumptions, we did remove outliers for TUG, TUG-DT, and dual-task cost.

Two-way mixed ANOVA was applied to analyze the main effects of the two independent variables ("Time" and "Group") and to analyze possible interactions ("Time" x"Group") on the dependent variable (cognitive and balance performance). In case of interactions, one-way ANOVA was conducted for each independent variable to check simple main effects. In this study, the results from one-way and two-way mixed ANOVA were consistent, so we adopted the latter. Bonferroni post hoc tests were performed to analyze the differences between (PILATES-COG × Control) and within subjects (Pre- × Post-intervention). Effect sizes were calculated as partial eta squared ( $\eta\rho^2$ ) for within-group effects and described as small ( $\eta\rho^2 = 0.01$ ), medium ( $\eta\rho^2 = 0.06$ ), or large ( $\eta\rho^2 = 0.14$ ) [55].

# 3. Results

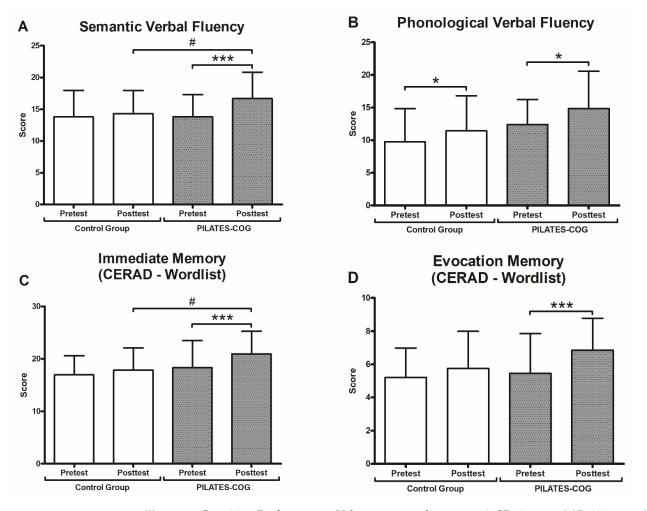
A total of 47 participants (PILATES-COG: 22 participants; Control: 25 participants) aged between 53 to 83 years old completed assessments and were included in the statistical analysis (Figure 1). Participants of Pilates group had 100% attendance on intervention sessions. Groups were matched by age (PILATES-COG:  $66.92 \pm 5.49$  years of age; Control:  $66.09 \pm 8.47$  years of age) and education (PILATES-COG:  $8.88 \pm 4.34$  years of education; Control:  $10.09 \pm 3.83$  years of education) (Table 2). Both groups were composed mainly by widow (PILATES-COG: 22.7%; Control: 52%) and married women (PILATES-COG: 59.1%; Control: 32%). No adverse effects or complications related to the intervention occurred.



**Figure 1.** Study Flowchart. Contains information about enrollment, allocation, and inclusion of participants for data analysis.

# 3.1. Cognitive Performance Results

The primary outcome results showed a positive influence of Pilates on language (SVF and PFV) and memory (immediate memory and delayed recall) functions (Figure 2).



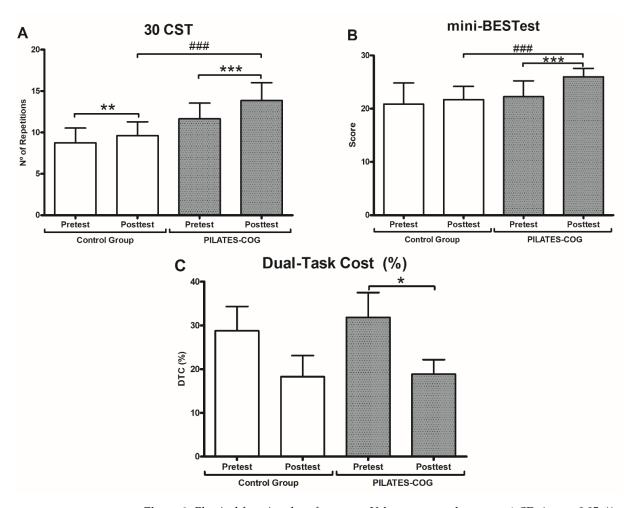
**Figure 2.** Cognitive Performance. Values presented as mean  $\pm$  SD. \* = p < 0.05; \*\*\* = p < 0.001 (Pre × Post Test). # = p < 0.05 (Post × Post Test). CERAD = Consortium to Establish a Registry for Alzheimer's Disease. (**A**,**B**) Verbal Fluency. (**C**) Immediate Memory. (**D**) Evocation Memory.

Main effects of time were found for both semantic ( $F_{(1,37)} = 11.498$ , p = 0.002,  $\eta p^2 = 0.237$ ) and phonological fluency ( $F_{(1,36)} = 10.702$ , p = 0.002,  $\eta p^2 = 0.229$ ). A group × time interaction was found only for SVF ( $F_{(1,37)} = 6.256$ , p = 0.017,  $\eta p^2 = 0.145$ ). PILATES-COG improved performance after the intervention for SFV (p = 0.01;  $\eta p^2 = 0.268$ ) and PFV (p = 0.019;  $\eta p^2 = 0.143$ ) while Control showed improvements for PFV (p = 0.036;  $\eta p^2 = 0.116$ ) but not for SVF (p = 0.462;  $\eta p^2 = 0.015$ ).

Main effects of time were found for immediate memory ( $F_{(1,45)} = 14.807$ , p < 0.001,  $\eta p^2 = 0.248$ ) and evocation memory ( $F_{(1,44)} = 17.272$ , p = 0.0001,  $\eta p^2 = 0.282$ ) but not for recognition memory. PILATES-COG improved performance after the intervention for immediate (p < 0.001;  $\eta p^2 = 0.258$ ) and evocation memory (p < 0.001;  $\eta p^2 = 0.282$ ) but not for the recognition memory (p = 0.118;  $\eta p^2 = 0.055$ ). The control group did not change over time for any CERAD Battery measures (immediate memory: p = 0.166; evocation memory: p = 0.102; recognition memory: p = 0.545).

# 3.2. Physical Functional Performance Results

Two-way mixed ANOVA showed improvements in lower-limb muscle strength, dynamic balance, and reduction of DTC (%) (Figure 3).



**Figure 3.** Physical functional performance. Values presented as mean  $\pm$  SD. \* = p < 0.05; \*\* = p < 0.01; \*\*\* = p < 0.001 (Pre × Post Test). ### = p < 0.01 (Post × Post Test). 30 CST = 30 s Sit-To-Stand Test. (A) Lower-Limb Muscle Strength. (B) Dynamic Balance. (C) Dual-Task Cost (%).

For lower-limb muscle strength, main effects of time ( $F_{(1,35)} = 34.093$ , p < 0.001,  $\eta p^2 = 0.493$ ), group ( $F_{(1,35)} = 39.675$ , p < 0.001,  $\eta p^2 = 0.531$ ), and group x time interaction ( $F_{(1,35)} = 7.839$ , p = 0.008,  $\eta p^2 = 0.161$ ) were detected, which means that this variable changed differently at each group over time. Post hoc analyses showed significant increases from baseline in 30 CST performance for both PILATES-COG (p < 0.001;  $\eta p^2 = 0.447$ ) and Control (p = 0.011;  $\eta p^2 = 0.170$ ).

For balance assessment with mini-BESTest, results showed main effects of time ( $F_{(1,41)} = 19.999$ , p < 0.001,  $\eta p^2 = 0.328$ ), group ( $F_{(1,41)} = 16.134$ , p = p < 0.001,  $\eta p^2 = 0.282$ ), and the group × time interaction ( $F_{(1,41)} = 6.482$ , p = 0.015,  $\eta p^2 = 0.156$ ). Dynamic balance was improved for the PILATES-COG (p < 0.001;  $\eta p^2 = 0.398$ ), and no changes were detected for the control group (p = 0.249;  $\eta p^2 = 0.032$ ).

Regarding the functional mobility assessments, main effects of group for TUG ( $F_{(1,39)} = 81.549$ , p < 0.001,  $\eta p^2 = 0.676$ ) and TUG-DT ( $F_{(1,36)} = 20.424$ , p < 0.001,  $\eta p^2 = 0.362$ ) were found, however no pre-post intervention changes were detected for neither PILATES-COG (TUG: p = 0.973; TUG-DT: p = 0.234) or Control groups (TUG: p = 0.731; TUG-DT: p = 0.167).

The results for the dual-task costs showed main effects of time ( $F_{(1,36)} = 6.971$ , p = 0.012,  $\eta p^2 = 0.162$ ). Post hoc analysis indicated improvements in dual-task ability for PILATES-COG (p = 0.041;  $\eta p^2 = 0.111$ ) with a reduction of 12.97% on dual-task cost. Control did not have a significant DTC change over time (p = 0.112).

Index	Group	Pre- Intervention	Post-Intervention	CI 95%	$\eta \rho^2$	Interaction (F)	Time (F)	Group (F)
Semantic Verbal Fluency	PILATES-COG	$13.78\pm3.51$	$16.96 \pm 4.14$ ***#	1.428-4.929	0.268	6.256 *	11.498 **	1.268
(SVF)	Control	$13.80\pm4.18$	$14.28\pm3.66$	1.790 - 0.830	0.015			
Phonological Verbal	PILATES-COG	$12.39\pm3.81$	$14.85 \pm 5.69$ *	0.429-4.500	0.143	0.200	10.702 **	3.672
Fluency (PVF)	Control	$9.75\pm5.04$	$11.41 \pm 5.36$ *	0.112-3.221	0.116	0.399		
Immediate Memory	PILATES-COG	$18.32\pm5.16$	$20.95 \pm 4.29$ ***#	1.294-3.979	0.258	3.694	14.807 ***	3.583
(CERAD-Wordlist)	Control	$16.96\pm3.61$	$17.84 \pm 4.23$	-0.379 - 2.139	0.042			
Evocation Memory	PILATES-COG	$5.45\pm2.40$	$6.86 \pm 1.91$ ***	0.726-2.092	0.282	3.415	17.272 ***	1.420
(CERAD-Wordlist)	Control	$5.21 \pm 1.76$	$5.75\pm2.23$	-0.113 - 1.196	0.060			
Recognition Memory	PILATES-COG	$8.41 \pm 1.50$	$8.86 \pm 1.16$	-0.120 - 1.030	0.055	0.531	2.474	0.132
(CERAD-Wordlist)	Control	$8.42 \pm 1.61$	$8.58 \pm 1.41$	-0.384 - 0.717	0.008			
Lower-limb strength	PILATES-COG	11.64 $\pm$ 1.90 $^+$	$13.86 \pm 2.14$ *** <sup>###</sup>	1.369-3.060	0.447	6.482 *	34.093 ***	39.675 ***
(CSTS 30)	Control	$8.74 \pm 1.78$	$9.61 \pm 1.67^{*}$	0.210-1.529	0.170			
Dynamic balance	PILATES-COG	$22.27\pm2.96$	$26.00 \pm 1.57$ *** <sup>###</sup>	2.280-5.174	0.398	7.839 **	19.999 ***	16.134 ***
(mini-BESTest)	Control	$20.86\pm3.97$	$21.71 \pm 2.47$	-0.624 - 2.388	0.032	7.039		
Functional mobility	PILATES-COG	$8.16\pm0.99$ $^+$	$8.15 \pm 1.33$	-0.677 - 0.654	< 0.001	0.077	0.053	81.549 ***
(TUG)	Control	$11.55\pm1.79$	$11.68 \pm 1.62$	-0.593 - 0.839	0.006			
Functional mobility	PILATES-COG	$10.81\pm2.13$ $^+$	$9.92 \pm 2.30$	-2.373-0.598	0.039			
with dual-task	Control	$10.81 \pm 2.13$ $14.80 \pm 4.39$	$13.65 \pm 3.45$	-2.798-0.504	0.059	0.056	3.452	20.424 ***
(TUG-DT)		$14.00 \pm 4.09$	$10.00 \pm 0.40$	-2.790-0.004	0.052			
Dual Task Cost (%)	PILATES-COG	$31.84 \pm 25.46$	$18.87 \pm 14.79$ *	0.568-25.372	0.111	0.078	6.971 *	0.118
Duai lask Cost (70)	Control	$28.76\pm23.64$	$18.27\pm20.44$	-2.583 - 23.562	0.069			

Table 2. Cognitive, Physical Functioning, and Dual-task Performance Scores in the Pre- and Postinter	rvention Periods.
--	-------------------

Notes: Two-Way mixed ANOVA. Values are presented as mean  $\pm$  SD. CI (95%) = \* p < 0.05; \*\* p < 0.01; \*\*\* p < 0.001. (Pre-test  $\times$  Post-test); # p < 0.05; ### p < 0.001. (Post-Test  $\times$  Post-Test); \* p < 0.001. (Pre-test  $\times$  Pre-test);  $\eta \rho^2$  = partial eta squared; CERAD = Consortium to Establish a Registry for Alzheimer's Disease; 30CST = 30 s Chair-Stand Test; TUG = Timed Up and Go Test; TUG-DT = Timed Up and Go–Dual Task.

# 4. Discussion

The main goal of the present study was to evaluate the effects of 24 sessions of simultaneous mat Pilates and cognitive training on the cognitive function and physical functional performance of postmenopausal women. The main findings suggest there was an improvement on memory, language, lower-limb muscle strength, dynamic balance, and dual-task cost but not on functional mobility.

Studies on dual-task performance assessment were mostly carried out among older adults [9,25,27,54], but dual-task intervention programs in different age groups remain to be investigated. Although the benefits of Pilates on cognitive function were preliminarily demonstrated [36,56–58], no studies explored the effects of Pilates and cognitive stimulation in dual task on physical functional parameters and cognitive outcomes.

The maintenance of cognitive functions is an essential aspect for good quality of life and performance in ADL among older adults [59]. Impairments of memory and verbal fluency can serve as markers for screening age-related cognitive declines and may be adequate longitudinal assessment tools for monitoring the effects of clinical interventions [40,60].

Verbal fluency is a cognitive ability with relative stability during aging, especially in women [61], and declines in memory can be observed from midlife, with accelerated deterioration after 60 years; this is associated with lower hippocampal volume, and lower education [62,63] increases the probability of future dementia and neurodegenerative disorders on postmenopausal women [64].

Our findings show that the groups showed different performance in the assessment of semantic verbal fluency over time, with improvements in the PILATES-COG group, with large effect sizes for semantic and phonemic verbal fluency and immediate and evocation memory but not in recognition memory. Improvements on language performance after Pilates in postmenopausal women [36] and language and memory by dual-task interventions among older adults [9,23,25,65] have already been reported; however, other studies did not find effects after DT interventions in the older adults [65,66].

The priority of the motor task over the cognitive task during interventions, and the nature of cognitive training, may partially explains the divergent results above. In our protocol, the execution of both motor and cognitive task was equally encouraged, and a multidomain cognitive stimulation was provided. To our knowledge, this is the first intervention that evaluated the effects of Pilates on memory in a healthy postmenopausal population. However, the effects of Pilates training on declarative memory of healthy populations still need to be investigated.

The protocol performed in this study consisted of several exercises aiming to increase lower limb muscle strength and balance, involving, squats, planks, and accessories (e.g., bobath ball and sticks), with movements that required coordination, body alignment, and trunk activation, which may have contributed to the improvement of these functions among the participants. Our results are converging with other findings, showing an increase in lower limb muscle strength (CSTS 30) and dynamic balance (mini-BESTest), both with large effect sizes, reinforcing the effectiveness of Pilates method [31,32,36,37,67] and multicomponent training with/without dual task [9,66] among older adults and postmenopausal women.

There were no positive impacts from the intervention on functional mobility on single or dual tasking. Findings of physical exercise with additional cognitive stimulation on functional mobility are conflicting, with benefits [9,22] while other studies found no improvements after dual-task training compared to active group [66] or sedentary controls [25]. A previous meta-analysis [32] found moderate evidence for functional mobility improvement after mat Pilates interventions. A possible explanation for the lack of benefits in the PILATES-COG group in functional mobility may be that performance at baseline influences the outcomes of clinical trials [37]. In our study, the functional mobility of the PILATES-COG group, but not the control group, met the cut-off values for the TUG test [46], and it is possible they no longer exhibited room for significant adaptations to improve functional mobility with the proposed training. Another point to be considered is that, although TUG is widely used, for samples of young seniors, the TUG total time score may not be sensitive enough to reveal the first signs of functional decline [68,69]. Furthermore, studies have shown that for middle-aged adults and young seniors, TUG performance remain relatively stable [20,70], with significant declines in TUG performance in older adults >65 years [70].

In our study, a significant 12.98% reduction in the DT cost for the PILATES-COG group was found. In fact, there seems to be a relationship between worse DT-cost and aging throughout the lifespan when comparing older adults (>65 years), middle adults (40 to 55 years), and young adults (20 to 35 years) [20]. Other differences can be found among younger (60–74 years) and older adults (>75 years) in dual-task performance, with associations between TUG and DT cost observed only for the older group. Previous meta-analysis [71] suggested that physical exercise interventions reduced DT cost among older adults. Despite the fact that we did not find detectable changes for the TUG and TUGDT, we can infer that the relationship between these measures improved significantly with a moderate effect size ( $\eta\rho^2 = 0.111$ ), which may indicate improved dual-task performance after PILATES-COG.

There are some limitations in our study. The objective load monitoring is a limitation generally associated with the Pilates method: Even if current load monitoring protocols are under investigation [72], the evidence related to progression of load in randomized clinical trials is scarce [73] and mostly based on the self-perception from the subjects, which may have underestimated the load progression during Pilates sessions. The non-randomized study design, the loss of participants in the experimental group, and the differences between groups at baseline are also limitations to be considered. Moreover, the cognitive component of the DT cost assessment was not measured, and it may be of importance for better understanding the relationship between the simultaneous cognitivemotor task or even if there was any kind of task prioritization [74], having in mind that it is possible to find a reduction on cognitive DT-cost without any changes in motor DT cost [75]. Future investigations that assess dual-task performance by quantifying both the motor and cognitive task are essential for assessing the effects of this entire protocol.

Unexpected results were found in our study, such as FVF and lower limb strength improvement for the control group. The main hypothesis for the language functions stands on practice effects found for neuropsychological batteries on cognitively healthy older populations without any intervention [76]. Familiarity with the test environment, with the task or procedural learning, and with the development of strategies over time are some of the possible causes of this improvement observed from repetition [77]. However, despite the possible effects of practice, the statistical analysis suggested that the intervention did in fact promote cognitive benefits, since interaction effects were also observed for the SFV, indicating that the groups presented different results over time: The posttest indicated that the PILATES-COG improved, while there were no differences for Control. Furthermore, when analyzing the effect sizes for the cognitive tests, it is possible to observe that the magnitude of the change after three months, as measured by the effect size, is small or medium for all the significant cognitive measures of Control, while it is large for the same cognitive measures in the PILATES-COG group.

Despite the significant statistical change for lower limb strength, there was no change in physical activity levels for the control group (IPAQ) after the intervention period, and posttest mean is under the cut-off values for their group age [46].

Dual-task training may be less engaging due to its challenging nature from the cognitive and physical perspective [78], which may explain the great number of drop-outs of the initial 40 participants on the intervention group (Figure 1). PILATES-COG showed benefits to cognitive and physical function after the intervention, supporting the feasibility and reproducibility of this protocol in a cognitively healthy population and establishing a safe and positive environment for its practice [79].

#### 5. Conclusions

This is the first report describing the benefits of mat Pilates and cognitive training in dual task on healthy older adult women population where the cognitive training did not interfere on classical Pilates principles.

Language, memory, lower limb muscle resistance, balance, and dual-task cost in postmenopausal women were benefited by the dual-task approach. We suggest that the adoption of this protocol may be an effective strategy for amplifying cognition or mitigating age-related cognitive decline and improving physical functional performance among healthy postmenopausal women.

**Author Contributions:** N.V.O.B.-T. participated in the conception of the study, supervision, statistical analysis, data analysis, interpretation of results, and writing. J.B.-T. contributed to the conception of the study, statistical analysis, interpretation of results and writing. J.P.R.C. and P.G.R.C. contributed on data collection and intervention program. D.J.F.d.S., J.L.T., L.P.E., N.Y.V.J. and V.O.d.C. participated in data collection, intervention program, data tabulation, statistical analysis, and writing. C.W.P.-D. contributed to interpretation of results and writing. All authors have agreed with the order of presentation of the authors. All authors have read and agreed to the published version of the manuscript.

**Funding:** NVOB-T was supported by PROPESP/UFPA (PAPQ and ProDoutor). CWPD was supported by Coordenação de Aperfeiçoamento de Pessoal de Nível Superior—CAPES—Pró-Amazônia, Grant No. 3311/2013.

**Institutional Review Board Statement:** The study was conducted in accordance with the Declaration of Helsinki, and approved by the Institutional Review Board—Hospital Universitario João de Barros Barreto (No. 2146662) and was registered at the Brazilian Registry of Clinical Trials (UTN code: U1111-1237-6670).

Informed Consent Statement: Written informed consent has been obtained from the participants.

**Data Availability Statement:** The raw data supporting the conclusions of this article will be made available by the authors upon request.

Acknowledgments: We thank all participants, collaborators, and community centers that made this work possible.

**Conflicts of Interest:** The authors declare no conflict of interest. The funders had no role in the design of the study; in the collection, analyses, or interpretation of data; in the writing of the manuscript; or in the decision to publish the results.

# References

- Erickson, K.I.; Donofry, S.D.; Sewell, K.R.; Brown, B.M.; Stillman, C.M. Cognitive Aging and the Promise of Physical Activity. *Annu. Rev. Clin. Psychol.* 2022, 18, 417–442. [CrossRef] [PubMed]
- Roberts, S.B.; Silver, R.E.; Das, S.K.; Fielding, R.A.; Gilhooly, C.H.; Jacques, P.F.; Kelly, J.M.; Mason, J.B.; McKeown, N.M.; Reardon, M.A.; et al. Healthy Aging—Nutrition Matters: Start Early and Screen Often. *Adv. Nutr.* 2021, *12*, 1438–1448. [CrossRef] [PubMed]
- 3. Dominguez, L.J.; Veronese, N.; Vernuccio, L.; Catanese, G.; Inzerillo, F.; Salemi, G.; Barbagallo, M. Nutrition, Physical Activity, and Other Lifestyle Factors in the Prevention of Cognitive Decline and Dementia. *Nutrients* **2021**, *13*, 4080. [CrossRef] [PubMed]
- 4. Sachdev, P.S. Social Health, Social Reserve and Dementia. Curr. Opin. Psychiatry 2022, 35, 111–117. [CrossRef]
- 5. Seto, M.; Weiner, R.L.; Dumitrescu, L.; Hohman, T.J. Protective Genes and Pathways in Alzheimer's Disease: Moving towards Precision Interventions. *Mol. Neurodegener.* 2021, *16*, 29. [CrossRef]
- 6. Bellver-Sanchis, A.; Pallàs, M.; Griñán-Ferré, C. The Contribution of Epigenetic Inheritance Processes on Age-Related Cognitive Decline and Alzheimer's Disease. *Epigenomes* **2021**, *5*, 15. [CrossRef]
- 7. Babaei, P.; Azari, H.B. Exercise Training Improves Memory Performance in Older Adults: A Narrative Review of Evidence and Possible Mechanisms. *Front. Hum. Neurosci.* **2022**, *15*, 771553. [CrossRef]
- 8. Gkotzamanis, V.; Magriplis, E.; Panagiotakos, D. The Effect of Physical Activity Interventions on Cognitive Function of Older Adults: A Systematic Review of Clinical Trials. *Psychiatriki* 2022, 22, 983–998. [CrossRef]
- Jardim, N.Y.V.; Bento-Torres, N.V.O.; Costa, V.O.; Carvalho, J.P.R.; Pontes, H.T.S.; Tomás, A.M.; Sosthenes, M.C.K.; Erickson, K.I.; Bento-Torres, J.; Diniz, C.W.P. Dual-Task Exercise to Improve Cognition and Functional Capacity of Healthy Older Adults. *Front.* Aging Neurosci. 2021, 13, 589299. [CrossRef]

- Kaewkaen, K.; Wongsamud, P.; Ngaothanyaphat, J.; Supawarapong, P.; Uthama, S.; Ruengsirarak, W.; Chanabun, S.; Kaewkaen, P. The Influence of Audio-Visual Cueing (Traffic Light) on Dual Task Walking in Healthy Older Adults and Older Adults with Balance Impairments. *Malays. J. Med. Sci.* 2018, 25, 67–74. [CrossRef]
- Magnani, P.E.; Zanellato, N.F.G.; Genovez, M.B.; Alvarenga, I.C.; Faganello-Navega, F.R.; de Abreu, D.C.C. Usual and Dual-Task Gait Adaptations under Visual Stimulation in Older Adults at Different Ages. *Aging Clin. Exp. Res.* 2022, 34, 383–389. [CrossRef] [PubMed]
- 12. Smith, E.; Cusack, T.; Blake, C. The Effect of a Dual Task on Gait Speed in Community Dwelling Older Adults: A Systematic Review and Meta-Analysis. *Gait Posture* 2016, 44, 250–258. [CrossRef] [PubMed]
- Bruce, H.; Lai, L.; Bherer, L.; Lussier, M.; St.-Onge, N.; Li, K.Z.H. The Effect of Simultaneously and Sequentially Delivered Cognitive and Aerobic Training on Mobility among Older Adults with Hearing Loss. *Gait Posture* 2019, 67, 262–268. [CrossRef] [PubMed]
- 14. Plummer-D'Amato, P.; Altmann, L.J.P.; Saracino, D.; Fox, E.; Behrman, A.L.; Marsiske, M. Interactions between Cognitive Tasks and Gait after Stroke: A Dual Task Study. *Gait Posture* **2008**, 27, 683–688. [CrossRef] [PubMed]
- Plummer, P.; Altmann, L.; Feld, J.; Zukowski, L.; Najafi, B.; Giuliani, C. Attentional Prioritization in Dual-Task Walking: Effects of Stroke, Environment, and Instructed Focus. *Gait Posture* 2020, 79, 3–9. [CrossRef]
- Brustio, P.R.; Rabaglietti, E.; Formica, S.; Liubicich, M.E. Dual-Task Training in Older Adults: The Effect of Additional Motor Tasks on Mobility Performance. *Arch. Gerontol. Geriatr.* 2018, 75, 119–124. [CrossRef]
- 17. Doumas, M.; Krampe, R.T. Ecological Relevance Determines Task Priority in Older Adults' Multitasking. *J. Gerontol. Ser. B Psychol. Sci. Soc. Sci.* 2015, 70, 377–385. [CrossRef]
- 18. Al-Yahya, E.; Dawes, H.; Smith, L.; Dennis, A.; Howells, K.; Cockburn, J. Cognitive Motor Interference While Walking: A Systematic Review and Meta-Analysis. *Neurosci. Biobehav. Rev.* 2011, 35, 715–728. [CrossRef]
- Boisgontier, M.P.; Beets, I.A.M.; Duysens, J.; Nieuwboer, A.; Krampe, R.T.; Swinnen, S.P. Age-Related Differences in Attentional Cost Associated with Postural Dual Tasks: Increased Recruitment of Generic Cognitive Resources in Older Adults. *Neurosci. Biobehav. Rev.* 2013, 37, 1824–1837. [CrossRef]
- 20. Brustio, P.R.; Magistro, D.; Zecca, M.; Rabaglietti, E.; Liubicich, M.E. Age-Related Decrements in Dual-Task Performance: Comparison of Different Mobility and Cognitive Tasks. A Cross Sectional Study. *PLoS ONE* **2017**, *12*, e0181698. [CrossRef]
- 21. Ramírez, F.; Gutiérrez, M. Dual-Task Gait as a Predictive Tool for Cognitive Impairment in Older Adults: A Systematic Review. *Front. Aging Neurosci.* **2021**, *13*, 769462. [CrossRef] [PubMed]
- Akin, H.; Senel, A.; Taskiran, H.; Kaya Mutlu, E. Do Motor-Cognitive and Motor–Motor Dual Task Training Effect Differently Balance Performance in Older Adults? *Eur. Geriatr. Med.* 2021, 12, 371–378. [CrossRef] [PubMed]
- Gill, D.P.; Gregory, M.A.; Zou, G.; Liu-Ambrose, T.; Shigematsu, R.; Hachinski, V.; Fitzgerald, C.; Petrella, R.J. The Healthy Mind, Healthy Mobility Trial: A Novel Exercise Program for Older Adults. *Med. Sci. Sports Exerc.* 2016, 48, 297–306. [CrossRef] [PubMed]
- 24. Joubert, C.; Chainay, H. Aging Brain: The Effect of Combined Cognitive and Physical Training on Cognition as Compared to Cognitive and Physical Training Alone—A Systematic Review. *Clin. Interv. Aging* **2018**, *13*, 1267–1301. [CrossRef] [PubMed]
- 25. Nishiguchi, S.; Yamada, M.; Tanigawa, T.; Sekiyama, K.; Kawagoe, T.; Suzuki, M.; Yoshikawa, S.; Abe, N.; Otsuka, Y.; Nakai, R.; et al. A 12-Week Physical and Cognitive Exercise Program Can Improve Cognitive Function and Neural Efficiency in Community-Dwelling Older Adults: A Randomized Controlled Trial. J. Am. Geriatr. Soc. 2015, 63, 1355–1363. [CrossRef]
- Tait, J.L.; Duckham, R.L.; Milte, C.M.; Main, L.C.; Daly, R.M. Influence of Sequential vs. Simultaneous Dual-Task Exercise Training on Cognitive Function in Older Adults. *Front. Aging Neurosci.* 2017, 9, 368. [CrossRef] [PubMed]
- Eggenberger, P.; Theill, N.; Holenstein, S.; Schumacher, V.; de Bruin, E.D. Multicomponent Physical Exercise with Simultaneous Cognitive Training to Enhance Dual-Task Walking of Older Adults: A Secondary Analysis of a 6-Month Randomized Controlled Trial with I-Year Follow-Up. *Clin. Interv. Aging* 2015, 10, 1711–1732. [CrossRef]
- Kayama, H.; Okamoto, K.; Nishiguchi, S.; Yamada, M.; Kuroda, T.; Aoyama, T. Effect of a Kinect-Based Exercise Game on Improving Executive Cognitive Performance in Community-Dwelling Elderly: Case Control Study. J. Med. Internet Res. 2014, 16, 3–6. [CrossRef]
- Bird, M.L.; Hill, K.D.; Fell, J.W. A Randomized Controlled Study Investigating Static and Dynamic Balance in Older Adults after Training with Pilates. Arch. Phys. Med. Rehabil. 2012, 93, 43–49. [CrossRef]
- Długosz-Boś, M.; Filar-Mierzwa, K.; Stawarz, R.; Ścisłowska-Czarnecka, A.; Jankowicz-Szymańska, A.; Bac, A. Effect of Three Months Pilates Training on Balance and Fall Risk in Older Women. Int. J. Environ. Res. Public Health 2021, 18, 3663. [CrossRef]
- Bergamin, M.; Gobbo, S.; Bullo, V.; Zanotto, T.; Vendramin, B.; Duregon, F.; Cugusi, L.; Camozzi, V.; Zaccaria, M.; Neunhaeuserer, D.; et al. Effects of a Pilates Exercise Program on Muscle Strength, Postural Control and Body Composition: Results from a Pilot Study in a Group of Post-Menopausal Women. *Age* 2015, *37*, 118. [CrossRef] [PubMed]
- 32. Bueno De Souza, R.O.; Marcon, L.D.F.; De Arruda, A.S.F.; Pontes Junior, F.L.; De Melo, R.C. Effects of Mat Pilates on Physical Functional Performance of Older Adults: A Meta-Analysis of Randomized Controlled Trials. *Am. J. Phys. Med. Rehabil.* **2018**, *97*, 414–425. [CrossRef] [PubMed]
- 33. Buttelli, A.C.K.; Costa, R.R.; Farinha, J.B.; de Oliveira Fagundes, A.; Vieira, A.F.; Barroso, B.M.; Bracht, C.G.; Coconcelli, L.; Reichert, T.; de Mello Bones daRocha, V.; et al. Pilates Training Improves Aerobic Capacity, but Not Lipid or Lipoprotein Levels in Elderly Women with Dyslipidemia: A Controlled Trial. *J. Bodyw. Mov. Ther.* 2021, 26, 227–232. [CrossRef] [PubMed]

- Meikis, L.; Wicker, P.; Donath, L. Effects of Pilates Training on Physiological and Psychological Health Parameters in Healthy Older Adults and in Older Adults with Clinical Conditions over 55 Years: A Meta-Analytical Review. *Front. Neurol.* 2021, 12, 724218. [CrossRef] [PubMed]
- Patti, A.; Zangla, D.; Sahin, F.N.; Cataldi, S.; Lavanco, G.; Palma, A.; Fischietti, F. Physical Exercise and Prevention of Falls. Effects of a Pilates Training Method Compared with a General Physical Activity Program A Randomized Controlled Trial. *Medicine* 2021, 100, e25289. [CrossRef]
- Gárcia-Garro, A.P.; Hita-contreras, F.; Mart, A.; Achalandabaso-ochoa, A.; Jim, D.; Cruz-d, D. Effectiveness of A Pilates Training Program on Cognitive and Functional Abilities in Postmenopausal Women. *Int. J. Environ. Res. Public Health* 2020, 17, 3580. [CrossRef]
- Vieira, N.D.; Testa, D.; Ruas, P.C.; de Fátima Salvini, T.; Catai, A.M.; Melo, R.C. The Effects of 12 Weeks Pilates-Inspired Exercise Training on Functional Performance in Older Women: A Randomized Clinical Trial. *J. Bodyw. Mov. Ther.* 2017, 21, 251–258. [CrossRef]
- Bertolucci, P.H.F.; Brucki, S.M.D.; Campacci, S.R.; Juliano, Y. O Mini-Exame Do Estado Mental Em Uma População Geral: Impacto Da Escolaridade. Arq. De Neuro-Psiquiatr. 1994, 52, 1–7. [CrossRef]
- Hoyl, M.T.; Alessi, C.A.; Harker, J.O.; Josephson, K.R.; Pietruszka, F.M.; Koelfgen, M.; Mervis, J.R.; Fitten, L.J.; Rubenstein, L.Z. Development and Testing of a Five-Item Version of the Geriatric Depression Scale. *J. Am. Geriatr. Soc.* 1999, 47, 873–878. [CrossRef]
- De Oliveira, T.C.G.; Soares, F.C.; De Macedo, L.D.E.D.; Diniz, D.L.W.P.; Bento-Torres, N.V.O.; Picanço-Diniz, C.W. Beneficial Effects of Multisensory and Cognitive Stimulation on Age-Related Cognitive Decline in Long-Term-Care Institutions. *Clin. Interv. Aging* 2014, *9*, 309–321. [CrossRef]
- 41. Matsudo, S.; Araújo, T.; Matsudo, V.; Andrade, D.; Andrade, E.; Oliveira, L.C.; Braggion, G. Questionário Internacional De Atividade Física (Ipaq): Estudo De Validade E Reprodutibilidade No Brasil. *Rev. Bras. Ativ. Fís. Saúde* **2012**, *6*, 5–18. [CrossRef]
- Balduino, E.; De Melo, B.A.R.; De Sousa Mota Da Silva, L.; Martinelli, J.E.; Cecato, J.F. The SuperAgers Construct in Clinical Practice: Neuropsychological Assessment of Illiterate and Educated Elderly. *Int. Psychogeriatr.* 2020, 32, 191–198. [CrossRef] [PubMed]
- 43. Caramelli, P.; Carthery-Goulart, M.T.; Porto, C.S.; Charchat-Fichman, H.; Nitrini, R. Category Fluency as a Screening Test for Alzheimer Disease in Illiterate and Literate Patients. *Alzheimer Dis. Assoc. Disord.* **2007**, *21*, 65–67. [CrossRef] [PubMed]
- 44. Fillenbaum, G.G.; Van Belle, G.; Morris, J.C.; Mohs, R.C.; Mirra, S.S.; Davis, P.C.; Tariot, P.N.; Silverman, J.M.; Clark, C.M.; Welsh-Bohmer, K.A.; et al. CERAD. The First 20 Years. *Alzheimer's Dement.* **2008**, *4*, 96–109. [CrossRef] [PubMed]
- 45. Bertolucci, P.H.F.; Okamoto, I.H.; Brucki, S.M.D.; Siviero, M.O.; Neto, J.T.; Ramos, L.R. Applicability of the CERAD Neuropsychological Battery to Brazilian Elderly. *Arq. Neuropsiquiatr.* **2001**, *59*, 532–536. [CrossRef] [PubMed]
- 46. Bennell, K.; Dobson, F.; Hinman, R. Measures of Physical Performance Assessments: Self-Paced Walk Test (SPWT), Stair Climb Test (SCT), Six-Minute Walk Test (6MWT), Chair Stand Test (CST), Timed Up & Go (TUG), Sock Test, Lift and Carry Test (LCT), and Car Task. *Arthritis Care Res.* 2011, 63, S350–S370. [CrossRef]
- 47. Hall, C.D.; Echt, K.V.; Wolf, S.L.; Rogers, W.A. Cognitive and Motor Mechanisms Underlying Older Adults' Ability to Divide Attention While Walking. *Phys. Ther.* **2011**, *91*, 1039–1050. [CrossRef]
- 48. Podsiadlo, D.; Richardson, S. The Timed "up & Go": A Test of Basic Functional Mobility for Frail Elderly Persons. *J. Am. Geriatr. Soc.* **1991**, *39*, 142–148.
- 49. Rikli, R.E.; Jones, C.J. Development and Validation of a Functional Fitness Test for Community-Residing Older Adults. J. Aging Phys. Act. 1999, 7, 129–161. [CrossRef]
- 50. Bjerregaard, P.; Ottendahl, C.B.; Jørgensen, M.E. Hand Grip Strength and Chair Stand Test amongst Greenlandic Inuit: Reference Values and International Comparisons. *Int. J. Circumpolar Health* **2021**, *80*, 1966186. [CrossRef]
- Franchignoni, F.; Godi, M.; Guglielmetti, S.; Nardone, A.; Giordano, A. Enhancing the Usefulness of the Mini-BESTest for Measuring Dynamic Balance: A Rasch Validation Study. *Eur. J. Phys. Rehabil. Med.* 2015, *51*, 429–437. [PubMed]
- 52. O'Hoski, S.; Sibley, K.M.; Brooks, D.; Beauchamp, M.K. Construct Validity of the BESTest, Mini-BESTest and BriefBESTest in Adults Aged 50 Years and Older. *Gait Posture* 2015, *42*, 301–305. [CrossRef] [PubMed]
- 53. Barry, E.; Galvin, R.; Keogh, C.; Horgan, F.; Fahey, T. Is the Timed Up and Go Test a Useful Predictor of Risk of Falls in Community Dwelling Older Adults: A Systematic Review and Meta- Analysis. *BMC Geriatr.* **2014**, *14*, *14*, [CrossRef]
- Asai, T.; Oshima, K.; Fukumoto, Y.; Yonezawa, Y.; Matsuo, A.; Misu, S. Does Dual-Tasking Provide Additional Value in Timed "up and Go" Test for Predicting the Occurrence of Falls? A Longitudinal Observation Study by Age Group (Young-Older or Old-Older Adults). Aging Clin. Exp. Res. 2021, 33, 77–84. [CrossRef]
- 55. Lakens, D. Calculating and Reporting Effect Sizes to Facilitate Cumulative Science: A Practical Primer for *t*-Tests and ANOVAs. *Front. Psychol.* **2013**, *4*, 863. [CrossRef] [PubMed]
- 56. Abasıyanık, Z.; Yiğit, P.; Özdoğar, A.T.; Kahraman, T.; Ertekin, Ö.; Özakbaş, S. A Comparative Study of the Effects of Yoga and Clinical Pilates Training on Walking, Cognition, Respiratory Functions, and Quality of Life in Persons with Multiple Sclerosis: A Quasi-Experimental Study. *Explore* 2021, 17, 424–429. [CrossRef] [PubMed]
- 57. Küçük, F.; Kara, B.; Poyraz, E.Ç.; İdiman, E. Improvements in Cognition, Quality of Life, and Physical Performance with Clinical Pilates in Multiple Sclerosis: A Randomized Controlled Trial. *J. Phys. Ther. Sci.* **2016**, *28*, 761–768. [CrossRef]

- Marques, K.A.P.; Trindade, C.B.B.; Almeida, M.C.V.; Bento-Torres, N.V.O. Pilates for Rehabilitation in Patients with Multiple Sclerosis: A Systematic Review of Effects on Cognition, Health-Related Physical Fitness, General Symptoms and Quality of Life. J. Bodyw. Mov. Ther. 2020, 24, 26–36. [CrossRef]
- 59. Briegas, J.J.M.; Iglesias, A.I.S.; Ballester, S.G.; Castro, F.V. The Well-Being of the Elderly: Memory and Aging. *Front. Psychol.* 2020, 11, 778. [CrossRef]
- 60. Hall, J.R.; Harvey, M.; Vo, H.T.; O'Bryant, S.E. Performance on a Measure of Category Fluency in Cognitively Impaired Elderly. *Aging Neuropsychol. Cogn.* **2011**, *18*, 353–361. [CrossRef]
- 61. Singh-Manoux, A.; Kivimaki, M.; Glymour, M.M.; Elbaz, A.; Berr, C.; Ebmeier, K.P.; Ferrie, J.E.; Dugravot, A. Timing of Onset of Cognitive Decline: Results from Whitehall II Prospective Cohort Study. *BMJ* **2012**, *344*, d7622. [CrossRef] [PubMed]
- Bussy, A.; Patel, R.; Plitman, E.; Tullo, S.; Salaciak, A.; Bedford, S.A.; Farzin, S.; Béland, M.L.; Valiquette, V.; Kazazian, C.; et al. Hippocampal Shape across the Healthy Lifespan and Its Relationship with Cognition. *Neurobiol. Aging* 2021, 106, 153–168. [CrossRef] [PubMed]
- 63. Nobis, L.; Manohar, S.G.; Smith, S.M.; Alfaro-Almagro, F.; Jenkinson, M.; Mackay, C.E.; Husain, M. Hippocampal Volume across Age: Nomograms Derived from over 19,700 People in UK Biobank. *NeuroImage Clin.* **2019**, *23*, 101904. [CrossRef] [PubMed]
- 64. Cheng, Y.J.; Lin, C.H.; Lane, H.Y. From Menopause to Neurodegeneration—Molecular Basis and Potential Therapy. *Int. J. Mol. Sci.* 2021, 22, 8654. [CrossRef]
- 65. Yokoyama, H.; Okazaki, K.; Imai, D.; Yamashina, Y.; Takeda, R.; Naghavi, N.; Ota, A.; Hirasawa, Y.; Miyagawa, T. The Effect of Cognitive-Motor Dual-Task Training on Cognitive Function and Plasma Amyloid β Peptide 42/40 Ratio in Healthy Elderly Persons: A Randomized Controlled Trial. *BMC Geriatr.* 2015, 15, 60. [CrossRef]
- Rezola-Pardo, C.; Arrieta, H.; Gil, S.M.; Zarrazquin, I.; Javier, J.; López, M.A.; Irazusta, J.; Rodriguez-larrad, A. Comparison between Multicomponent and Simultaneous Dual-Task Exercise Interventions in Long-Term Nursing Home Residents: The Ageing-ON DUAL-TASK Randomized Controlled Study. *Age Ageing* 2019, 2019, 817–823. [CrossRef]
- 67. Hita-Contreras, F.; Martínez-Amat, A.; Cruz-Díaz, D.; Pérez-López, F.R. Fall Prevention in Postmenopausal Women: The Role of Pilates Exercise Training. *Climacteric* 2016, 19, 229–233. [CrossRef]
- 68. Bergquist, R.; Nerz, C.; Taraldsen, K.; Mellone, S.; Ihlen, E.A.F.; Vereijken, B.; Helbostad, J.L.; Becker, C.; Stefanie Mikolaizak, A. Predicting Advanced Balance Ability and Mobility with an Instrumented Timed up and Go Test. *Sensors* **2020**, *20*, 4987. [CrossRef]
- Coni, A.; Van Ancum, J.M.; Bergquist, R.; Mikolaizak, A.S.; Mellone, S.; Chiari, L.; Maier, A.B.; Pijnappels, M. Comparison of Standard Clinical and Instrumented Physical Performance Tests in Discriminating Functional Status of High-Functioning People Aged 61–70 Years Old. Sensors 2019, 19, 449. [CrossRef]
- 70. Svinøy, O.E.; Hilde, G.; Bergland, A.; Strand, B.H. Timed up and Go: Reference Values for Community-Dwelling Older Adults with and without Arthritis and Non-Communicable Diseases: The Tromsø Study. *Clin. Interv. Aging* **2021**, *16*, 335–343. [CrossRef]
- Plummer, P.; Zukowski, L.A.; Giuliani, C.; Hall, A.M.; Zurakowski, D. Effects of Physical Exercise Interventions on Gait-Related Dual-Task Interference in Older Adults: A Systematic Review and Meta-Analysis. *Gerontology* 2015, 62, 94–117. [CrossRef] [PubMed]
- 72. De Souza Cavina, A.P.; Pizzo Junior, E.; MacHado, A.F.; Biral, T.M.; Pastre, C.M.; Vanderlei, F.M. Load Monitoring on Pilates Training: A Study Protocol for a Randomized Clinical Trial. *Trials* **2019**, *20*, 597. [CrossRef] [PubMed]
- de Souza Cavina, A.P.; Junior, E.P.; Machado, A.F.; Biral, T.M.; Lemos, L.K.; Rodrigues, C.R.D.; Pastre, C.M.; Vanderlei, F.M. Effects of the Mat Pilates Method on Body Composition: Systematic Review with Meta-Analysis. *J. Phys. Act. Health* 2020, 17, 673–681. [CrossRef] [PubMed]
- 74. Plummer, P.; Eskes, G. Measuring Treatment Effects on Dual-Task Performance: A Framework for Research and Clinical Practice. *Front. Hum. Neurosci.* **2015**, *9*, 225. [CrossRef] [PubMed]
- Agmon, M.; Kelly, V.E.; Logsdon, R.G.; Nguyen, H.; Belza, B. The Effects of Enhancefitness (EF) Training on Dual-Task Walking in Older Adults. J. Appl. Gerontol. 2015, 34, NP128–NP142. [CrossRef] [PubMed]
- 76. Jutten, R.J.; Grandoit, E.; Foldi, N.S.; Sikkes, S.A.M.; Jones, R.N.; Choi, S.E.; Lamar, M.L.; Louden, D.K.N.; Rich, J.; Tommet, D.; et al. Lower Practice Effects as a Marker of Cognitive Performance and Dementia Risk: A Literature Review. *Alzheimer's Dement. Diagn. Assess. Dis. Monit.* 2020, 12, e12055. [CrossRef]
- Goldberg, T.E.; Harvey, P.D.; Wesnes, K.A.; Snyder, P.J.; Schneider, L.S. Practice Effects Due to Serial Cognitive Assessment: Implications for Preclinical Alzheimer's Disease Randomized Controlled Trials. *Alzheimer's Dement. Diagn. Assess. Dis. Monit.* 2015, 1, 103–111. [CrossRef]
- 78. Fiatarone Singh, M.A.; Gates, N.; Saigal, N.; Wilson, G.C.; Meiklejohn, J.; Brodaty, H.; Wen, W.; Singh, N.; Baune, B.T.; Suo, C.; et al. The Study of Mental and Resistance Training (SMART) Study—Resistance Training and/or Cognitive Training in Mild Cognitive Impairment: A Randomized, Double-Blind, Double-Sham Controlled Trial. J. Am. Med. Dir. Assoc. 2014, 15, 873–880. [CrossRef]
- Spiteri, K.; Broom, D.; Hassan Bekhet, A.; Xerri de Caro, J.; Laventure, B.; Grafton, K. Barriers and Motivators of Physical Activity Participation in Middle-Aged and Older Adults—A Systematic Review. J. Aging Phys. Act. 2019, 27, 929–944. [CrossRef]