Supplementary Materials

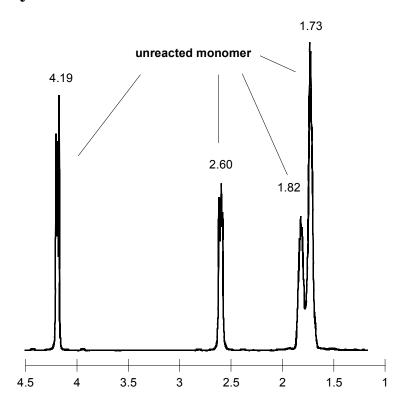


Figure S1. ¹H-NMR spectrum of reaction product carried out in the presence of PGAc (in CDCl₃) (**I-2**).

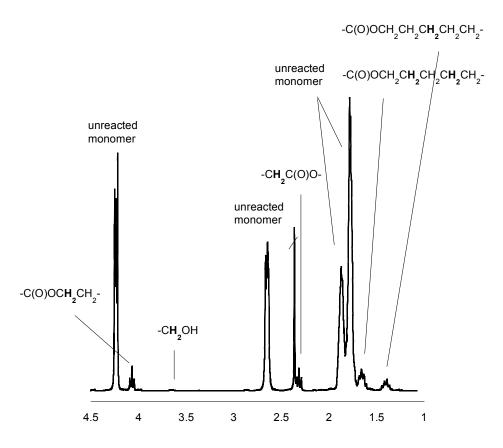


Figure S2. ¹H-NMR spectrum of reaction product carried out in the presence of ZnEt₂ at 40 °C (in CDCl₃) (C-1).

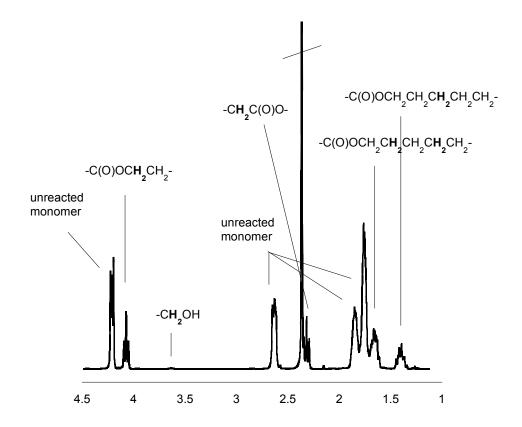


Figure S3. ¹H-NMR spectrum of reaction product carried out in the presence of ZnEt₂ at 60 °C (in CDCl₃) (**C-2**).

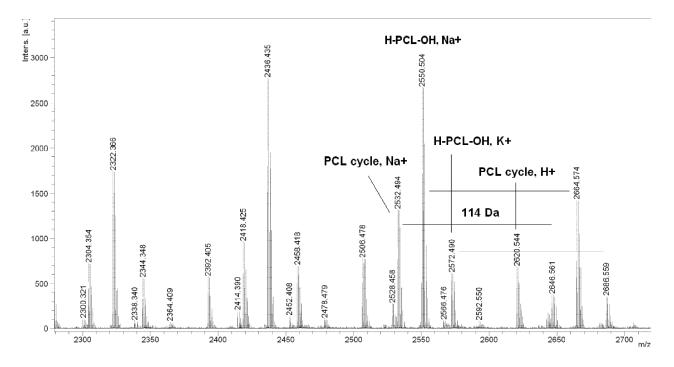


Figure S4. MALDI TOF MS spectrum of PCL obtained in the presence of ZnEt2 at 60 °C (C-2).