OPEN ACCESS **MOLECULES** ISSN 1420-3049 www.mdpi.com/journal/molecules

Article

$\label{eq:homopolymerization of Ethylene, 1-Hexene, Styrene and Copolymerization of Styrene With 1,3-Cyclohexadiene Using (\eta^5-Tetramethylcyclopentadienyl)dimethylsilyl(N-Ar')amido-TiCl_2/MAO (Ar'=6-(2-(Diethylboryl)phenyl)pyrid-2-yl, Biphen-3-yl)$

Sebnem Camadanli ^{1,*}, Ulrich Decker ¹, Christa Kühnel ¹, Ingrid Reinhardt ¹ and Michael R. Buchmeiser ^{2,*}

- ¹ Leibniz-Institut für Oberflächenmodifizierung e.V., Permoserstr. 15, D-04318, Leipzig, Germany
- ² Lehrstuhl für Makromolekulare Stoffe und Faserchemie, Institut für Polymerchemie, Universität Stuttgart, Pfaffenwaldring 55, D-70550, Stuttgart, Germany
- * Authors to whom correspondence should be addressed;
 E-Mails: michael.buchmeiser@ipoc.uni-stuttgart.de (M.R.B.); sebnem.camadanli@iom-leipzig.de (S.C.); Tel.: +49-711-685-64074; Fax: +711-685-64050.

Received: 1 December 2010; in revised form: 9 January 2011 / Accepted: 13 January 2011 / Published: 14 January 2011

Abstract: The propensity of a half-sandwich (η 5-tetramethylcyclopentadienyl) dimethylsilylamido Ti^{IV}-based catalyst bearing an auxiliary diethylboryl-protected pyridyl moiety (**Ti-8**), activated by methylaluminoxane (MAO) to homopolymerize α -olefins such as ethylene, 1-hexene and styrene as well as to copolymerize styrene with 1,3-cyclo-hexadiene is described. The reactivity of **Ti-8** was investigated in comparison to a 6-(2-(diethylboryl)phenyl)pyrid-2-yl-free analogue (**Ti-3**).

Keywords: constrained geometry catalyst; olefin; homopolymerization; copolymerization

1. Introduction

Polyolefins, the generic name for synthetic polymers based on ethylene, propylene and α -olefins, have become the world's most common and the highest volume commercial class of synthetic polymers. The ability to make different kinds of materials, e.g., rigid thermoplastics, flexible

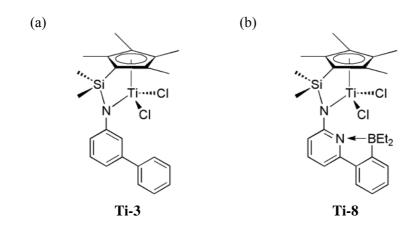
elastomers or waxes from a very simple set of inexpensive building blocks is one reason for their broad utility [1]. There have been unparalleled developments in the design and production of single-site catalysts for the production of polyolefins over the past 20 years [2,3]. Most homogenous catalysts have been based on early transition metals [4]. The work by Sinn, Kaminsky, and Britzinger, demonstrating that Zr- and Ti-derived metallocenes combined with aluminoxanes lead to long-lived catalysts with very high activity, sparked the first industrial interest [5-8]. Important for the success of these systems is the formation of a cationic metal center, which is coordinatively unsaturated, highly electrophilic and, most important, stereochemically well defined. Metallocene analogues that have received much commercial attention are the group 4 constrained geometry catalysts (CGCs) developed concurrently by Dow and Exxon (Figure 1) [9,10]. Their key features are the open nature of the catalyst's active site, which allows them to incorporate other olefins than ethylene, as well as their increased stability towards MAO as compared to metallocenes, which allows for higher polymerization temperatures and thus activities [11,12].

Figure 1. The constrained geometry catalyst (B: bridging unit, L: donating ligand and X: halide).



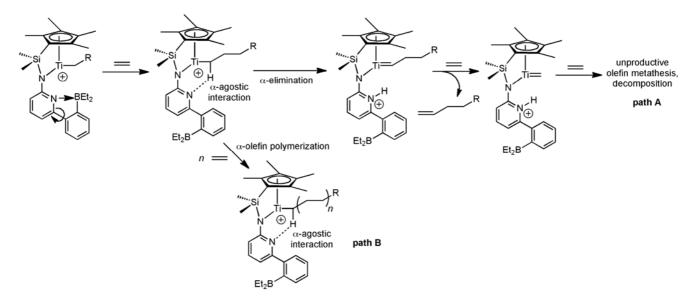
Exceptional catalytic activity of group IV CGCs for ethylene homopolymerization, the copolymerization of ethylene with α -olefins and the copolymerization of ethylene with styrene triggered intense research activity to understand, further improve and exploit the full catalytic potential of these compounds. We have prepared a catalytic system capable of synthesizing copolymers of ethylene with cyclic olefins such as norborn-2-ene and *cis*-cyclooctene that contain both ring-opening metathesis polymerization (ROMP) and vinyl insertion polymerization (VIP)-derived structures within one single polymer chain.

Figure 2. (a) (6-(2-(Diethylboryl)phenyl)pyrid-2-ylamido)(dimethylsilyl)(η^5 -tetramethylcyclopentadienyl)TiCl₂: **Ti-8**; (b) (3-Biphen-3-ylamido)(dimethylsilyl)(η^5 -tetramethylcyclo-pentadienyl)TiCl₂: **Ti-3**.



For such purpose, we designed a borylamido containing Ti^{IV}-based, constrained geometry precatalyst (**Ti-8**) and compared its polymerization features to those of the corresponding borylamidofree model compound **Ti-3** (Figure 2) [13]. The ability of **Ti-8** to copolymerize cyclic olefins with ethylene both via vinyl insertion and ROMP is based on a reversible α -elimination step, which allows for the reversible creation of ROMP-active Ti-alkylidenes and their re-conversion into cationic, VIP-active Ti-complexes. Some zirconium and hafnium derivatives of **Ti-3**-type catalysts have also been synthesized by Voskoboynikov *et al.* and tested for ethylene and propylene homopolymerization [14].

Scheme 1. Chemistry of cationic half-sandwich catalysts capable of introducing α -elimination: vinyl insertion polymerization (VIP) *vs.* unproductive metathesis.



One crucial point in the copolymerization of an α -olefin, e.g., ethylene, styrene, or 1-hexene with a cyclic olefin such as norborn-2-ene, *cis*-cyclooctene or 1, 3-cyclohexadiene by a given catalyst is the propensity of this catalyst to *homopolymerize* the α -olefin of interest in the *absence* of a cyclic olefin. Such a homopolymerization (**path B**) is only possible if is not hampered by excessive, irreversible α -elimination, thereby resulting in the formation of metal alkylidenes (**path A**), which in turn give raise to unproductive olefin metathesis with ethylene. Thus, only in case the homopolymerization of ethylene or any 1-olefin can be accomplished, one can address their copolymerization in general and in particular copolymerizations with cyclic olefins under a reversible switch in the polymerization mechanism. In this contribution we report on that issue, *i.e.* on the homopolymerization of ethylene, styrene, 1-hexene and on the copolymerization of styrene with 1,3-cyclohexadiene with the **Ti-3**/MAO catalytic system in comparison to the **Ti-8**/MAO system.

2. Results and Discussion

2.1. Synthesis and Homopolymerization of Ethylene

We already reported on the synthesis of the (η^5 -tetramethylcyclopentadienyl) dimethylsilylamido Ti^{IV}-based catalysts **Ti-3** and **Ti-8** (Supporting Information) [13]. Ethylene polymerization using catalysts **Ti-8** and **Ti-3** was conducted in toluene in the presence of methylaluminumoxane (MAO).

The results are summarized in Table1. Generally, the properties of PE vary greatly depending on the polymer's microstructure (*i.e.* linear or branched) from high-density plastics with relatively high melting points to low-density, branched materials, which are completely amorphous at room temperature. The mechanism by which ethylene polymerizes will ultimately determine the microstructure and therefore the properties of the resultant PE [15].

#	Ti-8:MAO	T (°C)	Polymer yield (g)	Activity ^[a]	$M_n \left(\mathrm{g/mol} \right)^{\mathrm{[b]}}$	PDI	$T_m(^{\circ}\mathrm{C})$
1	1:1000	50	1.03	110	1,800,000	1.02	131
2	1:1000	75	1.83	195	1,300,000	1.21	132
#	Ti-3:MAO	T (°C)	Polymer yield (g)	Activity ^[a]	$M_n (g/mol)^{[b]}$	PDI	$T_m(^{\circ}\mathrm{C})$
3	1:1000	50	2.87	270	1,500,000	1.14	134

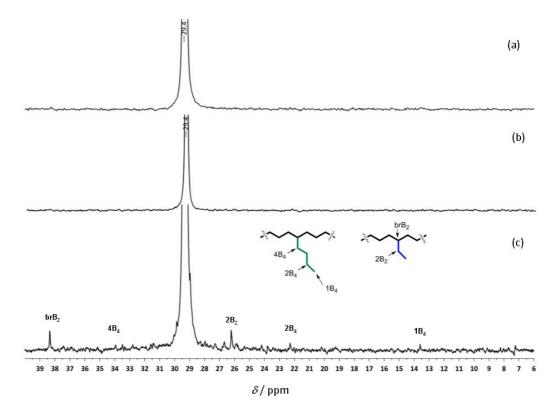
Table 1. Homopolymerization of ethylene using Ti-8 and Ti-3.

Reaction time: 1 h. Ethylene pressure: 4 bar. Amount of catalyst: 5 mg; [a] kg/mol/barh. [b] determined by high-temperature GPC in 1,2,4-trichlorobenzene.

Complexes Ti-8 and Ti-3 exhibited moderate activity in ethylene polymerization in the presence of MAO. The lower activity of Ti-8 as compared to Ti-3 is ascribed to the presence of the pyridylamido ligand. Thus, once α -elimination is induced, the resulting Ti-alkylidenes undergo metathesis with ethylene resulting in unstable Ti-methylidenes. In the presence of ethylene, these undergo nonproductive olefin metathesis and decompose. The higher activity in ethylene polymerization of the model catalyst Ti-3 at 50 °C as compared to Ti-8, however, can additionally be rationalized by the decrease in steric hindrance. The linear PE obtained with Ti-8 possessed high molecular weights $(1,300,000 \le M_n \le 1,800,000 \text{ g/mol})$ with unimodal molecular distributions $(1.02 \le \text{PDI} \le 1.20)$. The ¹³C NMR spectra of PE obtained by the action of **Ti-3**/MAO and **Ti-8**/MAO at 50 °C show one single peak at 29.4 ppm, which is assigned to the methylene units in linear polyethylene. As expected, Ti-8 showed a higher activity at 75 °C than at 50 °C. As might be anticipated, the molecular weight of the polymer decreased with increasing temperature from 1,800,000 g/mol to 1,300,000 g/mol, e.g., because of an acceleration of the β -hydride chain-transfer reaction [16]. Consequently, the spectrum of PE obtained by the action of Ti-8/MAO at 75 °C show additional signals that can be assigned to branched structures (Figure 3). This suggests that at higher polymerization temperature, branched PE is formed by the *in situ* copolymerization of ethylene with α -olefin macromonomers produced through β hydride elimination. The spectral signatures of isolated branches in linear PE have been assigned in great detail [17-19]. Here, the nomenclature of Usami and Takayama for isolated branches is used [20]. The practical limitations of the ¹³C-NMR technique, however, are significant. Thus, measuring the number of branches by ¹³C-NMR is inconvenienced by poor signal-to-noise ratios for some of the signals, even after prolonged acquisition times. In the ¹³C-NMR spectrum of PE prepared by the action of **Ti-8** at 75 °C, the presence of ethyl and butyl branches could be confirmed by assigning the resonances at $\delta = 26.2$ and 38.4 ppm as well as at $\delta = 13.2$ and 22.3 ppm, respectively. The signal at $\delta = 7.2$ ppm can be assigned to the methyl group in the ethyl branch.

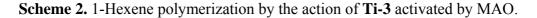
The melting points (T_m) of all polymers were in the range of 131–134 °C and thus in the expected T_m -range typical of high-density PE (130–137 °C) [21].

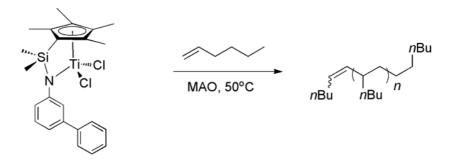
Figure 3. ¹³C-NMR spectra of PE obtained by the action of (a) Ti-3 at 50 °C, (b) Ti-8 at 50 °C, (c) Ti-8 at 75 °C (all activated by MAO).



2.3. Homopolymerization of 1-Hexene

Early-transition metal metallocene catalysts commonly incorporate α -olefins into the growing chain with 1,2-regioselectivity [22], whereas propagation with 2,1-regioselectivity [23,24] is mostly limited to non-metallocene systems. Okuda *et al.* reported that cationic group IV metal-based catalysts efficiently catalyze 1-hexene oligomerization and that the regioselectivity of insertion changes upon changing the metal center from titanium to zirconium or hafnium [25]. In the polymerization of 1-hexene with **Ti-3** activated by MAO at 50 °C, the regioselectivity switched during the reaction (Scheme 2), however, poly(1-hexene) instead of low-molecular weight oligomeric products ($M_n <$ 500 g/mol) [25] was obtained. The obtained poly(1-hexene) was a highly viscous liquid. It had a low molecular weight ($M_n = 25,000$ g/mol) and a surprisingly low polydispersity ($M_w/M_n = 1.00$) (Table 2).

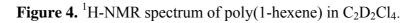


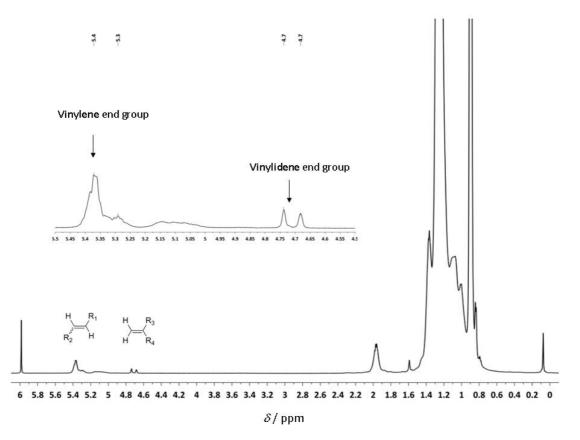


Ti-3:MAO:1-hexene	Activity ^[a]	Polymer yield (g)	$M_n^{[b]}$ (g/mol)	PDI			
1:1,000:10,000	86	0.18	25,000	1.00			
Reaction time: 1 h. Reaction Temperature: 50 °C. Amount of catalyst: 1 mg;							
[a] kg/mol [·] bar [·] h. [b]determined by high-temperature GPC in 1,2,4-trichlorobenzene.							

Table 2. Homopolymerization of 1-hexene using Ti-3.

The ¹H-NMR spectrum shows olefin resonances at $\delta = 5.37$ ppm, in agreement with the presence of vinylene groups [(E)- and (Z)-R¹CH=CHR²] and at $\delta = 4.74$ ppm signals for the vinylidene end groups (R¹R²C=CH₂) (Figure 4). The vinylene to vinylidene ratio was 98:2 (determined by ¹H-NMR), which suggests that the polymerization was predominantly terminated via β -hydride elimination from a 2,1-enchained titanium alkyl complex. The ¹³C-NMR spectrum also supports the suggested mechanism (Figure 5). The signals around 130 ppm are assigned to the vinylene groups [(*E*)- and (*Z*)-R¹CH=CHR²], those around 110 ppm to the vinylidene end group (R¹R²C=CH₂).





Although it is not possible to fully exclude an intermediary metallacycle, the cationic titanium alkyl species may account for the switch in regioselectivity due to solvent coordination. There, probably due to strong metal-solvent dissociation energies, the thermodynamically preferred 1,2-insertion then predominates. After initial 1,2-insertion into the metal-methyl bond, 1-hexene is enchained with 2,1-regioselectivity for titanium metal center. Larger growing chain and bulkier substrates on the ligand backbone cause steric hindrance. Therefore, dissociation of the solvent becomes more important. **Ti-8** is also capable of polymerizing 1-hexene, however, the observed activity was so low that we could not even obtain enough polymer for characterization.

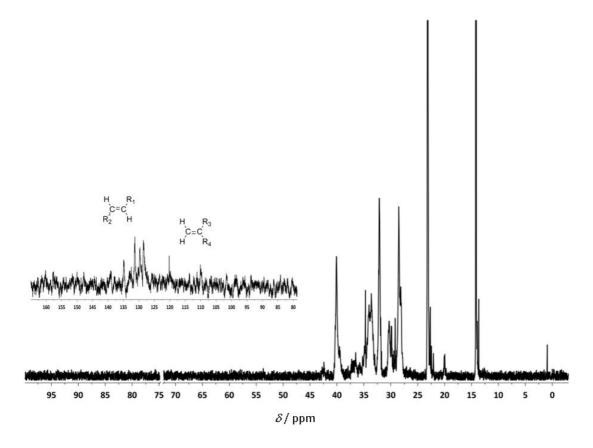
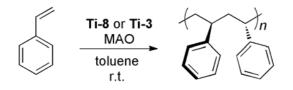


Figure 5. ¹³C-NMR spectrum of poly(1-hexene) in $C_2D_2Cl_4$.

2.4. Homopolymerization of Styrene

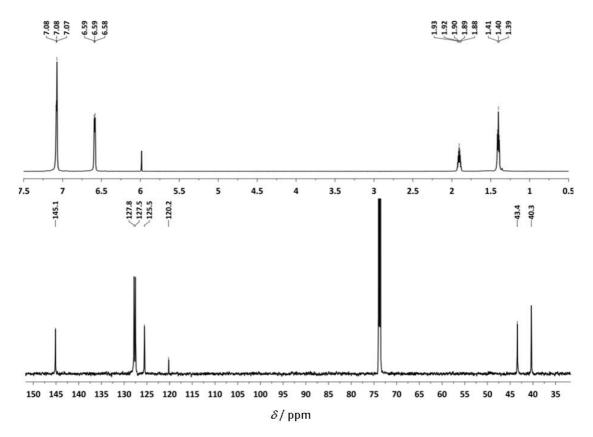
Syndiotactic polystyrene (*st*-PS) is an interesting class of polyolefins with unique properties that can only be prepared with homogenous olefin polymerization catalysts [26]. The syndiotactic (*st*) polymerization of styrene was first accomplished with Ti-based half-metallocenes in the presence of MAO by Ishihara and co-workers [27,28]. Since this initial report, *st*-PS has been subject of intense investigation because of its useful properties that include a high melting point (270 °C) and a low specific gravity, in addition to the general resistance to water and organic solvents at ambient temperature [29,30]. Catalysts **Ti-8** and **Ti-3** were also identified to efficiently polymerize styrene in a syndiospecific manner (Scheme 3). Chemical shifts are in accordance with published data [31-33].

Scheme 3. st-PS formation using Ti-8 or Ti-3.



The ¹H-NMR and ¹³C-NMR spectra of st-PS are shown in Figure 6. Usually, the ¹³C-NMR signals of the phenyl ipso-carbons and the methylene carbons are used for determination of the tacticity of PS [34,35]. The high degree of stereoregularity causes each distinct carbon to appear as a single peak.

Figure 6. (a) ¹H-NMR and (b) ¹³C-NMR spectra of st-PS by using Ti-8 in $C_2D_2Cl_4$.



The presence of a sharp single signal for the quaternary carbon of the phenyl ring at δ = 145.1 ppm revealed that the polymer was highly *st*. Two sharp peaks at δ = 43.4 and 40.3 ppm were attributed to the main chain's methyne and methylene carbon, respectively. The signal at δ = 120.2 ppm in ¹³C NMR stems from tetrachloroethane, an impurity from C₂D₂Cl₄.

	Cat:MAO:Styrene	Т (°С)	Activity ^[a]	Yield (g)	$M_n^{[b]}$ (g/mol)	PDI	$\frac{Tg/T_m}{(^{\circ}C)}$
Ti-8	1:2000:10000	25	285	0.54	91,000	1.92	96/272
Ti-3	1:2000:10000	50	98	0.21	171,000	1.19	76/269

Table 3. Homopolymerization of styrene using Ti-8 and Ti-3.

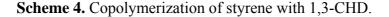
Reaction time: 1 h. Amount of catalyst: 1 mg; [a] kg/mol⁻bar⁻h. [b]determined by high-temperature GPC in 1,2,4-trichlorobenzene.

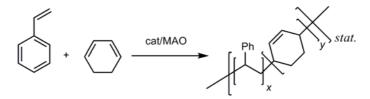
The polymerization results are summarized in Table 3. **Ti-8** polymerizes styrene with remarkable activity, however, the resulting polymer has a comparably low number-average molecular weight. While the PS produced by **Ti-3** is *st*, too, it has a number-average molecular weight twice as high as the polymer obtained with **Ti-8** and, most important, a low polydispersity index (PDI = 1.19). Therefore, it seems likely that the active species in these two systems is the same or very similar [36]. However, despite its higher molecular weight, *st*-PS produced by **Ti-3** possesses a lower T_g (and comparable T_m) than *st*-PS produced by **Ti-8**. This might stem from tiny amounts of atactic polystyrene (*at*-PS) in the *st*-PS produced by **Ti-3**. *at*-PS is miscible with *st*-PS [37], has a much lower T_g than *st*-PS, and consequently reduces the overall T_g value [38].

2.5. Homopolymerization of 1,3-Cyclohexadiene and its Copolymerization with Styrene

Poly(1,3-CHD) was successfully prepared by the action of **Ti-8** activated by MAO and shows a T_g of 78 °C. The analysis of the microstructure with respect to the regioselectivity of insertion was performed according to the method of Williamson by comparing the integrations of the olefinic protons to the allylic protons in the ¹H-NMR spectrum [39]. A ratio of approximately 40% of 1,2- *vs.* 60% of 1,4-addition was found. This is complemented by the ¹³C-NMR analysis, where a broad peak at $\delta = 130.8$ ppm proves the 1,4-CHD unit, whereas intense signals between $128 < \delta < 127$ ppm are indicative or the 1,2-CHD unit [40,41]. (The signal at $\delta = 120.2$ ppm in ¹³C-NMR stems from tetrachloroethane, an impurity in C₂D₂Cl₄).

Copolymers containing poly(1,3-cyclohexadiene) have recently attracted significant interest and a number of studies on the anionic copolymerization of styrene and 1,3-cyclohexadiene (1,3-CHD) [42] by an alkyl lithium initiator appeared [43-47]. These polymers show excellent thermal stability due to their high T_g -values, which make them unique in the polydiene family. These unusual high T_g -values were attributed to the cyclic structure of the repeat unit of poly(1,3-CHD), which obviously increases the degree of polymer rigidity relative to other acyclic dienes [48]. Here we report on the copolymerization of styrene with 1,3-CHD by the action of both **Ti-3** and **Ti-8** activated by MAO (Scheme 4).





The results are summarized in Table 4. PS-*co*-poly(1,3-CHD) exhibit a higher T_g (103 °C) than polystyrene. In fact the observed T_g is similar to the ones found in copolymers prepared via the alternating anionic copolymerization of styrene and 1,3-cyclohexadiene [43]. Williamson *et al.* reported that T_g -values were approximately 100 °C for all copolymer compositions. The presence of a single glass transition temperature also supports the formation of a single copolymer. Due to the very low ROMP-propensity of 1,3-cyclohexadiene, ROMP-derived structures can be ruled out. In addition, no additional signals, which could be assigned to such ROMP-derived structures can be seen, neither in the ¹H- nor in the ¹³C-NMR spectra.

	Cat:MAO:Styrene:1,3-CHD	X1,3-CHD	Activity ^[a]	M_n (g/mol)	PDI	<i>T_g</i> (°C)	T_m (°C)
Ti-3	1:2,000:10,000:10,000	0	170	117,000	1.45	86	271
Ti-8	1:2,000:10,000:10,000	>20 ^[b]	640	288,000	1.89	103	-

Table 4. Copolymerization of styrene and 1,3-CHD using Ti-8 and Ti-3.

Reaction time: 1h. T = 50 °C; [a] kg/mol barh. n.d : not determined. $\chi_{1,3-CHD}$ =mol-fraction of 1,3-CHD in the copolymer; ^[b] estimated from the ¹³C NMR.

Ti-3 activated by MAO was *not* capable of copolymerizing styrene with 1,3-CHD. Only PS formed. However, we were able to prepare a high number-average molecular weight ($M_n = 288,000$ g/mol) copolymer by using **Ti-8** activated by MAO. The resulting polymer was characterized by both ¹H-(Figure 7) and ¹³C-NMR (Figure 8).

Figure 7. ¹H-NMR spectra of (a) PS (b) poly(1,3-CHD) (c) PS-*co*-poly(1,3-CHD) in CDCl₄ prepared by the action of **Ti-8**/MAO.

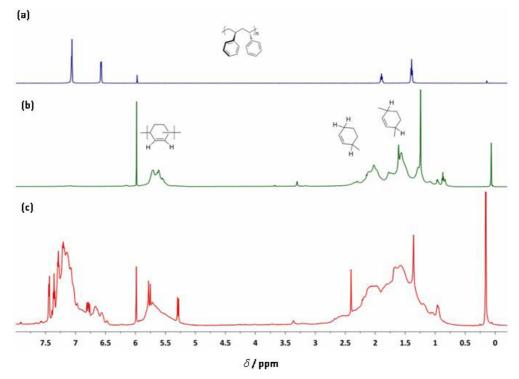
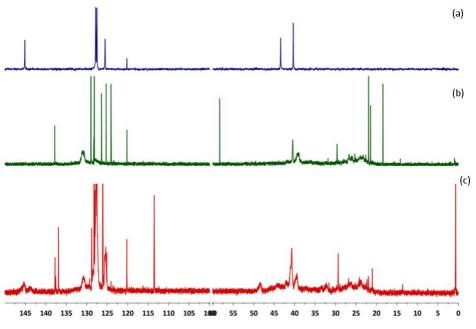


Figure 8. ¹³C NMR spectra of (a) PS (b) poly(1,3-CHD) (c) PS-*co*-poly(1,3-CHD) in CDCl₄ prepared by the action of **Ti-8**/MAO.

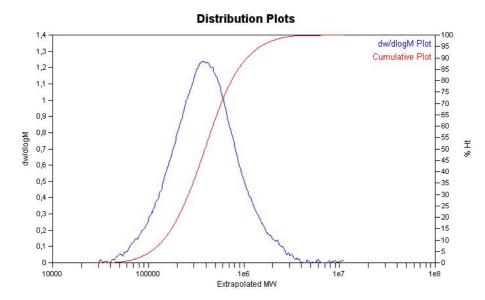




The microstructure of the copolymer of 1,3-CHD with styrene can at least be elucidated though not perfectly analyzed via both ¹H- and ¹³C-NMR. In the ¹H-NMR, both the signals of PS and poly(1,3-CHE) can be found, however, additional signals of a terminal vinyl group at $\delta = 5.29$ (d, J = 10.8 Hz), 5.78 (d, J = 17.5 Hz) and 6.79–6.97 ppm (dd, $J_1 = 17$ Hz, $J_2 = 11$ Hz) become visible and can, together with the signals around $\delta = 7.4$ ppm be attributed to non-reacted, free styrene, which could hardly be removed from the copolymer. In addition, more olefinic and aromatic signals appear in the region $7.5 < \delta < 6.5$ ppm than could be expected for a simple block copolymer, i.e. PS-b-poly(1,3-CHD). In the ¹³C-NMR, the signals for st-PS, though very broad, appear at $\delta = 145$ ppm. Also, the signals for poly(1,3-CHD) in the range $131 < \delta < 125$ ppm can be found. The sharp signals at $\delta = 113.5$, 126.1, 128.0, 128.8, 136.9 and 137.6 ppm stem from free styrene. However, as in the ¹H-NMR, additional signals in the region $131 < \delta < 125$ ppm can be observed. In view of these additional signals in both the ¹H- and ¹³C-NMR, a random copolymer structure must be assumed for PS-co-poly(1,3-CHD). Unfortunately, because of these additional signals, the overall composition of the copolymer, i.e. the relative ratio of PS vs. poly(1,3-CHD) units cannot be accurately calculated from the integrals for the phenyl group of styrene (7.5 < δ < 6.5 ppm) and the olefinic signals of the poly(1,3-cyclohexadiene) units (5.8 < δ < 5.3 ppm). Nevertheless, a comparison of the signals at δ = 40.3 ppm (CH of PS) with the signals around $41 < \delta < 39.5$ ppm (CH-groups of poly(1,3-CHD)) allows for a rough estimation of that least 20 mol-% of PS being present within the copolymer.

The monomodal character of the resulting polymer (Figure 9), its comparably low PDI (1.89) as well as the NMR spectra strongly suggest the formation of a copolymer, *i.e.* PS-*co*-poly(1,3-CHD) instead of a mixtures of two homopolymers, *i.e.* of poly(1,3-CHD) and PS.

Figure 9. GPC-trace of PS-co-poly(1,3-CHD) prepared by the action of Ti-8/MAO.



3. Experimental

3.1. General

Methylalumoxane (MAO, 10 wt.-% solution in toluene) was purchased from Aldrich. The toluene was removed *in vacuo* and the remaining white powder was dried *in vacuo* to remove any free

trimethylaluminium. Ethylene gas was purchased from Air Products and purified by passing through columns filled with BASF catalyst R 3-11G (Ludwigshafen, Germany) and 3 Å molecular sieves (Aldrich). All homopolymerization reactions were performed in Schlenk tubes under an inert atmosphere. All copolymerization reactions of ethylene with cyclic olefins were performed in a Buchi-Uster Pressure Reactor (polyclave) equipped with a Huber Thermostat (Unistat Tango Nuevo). The monomer feed of the gaseous monomer was kept constant with a Büchi pressflow bpc 6010 flow controller. The reaction was monitored by a bdsmc Büchi data system. NMR spectra were recorded on a Bruker Avance 600 (600.25 MHz for proton and 150.93 MHz for carbon) spectrometer at 20 °C unless specified otherwise. Proton and carbon spectra were referenced to internal solvent resonances and are reported in ppm. Molecular weights and molecular weight distributions were measured by high temperature gel permeation chromatography (HT-GPC) on three consecutive Waters Styragel HR4 4.6 × 300 mm columns in 1,2,4-trichlorobenzene at 145 °C using a 1515 isocratic pump, a 1717 Autosampler and a 2415 refractive index (RI) detector (all Waters Co, USA). The flow rate was set to 1 mL/min. Narrow PS standards in the range $162 < M_n < 6035000 \text{ g}\text{-mol}^{-1}$ (Easi Vial-red, yellow and green) were purchased from Polymer Labs. DSC data were recorded by heating under a nitrogen atmosphere on a DSC7 Perkin-Elmer differential scanning calorimeter. The glass transition temperature (T_g) of the polymers was determined by TMA using a UIP-70 M thermomechanical analyzer at a heating rate of 2.5 °C/min.

3.2. Homopolymerization of Ethylene

Polymerizations were carried out in a 500 mL Büchi autoclave reactor. The reactor was dried for 4 hrs under vacuum at 100 °C, cooled to room temperature, and flushed several times with argon. The solvents and reactants (250 mL of toluene, MAO and a toluene solution of the catalyst) were prepared in a glove-box and then introduced into the reactor under an argon atmosphere. The solution was then kept under constant stirring at 400 rpm and heated to the polymerization temperature (50 °C or 75 °C), and the ethylene pressure was raised to 4 bar. The ethylene pressure and reactor temperature were monitored and kept constant throughout the polymerization. The consumption of ethylene was followed continuously using a mass flow controller connected to a computer. The polymerization was stopped by closing the monomer supply and injecting methanol to the reactor. The polymer product was then poured into 500 mL of 10% HCl/methanol mixture, stirred for an hour, filtered, washed with water, and dried under vacuum for 24 h at 50 °C.

3.3. Homopolymerization of Styrene and 1-Hexene

A 25 mL Schlenk flask equipped with a magnetic stirrer, was evacuated *in vacuo* and then filled with monomer, then the appropriate volume of catalyst solution (in toluene) and co-catalyst were injected. Polymerizations were carried out for 1 h at room temperature for styrene with **Ti-8** and at 50 °C for styrene with **Ti-3** and 1-hexene, respectively, and finally quenched with 10% HCl in methanol (200 mL). The precipitated polymer was filtered, washed with water and then dried overnight *in vacuo*.

3.4. Copolymerization of Styrene with 1,3-Cyclohexadiene

A 20 mL Schlenk flask equipped with a magnetic stirrer was evacuated *in vacuo* and then filled with equimolar amounts of styrene and 1,3-cyclohexadiene, respectively. Then the appropriate amounts of catalyst and co-catalyst were combined in a beaker and injected into the system. The polymerization was carried out for 1 h at room temperature and then quenched with 10% HCl in methanol (50 mL). The precipitated polymer was filtered, washed with water and then dried overnight in a vacuum oven at 50 °C.

4. Conclusions

In summary, two constrained geometry-type catalysts, **Ti-8** and **Ti-3**, exhibited activity in ethylene homopolymerization and produced high molecular weight linear PEs with narrow polydispersity indices. **Ti-3** was effective in the polymerization of 1-hexene, where a switch in regioselectivity was observed during the polymerization. Both catalysts were also effective in the homopolymerization of styrene, though to a different extent, and *st*-PS with a high degree of stereoregularity was obtained. **Ti-3** activated by MAO also copolymerizes styrene with 1,3-cyclohexadiene resulting in copolymers with a comparably high poly(1,3-cyclohexadiene) content.

Acknowledgements

This work was supported by the Wissenschaftsgemeinschaft Wilhelm Gottfried Leibniz (WGL), The Federal Government of Germany and the Freistaat Sachsen.

References and Notes

- 1. Hustad, P.D. Frontiers in Olefin Polymerization: Reinventing the World's Most Common Synthetic Polymers. *Science* **2009**, *325*, 704-707.
- 2. Gibson, V.C.; Spitzmesser, S.K. Advances in Non-Metallocene Olefin Polymerization Catalysis. *Chem. Rev.* **2003**, *103*, 283-316.
- 3. Ittel, S.D.; Johnson, L.K.; Brookhart, M. Late-Metal Catalysts for Ethylene Homo- and Copolymerization. *Chem. Rev.* **2000**, *100*, 1169-1204.
- 4. Sinn, H.; Kaminsky, W.; Vollmer, H.; Woldt, R. "Living Polymers" on Polymerization with Extremely Productive Ziegler Catalysts. *Angew. Chem. Int. Ed.* **1980**, *19*, 390-392.
- 5. Sinn, H.; Kaminsky, W.; Stone, F.G.A.; Robert, W. Ziegler-Natta Catalysis. Adv. Organomet. Chem. 1980, 18, 99-149.
- 6. Kaminsky, W.; Miri, M.; Sinn, H.; Woldt, R. Bis(cyclopentadienyl)zirkon-verbindungen und Aluminoxan als Ziegler-Katalysatoren für die Polymerisation und Copolymerisation von Olefinen. *Makromol. Chem. Rapid Commun.* **1983**, *4*, 417-421.
- Kaminsky, W.; Külper, K.; Brintzinger, H.H.; Wild, F.R.W.P. Polymerization of Propene and Butene with a Chiral Zirconocene and Methylalumoxane as Cocatalyst. *Angew. Chem. Int. Ed.* 1985, 24, 507-508.
- 8. Ostoja-Starzeski, K.A.; Kelly, W.M.; Stumpf, A.; Freitag, D. Donor/Acceptor Metallocenes: A New Structure Principle in Catalyst Design. *Angew. Chem. Int. Ed.* **1999**, *38*, 2439-2443.

- Stevens, J.C.; Timmers, F.J.; Wilson, D.R.; Schmidt, G.F.; Nickias, P.N.; Rosen, R.K.; Knight, G.W.; Lai, S.-Y. Constrained Geometry Addition Polymerization Catalysts, Processes for Their Preparation, Precursors Therefor, Methods of Use and Novel Polymers Formed Therewith. *Eur. Patent Appl. EP0416815*, 1991.
- 10. Canich, J.M.; Hlatky, G.; Turner, G.; Howard, W. Aluminum-free Monocyclopentadienyl Metallocene Catalysts for Olefin Polymerization. *Int. Patent Appl.* WO/1992/000333, 1992.
- 11. McKnight, A.L.; Waymouth, R.M. Group 4 Ansa-Cyclopentadienyl-Amido Catalysts for Olefin Polymerization. *Chem. Rev.* **1998**, *98*, 2587-2598.
- 12. Braunschweig, H.; Breitling, F.M. Constrained Geometry Complexes--Synthesis and Applications. *Coord. Chem. Rev.* **2006**, *250*, 2691-2720.
- Buchmeiser, M.R.; Camadanli, S.; Wang, D.; Zou, Y.; Decker, U.; Kühnel, C.; Reinhardt, I. A Tandem Catalyst for the Simultaneous Ring-Opening Metathesis / Vinyl Insertion Polymerization. 2010, submitted.
- Voskoboynikov, A.Z.; Ryabov, A.N.; Coker, C.L.; Canich, J.N.M. Process for Producing Substituted Metallocene Compounds for Olefin Polymerization. *Int. Patent Appl.* WO/2006/065844, 2006.
- Domski, G.J.; Rose, J.M.; Coates, G.W.; Bolig, A.D.; Brookhart, M. Living Alkene Polymerization: New Methods for the Precision Synthesis of Polyolefins. *Prog. Polym. Sci.* 2007, 32, 30-92.
- Kleinschmidt, R.; Griebenow, Y.; Fink, G. Stereospecific Propylene Polymerization Using Half-Sandwich Metallocene/MAO Systems: A Mechanistic Insight. J. Mol. Cat. A Chem. 2000, 157, 83-90.
- Axelson, D.E.; Levy, G.C.; Mandelkern, L. A Quantitative Analysis of Low-Density (Branched) Polyethylenes by Carbon-13 Fourier Transform Nuclear Magnetic Resonance at 67.9 MHz. *Macromolecules* 1979, 12, 41-52.
- Galland, G.B.; de Souza, R.F.; Mauler, R.S.; Nunes, F.F. ¹³C NMR Determination of the Composition of Linear Low-Density Polyethylene Obtained with [η³-Methallyl-nickeldiimine]PF₆Complex. *Macromolecules* 1999, *32*, 1620-1625.
- 19. Galland, G.B.; Quijada, R.; Rojas, R.; Bazan, G.; Komon, Z.J.A. NMR Study of Branched Polyethylenes Obtained with Combined Fe and Zr Catalysts. *Macromolecules* **2002**, *35*, 339-345.
- 20. Usami, T.; Takayama, S. Fine-Branching Structure in High-pressure, Low-density Polyethylenes by 50.10-MHz Carbon-13 NMR Analysis. *Macromolecules* **1984**, *17*, 1756-1761.
- 21. Malik, T.M.; Carreau, P.J.; Schreiber, H.P.; Rudin, A.; Kale, L.; Tchir, W. Property Stabilization in Filled, Drawn Polyethylene. J. Appl. Polym. Sci. 1991, 43, 543-551.
- Liu, Z.; Somsook, E.; White, C.B.; Rosaaen, K.A.; Landis, C.R. Kinetics of Initiation, Propagation, and Termination for the [rac-(C₂H₄(1-indenyl)₂)ZrMe][MeB(C₆F₅)₃]-Catalyzed Polymerization of 1-Hexene. *J. Am. Chem. Soc.* 2001, *123*, 11193-11207.
- Lamberti, M.; Pappalardo, D.; Zambelli, A.; Pellecchia, C. Syndiospecific Polymerization of Propene Promoted by Bis(salicylaldiminato)titanium Catalysts: Regiochemistry of Monomer Insertion and Polymerization Mechanism. *Macromolecules* 2002, 35, 658-663.
- 24. Mitani, M.; Furuyama, R.; Mohri, J.-i.; Saito, J.; Ishii, S.; Terao, H.; Nakano, T.; Tanaka, H.; Fujita, T. Syndiospecific Living Propylene Polymerization Catalyzed by Titanium Complexes

Having Fluorine-Containing Phenoxy-Imine Chelate Ligands. J. Am. Chem. Soc. 2003, 125, 4293-4305.

- Lian, B.; Beckerle, K.; Spaniol, T.P.; Okuda, J. Regioselective 1-Hexene Oligomerization Using Cationic Bis(phenolato) Group-4 Metal Catalysts: Switch from 1,2- to 2,1-Insertion. *Angew. Chem. Int. Ed.* 2007, 46, 8507-8510.
- 26. Brintzinger, H.H.; Fischer, D.; Mülhaupt, R.; Rieger, B.; Waymouth, R.M. Stereospecific Olefin Polymerization with Chiral Metallocene Catalysts. *Angew. Chem. Int. Ed.* **1995**, *34*, 1143-1170.
- 27. Ishihara, N.; Seimiya, T.; Kuramoto, M.; Uoi, M. Crystalline Syndiotactic Polystyrene. *Macromolecules* **1986**, *19*, 2464-2465.
- 28. Ishihara, N.; Kuramoto, M.; Uoi, M. Stereospecific Polymerization of Styrene Giving the Syndiotactic Polymer. *Macromolecules* **1988**, *21*, 3356-3360.
- 29. Malanga, M. Syndiotactic Polystyrene Materials. Adv. Mater. 2000, 12, 1869-1872.
- Schellenberg, J. Recent Transition Metal Catalysts for Syndiotactic Polystyrene. *Prog. Polym. Sci.* 2009, 34, 688-718.
- Rodrigues, A.-S.; Kirillov, E.; Lehmann, C.W.; Roisnel, T.; Vuillemin, B.; Razavi, A.; Carpentier, J.-F. Allyl Ansa-Lanthanidocenes: Single-Component, Single-Site Catalysts for Controlled Syndiospecific Styrene and Styrene–Ethylene (Co)Polymerization. *Chem. Eur. J.* 2007, 13, 5548-5565.
- 32. Kirillov, E.; Lehmann, C.W.; Razavi, A.; Carpentier, J.-F. Highly Syndiospecific Polymerization of Styrene Catalyzed by Allyl Lanthanide Complexes. *J. Am. Chem. Soc.* **2004**, *126*, 12240-12241.
- 33. Jensen, T.R.; Yoon, S.C.; Dash, A.K.; Luo, L.; Marks, T.J. Organotitanium-Mediated Stereoselective Coordinative/Insertive Homopolymerizations and Copolymerizations of Styrene and Methyl Methacrylate. *J. Am. Chem. Soc.* **2003**, *125*, 14482-14494.
- 34. Feil, F.; Harder, S. New Stereochemical Assignments of ¹³C NMR Signals for Predominantly Syndiotactic Polystyrene. *Macromolecules* **2003**, *36*, 3446-3448.
- 35. Tonelli, A.E. Stereosequence-dependent Carbon-13 NMR Chemical Shifts in Polystyrene. *Macromolecules* **1983**, *16*, 604-607.
- 36. Rodrigues, A.-S.; Kirillov, E.; Carpentier, J.-F. Group 3 and 4 Single-Site Catalysts for Stereospecific Polymerization of Styrene. *Coord. Chem. Rev.* **2008**, *252*, 2115-2136.
- 37. Hong, B.K.; Jo, W.H.; Kim, J. Miscibility of Syndiotactic Polystyrene/Atactic Polystyrene Blends by Crystallization Kinetics and Enthalpy Relaxation. *Polymer* **1998**, *39*, 3753-3757.
- 38. Chen, C.-M.; Hsieh, T.-E.; Ju, M.-Y. Effects of Polydispersity Index and Molecular Weight on Crystallization Kinetics of Syndiotactic Polystyrene (sPS). *J. Alloys Compd.* **2009**, *480*, 658-661.
- Williamson, D.T.; Elman, J.F.; Madison, P.H.; Pasquale, A.J.; Long, T.E. Synthesis and Characterization of Poly(1,3-cyclohexadiene) Homopolymers and Star-Shaped Polymers. *Macromolecules* 2001, 34, 2108-2114.
- 40. Longo, P.; Freda, C.; Ruiz de Ballesteros, O.; Grisi, F. Highly Stereoregular Polymerization of 1,3-Cyclohexadiene in the Presence of Cp₂Ni-MAO Catalyst. *Macromol. Chem. Phys.* **2001**, *202*, 409-412.

- Sharaby, Z.; Martan, M.; Jagur-Grodzinski, J. Stereochemistry of Poly(1,3-cyclohexadienes). NMR Investigation of Effects due to the Solvent Medium and to the Mechanism of Polymerization. *Macromolecules* 1982, 15, 1167-1173.
- 42. Hong, K.; Mays, J.W. 1,3-Cyclohexadiene Polymers. 1. Anionic Polymerization. *Macromolecules* **2001**, *34*, 782-786.
- 43. Williamson, D.T.; Buchanan, T.D.; Elkins, C.L.; Long, T.E. Synthesis of Block Copolymers Based on the Alternating Anionic Copolymerization of Styrene and 1,3-Cyclohexadiene. *Macromolecules* **2004**, *37*, 4505-4511.
- 44. Imaizumi, K.; Ono, T.; Natori, I.; Sakurai, S.; Takeda, K. Microphase-Separated Structure of 1,3-Cyclohexadiene/butadiene Triblock Copolymers and Its effect on Mechanical and Thermal Properties. J. Polym. Sci, Part B: Polym. Phys. 2001, 39, 13-22.
- 45. Natori, I.; Inoue, S. Living Anionic Polymerization of 1,3-Cyclohexadiene with the n-Butyllithium/N,N,N',N'-Tetramethylethylenediamine System. Copolymerization and Block Copolymerization with Styrene, Butadiene, and Isoprene. *Macromolecules* **1998**, *31*, 982-987.
- Hong, K.; Mays, J.W. 1,3-Cyclohexadiene Polymers. 3. Synthesis and Characterization of Poly(1,3-cyclohexadiene-block-styrene). *Macromolecules* 2001, 34, 3540-3547.
- 47. Heiser, D.E.; Okuda, J.; Gambarotta, S.; Mülhaupt, R. Catalytic 1,3-Cyclohadiene Homopolymerization and Regioselective Copolymerization with Ethylene. *Macromol. Rapid Commun.* 2005, 206, 195-202.
- Natori, I.; Imaizumi, K.; Yamagishi, H.; Kazunori, M. Hydrocarbon Polymers Containing Sixmembered Rings in the Main Chain. Microstructure and Properties of Poly(1,3-cyclohexadiene). *J. Polym. Sci., Part B: Polym. Phys.* 1998, 36, 1657-1668.

Sample Availability: Contact the authors.

 \bigcirc 2011 by the authors; licensee MDPI, Basel, Switzerland. This article is an open access article distributed under the terms and conditions of the Creative Commons Attribution license (http://creativecommons.org/licenses/by/3.0/).