



Article

Emergence of Non-Fourier Hierarchies

Tamás Fülöp ^{1,2}, Róbert Kovács ^{1,2,3},*, Ádám Lovas ¹, Ágnes Rieth ¹, Tamás Fodor ¹, Mátyás Szücs ^{1,2}, Péter Ván ^{1,2,3} and Gyula Gróf ¹

- Department of Energy Engineering, Faculty of Mechanical Engineering, BME, 1521 Budapest, Hungary; fulop@energia.bme.hu (T.Fü.); lovas.adam91@gmail.com (Á.L.); rieth.agnes@gmail.com (Á.R.); tamas.fdr@gmail.com (T.Fo.); szucsmatyas@energia.bme.hu (M.S.); van.peter@wigner.mta.hu (P.V.); grof@energia.bme.hu (G.G.)
- ² Montavid Thermodynamic Research Group, 1112 Budapest, Hungary
- Department of Theoretical Physics, Institute for Particle and Nuclear Physics, Wigner Research Centre for Physics, 1525 Budapest, Hungary
- * Correspondence: kovacsrobert@energia.bme.hu

Received: 21 August 2018; Accepted: 26 October 2018; Published: 30 October 2018



Abstract: The non-Fourier heat conduction phenomenon on room temperature is analyzed from various aspects. The first one shows its experimental side, in what form it occurs, and how we treated it. It is demonstrated that the Guyer-Krumhansl equation can be the next appropriate extension of Fourier's law for room-temperature phenomena in modeling of heterogeneous materials. The second approach provides an interpretation of generalized heat conduction equations using a simple thermo-mechanical background. Here, Fourier heat conduction is coupled to elasticity via thermal expansion, resulting in a particular generalized heat equation for the temperature field. Both aforementioned approaches show the size dependency of non-Fourier heat conduction. Finally, a third approach is presented, called pseudo-temperature modeling. It is shown that non-Fourier temperature history can be produced by mixing different solutions of Fourier's law. That kind of explanation indicates the interpretation of underlying heat conduction mechanics behind non-Fourier phenomena.

Keywords: non-Fourier heat conduction; thermal expansion; heat pulse experiments; pseudo-temperature; Guyer-Krumhansl equation

1. Introduction

The Fourier's law [1]

$$\mathbf{q} = -k \overset{\rightarrow}{\nabla} T \tag{1}$$

is one of the most applicable, well-known elementary physical laws in engineering practice. Here, **q** is the heat flux vector, *T* is absolute temperature, *k* is thermal conductivity. However, as all the constitutive equations, it also has limits of validation. Phenomena that do not fit into these limits, called non-Fourier heat conduction, appear in many different forms. Some of them occur at low temperature such as the so-called second sound and ballistic (thermal expansion induced) propagation [2–7]. These phenomena have been experimentally measured several times [8–11] and many generalized heat equations exist to simulate them [12–20]. The success in low-temperature experiments resulted in the extension of this research field to find the deviation at room temperature as well. One of the most celebrated result is related to Mitra et al. [21,22] where the measured temperature history was very similar to a wave-like propagation. However, these results have not been reproduced by anyone and undoubtedly demanded for further investigation.

Entropy **2018**, 20, 832

In most of the room-temperature measurements, the existence of Maxwell-Cattaneo-Vernotte (MCV) type behavior attempted to be proved [23,24]. It is this MCV equation that is used to model the aforementioned second sound, the dissipative wave propagation form of heat [3,25,26]. The validity of MCV equation for room-temperature behavior has not yet been justified, despite of the numerous experiments. It is important to note that many other extensions of Fourier equation exist beyond the MCV one, such as the Guyer-Krumhansl (GK) equation [27–32], the dual-phase-lag model [33], and their modifications, too [7,34,35]. Some of these possess stronger physical background, some others not [36–38]. Here we would like to emphasize that we restrict ourselves to the GK equation that shows the simplest hierarchical arrangement of Fourier's law and applicable for room-temperature problems.

The simplest extension of MCV equation is the GK model, which reads:

$$\tau \dot{\mathbf{q}} + \mathbf{q} + k \overset{\rightarrow}{\nabla} T - \kappa^2 \triangle \mathbf{q} = 0, \tag{2}$$

where the coefficient τ is called relaxation time and κ^2 is regarded as a dissipation parameter and the dot denotes the time derivative. This GK-type constitutive equation contains the MCV-type by considering $\kappa^2=0$ and the Fourier equation taking $\tau=\kappa^2=0$. This feature of GK equation allows to model both wave-like temperature history and over-diffusive one. This is more apparent when one applies the balance equation of internal energy to eliminate \mathbf{q} :

$$\rho c \dot{T} + \overrightarrow{\nabla} \cdot \mathbf{q} = 0, \tag{3}$$

with mass density ρ , specific heat c and volumetric source neglected, one obtains

$$\tau \ddot{T} + \dot{T} = a \triangle T + \kappa^2 \triangle \dot{T},\tag{4}$$

with thermal diffusivity $a=k/(\rho c)$. One can realize that Equation (4) contains the Fourier heat equation

$$\dot{T} = a \triangle T \tag{5}$$

as well as its time derivative, with different coefficients. It becomes more visible after rearranging Equation (4):

$$\tau \left(\dot{T} - \frac{\kappa^2}{\tau} \triangle T \right) + \dot{T} - a \triangle T = 0. \tag{6}$$

when the so-called [39,40] Fourier resonance condition $\kappa^2/\tau=a$ holds, the solutions of the Fourier Equation (5) are covered by the solutions of (4). Meanwhile, when $\kappa^2 < a\tau$ the wave-like behavior is recovered, and this domain is known as under-damped region. In the opposite case ($\kappa^2 > a\tau$), there is no visible wave propagation and it is called over-diffusive (or over-damped) region. We measured the corresponding over-diffusive effect several times in various materials such as metal foams, rocks and in a capacitor, too [39,40]. Furthermore, a similar temperature history was observed in a biological material [38]. It is also important to note that originally the GK equation is derived from Boltzmann equation applying phonon hydrodynamics in the background. Here, we would like to emphasize that in non-equilibrium thermodynamics it can also be derived without assuming any phonon interaction in the material [6,7] keeping the GK equation applicable for room-temperature heat conduction.

In this paper, further aspects of over-diffusive propagation are discussed. In the following sections the size dependence of the observed over-damped phenomenon is discussed both experimentally and theoretically. Moreover, the approach of pseudo-temperature is presented to provide one concrete possible interpretation for non-Fourier heat conduction.

Entropy **2018**, 20, 832 3 of 13

2. Size Dependence

Our measurements reported here are performed on basalt rock samples with three different thicknesses, 1.86, 2.75 and 3.84 mm, respectively. We have applied the same apparatus of heat pulse experiment as described in [39,40], schematically depicted in Figure 1 below.

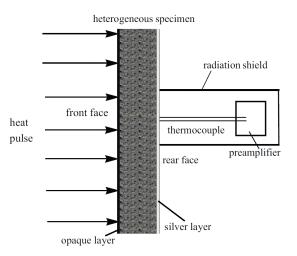


Figure 1. Setup of our heat pulse experiment [40].

In each case, the rear-side temperature history was measured and numerically evaluated solving the GK equation with constant coefficients, i.e., they do not depend on the temperature due to its small change. It is also assumed that the GK equation characterizes the whole sample. We choose the GK equation as the simplest thermodynamically consistent one that can predict signal shapes observed in room-temperature measurements. (The heat pulse setup—a widely used one for transient heat conduction measurements—is not capable of obtaining space dependence of temperature along the sample but even such measurement data would be insufficient to determine an underlying partial differential equation - any experimental data can only refute or support an equation (at some confidence level).) The GK coefficients used below are best fits. The recorded dimensionless temperature signals are plotted in Figures 2–4. In these figures, the dashed line shows the solution of Fourier equation using thermal diffusivity corresponding to the initial part of temperature rising on the rear side. The measured signal deviates from the Fourier-predicted one even when considering non-adiabatic (cooling) boundary condition. That deviation weakens with increasing sample thickness; for the thickest one it is hardly visible, and the prediction of Fourier's law is almost acceptable.

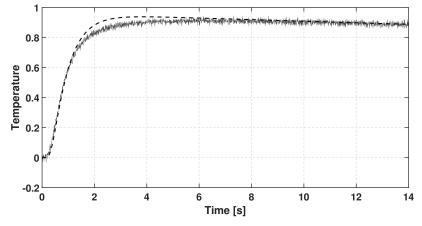


Figure 2. Data recorded for basalt rock sample with thickness of 1.86 mm. The dashed line shows the prediction of Fourier's law.

Entropy **2018**, 20, 832 4 of 13

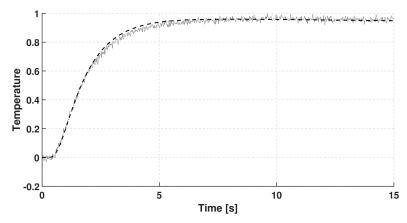


Figure 3. Data recorded for basalt rock sample with thickness of 2.75 mm. The dashed line shows the prediction of Fourier's law.

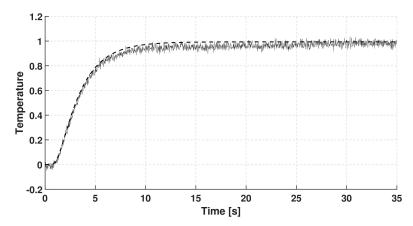


Figure 4. Data recorded for basalt rock sample with thickness of 3.84 mm. The dashed line shows the prediction of Fourier's law.

The evaluation of the thinnest sample using the GK equation is shown in Figure 5. The fitted coefficients are summarized in Table 1. It is important to mention that MCV equation using the presented parameters would show a wave-like propagation that is not observed in the experiments.

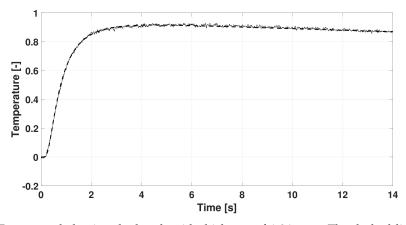


Figure 5. Data recorded using the basalt with thickness of 1.86 mm. The dashed line shows the prediction of GK equation.

Entropy **2018**, 20, 832 5 of 13

Thickness L, [mm]	Fourier Thermal Diffusivity a_F , $10^{-6} \left[\frac{m^2}{s} \right]$	Guyer-Krumhansl Thermal Diffusivity a_{GK} , $\cdot 10^{-6} \left[\frac{\mathrm{m}^2}{\mathrm{s}} \right]$	Relaxation Time τ, [s]	Dissipation Parameter κ^2 , $\cdot 10^{-6}$ [m ²]
1.86	0.62	0.55	0.738	0.509
2.75	0.67	0.604	0.955	0.67
3.84	0.685	0.68	0.664	0.48

Table 1. Summarized results of fitted coefficients in Fourier and GK equations.

Deviation from the Fourier prediction is weak but is clearly present, and has size dependent attributes. Concerning the ratio of parameters, i.e., investigating how considerably the Fourier resonance condition $a\tau/\kappa^2=1$ is violated, the outcome can be seen in Table 2. As analysis of the results, it is remarkable to note the deviation of the GK fitted thermal diffusivity from the Fourier fitted one, and that this deviation is size dependent. For the thickest sample, which can be well described by Fourier's law, the fitted thermal diffusivity values are practically equal, and the ratio of parameters is very close to the Fourier resonance value 1.

Table 2. Ratio of the fitted coefficients.

Thickness L, [mm]	Ratio of Parameters $\frac{a_{GK}\tau}{\kappa^2}$
1.86	0.804
2.75	0.854
3.84	0.943

The next section is devoted to a possible explanation for the emergence of a generalized heat equation with higher time and space derivatives. All coefficients of the higher time and space derivative terms are related to well-known material parameters. The result also features size dependent non-Fourier deviation.

3. Seeming Non-Fourier Heat Conduction Induced by Elasticity Coupled via Thermal Expansion

While, in general, one does not have a direct physical interpretation of the phenomenon that leads to, at the phenomenological level, non-Fourier heat conduction here follows a case where we do know this background phenomenon. Namely, in case of heat conduction in solids, a plausible possibility is provided by an interplay between elasticity and thermal expansion. Namely, without thermal expansion, elasticity—a tensorial behavior—is not coupled to Fourier heat conduction—a vectorial one—in isotropic materials. However, with nonzero thermal expansion, strains and displacements must be in accord both with what elastic mechanics dictates and with what position dependent temperature imposes. The coupled set of equations of Fourier heat conduction, of elastic mechanics and of kinematic relationships, after eliminating the kinematic and mechanical quantities, leads to an equation for temperature only that contains higher derivative corrections to Fourier's equation. It is important to check how remarkable these corrections are. In the following section we present this derivation and investigation.

The Basic Equations

In all respects involved, we choose the simplest assumptions: the small-strain regime, a Hooke-elastic homogeneous and isotropic solid material, with constant thermal expansion coefficient, essentially being at rest with respect to an inertial reference frame. Kinematic, mechanical and thermodynamical quantities and their relationships are considered along the approach detailed in [41–43].

Entropy **2018**, 20, 832 6 of 13

The Hooke-elastic homogeneous and isotropic material model states, at any position **r**, the constitutive relationship

$$\sigma^{d} = E^{d} \mathbf{D}^{d}, \quad \sigma^{s} = E^{s} \mathbf{D}^{s}, \qquad E^{d} = 2G, \quad E^{s} = 3K,$$
 (7)

$$\sigma = E^{d} \mathbf{D}^{d} + E^{s} \mathbf{D}^{s} = E^{d} \mathbf{D} + \left(E^{s} - E^{d} \right) \mathbf{D}^{s}$$
(8)

between stress tensor σ and elastic deformedness tensor **D** (which, in many cases, coincides with the strain tensor), where ^d and ^s denote the deviatoric (traceless) and spherical (proportional to the unit tensor 1) parts, i.e.,

$$D^{s} = \frac{1}{3} (tr D) 1$$
, $D^{d} = D - D^{s}$; hence, e.g., $1^{s} = 1$, $1^{d} = 0$. (9)

Stress induces a time derivative in the velocity field ${\bf v}$ of the solid medium, according to the equation

$$\varrho \dot{\mathbf{v}} = \boldsymbol{\sigma} \cdot \overset{\leftarrow}{\nabla} \tag{10}$$

with mass density ϱ being constant in the in the small-strain regime; hereafter $\overset{\leftarrow}{\nabla}$ and $\overset{\rightarrow}{\nabla}$ denote derivative of the function standing to the left and to the right, respectively, to display the tensorial order (tensorial index order) properly for vector/tensor valued functions. For the velocity gradient L and its symmetric part, one has

$$\mathbf{L} = \mathbf{v} \otimes \overset{\leftarrow}{\nabla}, \quad \operatorname{tr} \mathbf{L}^{\operatorname{sym}} = \operatorname{tr} \mathbf{L} = \mathbf{v} \cdot \overset{\leftarrow}{\nabla}, \quad (\mathbf{L}^{\operatorname{sym}})^{\operatorname{s}} = \frac{1}{3} \left(\operatorname{tr} \mathbf{L}^{\operatorname{sym}} \right) \mathbf{1} = \frac{1}{3} \left(\mathbf{v} \cdot \overset{\leftarrow}{\nabla} \right) \mathbf{1}, \tag{11}$$

$$\left(\mathbf{L}^{\text{sym}} \cdot \overset{\leftarrow}{\nabla}\right) \cdot \overset{\leftarrow}{\nabla} = \frac{1}{2} \partial_i \partial_j (\partial_i v_j + \partial_j v_i) = \frac{1}{2} \left[\triangle \left(\overset{\rightarrow}{\nabla} \cdot \mathbf{v}\right) + \triangle \left(\overset{\rightarrow}{\nabla} \cdot \mathbf{v}\right) \right] = \triangle \left(\mathbf{v} \cdot \overset{\leftarrow}{\nabla}\right), \tag{12}$$

$$\left(\mathbf{L}\cdot\stackrel{\leftarrow}{\nabla}\right)\cdot\stackrel{\leftarrow}{\nabla} = \triangle\left(\mathbf{v}\cdot\stackrel{\leftarrow}{\nabla}\right),\tag{13}$$

where the Einstein summation convention for indices has also been applied. Again, using this convention, and the Kronecker delta notation, to any scalar field f,

$$\partial_{j}(f\delta_{ij}) = \delta_{ij}\partial_{j}f = \partial_{i}f, \qquad (f\mathbf{1})\cdot\stackrel{\leftarrow}{\nabla} = \stackrel{\rightarrow}{\nabla}f$$
 (14)

follow, which are also to be used below.

The small-deformedness relationship among the kinematic quantities, with linear thermal expansion coefficient α considered constant, and absolute temperature T, is

$$\mathbf{L}^{\text{sym}} = \dot{\mathbf{D}} + \alpha \dot{T} \mathbf{1}. \tag{15}$$

For specific internal energy *e*,

$$e = cT + \frac{E^{s}\alpha}{\varrho}T\operatorname{tr}\mathbf{D}^{s} + e_{el}, \quad e_{el} = \frac{E^{d}}{2\varrho}\operatorname{tr}\left[\left(\mathbf{D}^{d}\right)^{2}\right] + \frac{E^{s}}{2\varrho}\operatorname{tr}\left[\left(\mathbf{D}^{s}\right)^{2}\right],$$
 (16)

its balance,

$$\varrho\dot{e} = \operatorname{tr}(\sigma \mathbf{L}) - \mathbf{q} \cdot \overset{\leftarrow}{\nabla}, \tag{17}$$

Entropy **2018**, 20, 832 7 of 13

after subtracting the contribution $\varrho \dot{e}_{\rm el}$ coming from specific elastic energy $e_{\rm el}$ and the corresponding elastic part ${\rm tr}(\sigma \dot{\bf D})$ of the mechanical power ${\rm tr}(\sigma {\bf L})$, is

$$\varrho (e - e_{\rm el})^{\cdot} = \varrho c \dot{T} + E^{\rm s} \alpha T_0 \operatorname{tr} \dot{\mathbf{D}}^{\rm s} = -\mathbf{q} \cdot \overset{\leftarrow}{\nabla}, \quad \text{with} \quad \mathbf{q} = -k \overset{\rightarrow}{\nabla} T,$$
 (18)

where c is specific heat corresponding to constant zero stress (or pressure), temperature has been approximated in one term of (18) by an initial homogeneous absolute temperature value T_0 to stay in accord with the linear (small-strain) approximation, and heat flux \mathbf{q} follows the Fourier heat conduction constitutive relationship with thermal conductivity k also treated as a constant.

The Derivation

The strategy is to eliminate σ in favor of (with the aid of) **D**, then **D** is eliminated in favor of \mathbf{L}^{sym} , after which we can realize that both from the mechanical direction and from the thermal one we obtain relationship between $\mathbf{v} \cdot \nabla$ and T, which, eliminating $\mathbf{v} \cdot \nabla$, yields an equation for T only.

Starting with the thermal side,

$$\varrho c \dot{T} + E^{s} \alpha T_{0} \operatorname{tr} \left(\mathbf{L}^{sym} - \alpha \dot{T} \mathbf{1} \right)^{s} = \varrho c \dot{T} + E^{s} \alpha T_{0} \left(\mathbf{v} \cdot \overset{\leftarrow}{\nabla} \right) - E^{s} \alpha^{2} T_{0} \dot{T} \cdot 3 = \\
= \left(\underbrace{\varrho c - 3E^{s} \alpha^{2} T_{0}}_{\gamma_{1}} \right) \dot{T} + E^{s} \alpha T_{0} \left(\mathbf{v} \cdot \overset{\leftarrow}{\nabla} \right), \qquad (19)$$

$$= - \mathbf{q} \cdot \overset{\leftarrow}{\nabla} = - \left(-k \overset{\rightarrow}{\nabla} T \right) \cdot \overset{\leftarrow}{\nabla} = k \triangle T \implies \\
E^{s} \alpha T_{0} \left(\mathbf{v} \cdot \overset{\leftarrow}{\nabla} \right) = k \triangle T - \gamma_{1} \dot{T}. \qquad (20)$$

Meanwhile, from the mechanical direction, aiming at being in tune with (20):

$$E^{s}\alpha T_{0}\left(\mathbf{\ddot{v}}\cdot\overset{\leftarrow}{\nabla}\right) = E^{s}\alpha T_{0}\frac{1}{\varrho}\left(\dot{\sigma}\cdot\overset{\leftarrow}{\nabla}\right)\cdot\overset{\leftarrow}{\nabla} =$$

$$= \frac{E^{s}\alpha T_{0}}{\varrho}\left\{\left[E^{d}\mathbf{D} + \left(E^{s} - E^{d}\right)\mathbf{\dot{D}}^{s}\right]\cdot\overset{\leftarrow}{\nabla}\right\}\cdot\overset{\leftarrow}{\nabla} =$$

$$= \frac{E^{s}\alpha T_{0}}{\varrho}\left\{\left[E^{d}\left(\mathbf{L}^{sym} - \alpha\dot{T}\mathbf{1}\right) + \left(E^{s} - E^{d}\right)\left(\mathbf{L}^{sym} - \alpha\dot{T}\mathbf{1}\right)^{s}\right]\cdot\overset{\leftarrow}{\nabla}\right\}\cdot\overset{\leftarrow}{\nabla} =$$

$$= \frac{E^{s}\alpha T_{0}}{\varrho}\left\{\left[E^{d}\mathbf{L}^{sym} - E^{d}\alpha\dot{T}\mathbf{1} + \left(E^{s} - E^{d}\right)\frac{1}{3}\left(\mathbf{v}\cdot\overset{\leftarrow}{\nabla}\right)\mathbf{1} - \left(E^{s} - E^{d}\right)\alpha\dot{T}\mathbf{1}\right]\cdot\overset{\leftarrow}{\nabla}\right\}\cdot\overset{\leftarrow}{\nabla} =$$

$$= \frac{E^{s}\alpha T_{0}}{\varrho}\left[E^{d}\Delta\left(\mathbf{v}\cdot\overset{\leftarrow}{\nabla}\right) + \frac{E^{s} - E^{d}}{3}\Delta\left(\mathbf{v}\cdot\overset{\leftarrow}{\nabla}\right) - E^{s}\alpha\Delta\dot{T}\right] =$$

$$= \frac{E^{s}\alpha T_{0}}{\varrho}\left[\frac{E^{s} + 2E^{d}}{3}\Delta\left(\mathbf{v}\cdot\overset{\leftarrow}{\nabla}\right) - E^{s}\alpha\Delta\dot{T}\right] =$$

$$= \frac{E^{s} + 2E^{d}}{3\varrho}\Delta\left[E^{s}\alpha T_{0}\left(\mathbf{v}\cdot\overset{\leftarrow}{\nabla}\right)\right] - \frac{(E^{s}\alpha)^{2}T_{0}}{\varrho}\Delta\dot{T} =$$

$$= \frac{E^{s} + 2E^{d}}{3\varrho}\Delta\left(k\Delta T - \gamma_{1}\dot{T}\right) - \frac{(E^{s}\alpha)^{2}T_{0}}{\varrho}\Delta\dot{T}; \text{ in parallel,}$$

$$= (k\Delta T - \gamma_{1}\dot{T}) = k\Delta \ddot{T} - \gamma_{1}\ddot{T} \quad [cf. (20)]$$

Entropy 2018, 20, 832 8 of 13

(where c_{\parallel} is the longitudinal elastic wave propagation velocity); hence, summarizing the final result in two equivalent forms,

$$(\gamma_1 \dot{T} - k \triangle T)^{"} = c_{\parallel}^2 \triangle \left(\underline{\gamma_1} \dot{T} - k \triangle T\right) + \frac{(E^s \alpha)^2 T_0}{\varrho} \triangle \dot{T}, \qquad (22)$$

$$\gamma_1 \left(\ddot{T} - \underline{c_{\parallel}^2} \triangle T \right)^{\cdot} = k \triangle \gamma_1 \left(\ddot{T} - c_{\parallel}^2 \triangle T \right) + \frac{(E^{s} \alpha)^2 T_0}{\rho} \triangle \dot{T}. \tag{23}$$

The first form here tells us that we have here the wave equation of a heat conduction equation, the last term on the r.h.s. somewhat detuning the heat conduction equation of the r.h.s. with respect to the one on the l.h.s. (the underlined coefficient is the one becoming modified when its term is melted together with the last term). In the meantime, the second form shows the heat conduction equation of a wave equation, the last term on the r.h.s. detuning the underlined coefficient.

Both forms show that coupling, after elimination, leads to a hierarchy of equations, with an amount of detuning that is induced by the coupling—for similar further examples, see [44].

We close this section by rewriting the final result in a form that enables to estimate the contribution of thermal expansion coupled elasticity to heat conduction:

$$\frac{1}{c_{\parallel}^{2}} \left(\gamma_{1} \dot{T} - k \triangle T \right)^{\cdot \cdot} = \triangle \left[\left(\gamma_{1} + \frac{(E^{s} \alpha)^{2} T_{0}}{\varrho c_{\parallel}^{2}} \right) \dot{T} - k \triangle T \right], \tag{24}$$

i.e.,

$$\frac{1}{c_{\parallel}^{2}} \left(\gamma_{1} \dot{T} - k \triangle T \right)^{\dots} = \triangle \left[\left(\underbrace{\varrho c - \frac{6E^{d} E^{s} \alpha^{2} T_{0}}{E^{s} + 2E^{d}}}_{\gamma_{2}} \right) \dot{T} - k \triangle T \right]. \tag{25}$$

One message here is that, thermal expansion coupled elasticity modifies the thermal diffusivity $a = k/(\varrho c)$ to an effective one $a_2 = k/\gamma_2 = (\varrho c/\gamma_2) \cdot a$ (see the heat conduction on the r.h.s.). For metals, this means a few percent shift (1% for steel and copper, and 6% for aluminum) at room temperature.

The other is that, for a length scale (e.g., characteristic sample size) ℓ and the corresponding Fourier time scale ℓ^2/a , the r.h.s. is, to a (very) rough estimate, $1/\ell^2$ times a heat conduction equation while the l.h.s. is (similarly roughly)

$$\frac{1}{(\ell^2/a)^2} \cdot \frac{1}{c_{\parallel}^2} \tag{26}$$

times the (nearly) same heat conduction equation (a one with $a_1 = k/\gamma_1$). In other words, the l.h.s. provides a contribution to the r.h.s. via a dimensionless factor

$$\frac{\ell^2}{(\ell^2/a)^2} \cdot \frac{1}{c_{\parallel}^2} = \frac{a^2}{\ell^2 c_{\parallel}^2}.$$
 (27)

This dimensionless factor is about 10^{-10} to 10^{-13} for metals, 10^{-14} for rocks and 10^{-15} for plastics with $\ell=3$ mm, a typical size for flash experiments. Therefore, the effect of the l.h.s. appears to be negligible with respect to the r.h.s.

Entropy 2018, 20, 832 9 of 13

It is important to point out that the first phenomenon—the emergence of effective thermal diffusivity—would remain unnoticed in the analogous one space dimensional calculation:

$$\sigma = ED$$
, $\varrho \dot{v} = \sigma'$, $L = v' = \dot{D} + \alpha \dot{T}$, (28)

$$q = -kT', \qquad e = cT + \frac{E\alpha}{\rho}TD + \frac{E}{2\rho}D^2 \qquad \Longrightarrow$$
 (29)

$$q = -kT', \qquad e = cT + \frac{E\alpha}{\varrho}TD + \frac{E}{2\varrho}D^2 \qquad \Longrightarrow \qquad (29)$$

$$\frac{\varrho}{E} \left[(\varrho c - E\alpha^2 T_0)\dot{T} - kT'' \right]^{"} = \left[\varrho c\dot{T} - kT'' \right]^{"}$$

[no detuning of *qc* on the r.h.s.]. It is revealed only in the full 3D treatment, which reveals possible pitfalls of 1D considerations in general as well.

As conclusion of this section, thermal expansion coupled elasticity may introduce a few percent effect (a material dependent but sample size independent value) in determining thermal diffusivity from flash experiments or other transient processes (while its other consequences may be negligible).

4. Pseudo-Temperature Approach

The experimental results serve to check whether a certain theory used for describing the observed phenomenon is acceptable or not. The heat pulse (flash) experiment results may show various temperature histories. Generally, the flash measurement results are according to the Fourier theory. In some cases, as reported in [39,40] the temperature histories show "irregular" characteristics, especially these histories could be described by the help of various non-Fourier models [7,34,45,46]. Some kind of non-Fourier behavior could be constructed as it is shown in the following. This is only an illustration how two parallel Fourier mechanisms could result a non-Fourier-like temperature history. The idea is strongly motivated by the hierarchy of Fourier equations in the GK model [44] as mentioned previously; however, their interaction is not described in detail.

The sample that we investigate now is only a hypothetic one, we may call it as a "pseudo-matter". We consider in the following that the pseudo-matter formed by parallel material strips is wide enough that the interface effects might be neglected, i.e., they are like insulated parallel channels. We also consider that only the thermal conductivities are different, and the strips have the same mass density and specific heat. During the flash experiment after the front side energy input, a simple temperature equalization process happens in the sample in case of adiabatic boundary conditions. Since the flash method is widely developed, the effects of the real measurement conditions (heat losses, heat gain, finite pulse time, etc.) are well treated in the literature.

Figure 6 shows two temperature histories with thermal diffusivities of different magnitude, both are the solution of Fourier heat equation.

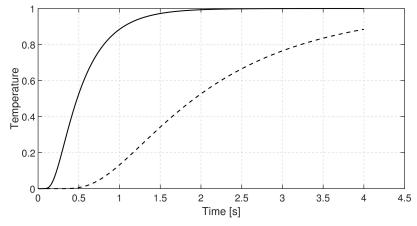


Figure 6. Rear-side temperature history; solid line: $a = 10^{-6}$ m²/s, dashed line: $a = 2.5 \cdot 10^{-7}$ m²/s, L = 2 mm.

Entropy 2018, 20, 832 10 of 13

The mathematical formula that expresses the temperature history of the rear side in the adiabatic case is [47]:

$$\nu(\xi = 1, Fo) = 1 + 2\sum_{m=1}^{\infty} (-1)^m e^{-(m^2 \pi^2 Fo)},\tag{31}$$

where ν is the dimensionless temperature, i.e., $\nu = \frac{T - T_0}{T_{\text{max}} - T_0}$, where T_0 is the initial temperature and T_{max} is the asymptotic temperature corresponding to equilibrium with adiabatic boundary conditions, ξ is the normalized spatial coordinate ($\xi = 1$ corresponds to the rear-side) and $F_0 = a \cdot t / (L^2)$ stands for the Fourier number (dimensionless time variable). This is an infinite series with property of slow convergence for short initial time intervals. An alternative formula derived using the Laplace theorem to obtain faster convergence for $F_0 < 1$ [48]:

$$p(Fo) = \frac{2}{\sqrt{\pi Fo}} \sum_{n=0}^{\infty} e^{-\frac{(2n+1)^2}{4Fo}},$$
(32)

wherein p is the Laplace transform of ν . In the further analysis we use Equation (32) to calculate the rear-side temperature history.

So far, we described two parallel heat-conducting layers without direct interaction among them; however, let us suppose that they can change energy only at their rear side through a very thin layer with excellent conduction properties. Eventually, that models the role of the silver layer used in our experiments to close the thermocouple circuit and assure that we measure the temperature of that layer instead of any internal one from the material. Actually, the silver layer averages the rear-side temperature histories of the parallel strips. We considered the mixing of temperature histories using the formula:

$$p(Fo) = \Theta p_1(a = 10^{-6} \text{ m}^2/\text{s}, Fo_1) + (1 - \Theta)p_2(a = 2.5 \cdot 10^{-7} \text{ m}^2/\text{s}, Fo_2), \tag{33}$$

that is, taking the convex combination of different solutions of Fourier heat Equation (5). Figure 7 shows a few possible cases of mixing.

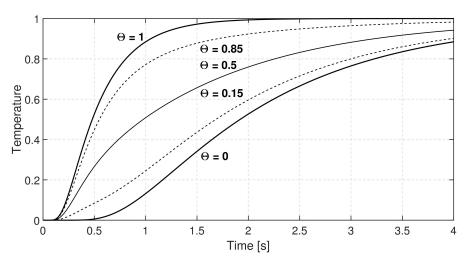


Figure 7. Rear-side temperature histories.

5. Outlook and Summary

This pseudo-material virtual experiment is only to demonstrate that there might be several effects causing non-Fourier behavior of the registered temperature data. Here, the assumed mixing of "Fourier-temperatures" is analogous with the GK equation in sense of the hierarchy of Fourier equation:

Entropy **2018**, 20, 832

dual heat-conducting channels are present and interact with each other. However, the GK equation is more general, there is no need to assume some mechanism to derive the constitutive equation.

Comparing Equations (6) to (25), the hierarchy of Fourier equation appears in a different way. While (6) contains the zeroth and first order time derivatives of Fourier equation, the (25) instead contains its second order time and spaces derivatives. Recalling that Equation (25)

$$\frac{1}{c_{\parallel}^{2}} \left(\gamma_{1} \dot{T} - k \triangle T \right)^{\dots} = \triangle \left[\left(\underbrace{\varrho c - \frac{6E^{d} E^{s} \alpha^{2} T_{0}}{E^{s} + 2E^{d}}}_{\gamma_{2}} \right) \dot{T} - k \triangle T \right]. \tag{34}$$

is derived using the assumption that thermal expansion is present beside heat conduction, it becomes obvious to compare it to a ballistic (i.e., thermal expansion induced) heat conduction model. Let us consider such model from [7]:

$$\tau_1 \tau_2 \ddot{T} + (\tau_1 + \tau_2) \ddot{T} + \dot{T} = a \triangle T + (\kappa^2 + a \tau_2) \triangle \dot{T}, \tag{35}$$

where τ_1 and τ_2 are relaxation times. Equation (35) have been tested on experiments, too [16]. Eventually, the GK equation is extended with a third order time derivative and the coefficients are modified by presence of τ_2 . On contrary to Equation (34), it does not contain any fourth order derivative. Actually, the existing hierarchy of Fourier equation is extended, instead of τ and κ^2 the terms $(\tau_1 + \tau_2)$ and $(\kappa^2 + a\tau_2)$ appear within (35).

Although it is still not clear exactly what leads to over-diffusive heat conduction, the presented possible interpretations and approaches can be helpful to understand the underlying mechanism. It is not the first time to experimentally measure the over-diffusive propagation, but it is to consider its size dependence. The simplest thermo-mechanical coupling predicts size dependence of material coefficients that can be relevant in certain cases. All three approaches lead to a system of partial differential equations, which can be called hierarchical.

Author Contributions: T.Fü. developed the thermo-mechanical model presented in Section 3. Section 4 is suggested by G.G. and with P.V. they designed the experiments. $\acute{A}.L.$, $\acute{A}.R.$, T.Fo., M.S. performed and analyzed the experimental data. R.K. compiled and composed the paper. All the authors contributed equally to the paper.

Funding: The work was supported by the grants National Research, Development and Innovation Office - NKFIH 116197, NKFIH 116375, NKFIH 124366 (124508) and NKFIH 123815.

Acknowledgments: Authors thank to Ákos Gyenis for doing improvements on the measurement equipment.

Conflicts of Interest: The authors declare no conflict of interest.

References

- 1. Fourier, J. Theorie Analytique de la Chaleur; Firmin Didot: Paris, France, 1822.
- 2. Tisza, L. Transport phenomena in Helium II. Nature 1938, 141, 913. [CrossRef]
- 3. Joseph, D.D.; Preziosi, L. Heat waves. Rev. Mod. Phys. 1989, 61, 41. [CrossRef]
- 4. Joseph, D.D.; Preziosi, L. Addendum to the paper on heat waves. *Rev. Mod. Phys.* **1990**, *62*, 375–391. [CrossRef]
- 5. Chen, G. Ballistic-diffusive heat-conduction equations. *Phys. Rev. Lett.* **2001**, *86*, 2297–2300. [CrossRef] [PubMed]
- 6. Ván, P.; Fülöp, T. Universality in Heat Conduction Theory—Weakly Nonlocal Thermodynamics. *Annalen der Physik (Berlin)* **2012**, 524, 470–478. [CrossRef]
- 7. Kovács, R.; Ván, P. Generalized heat conduction in heat pulse experiments. *Int. J. Heat Mass Transf.* **2015**, 83, 613–620. [CrossRef]
- 8. Ackerman, C.C.; Bertman, B.; Fairbank, H.A.; Guyer, R.A. Second sound in solid Helium. *Phys. Rev. Lett.* **1966**, *16*, 789–791. [CrossRef]
- Jackson, H.E.; Walker, C.T. Thermal conductivity, second sound and phonon-phonon interactions in NaF. Phys. Rev. B 1971, 3, 1428–1439. [CrossRef]

Entropy 2018, 20, 832 12 of 13

- 10. Peshkov, V. Second sound in Helium II. J. Phys. (Moscow) 1944, 8, 381.
- 11. McNelly, T.F. Second Sound and Anharmonic Processes in Isotopically Pure Alkali-Halides. Ph.D. Thesis, Cornell University, Ithaca, NY, USA, 1974.
- 12. Dreyer, W.; Struchtrup, H. Heat pulse experiments revisited. *Contin. Mech. Thermodyn.* **1993**, *5*, 3–50. [CrossRef]
- 13. Müller, I.; Ruggeri, T. Rational Extended Thermodynamics; Springer: New York, NY, USA, 1998.
- 14. Frischmuth, K.; Cimmelli, V.A. Numerical reconstruction of heat pulse experiments. *Int. J. Eng. Sci.* **1995**, 33, 209–215. [CrossRef]
- 15. Kovács, R.; Ván, P. Models of Ballistic Propagation of Heat at Low Temperatures. *Int. J. Thermophys.* **2016**, *37*, 95. [CrossRef]
- 16. Kovács, R.; Ván, P. Second sound and ballistic heat conduction: NaF experiments revisited. *Int. J. Heat Mass Transf.* **2018**, *117*, 682–690. [CrossRef]
- 17. Bargmann, S.; Steinmann, P. Finite element approaches to non-classical heat conduction in solids. *Comput. Model. Eng. Sci.* **2005**, *9*, 133–150.
- 18. Herwig, H.; Beckert, K. Fourier versus non-Fourier heat conduction in materials with a nonhomogeneous inner structure. *Trans.-Am. Soc. Mech. Eng. J. Heat Transf.* **2000**, 122, 363–364. [CrossRef]
- 19. Zhang, Y.; Ye, W. Modified ballistic–diffusive equations for transient non-continuum heat conduction. *Int. J. Heat Mass Transf.* **2015**, *83*, 51–63. [CrossRef]
- 20. Zhukovsky, K.V.; Srivastava, H.M. Analytical solutions for heat diffusion beyond Fourier law. *Appl. Math. Comput.* **2017**, 293, 423–437. [CrossRef]
- 21. Mitra, K.; Kumar, S.; Vedevarz, A.; Moallemi, M.K. Experimental evidence of hyperbolic heat conduction in processed meat. *J. Heat Transf.* **1995**, *117*, 568–573. [CrossRef]
- 22. Roetzel, W.; Putra, N.; Das, S.K. Experiment and analysis for non-Fourier conduction in materials with non-homogeneous inner structure. *Int. J. Therm. Sci.* **2003**, 42, 541–552. [CrossRef]
- 23. Cattaneo, C. Sur une forme de lequation de la chaleur eliminant le paradoxe dune propagation instantanee. *C. R. Hebd. Seances Acad. Sci.* **1958**, 247, 431–433.
- 24. Vernotte, P. Les paradoxes de la théorie continue de léquation de la chaleur. *C. R. Hebd. Seances Acad. Sci.* **1958**, 246, 3154–3155.
- 25. Tisza, L. The theory of liquid Helium. Phys. Rev. 1947, 72, 838–877. [CrossRef]
- 26. Landau, L. On the theory of superfluidity of Helium II. J. Phys. 1947, 11, 91–92.
- 27. Guyer, R.A.; Krumhansl, J.A. Solution of the Linearized Phonon Boltzmann Equation. *Phys. Rev.* **1966**, 148, 766–778. [CrossRef]
- 28. Guyer, R.A.; Krumhansl, J.A. Thermal Conductivity, Second Sound and Phonon Hydrodynamic Phenomena in Nonmetallic Crystals. *Phys. Rev.* **1966**, *148*, 778–788. [CrossRef]
- 29. Ván, P. Weakly Nonlocal Irreversible Thermodynamics—The Guyer-Krumhansl and the Cahn-Hilliard Equations. *Phys. Lett. A* **2001**, 290, 88–92. [CrossRef]
- 30. Zhukovsky, K.V. Exact solution of Guyer–Krumhansl type heat equation by operational method. *Int. J. Heat Mass Transf.* **2016**, *96*, 132–144. [CrossRef]
- 31. Zhukovsky, K.V. Operational Approach and Solutions of Hyperbolic Heat Conduction Equations. *Axioms* **2016**, *5*, 28. [CrossRef]
- 32. Kovács, R. Analytic solution of Guyer-Krumhansl equation for laser flash experiments. *Int. J. Heat Mass Transf.* **2018**, 127, 631–636. [CrossRef]
- 33. Tzou, D.Y. Macro- to Micro-Scale Heat Transfer: The Lagging Behavior; CRC Press: Boca Raton, FL, USA, 1996.
- 34. Sellitto, A.; Cimmelli, V.A.; Jou, D. Nonequilibrium Thermodynamics and Heat Transport at Nanoscale. In *Mesoscopic Theories of Heat Transport in Nanosystems*; Springer: Cham, Switzerland, 2016; pp. 1–30.
- 35. Rogolino, P.; Kovács, R.; Ván, P.; Cimmelli, V.A. Generalized heat-transport equations: Parabolic and hyperbolic models. *Contin. Mech. Thermodyn.* **2018**, 1–14. [CrossRef]
- 36. Fabrizio, M.; Lazzari, B.; Tibullo, V. Stability and Thermodynamic Restrictions for a Dual-Phase-Lag Thermal Model. *J. Non-Equilib. Thermodyn.* **2017**, *42*, 243–252. [CrossRef]
- 37. Rukolaine, S.A. Unphysical effects of the dual-phase-lag model of heat conduction: Higher-order approximations. *Int. J. Therm. Sci.* **2017**, *113*, 83–88. [CrossRef]
- 38. Kovács, R.; Ván, P. Thermodynamical consistency of the Dual Phase Lag heat conduction equation. *Contin. Mech. Thermodyn.* **2017**, 1–8, doi:10.1007/s00161-017-0610-x. [CrossRef]

Entropy **2018**, 20, 832

39. Both, S.; Czél, B.; Fülöp, T.; Gróf, Gy.; Gyenis, Á.; Kovács, R.; Ván, P.; Verhás, J. Deviation from the Fourier law in room-temperature heat pulse experiments. *J. Non-Equilib. Thermodyn.* **2016**, *41*, 41–48. [CrossRef]

- 40. Ván, P.; Berezovski, A.; Fülöp, T.; Gróf, Gy.; Kovács, R.; Lovas, Á.; Verhás, J. Guyer-Krumhansl-type heat conduction at room temperature. *EPL* **2017**, *118*, 50005. [CrossRef]
- 41. Asszonyi, C.; Csatár, A.; Fülöp, T. Elastic, thermal expansion, plastic and rheological processes—theory and experiment. *Period. Polytech. Civ. Eng.* **2016**, *60*, 591–601. [CrossRef]
- 42. Fülöp, T.; Ván, P. Kinematic quantities of finite elastic and plastic deformation. *Math. Methods Appl. Sci.* **2012**, *35*, 1825–1841. [CrossRef]
- 43. Fülöp, T. Objective thermomechanics. arXiv 2015, arXiv:1510.08038.
- 44. Ván, P.; Kovács, R.; Fülöp, T. Thermodynamics hierarchies of evolution equations. *Proc. Est. Acad. Sci.* **2015**, *64*, 389–395. [CrossRef]
- 45. Jou, D.; Carlomagno, I.; Cimmelli, V.A. A thermodynamic model for heat transport and thermal wave propagation in graded systems. *Phys. E Low-Dimens. Syst. Nanostruct.* **2015**, *73*, 242–249. [CrossRef]
- 46. Jou, D.; Cimmelli, V.A. Constitutive equations for heat conduction in nanosystems and non-equilibrium processes: An overview. *Commun. Appl. Ind. Math.* **2016**, *7*, 196–222.
- 47. Parker, W.J.; Jenkins, R.J.; Butler, C.P.; Abbott, G.L. Flash method of determining thermal diffusivity, heat capacity, and thermal conductivity. *J. Appl. Phys.* **1961**, 32, 1679–1684. [CrossRef]
- 48. James, H.M. Some extensions of the flash method of measuring thermal diffusivity. *J. Appl. Phys.* **1980**, 51, 4666–4672. [CrossRef]



© 2018 by the authors. Licensee MDPI, Basel, Switzerland. This article is an open access article distributed under the terms and conditions of the Creative Commons Attribution (CC BY) license (http://creativecommons.org/licenses/by/4.0/).